







History Snapshot





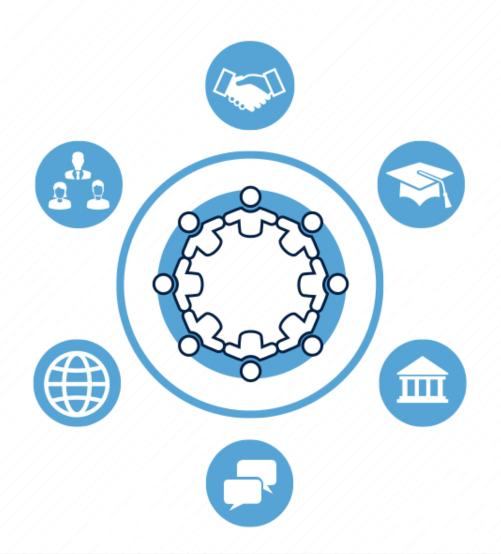








Civil Participation



WBG Today

16,000 staff

160 country offices

170 nationalities

Social Environmental Safeguards

COMPLIANCE MECHANISMS

INDEPENDENT EVALUATION GROUP

> assesses relevance, impact, sustainability

INSPECTION PANEL

handles complaints

INSTITUTIONAL INTEGRITY

investigates fraud and corruption



Governments

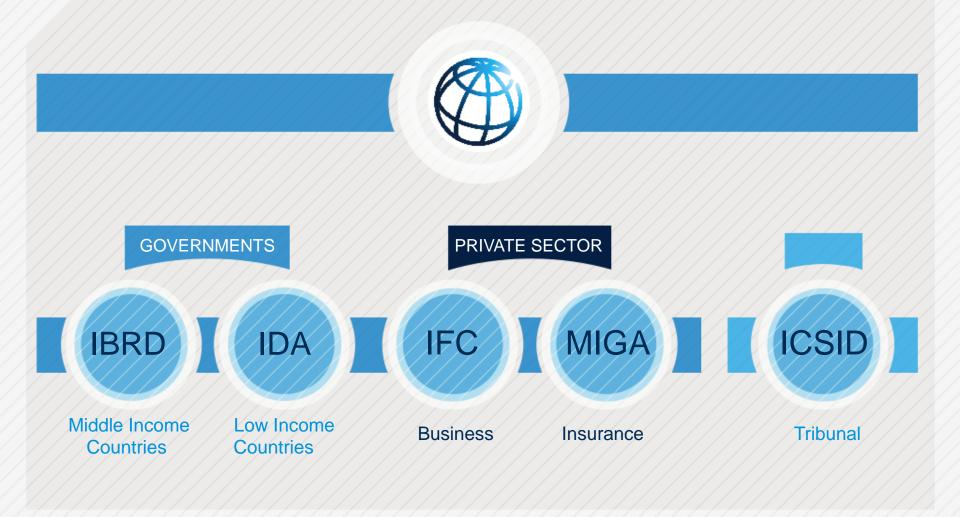
MIDDLE INCOME



LOW INCOME



The World Bank Group



US\$41 Billion IBRD/IDA



Financial & Private Sector Development 22%



Transportation 17%



Energy 16%



Water, Sanitation, Flood Protection 11%



Health & Social 8%



Education 8%



Agriculture, Fishing, Forestry 7%



Finance 5%

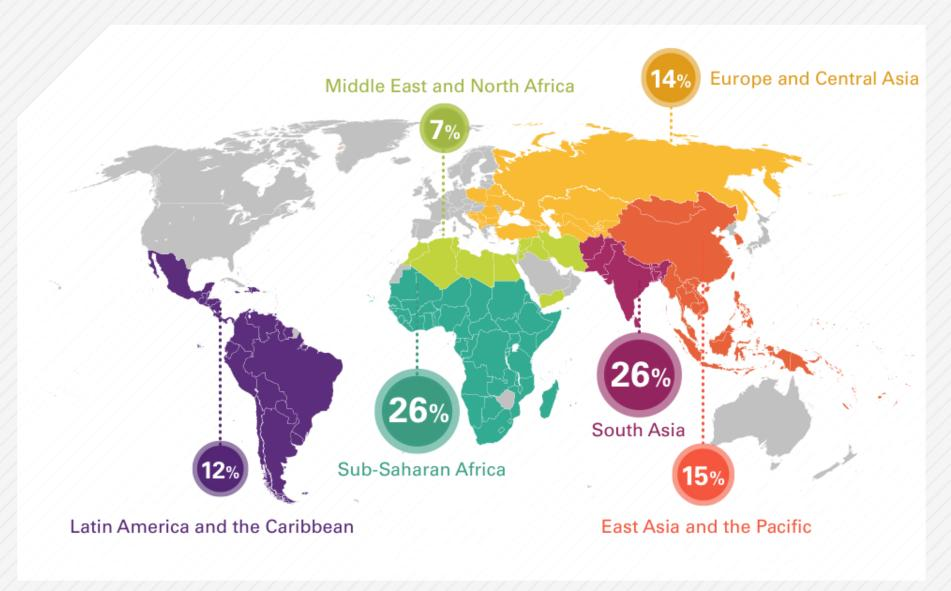


Industry & Trade 4%

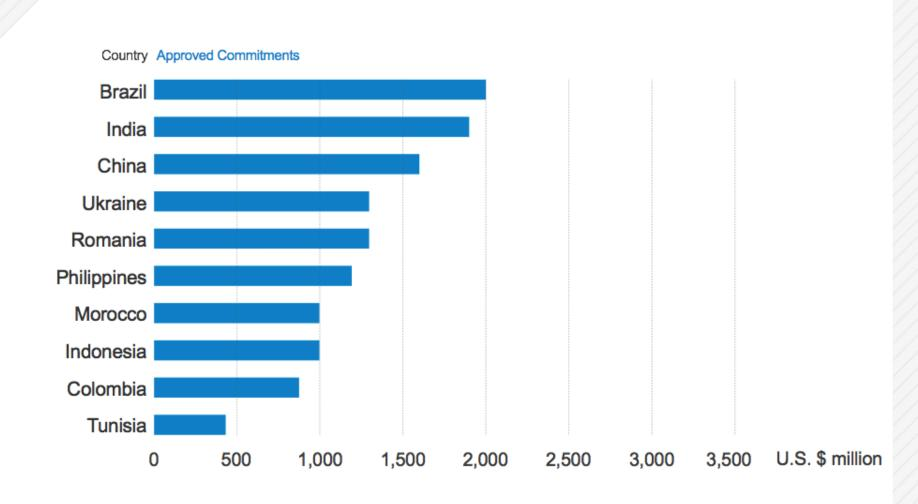


Information and Communications 1%

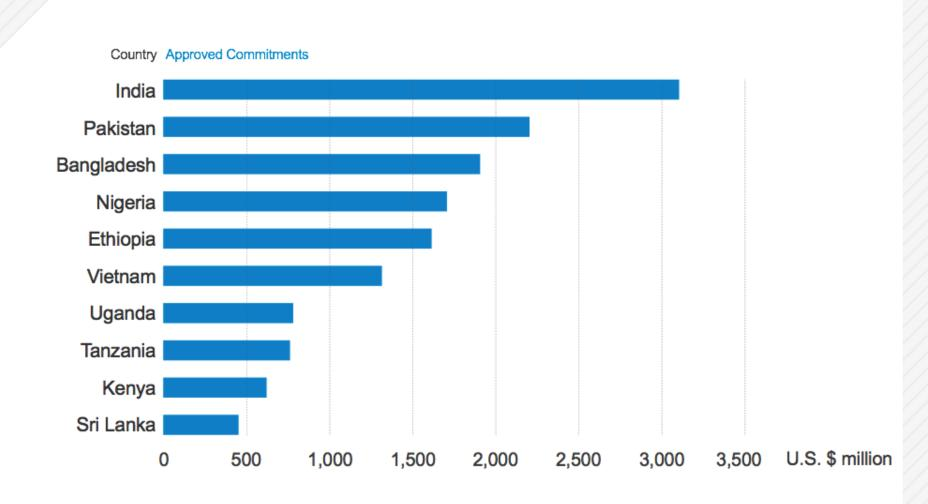
Regions



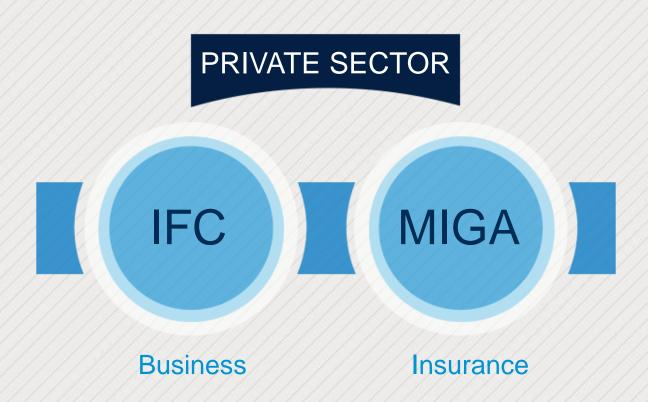
IBRD Top Borrowers



IDA Top Borrowers



The Private Sector



US\$17.3 Billion – IFC



Trade Finance 35%



Financial Markets 20%



Infrastructure 12%



Consumer & Social Services 9%



Manufacturing 7%



Agribusiness 7%



Funds 5%



Telecom & IT 3%



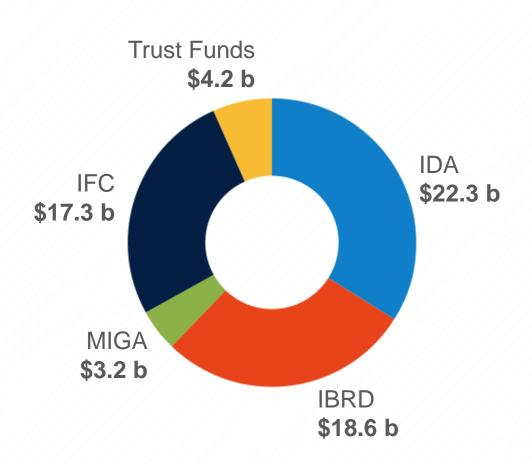
Mining 2%

Doing Business Report

The 10 economies improving the most measured by Doing Business in 2012/13

			REFORMS MAKING IT EASIER TO MAKE BUSINESS									
		Ease of doing business rank	Starting a business	Dealing with construction permits	Getting electricity	Registering property	Getting credit	Protecting investors	Paying taxes	Trading across borders	Enforcing contracts	Resolving insolvency
1 (Ukraine	112	\checkmark	\checkmark	√	√	1	\checkmark	√	\checkmark		\checkmark
2 F	Rwanda	32	\checkmark	1		\checkmark	1	1	1	\checkmark		\checkmark
	Russian Federation	92	1	1	1	√	1	1	√	√	1	1
4 F	Philippines	108		\checkmark			1		\checkmark			
5 k	Kosovo	86	\checkmark	\checkmark		\checkmark	1					
6 [Djibouti	160	√			\checkmark						
7 (Côte d'Ivoire	167	1	√		\checkmark					1	
8 E	Burundi	140	\checkmark	\checkmark	\checkmark	\checkmark			\checkmark	\checkmark		
	Macedonia, FYR	25		1	1	√	1	1	√			
10 (Guatemala	79	\checkmark	\checkmark					√			

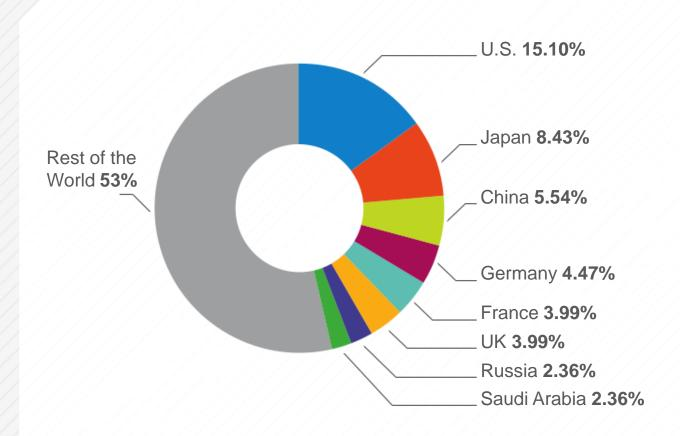
Total WBG: 65,6 Billion







Organization



Shareholders

Member Countries [188]

Board of Governors [188]

Board of Directors [25]

President

Management and Staff



ENDING POYNERTY

building shared prosperity

Poverty by the numbers

\$1.25

(per person per day)

less than \$1,045 per capita





















The Millennium Development Goals

POVERTY IN HALF














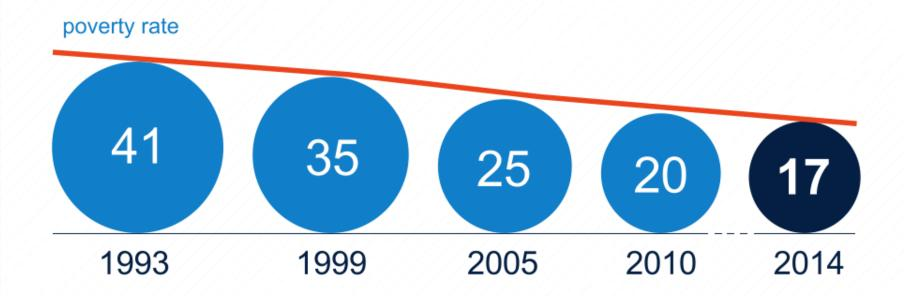




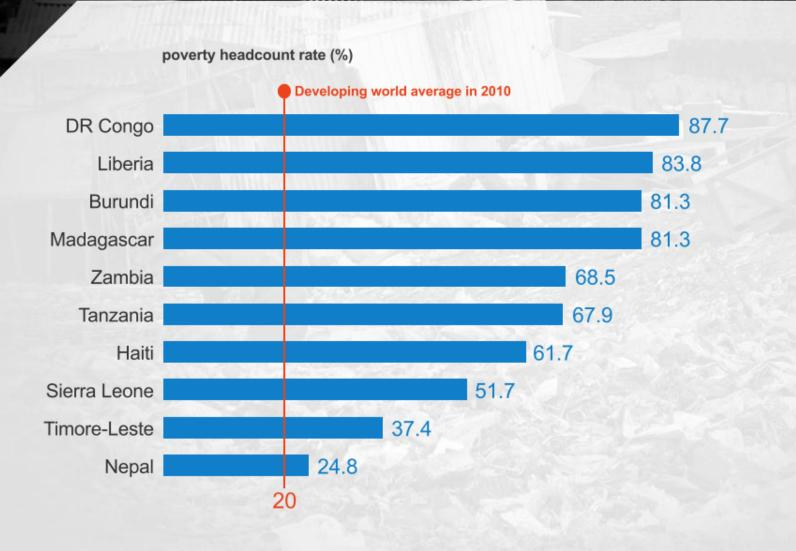




Goal 1 Has Been Achieved



>1 Billion Living in Desperate Conditions



Lagging Behind

Distance to goal achieved

Distance to goal to be achieved by 2015

CHILD MORTALITY

20%

40%

60%

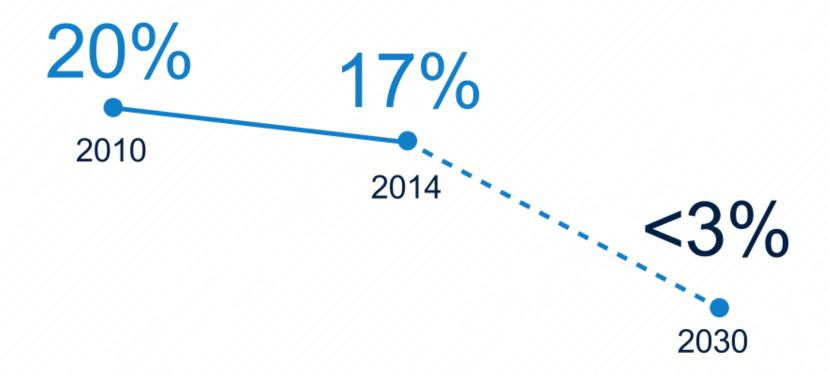
80%

100%


MATERNAL MORTALITY

Goal 1


Down to <3% in 2030



Goal 2



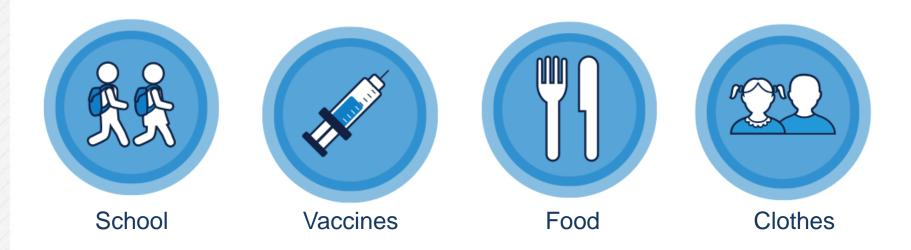
INCOME GROWTH OF THE BOTTOM 40%



Social Programs



Cash transfers change lives:













HOW WE DO IT

Solutions Bank

TECHNICAL PRACTICES

Agriculture
Environment & Natural Resources
Health, Nutrition & Population
Social Protection & Labor
Social, Urban, & Rural Resilience
Education
Finance & Markets

Poverty
Macro & Fiscal
Trade & Competitiveness
Water
Energy & Extractives
Governance
Transport & ICT

CROSS CUTTING SOLUTIONS

Gender
Climate
Jobs
Public/Private Partnerships,
Fragility, Conflict and Violence

One of many...













































Join the movement









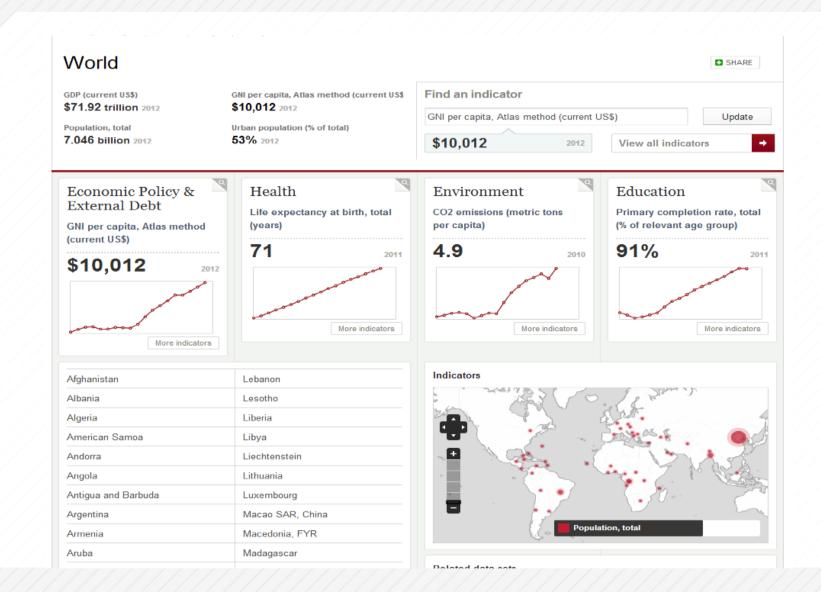




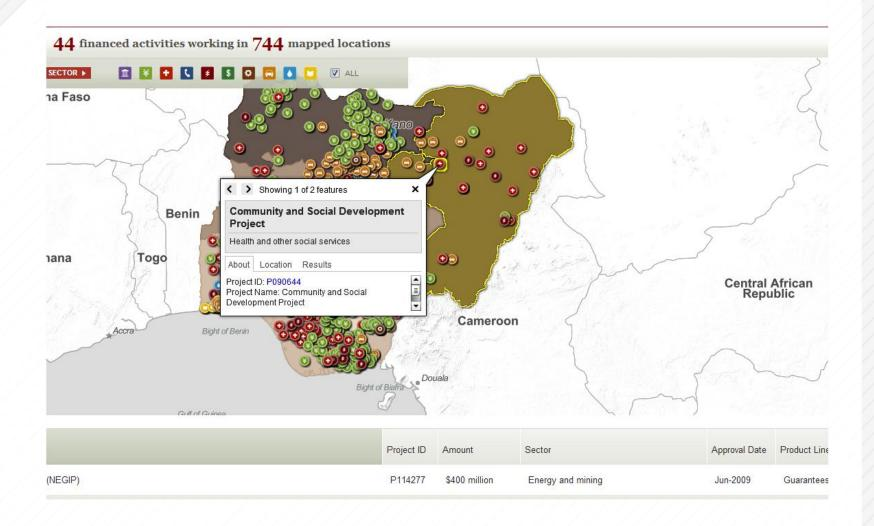
RESOURCES

Free Data

http://databank.worldbank.org



Mapping for Results



Publications













