A World Bank Group Flagship Report

Solve Straining for Reform





Comparing Business Regulation for Domestic Firms in **190** Economies

© 2019 International Bank for Reconstruction and Development / The World Bank 1818 H Street NW, Washington DC 20433 Telephone: 202-473-1000; Internet: www.worldbank.org

This work is a product of the staff of The World Bank with external contributions. The findings, interpretations, and conclusions expressed in this work do not necessarily reflect the views of The World Bank, its Board of Executive Directors, or the governments they represent.

The World Bank does not guarantee the accuracy of the data included in this work. The boundaries, colors, denominations, and other information shown on any map in this work do not imply any judgment on the part of The World Bank concerning the legal status of any territory or the endorsement or acceptance of such boundaries.

Rights and Permissions

The material in this work is subject to copyright. Because The World Bank encourages dissemination of its knowledge, this work may be reproduced, in whole or in part, for noncommercial purposes as long as full attribution to this work is given.

Any queries on rights and licenses, including subsidiary rights, should be addressed to World Bank Publications, The World Bank Group, 1818 H Street NW, Washington, DC 20433, USA; fax: 202-522-2625; e-mail: pubrights@worldbank.org.

Cover design: Corporate Visions, Inc.

Solution States States



COMPARING BUSINESS REGULATION FOR DOMESTIC FIRMS IN **190** ECONOMIES A World Bank Group Flagship Report



Resources on the Doing Business website

Current features

News on the Doing Business project http://www.doingbusiness.org

Rankings

How economies rank—from 1 to 190 *http://www.doingbusiness.org/rankings*

Data

All the data for 190 economies—topic rankings, indicator values, lists of regulatory procedures and details underlying indicators http://www.doingbusiness.org/data

Reports

Access to *Doing Business* reports as well as subnational and regional reports, case studies and customized economy and regional profiles

http://www.doingbusiness.org/reports

Methodology

The methodologies and research papers underlying *Doing Business http://www.doingbusiness.org/methodology*

Research

Abstracts of papers on *Doing Business* topics and related policy issues *http://www.doingbusiness.org/research*

Doing Business reforms

Short summaries of DB2019 business regulation reforms and lists of reforms since DB2006 http://www.doingbusiness.org/reforms

Historical data

Customized data sets since DB2004 http://www.doingbusiness.org/custom-query

Law library

Online collection of business laws and regulations relating to business *http://www.doingbusiness.org/law-library*

Contributors

More than 13,800 specialists in 190 economies who participate in Doing Business http://www.doingbusiness.org/contributors /doing-business

Entrepreneurship data

Data on new business density (number of newly registered companies per 1,000 working-age people) for 143 economies http://www.doingbusiness.org/data /exploretopics/entrepreneurship

Ease of doing business score

Data benchmarking 190 economies to the best regulatory practice and an ease of doing business score calculator http://www.doingbusiness.org/data /ease-of-doingbusiness-score

Information on good practices

Showing where the many good practices identified by *Doing Business* have been adopted http://www.doingbusiness.org/data /good-practice



Contents

- iv Foreword
- 1 Overview
- 22 About Doing Business

Case studies

- Starting a Business and Registering Property:
 The role of training in facilitating entrepreneurship and property rights
- 39 Getting Electricity: Understanding the benefits of wiring regulation
- 46 Trading Across Borders: Training for trade facilitation
- 53 Enforcing Contracts and Resolving Insolvency: Training and efficiency in the judicial system
- 61 Annex: Labor Market Regulation: Trends from Doing Business data
- 67 References
- 73 Data Notes
- 126 Ease of Doing Business Score and Ease of Doing Business Ranking
- 133 Summaries of Doing Business Reforms in 2017/18
- 152 Country Tables
- 216 Acknowledgments



- Doing Business 2019 is the 16th in a series of annual reports investigating the regulations that enhance business activity and those that constrain it. Doing Business presents quantitative indicators on business regulation and the protection of property rights that can be compared across 190 economies—from Afghanistan to Zimbabwe—and over time.
- Regulations affecting 11 areas of the life of a business are covered: starting a business, dealing with construction permits, getting electricity, registering property, getting credit, protecting minority investors, paying taxes, trading across borders, enforcing contracts, resolving insolvency and labor market regulation. The labor market regulation data are not included in this year's ranking on the ease of doing business.
- Data in Doing Business 2019 are current as of May 1, 2018. The indicators are used to analyze economic outcomes and identify what reforms of business regulation have worked, where and why.





Foreword

What gets measured gets done.

Over the past 15 years, no report has illustrated this aphorism better than *Doing Business*. Anchored in rigorous research and methodology, *Doing Business* gathers detailed and objective data on 11 areas of business regulation, helping governments diagnose issues in administrative procedures and correct them. The report measures complex regulatory processes by zeroing in on their quantifiable components, which can be contested, compared—over time and across economies—and, ultimately, reformed.

Doing Business has inspired thousands of articles published in peer-reviewed journals and created a platform for informed debate about regulatory and institutional frameworks for economic development. Many Doing Business indicators have been incorporated into the indexes of other institutions, which has spurred more debate about the ideal business climate to drive inclusive, sustainable economic growth.

Since its launch in 2003, *Doing Business* has inspired more than 3,500 reforms in the 10 areas of business regulation measured by the report. This year, we observed a peak in reform activity worldwide—128 economies undertook a record 314 reforms in 2017/18. Around the world, registering a business now takes an average of 20 days and costs

23% of income per capita, compared to 47 days and 76% of income per capita in 2006. Even more telling, today the average paid-in minimum capital that entrepreneurs must deposit is 6% of income per capita, compared with 145% of income per capita in 2006. The global average time to prepare, file and pay taxes has fallen from 324 hours in 2005 to 237 hours in 2017.

Sub-Saharan Africa has been the region with the highest number of reforms each year since 2012. This year, *Doing Business* captured a record 107 reforms across 40 economies in Sub-Saharan Africa, and the region's private sector is feeling the impact of these improvements. The average time and cost to register a business, for example, has declined from 59 days and 192% of income per capita in 2006 to 23 days and 40% of income per capita today. Furthermore, the average paid-in minimum capital has fallen from 212% of income per capita to 11% of income per capita in the same period.

This year's 10 top improvers include a range of economies—large and small; rich and poor—from five regions. The diversity shows that, regardless of background, any economy can improve business regulation when the will of policy makers is strong. With 13 reforms between them, China and India—two of the world's largest economies—are among the 10 top improvers. At the same



time Djibouti, a small economy, is also on the list with six reforms. And with a total of 12 business regulatory reforms between them, Afghanistan and Turkey are on the list of 10 top improvers for the first time in the report's history.

Perhaps most notably, four of the 10 top improvers—Afghanistan, Djibouti, Côte d'Ivoire and Togo—are countries suffering from fragility, conflict and violence. The World Bank Group and other organizations have worked closely with these economies to address pressing humanitarian and developmental needs, while also strengthening their legal and economic institutions.

Doing Business taught us that even with comprehensive evidence, reforms do

not necessarily follow. A ranking helps put the information in front of leaders and makes it hard to ignore. The report helped inspire the Human Capital Index (HCI), which we launched at the 2018 Annual Meetings in Indonesia. Like *Doing Business*, the HCI is based on the idea that, regardless of how complex an area may be, with solid research and methodology it can be measured. These types of data promote reform, not only because they are easy to analyze, trace and act on, but also because they increase transparency and accountability.

Governments have the enormous task of fostering an enabling environment for entrepreneurs and small and medium-size enterprises. Sound and efficient business regulation is critical for entrepreneurship and a thriving private sector. Without them, we have no chance to end extreme poverty and boost shared prosperity around the world.

International institutions and research centers can play a central role by building a solid base of knowledge and data to inform governments, researchers and the general public. With *Doing Business*, the World Bank Group is fully committed to this mission. The reforms that the report inspires will help people reach their aspirations; drive inclusive, sustainable economic growth; and bring us one step closer to ending poverty on the face of the earth.

Jim Yong Kim President World Bank Group

Overview

An economy cannot thrive without a healthy private sector. When local businesses flourish, they create jobs and generate income that can be spent and invested domestically. Any rational government that cares about the economic well-being and advancement of its constituency pays special attention to laws and regulations affecting local small and medium-size enterprises (SMEs). Effective business regulation affords micro and small firms the opportunity to grow, innovate and, when applicable, move from the informal to the formal sector of an economy. Like its 15 predecessors, *Doing Business 2019* continues to enable regulators to assess and benchmark their domestic business regulatory environments.

Doing Business advocates for both regulatory quality and efficiency. It is important to have effective rules in place that are easy to follow and understand. To realize economic gains, reduce corruption and encourage SMEs to flourish, unnecessary red tape should be eliminated. However, specific safeguards must be put in place to ensure high-quality business regulatory processes; efficiency alone is not enough for regulation to function well. What use is it when one can transfer property in just a few days and at a low cost, but the property registry contains unreliable information with incomplete geographic coverage? Doing Business exposes cases with evident discrepancies between regulatory quality and efficiency, signaling to regulators what needs to be reformed.

Doing Business 2019 measures the processes for business incorporation, getting a building permit, obtaining an electricity connection, transferring property, getting access to credit, protecting minority investors, paying taxes, engaging in international trade, enforcing contracts and resolving insolvency. *Doing Business* collects and publishes data on labor market regulation with a focus on the flexibility of employment regulation as well as several aspects of job quality. However, this regulatory area does not constitute part of the ease of doing business ranking (figure 1.1). For more details on the *Doing Business* indicators, see the data notes at http:// www.doingbusiness.org.

Each of the measured business regulatory areas is important to nascent and existing entrepreneurs. However, as *Doing Business* data show, SME owners face drastically different realities across economies as they set up and operate their businesses. An entrepreneur in Uganda, for example, will spend nearly a month and undertake 13 procedures to set up a new company. The entrepreneur will then be required to manage another 18 interactions with different



- Doing Business captured a record 314 regulatory reforms between June 2, 2017, and May 1, 2018. Worldwide, 128 economies introduced substantial regulatory improvements making it easier to do business in all areas measured by Doing Business.
- The economies with the most notable improvement in *Doing Business 2019* are Afghanistan, Djibouti, China, Azerbaijan, India, Togo, Kenya, Côte d'Ivoire, Turkey and Rwanda.
- One-third of all business regulatory reforms recorded by *Doing Business 2019* were in the economies of Sub-Saharan Africa. With a total of 107 reforms, Sub-Saharan Africa once again has a record number this year.
- The BRIC economies—Brazil, the Russian Federation, India and China—introduced a total of 21 reforms, with getting electricity and trading across borders the most common areas of improvement.
- The 10 top economies in the ease of doing business ranking share common features of regulatory efficiency and quality, including mandatory inspections during construction, automated tools used by distribution utilities to restore service during power outages, strong safeguards available to creditors in insolvency proceedings and automated specialized commercial courts.
- Training opportunities for service providers and users are positively associated with the ease of doing business score. Similarly, increased public-private communication on legislative changes and processes affecting SMEs are associated with more reforms and better performance on the *Doing Business* indicators.







Note: Labor market regulation is not included in the ease of doing business ranking.

agencies and wait an additional four months to obtain a building permit. Once the construction of the warehouse is completed, the entrepreneur will need to wait another two months and cash out 7,513.6% of income per capita to obtain a connection to the electrical grid. In contrast, a Danish entrepreneur can expect to be able to register a new business in just 3.5 days, complete all required legal procedures to build a warehouse through seven steps in slightly over two months and secure a reliable electricity connection for about 100% of local income per capita. Differences in regulatory and institutional quality can affect how many new businesses are created and the dynamism of the private sector, which generates jobs and economic opportunities. In Denmark the average number of newly registered companies is eight per 1,000 workers per year, whereas in Uganda this figure is less than one new company per 1,000 workers per year.¹ Many factors explain this difference, including the level of business regulation.²

Doing Business does not claim to cover all the areas pertinent to private sector development and growth. The report has a set of clear limitations; Doing Business data alone are not sufficient to assess the overall competitiveness or foreign investment prospects of an economy. Doing Business does not assess market size, the soundness and depth of financial markets, macroeconomic conditions, foreign investment, security or political stability. However, the Doing Business indicators do offer insights for policy makers to identify areas for reform and improve the local business environment. For more information on what is measured and what is not, see the chapter About Doing Business.

WHAT ARE THE BENEFITS OF IMPROVED BUSINESS REGULATION?

Doing Business includes 11 indicator sets that measure aspects of business regulation which are important to domestic small and medium-size companies and national competitiveness. Evidence from economic literature corroborates the economic relevance and importance of the areas measured by Doing Business. In the case of the starting a business indicator set alone, more than 300 research articles have been published in the top 100 academic journals since 2003 assessing how the regulatory environment for entry affects a wide range of economic outcomes such as productivity, growth, employment and informality. Recent research shows the positive effects of improved business regulation. Fewer procedures and lower levels of minimum capital, for example, are positively and significantly associated with the process of starting a business. Where procedures are more complex or unclear, the likelihood of corruption is higher.³ Another study discusses the benefits to companies of formal registration, such as greater access to new equipment and a larger scale of operations, which can lead to increased competitiveness and productivity.4

In the context of construction permitting, simplicity and transparency are key in allowing businesses to expand and build new and safe infrastructure. Research shows that regulatory burdens often pose substantial obstacles for investors. Discrepancies among existing laws, for example, can lead to unnecessary and even contradictory compliance requirements.⁵ Furthermore, lengthy processing times for required approvals—as is the case in Ghana—can drive up costs and spur the development of an informal construction sector, where falsified construction permits result in unsafe infrastructure.6

Electricity is a necessity for any business to function properly and expand. It is also an important element in the competitiveness and strengthening of human capital in an economy. Research data indicate that higher electricity costs tend to have an adverse impact on businesses. As prices rise, firms shift their focus to less electricity-intensive production processes, resulting in reduced output and productivity.7 Equally important is the reliability of a power connection. Recent research finds that power outages and deficient power infrastructure in Sub-Saharan Africa had a measurable negative impact on economic growth over the period 1995-2007.8

Similarly, clearly defined regulation and equal access to property rights are essential for enabling businesses to expand their operations. If governments do not put in place adequate land ownership protections and leave investors open to land disputes or property seizures, stakeholders would be disinclined to put money into land and property development projects. A recent study exploring whether political institutions have an impact on the effectiveness of economic reforms in promoting growth finds that financial and trade reforms are more effective in developing economies with sound property rights. This evidence suggests that sufficiently developed property rights may be a precondition for

reaping the growth benefits of reform.⁹ Ample literature on the importance of property rights finds a strong association between investment, access to finance, productivity and economic growth.¹⁰

Another area measured by Doing Business is the protection of minority investors. Greater protection helps foster trust and confidence and, in turn, spurs greater access to finance for entrepreneurs.¹¹ The indicator set focuses on how policy makers mitigate the risk that corporate executives, directors and maiority shareholders will use their position to advance their own interests at the expense of the company and other shareholders. Clear rules, robust rights and increased transparency are some of the regulatory instruments at their disposal. Corporate governance is a key determinant of investment efficiency,¹² while shareholders' ability to sue and hold directors accountable are essential checks and balances.¹³

Finally, the regulation of labor markets is critical as policy makers work to create more and better jobs for their citizens. Labor regulation is also an area of interest to researchers as they strive to assess the optimal balance between adequate worker protections and labor market efficiency. In India, for example, research shows that when faced with restrictive labor laws, firms choose to circumvent such legislation by hiring workers indirectly through contractors, especially in times of economic uncertainty.¹⁴ Another study on foreign investment and the organization of global firms suggests that firms consider the strength of worker bargaining power when making sourcing decisions.¹⁵

Doing Business 2014 presented a synthesis of the fast-growing literature published in top-ranking economic journals using *Doing Business* data for analysis or motivation.¹⁶ The chapter reviews the different estimation methods used in economic analysis and summarizes the recent research by area of study and

methodology, including firm entry and labor market regulation, trade regulations and cost and tax regulations. *Doing Business 2016* also presented an extended review of the literature published in 70 top academic law journals focusing on four sets of indicators: enforcing contracts, getting credit (legal rights), protecting minority investors and resolving insolvency.¹⁷ For further research insights, updated annually, see the chapter About *Doing Business* and the *Doing Business* website at http://www.doingbusiness .org/research.

WHERE IS BUSINESS REGULATION BETTER?

Doing Business benchmarks aspects of business regulation and practice using specific case studies with standardized assumptions. Based on an economy's performance in each of the 11 measured areas, the report scores the efficiency and quality of the business environment. This approach facilitates the comparison of regulation and practice across economies and allows for changes to be tracked over time. The ease of doing business score (box 1.1) serves as the basis for ranking economies on their business environment: to obtain the ranking, economies are sorted by their scores. The ease of doing business score shows an economy's absolute position to the best regulatory practice, while the ease of doing business ranking is an indication of an economy's position relative to that of other economies.

The economies that rank highest in the ease of doing business (table 1.1) are those that have consistently welldesigned business regulation or whose regulatory environments have thrived thanks to comprehensive reform over the years. The top three economies this year—New Zealand, Singapore and Denmark—exemplify a businessfriendly environment. Meanwhile, Mauritius, which joins the group of

BOX 1.1 What is the ease of doing business score?

This year the name of the *Doing Business* distance to frontier score has been changed to "ease of doing business score" to better reflect the main idea of the measure—a score indicating an economy's position to the best regulatory practice. Nevertheless, the process for calculating the score remains the same. The score combines measures with different units such as time to start a company or procedures to transfer a property. The score captures the gap between an economy's current performance and a measure of best regulatory practice set in *Doing Business 2015* across the entire sample of the same 41 indicators for 10 *Doing Business* indicator sets used in previous years. For example, according to the *Doing Business* database, across all economies and over time, the least time needed to start a business is 0.5 days, while in the worst 5% of cases it takes more than 100 days. Half a day is, therefore, considered the best performance, while 100 days is the worst. Higher scores show absolute better ease of doing business (the best score is set at 100), while lower scores show absolute poorer ease of doing business (the worst performance is set at 0). The percentage point scores of an economy on different indicators can be averaged together to obtain an aggregate score. For more details, see the chapter on the ease of doing business score and ease of doing business ranking available at http:// www.doingbusiness.org.

top 20 economies this year (the only Sub-Saharan African economy to do so), has reformed its business environment methodically over time. Indeed, over the past decade Mauritius has reformed more than once in almost all areas measured by *Doing Business*.¹⁸ Following seven reforms in the area of property registration captured by *Doing Business* since 2005, for example, the time needed to register property has decreased more than 12 times; the time needed for business incorporation has decreased almost 10 times as a result of four reforms in starting a business.¹⁹

A continuous and focused reform agenda keeps an economy competitive and vigilant, as others also keep improving. Two economies that enter the top 20 this year—the United Arab Emirates and Malaysia—have maintained such a reform momentum. The United Arab Emirates is the highestranking economy in the Middle East and North Africa region, with reforms captured in four areas. Six reforms in Malaysia were measured by *Doing Business*, resulting in the second highest regional improvement in the ease of doing business score.

Twelve of the top 20 economies are from the OECD high-income group; four are from East Asia and the Pacific, two are from Europe and Central Asia and one each is from Sub-Saharan Africa and the Middle East and North Africa. Except for low-income economies, all income groups are represented. The regional diversity and varying income levels among the top 20 economies underscore the point that any economy can make it to the top, as long as it has few bureaucratic hurdles and strong laws and regulation. The efficiency and quality of regulation are what matter most for a good performance in the ease of doing business ranking.

The top 20 economies share a number of international good practices. In the area of starting a business, 13 of these economies have at least one procedure that can be completed online in 0.5 days. The electricity distribution utilities in all but one of the top 20 economies use automated tools, allowing for faster, more efficient and more secure restoration of service during power outages. In the areas of construction and land administration, in all top 20 economies mandatory inspections are always done in practice during the construction of a warehouse, and the majority have comprehensive geographic coverage. The quality of legal infrastructure and the strength of legal institutions is also robust. In all top 20 economies, for example, the insolvency framework stipulates that a creditor has the right to object to decisions accepting or rejecting creditors' claims, providing strong safeguards to creditors in insolvency proceedings. Court automation is prevalent, and judgments are enforced twice as fast on average (95.6 days) than in the remaining economies (200 days). These economies also have strong disclosure requirements in place to prevent the misuse of corporate assets by directors for personal gain. Most mandate that a shareholder must immediately disclose transactions-as well as any conflicts of interestto other shareholders. To date, no economy has reached the best regulatory performance on all indicators; every economy can progress further by learning from the experience of others.

More trends emerge from the list of the top 50 economies. Regionally, almost 60% of the top 50 economies are from the OECD high-income group, followed by Europe and Central Asia (24%) and East Asia and the Pacific (12%). South Asia and Latin America and the Caribbean are the two regions absent from the top 50 ranking. Uppermiddle-income economies represent almost 26% of the top 50 economies. Georgia, Kosovo and Moldova are the three lower-middle-income economies on the list and Rwanda is the only lowincome economy. There is, however, a large variation between regions' regulatory efficiency and regulatory quality (figure 1.2). While four of the 10 top improvers in Doing Business 2019 are Sub-Saharan African economies, the

		EODB	EODB score	D. I	e	EODB	EODB score	D. I		EODB	EODB score
Rank	Economy	score	change	Rank	Economy	score	change	Rank	Economy	score	change
1	New Zealand	86.59	0.00	65	Colombia	69.24	+0.20	129	Barbados	56.78	0.00
2	Singapore	85.24	+0.27	66	Luxembourg	69.01	0.00	130	St. Vincent and the Grenadines	56.35	+0.01
3	Denmark	84.64	+0.59	67	Costa Rica	68.89	-0.47	131	Cabo Verde	55.95 55.64	+0.02
4	Hong Kong SAR, China	84.22 84.14	+0.04 -0.01	68 69	Peru Vietnam	68.83 68.36	+0.56 +1.59	132 133	Nicaragua Palau	55.64	+0.37 +0.01
6	Korea, Rep. Georgia	83.28	+0.48	70	Kyrgyz Republic	68.33	+2.57	133	Guyana	55.59	-1.21
7	Norway	82.95	+0.48	70	Ukraine	68.25	+0.94	134	Mozambique	55.53	+1.78
8	United States	82.75	-0.01	72	Greece	68.08	-0.12	136	Pakistan	55.31	+2.53
9	United Kingdom	82.65	+0.33	73	Indonesia	67.96	+1.42	137	Togo	55.20	+6.32
10	Macedonia, FYR	81.55	+0.32	74	Mongolia	67.74	+0.27	138	Cambodia	54.80	+0.41
11	United Arab Emirates	81.28	+2.37	75	Jamaica	67.47	+0.55	139	Maldives	54.43	+0.10
12	Sweden	81.27	0.00	76	Uzbekistan	67.40	+1.08	140	St. Kitts and Nevis	54.36	+0.01
13	Taiwan, China	80.90	+0.24	77	India	67.23	+6.63	141	Senegal	54.15	+0.37
14	Lithuania	80.83	+0.29	78	Oman	67.19	-0.02	142	Lebanon	54.04	+0.07
15	Malaysia	80.60	+2.57	79	Panama	66.12	+0.41	143	Niger	53.72	+1.24
16	Estonia	80.50	+0.01	80	Tunisia	66.11	+1.51	144	Tanzania	53.63	+0.34
17	Finland	80.35	+0.05	81	Bhutan	66.08	+0.20	145	Mali	53.50	+0.23
18	Australia	80.13	-0.01	82	South Africa	66.03	+1.37	146	Nigeria	52.89	+1.37
19	Latvia	79.59	+0.33	83	Qatar	65.89	+0.64	147	Grenada	52.71	+0.07
20	Mauritius	79.58	+1.29	84	Malta	65.43	+0.28	148	Mauritania	51.99	+0.92
21	Iceland	79.35	+0.05	85	El Salvador	65.41	+0.21	149	Gambia, The	51.72	+0.23
22	Canada	79.26	+0.38	86	Botswana	65.40	+0.46	150	Marshall Islands	51.62	+0.01
23	Ireland	78.91	-0.51	87	Zambia	65.08	+1.48	151	Burkina Faso	51.57	+0.12
24	Germany	78.90	0.00	88	San Marino	64.74	+2.27	152	Guinea	51.51	+2.02
25 26	Azerbaijan Austria	78.64 78.57	+7.10 +0.03	89 90	Bosnia and Herzegovina	63.82 63.77	+0.27 +0.01	153 154	Benin Lao PDR	51.42 51.26	+0.13
20	Thailand	78.57	+0.03	90	Samoa Tonga	63.59	+0.01	154	Zimbabwe	50.44	+0.11 +1.92
27	Kazakhstan	77.89	+0.73	91	Saudi Arabia	63.50	+0.03	155	Bolivia	50.44	+1.92
20	Rwanda	77.88	+4.15	93	St. Lucia	63.02	+0.06	150	Algeria	49.65	+0.15
30	Spain	77.68	+0.07	94	Vanuatu	62.87	-0.21	158	Kiribati	49.07	+0.33
31	Russian Federation	77.37	+0.61	95	Uruguay	62.60	+0.34	159	Ethiopia	49.06	+0.91
32	France	77.29	+0.99	96	Seychelles	62.41	-0.01	160	Micronesia, Fed. Sts.	48.99	0.00
33	Poland	76.95	-0.36	97	Kuwait	62.20	+0.75	161	Madagascar	48.89	+0.71
34	Portugal	76.55	-0.07	98	Guatemala	62.17	+1.01	162	Sudan	48.84	+3.75
35	Czech Republic	76.10	+0.05	99	Djibouti	62.02	+8.87	163	Sierra Leone	48.74	+0.15
36	Netherlands	76.04	+0.01	100	Sri Lanka	61.22	+1.80	164	Comoros	48.66	+0.14
37	Belarus	75.77	+0.72	101	Fiji	61.15	+0.04	165	Suriname	48.05	-0.05
38	Switzerland	75.69	+0.01	102	Dominican Republic	61.12	+0.55	166	Cameroon	47.78	+0.83
39	Japan	75.65	+0.05	103	Dominica	61.07	+0.04	167	Afghanistan	47.77	+10.64
40	Slovenia	75.61	+0.02	104	Jordan	60.98	+1.42	168	Burundi	47.41	+0.73
41	Armenia	75.37	+2.06	105	Trinidad and Tobago	60.81	-0.12	169	Gabon	45.58	-0.23
42	Slovak Republic	75.17	+0.29	106	Lesotho	60.60	+0.19	170	São Tomé and Príncipe	45.14	+0.30
43	Turkey	74.33	+4.34	107	Namibia	60.53	+0.24	171	Iraq	44.72	+0.04
44	Kosovo	74.15	+0.44	108	Papua New Guinea	60.12	+1.19	171	Myanmar	44.72	+0.51
45	Belgium	73.95	+2.24	109	Brazil	60.01	+2.96	173	Angola	43.86	+2.16
46	China	73.64	+8.64	110	Nepal	59.63	-0.32	174	Liberia	43.51	-0.04
47	Moldova	73.54	+0.38	111	Malawi Antigua and Barbuda	59.59	+0.84	175	Guinea-Bissau Bangladash	42.85	+0.27
48	Serbia	73.49	+0.17	112	Antigua and Barbuda	59.48	+0.06	176	Bangladesh	41.97	+0.91
49	Israel Montenegro	73.23 72.73	+0.64 +0.20	113	Paraguay Ghana	59.40 59.22	+0.41 +2.06	177	Equatorial Guinea Timor-Leste	41.94 41.60	+0.28 +1.71
50 51	Italy	72.73	+0.20	114 115	Solomon Islands	59.22	+2.06 +0.33	178 179	Syrian Arab Republic	41.60	+1.71
52	Romania	72.30	-0.15	115	West Bank and Gaza	59.17	+0.33 +0.39	179	Congo, Rep.	39.83	+0.02
52	Hungary	72.30	+0.34	117	Eswatini	58.95	+0.39	181	Congo, Rep. Chad	39.85	+0.56
54	Mexico	72.28	-0.18	117	Bahamas, The	58.90	+0.77	182	Haiti	38.52	+0.11
55	Brunei Darussalam	72.03	+1.85	119	Argentina	58.80	+0.87	183	Central African Republic	36.90	+2.67
56	Chile	71.81	+0.37	120	Egypt, Arab Rep.	58.56	+2.74	184	Congo, Dem. Rep.	36.85	+0.67
57	Cyprus	71.71	+0.44	121	Honduras	58.22	+0.09	185	South Sudan	35.34	+2.04
58	Croatia	71.40	+0.34	122	Côte d'Ivoire	58.00	+4.94	186	Libya	33.44	+0.23
59	Bulgaria	71.24	+0.11	123	Ecuador	57.94	+0.12	187	Yemen, Rep.	32.41	-0.59
60	Morocco	71.02	+2.46	124	Philippines	57.68	+1.36	188	Venezuela, RB	30.61	-0.24
61	Kenya	70.31	+5.25	125	Belize	57.13	+0.02	189	Eritrea	23.07	+0.13
62	Bahrain	69.85	+1.82	126	Tajikistan	57.11	+0.08	190	Somalia	20.04	+0.06
63	Albania	69.51	+0.50	127	Uganda	57.06	+0.65				
64	Puerto Rico (U.S.)	69.46	+0.20	128	Iran, Islamic Rep.	56.98	+2.34				

Note: The ease of doing business rankings are benchmarked to May 1, 2018, and based on the average of each economy's ease of doing business scores for the 10 topics included in the aggregate ranking. For the economies for which the data cover two cities, scores are a population-weighted average for the two cities. A positive change indicates an improvement in the score between 2016/17 and 2017/18 (and therefore an improvement in the overall business environment as measured by *Doing Business*), while a negative change indicates a deterioration and a 0.00 indicates no change in the score.

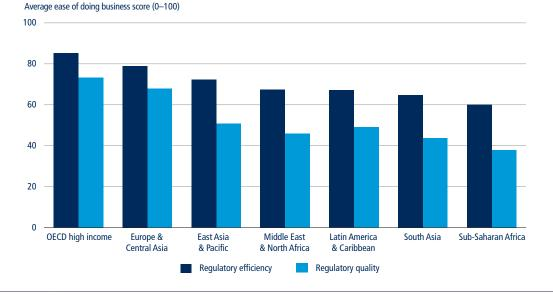


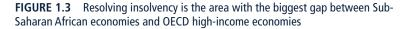
FIGURE 1.2 Gaps between regulatory efficiency and regulatory quality are observed across all regions

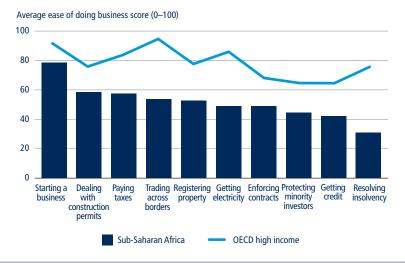
Note: The ease of doing business score for regulatory efficiency is the aggregate score for the procedures (where applicable), time and cost indicators from the following indicator sets: starting a business (also including the minimum capital requirement indicator), dealing with construction permits, getting electricity, registering property, paying taxes (including the postfiling index), trading across borders, enforcing contracts and resolving insolvency. The ease of doing business score for regulatory quality is the aggregate score for getting credit and protecting minority investors as well as the regulatory quality indices from the indicator sets for dealing with construction permits, getting electricity, registering property, enforcing contracts and resolving insolvency.

region has room for further progress: its average ease of doing business score for regulatory quality is less than 40, compared to 73 in OECD high-income economies. Similarly, the average ease of doing business score for regulatory efficiency is 60, compared to 85 among OECD high-income economies.

Not surprisingly, large gaps exist between the performance of Sub-Saharan Africa and OECD high-income economies (figure 1.3). Sub-Saharan African economies score significantly lower than the most efficient economies in all areas. The gap in the score is significantly wider in the areas of trading across borders (41 points) and getting electricity (36 points). The area with the largest score difference is resolving insolvency, where the gap between Sub-Saharan African economies and the best performers is 44 points.

Substantial variations in performance among Sub-Saharan African economies present an opportunity for policy makers to learn from the experience of their neighbors. In the area of getting credit, for example, officials in Angola (ranked 184) and Eritrea (186) could learn from the experience of Rwanda and Zambia (both ranked 3). The two latter economies share many of the good practices found in OECD highincome economies, including reliable secured transaction laws and robust credit information sharing available through credit bureaus or registries.





Source: Doing Business database.

The area of resolving insolvency is the most challenging of all worldwide (figure 1.4), yet this should not discourage economies from taking steps in this direction. For example, in 2017/18, as a result of introducing several changes to its insolvency framework, including facilitating the continuation of the debtor's business during insolvency proceedings, providing for equal treatment of creditors in reorganization proceedings and granting creditors greater participation in the insolvency proceedings, Kenya progressed toward the best regulatory practice by 14 points in the score for resolving insolvency.

Variation across areas of regulation, as measured by the ease of doing business ranking, is also frequently observed across all economies, regardless of income level. Among high-income economies, for example, New Zealand ranks 1 for starting a business, but 21 for enforcing contracts. Rwanda, a low-income economy, ranks 2 for registering property and 3 for getting credit, but 88 for trading across borders and 51 for starting a business. China is ranked 6 for enforcing contracts but 28 for starting a business, while Morocco classified as a lower-middle-income Substantial variations in performance among Sub-Saharan African economies present an opportunity for policy makers to learn from the experience of their neighbors.

economy—ranks 25 for paying taxes but 112 for getting credit.

If the process of starting a business is already relatively easy, but the lack of a credit information system or a collateral register can make it difficult for firms to obtain credit, entrepreneurs will face hurdles that could negatively impact the wider economy as they struggle to meet their potential or compete. The opposite can also be true—an economy can have a high-quality land administration system and reliable credit reporting mechanisms, but cumbersome business incorporation processes. As a result, firms may be discouraged from formal entry, with negative consequences for the economy including lower rates of formal employment and tax collection.

Since *Doing Business 2005* more than 3,500 business regulatory reforms have been implemented across the 190 economies measured by *Doing Business*.

The majority of these reforms have been made in low- and lower-middle-income economies. In this year's report, 73% of low-income economies and 85% of lower-middle-income economies reformed in at least one area. Such reform dynamism explains the significant improvements in business regulation that low- and lower-middle-income economies have achieved compared to upper-middle-income and high-income economies (figure 1.5).

The three regions which have improved the most since 2004 are Europe and Central Asia, Sub-Saharan Africa and the Middle East and North Africa. Together, these regions have introduced more reforms than the other four regions combined. With 905 reforms, Sub-Saharan Africa holds the record for the highest total number of reforms captured by *Doing Business* over the past 15 years. Moreover, the region also recorded the highest number of reforms in 11 of those 15 years. For the same

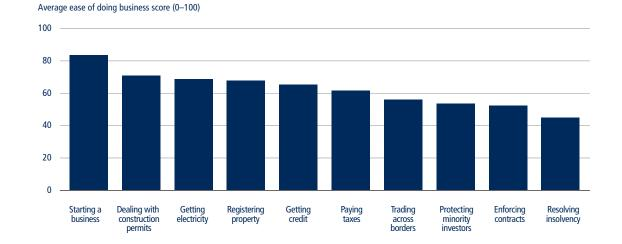


FIGURE 1.4 Which area is easier for entrepreneurs and which is more difficult?

Source: Doing Business database.

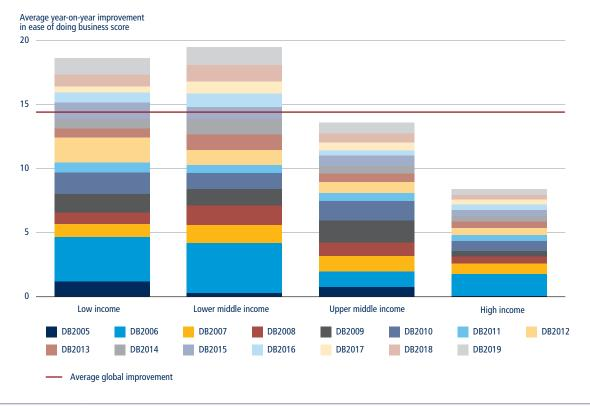


FIGURE 1.5 Low- and lower-middle-income economies have made bigger improvements over time

Note: The red line shows the average global improvement in the ease of doing business score since 2004. The measure is normalized to range from 0 to 100, with 100 representing the best regulatory performance. Because of changes over the years in methodology and in the economies and indicators included, the improvements are measured year on year using pairs of consecutive years with comparable data.

period, Europe and Central Asia has, however, maintained the highest average number of reforms per economy per year making it easier to do business (2.03), followed by Sub-Saharan Africa (1.26) and South Asia (1.23).

Slowly, but consistently, the economies most in need of business regulatory reform are adopting global good practices and converging toward the best regulatory performance. In 2006 the average time to start a business in Sub-Saharan African economies was 59 days; today the average is 23 days, significantly closer to the high-income economy average of 9 days (figure 1.6). Similarly, the gap between low- and high-income economies on the extent of disclosure index has narrowed over the past decade.²⁰ In 2009 low-income economies averaged a score of 4.6 on the extent of disclosure index; today their score is almost 6 within 0.4 points of the high-income economy average. Although this shows a substantial gradual convergence, not all areas have experienced the same pace of improvement. Since 2006 low-income economies have reduced the time to pay taxes, for example, by only 29 hours on average, compared to a reduction of 57 hours on average—nearly twice as much—by high-income economies (which had 100-hours faster head start on average to begin with).

Change takes time, especially when the starting point is characterized by weak institutions and costly, cumbersome processes. However, the reform trends captured by *Doing Business* suggest a strong impetus for change in low- and lower-middle-income economies. Recent research shows that poverty is reduced

when economies adopt business-friendly regulation.²¹

WHICH ECONOMIES IMPROVED THE MOST IN DOING BUSINESS IN 2017/18?

Governments worldwide invest substantial effort in changing business regulatory frameworks to make doing business easier for entrepreneurs. Such efforts can range from straightforward changes (for example, reducing the fees for obtaining a building permit in Cambodia or publishing fee schedules and service standards for property transfer in Tunisia) to substantial revisions of legislation (the Kyrgyz Republic's new civil procedure code) or the establishment of new institutions (such as specialized commercial benches in Ethiopia or intermediate

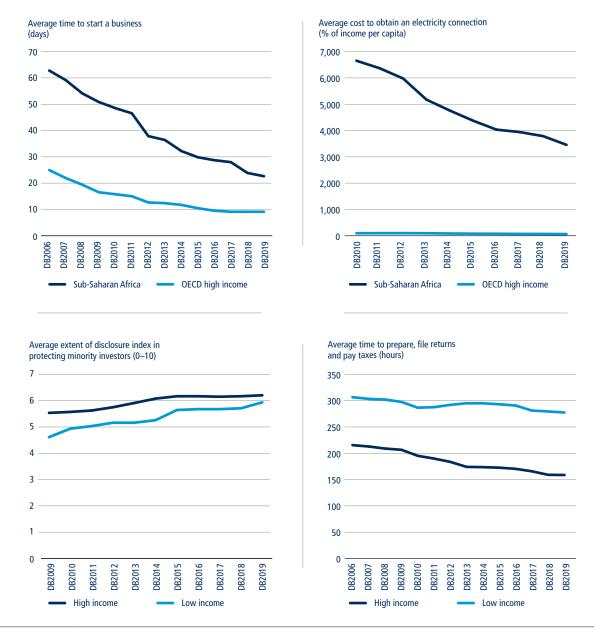


FIGURE 1.6 Areas where economies are converging and areas where they are not

Note: The upper left-hand side graph includes 174 economies where data is available back to *Doing Business 2006*. The upper right-hand side graph includes 183 economies where data is available back to *Doing Business 2010*. The lower left-hand side graph includes 182 economies where data is available back to *Doing Business 2009*. The lower right-hand side graph includes 174 economies where data is available back to *Doing Business 2009*. The lower right-hand side graph includes 182 economies where data is available back to *Doing Business 2009*. The lower right-hand side graph includes 174 economies where data is available back to *Doing Business 2009*. The lower right-hand side graph includes 174 economies where data is available back to *Doing Business 2009*.

customs posts in El Salvador). While the variety of activities that can be undertaken to improve the ease of doing business is extensive, they are all aimed at streamlining processes, increasing procedural and legislative efficiency and improving the accessibility and transparency of information. For more details on how *Doing Business* identifies changes as a reform, see the data notes at http:// www.doingbusiness.org.

In the past year, *Doing Business* observed a peaking of reform activity worldwide. From June 2, 2017, to May 1, 2018, 128 economies implemented a record 314 regulatory reforms improving the business climate (see table 1A.1 at the end of this chapter). The previous record was set by *Doing Business 2017*, which captured 290 reforms implemented by 137 economies (figure 1.7). Almost one-third of all reforms recorded in 2017/18 were implemented in two

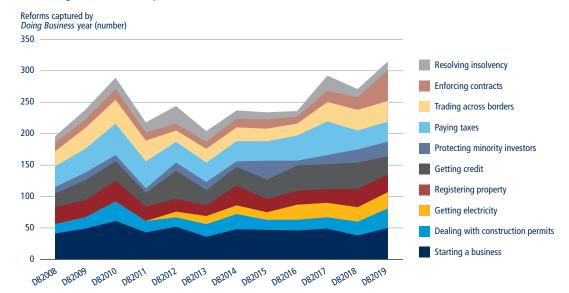


FIGURE 1.7 Doing Business 2019 captured a record 314 reforms in 128 economies

Note: The getting electricity indicator set was added in Doing Business 2012. The report's geographical coverage has gradually expanded from 178 economies in Doing Business 2008 to 181 in Doing Business 2009, 183 in Doing Business 2010, 185 in Doing Business 2013, 189 in Doing Business 2014 and 190 economies since Doing Business 2017.

areas—starting a business and enforcing contracts (table 1.2). *Doing Business* 2019 also recorded the lowest number of changes to making it more burdensome for businesses to operate since *Doing Business* 2007.²²

In 2017/18, one-quarter of economies measured by *Doing Business* made

starting a business easier by reducing the procedures, time or cost associated with company incorporation. Twenty-three of the 50 economies that reformed in this area did so by simplifying preregistration or registration formalities. Such changes can vary from integrating multiple application forms into a single registration template to abolishing requirements for

TABLE 1.2	Starting a business continues to be the most popular area of reform in
2017/18	

Area of reform	Number of reforms in 2017/18	Region(s) with the highest share of reformers in 2017/18
Starting a business	50	East Asia & Pacific
Dealing with construction permits	31	Europe & Central Asia
Getting electricity	26	East Asia & Pacific
Registering property	28	Sub-Saharan Africa
Getting credit	29	Middle East & North Africa and South Asia
Protecting minority investors	23	Middle East & North Africa
Paying taxes	31	South Asia
Trading across borders	33	Europe & Central Asia
Enforcing contracts	49	Sub-Saharan Africa
Resolving insolvency	14	South Asia

Source: Doing Business database.

Note: The labor market regulation indicators also recorded 19 regulatory changes in Doing Business 2019. These changes are not included in the total reform count.

site inspections or bank certificates prior to company incorporation. By allowing voluntary value added tax registration at the time of business incorporation, Georgia reduced its relative gap to the best regulatory performance on starting a business the most in 2017/18. Previously, entrepreneurs had to make a separate visit to the Revenue Service for value added tax registration after company registration. Georgia also enhanced its existing one-stop shop for business incorporation, allowing entrepreneurs to start a company through a single procedure.

The second highest number of business regulatory reforms (49) captured by *Doing Business 2019* is in the area of enforcing contracts. This uptick in reform can be attributed mainly to the achievements of the 17 member states of the Organization for the Harmonization of Business Law in Africa, known by its French acronym OHADA. The organization adopted a Uniform Act on Mediation in 2017 (filling a legislative void that existed in most OHADA member states) which introduced mediation as an amicable mode of dispute settlement. The OHADA Uniform Act adopts a broad scope of application by covering conventional and judicial mediation and sets out the guiding principles for the conduct of mediation.

Doing Business also recorded a historic number of reforms (26) in the area of getting electricity. East Asia and the Pacific has the highest share of reformers, with 28% of economies from this region improving on the getting electricity indicators. Sub-Saharan African economies recorded eight reforms in this area, the highest number of any region worldwide.

The economies of Europe and Central Asia and Sub-Saharan Africa were the most active in reforming their regulatory frameworks in 2017/18, with four of every five economies substantially improving business regulations in both regions. Nineteen economies in Europe and Central Asia implemented a total of 54 regulatory reforms improving the business environment. A total of 107 business regulatory reforms were recorded by *Doing Business* across 40 economies in Sub-Saharan Africa. Both regions captured reforms in every topic measured by *Doing Business*. Indeed, reforms undertaken by economies in these two regions represent half of all reforms recorded globally. In 2017/18 Sub-Saharan Africa implemented the most reforms ever recorded by *Doing Business* and the highest total number of reforming economies.

On average, Sub-Saharan African economies increased their ease of doing business scores by 0.99 points this year, slightly below the average improvement of 1.00 point for economies in Europe and Central Asia. With an increase of 2.73 points on average, South Asian economies recorded the largest score improvement. This achievement is not surprising as the region has the highest average number of reforms per reforming economy-a total of 19 reforms were implemented by five of the eight economies that comprise the region. The lowest share of reformers was observed in the OECD high-income group where 16 of 34 economies implemented a total of 23 reforms (or 7% of the global count). Latin America and the

Caribbean (which is the fourth highest scoring region) had the second lowest share of reformers with 56% of economies implementing reforms in 2017/18. Naturally, economies in these two regions had the lowest average increase in their ease of doing business score in 2017/18: +0.16 points on average in OECD high-income economies (which is the highest performing region and therefore has little room for improvement) and +0.22 points on average in Latin America and the Caribbean.

Worldwide, the 10 economies showing the most notable improvement in performance on the Doing Business indicators in 2017/18 are Afghanistan, Djibouti, China, Azerbaijan, India, Togo, Kenya, Côte d'Ivoire, Turkey and Rwanda (table 1.3). Together, these economies implemented a total of 62 business regulatory reforms across all areas measured by Doing Business. Overall, the 10 top improvers implemented the most regulatory reforms in the areas of starting a business, getting credit and paying taxes (with eight reforms in each area). This very diverse set of economies includes

TABLE 1.3	The 10 ec	onomies in	es improving the most across three or more areas measured by <i>Doing Business</i> in 2017/18									
		Change				Reforms ma	aking it e	asier to do k	ousiness			
Economy	Ease of doing business rank	Change in ease of doing business score	Starting a business	Dealing with construction permits	Getting electricity	Registering property	Getting credit	Protecting minority investors	Paying taxes	Trading across borders	Enforcing contracts	Resolving insolvency
Afghanistan	167	+10.64	~				~	~	~			~
Djibouti	99	+8.87	~			~	~	~			~	~
China	46	+8.64	~	~	~	~		~	~	~		
Azerbaijan	25	+7.10		~	~	~	~	~	~	~		~
India	77	+6.63	~	~	~		~		~	~		
Togo	137	+6.32	~	~	~	~			~		~	
Kenya	61	+5.25				~	~	~	~			~
Côte d'Ivoire	122	+4.94	~	~			~		~		~	
Turkey	43	+4.34	~	~			~		~	~	~	~
Rwanda	29	+4.15	~		~	~	~			~	~	~

Source: Doing Business database.

Note: Economies are selected on the basis of the number of reforms and ranked on how much their ease of doing business score improved. First, *Doing Business* selects the economies that implemented reforms making it easier to do business in three or more of the 10 areas included in this year's aggregate ease of doing business score. Regulatory changes making it more difficult to do business are subtracted from the number of those making it easier. Second, *Doing Business* ranks these economies on the increase in their ease of doing business score from the previous year. The improvement in their score is calculated not by using the data published in 2017 but by using comparable data that capture data revisions. The choice of the most improved economies is determined by the largest improvements in the ease of doing business score among those with at least three reforms.

some of the largest and the smallest in the world, showing that economies of all sizes can be successful reformers in *Doing Business*.

Afghanistan—the top improver in Doing Business 2019—focused on enhancing the legal framework for businesses. Minority investor protections were strengthened substantially, making Afghanistan one of the economies advancing most in this area. A new law on limited liability companies made noteworthy progress toward mitigating the risks of prejudicial conflicts of interest in companies and strengthening corporate governance structures. In addition, the Commercial Procedure Code was amended to grant greater powers to shareholders to challenge related-party transactions. Afghanistan also adopted a new insolvency legal framework in 2018.

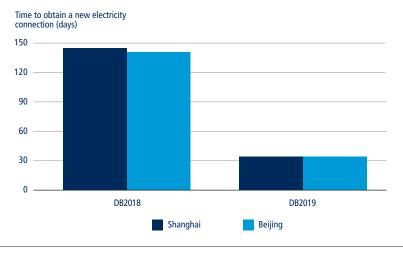
The two economies with the largest populations, China and India, demonstrated impressive reform agendas. Both governments took a carefully designed approach to reform, aiming to improve the business regulatory environment over the course of several years. China is the only economy from East Asia and the Pacific to join the Doing Business 2019 list of 10 top improvers. China focused its reform efforts in 2017/18 on increasing the efficiency of business processes. The utility distribution companies in both Beijing and Shanghai undertook several initiatives that significantly reduced the time to obtain a new electricity connection (figure 1.8). China digitalized new grid connection applications offering online payment while eliminating the external site visit from the utility in Beijing. During the first half of 2018, China introduced reform measures to streamline its construction permitting process by implementing unified platforms for all building review processes carried out before the approval of a building permit in both Beijing and Shanghai. The reforms also simplified documentation requirements, improved processing times, expanded public access to information

and introduced a unified application for inspections carried out after the completion of construction. Similarly, the District Real Estate Registries of both Beijing and Shanghai implemented a new connected platform streamlining the registration process for new buildings. To facilitate cross-border trade, China implemented a national trade single window linking the customs and tax administration, port authorities, the Ministry of Commerce and other agencies involved in the export and import processes.

India also focused on streamlining business processes. Under its National Trade Facilitation Action Plan 2017-2020, India implemented several initiatives that improved the efficiency of cross-border trade, reducing border and documentary compliance time for both exports and imports (figure 1.9). Enhanced risk-based management now allows exporters to seal their containers electronically at their own facilities; as little as 5% of shipments must undergo physical inspections. India also invested in port equipment, strengthened management and improved electronic document flow. By implementing the Single Window Clearance System in Delhi and the Online Building Permit Approval System in Mumbai during the second half of 2017, India also continued to streamline and centralize its construction permitting process. Regarding getting electricity, newly-adopted regulations from the Delhi Electricity Regulatory Commission require that electrical connections be completed within 15 days of the application's acceptance. To comply with this regulation, Tata Power Delhi Distribution deployed more personnel as well as tracking tools and key performance indicators to monitor each commercial connection.

Djibouti and India are the only economies to make the list of 10 top improvers for the second consecutive year. Djibouti introduced a total of 11 business regulatory reforms in the past two editions of Doing Business, while India made 14 sizeable improvements during the same period. Djibouti, the only economy from the Middle East and North Africa region in the list of 10 top improvers this year, has targeted its reform agenda toward strengthening its legal framework. For example, Djibouti implemented strict deadlines for registering the property sale agreement with the Tax Authority and digitizing its land registry. The country also made substantial enhancements to the process of resolving commercial disputes by adopting a new civil





Source: Doing Business database.

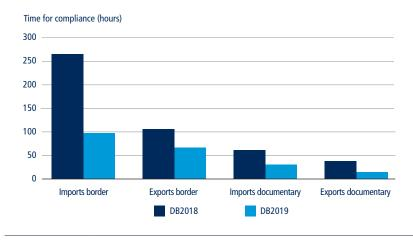


FIGURE 1.9 India decreased border and documentary compliance time for both exports and imports

procedure code that regulates voluntary conciliation, mediation proceedings and case management techniques, including time standards for key court events. Enforcing contracts is easier following the creation of a dedicated division within the court of first instance to resolve commercial cases. With regards to resolving insolvency, Djibouti established equal treatment of creditors in reorganization proceedings and increased creditors' participation by granting them the right to approve the appointment of the insolvency representative and the sale of substantial assets of the debtor in the course of insolvency proceedings.

In Europe and Central Asia, Azerbaijan implemented eight reforms making it easier to do business in 2017/18, a record number among the 10 top improvers and globally, and Turkey implemented seven reforms. Several of these reforms involve institutional changes. Azerbaijan opened a single window at the Baku City Executive Office for dealing with construction permits, for example, reducing the time to obtain a building permit by 80 days and the cost by 12,563 manat (about \$7,500). Another one-stop shop-the Asan Communal facilitystreamlined the process of connecting to the electricity grid. To improve access

to credit, Azerbaijan established a new credit bureau and a new unified collateral registry. In Turkey, the government's reform effort focused on improving the electronic processing of documents and providing more information on specific regulations. Istanbul and other municipalities across the country published on their websites all relevant regulations, fee schedules and pre-application requirements related to construction permits. The Ministry of Justice now publishes all judgments rendered by the Istanbul commercial courts, the civil courts of intellectual and industrial rights and the Istanbul Regional Court of Justice on legal disputes concerning commercial, intellectual and industrial rights since 2014. Furthermore, the Banks Association of Turkey Risk Center began sharing credit information from seven telecommunications companies.

With four economies—Côte d'Ivoire, Kenya, Rwanda and Togo—Sub-Saharan Africa is the most represented region in the *Doing Business 2019* list of 10 top improvers. Digitization was a common theme among the business regulatory reforms recorded by these four economies. Côte d'Ivoire and Togo introduced online systems for filing corporate income tax and value added tax returns, while Kenya simplified the process of providing value added tax information by enhancing its existing online system, iTax. Rwanda streamlined the process of starting a business by replacing its electronic billing machine system with new software that allows taxpayers to issue value added tax invoices. The free software, which is provided by the office of the Revenue Authority, allows taxpayers to issue value added tax invoices from any printer, eliminating the previous requirement to purchase and set up a special billing machine. Togo made it faster to check company name availability by fully operationalizing its online one-stop shop. Digital solutions were also implemented in the area of property registration. Togo developed an ambitious digitization project for modernizing its land administration system and, by February 2018, 97.2% of all land titles in Lomé had been scanned. In Kenya, the Ministry of Lands and Physical Planning implemented an online land rent financial management system on the eCitizen portal, enabling property owners to determine the amount owed in land rent, make an online payment and obtain the land rates clearance certificate digitally. Rwanda's Land Management and Use Authority launched a new website, which now includes statistics regarding the number of land disputes registered in 2017 for all judiciary districts. The National Agricultural Export Development Board of Rwanda also introduced an online system, allowing certificates of origin to be issued electronically.

Brazil, which recorded the largest score improvement in Latin America and the Caribbean in 2017/18, reformed in four areas measured by *Doing Business* as part of the country's ongoing effort to strengthen its business environment. Brazil introduced electronic certificates of origin in 2017, for example, following a pilot project that began in October 2016. After signing the Digital Certificates of Origin Act with Argentina under the framework of the Latin American Integration Association, certificates of origin for auto parts imports from Argentina are now obtained electronically, reducing document preparation and compliance time for Brazilian importers. Brazil made starting a business easier by launching online systems for company registration, moving its score for starting a business (80.23) closer to the global average. Overall, the BRIC economies-Brazil, Russia, India and China—improved their average ease of doing business score by a combined total of almost 19 points across various areas of business regulation. All four economies improved in the area of getting electricity and passed reforms simplifying the process of trading across borders.

Among OECD high-income economies, Belgium recorded the largest improvement in *Doing Business 2019* by strengthening access to credit. It also introduced changes to its insolvency legal framework. Two laws relating to reorganization and liquidation were streamlined into one and integrated into the Code of Economic Law. The scope of application of the law, traditionally limited to merchants, was extended to include the liberal professions, "second chance" rules were strengthened and the Code was amended to provide for the digitalization of all insolvency proceedings into a solvency register.

DOES TRAINING CIVIL SERVANTS AND COMMUNICATING REGULATORY CHANGES AFFECT THE BUSINESS CLIMATE?

Reform efforts will not always result in immediate improvements; indeed, some may have no impact at all. Efficient design and poor implementation are just two factors that explain why some reforms succeed while others fail. Once new regulation is enacted, it must be brought to practice—the role of dissemination should not be underestimated. The process of improving a business environment often spans several years. Naturally, every case is unique and a variety of factors influence each economic environment; business regulation is only one of those factors. Political stability, the level of economic development, natural resource endowment, cultural specifics, environmental risk and many other elements can each play a consequential role in the ability of an economy to implement regulatory change successfully. While some factors cannot be influenced, others lie within governments' direct control, for example the level of training provided to civil servants and the way in which regulatory change is communicated.

Doing Business data show that across economies there is a significant positive association between the availability of training programs for public officials and streamlined business regulation (figure 1.10). From the perspective of service providers—such as officers at land registries, judges, prosecutors or engineers—training serves as a platform to acquire new skills and keep existing knowledge up to date.²³ Such training improves experts' productivity and

FIGURE 1.10 More training opportunities for public officials are associated with a higher ease of doing business score



Average ease of doing business score (0–100)



Source: Doing Business database.

Note: The count of *Doing Business* topics for which training is offered to public sector officials ranges from 0 to 5, where each topic with government-provided training counts as 1 (left-hand figure). The topics are as follows: starting a business (+1), registering property (+1), getting electricity (+1), paying taxes (+1) and trading across borders (+1). The relationship is significant at the 1% level after controlling for income per capita. The sample comprises 166 economies. The legal degree requirement count (right-hand figure) ranges from 0 to 4 where each type of legal practitioner required to hold an advanced degree counts as 1. The types of legal practitioner are as follows: practicing lawyers (+1), judges (+1), insolvency representatives (+1) and law clerks (+1). The relationship is significant at the 1% level after controlling for income per capita.

capacity to serve customers, who in turn become better informed about new regulatory requirements or processes. Those with a better understanding of business regulatory processes are likely to comply more often with the required rules and procedures. Improved understanding, clarity and trust in regulatory requirements are associated with more efficiency in the regulatory framework.²⁴

In the area of judicial performance, those economies that make the training of judges mandatory are more likely to eniov higher resolution rates and better judicial decisions. Indeed, the training of judges is imperative for increased judicial efficiency and productivity.25, 26 Evidence from Pakistan indicates that reforms which provided judges with training are accompanied by positive effects on judicial efficiency and, consequently, entrepreneurship.27

Beyond training, governments have other options to enhance the implementation of business regulatory reform. Economies in which governments

effectively communicate changes to legislative processes tend to be associated with better business regulation and more reforms. While these results cannot be interpreted as causal, they do signal to policy makers that publicprivate dialogue is a powerful tool for increasing the number of reforms and improving business regulatory efficiency (figure 1.11).

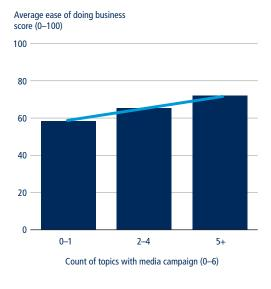
Effective public communication of business regulatory reform not only constitutes good practice—it also improves compliance from the private sector and holds the public sector accountable for regulatory violations.²⁸ Specifically, regulators who conduct workshops with the public or interested stakeholders are more likely to have better efficiency and quality of business legislation in their constituencies. Not surprisingly, economies where governments communicate regulatory changes through media-such as broadcast advertisements and announcements, social media, and mobile applicationsare likely to have a higher ease of doing

business score. Governments that make changes to laws or procedures publicly available through regulatory websites are also likely to perform better on the Doing Business indicators.

WHAT IS NEW IN THIS YEAR'S REPORT?

To further explore the links between training and the successful implementation of business regulation, Doing Business 2019 presents four case studies with a specific focus on training opportunities for public officials and communication of regulatory changes. The case study on starting a business and registering property analyzes new data on training opportunities available to public officials at the business and land registries. It finds that the provision of mandatory training for business registry officers is associated with higher registry efficiency. Similarly, holding annual training for land registry officers is associated with more effective registration procedures. Communicating changes at the business





Business regulatory reforms in 2017/18 (number) 3

> 2 - 4Count of topics with media campaign (0-6)

5 +

Source: Doing Business database.

Note: The count of topics with media campaign ranges from 0 to 6 where each topic with a media campaign launched to announce changes to regulation counts as 1. The topics are as follows: starting a business (+1), dealing with construction permits (+1), registering property (+1), getting credit (+1), protecting minority investors (+1) or paying taxes (+1). Both the left-hand and right-hand relationships are significant at the 1% level after controlling for income per capita; both samples comprise 76 economies.

٥

0–1

and land registries—through, for example, providing workshops for registry officers or information campaigns for system users—is associated with a lower time to complete transactions.

The case study on getting electricity highlights the benefits of comprehensive wiring regulation. To adequately mitigate safety risks, accreditation systems for electricians are essential, as are inspections of wiring installations and liability regimes. Doing Business data show that where electrical connection processes are efficient, there also tend to be robust quality control standards. Similarly, the case study on trading across borders draws on newly collected data to illustrate that the use of regular training to educate customs clearance officials and customs brokers is positively associated with lower border and documentary compliance times.

The case study on enforcing contracts and resolving insolvency explores the education and training that judges receive worldwide. It features examples of two judicial systems—Indonesia and the United Arab Emirates—each with adequate education and training frameworks in commercial and insolvency matters. The annex presents data analysis for the labor market regulation topic, including general trends and the relationship with firm performance.

NOTES

- Entrepreneurship Database (http://www .doingbusiness.org/data/exploretopics /entrepreneurship), World Bank Group.
- 2. Aghion, Fally and Scarpetta 2007; Herrendorf and Teixeira 2011.
- 3. Paunov 2016.
- 4. Demenet, Razafindrakoto and Roubaud 2016.
- 5. Sutherland 2011.
- 6. Agyeman, Abeka and Assiamah 2016.
- 7. Abeberese 2016.
- 8. Andersen and Dalgaard 2013.
- Aragón 2015; Christiansen, Schindler and Tressel 2013.
- 10. Berkowitz, Lin and Ma 2015; Mitton 2016.
- 11. Djankov, La Porta and others 2008.
- 12. Durnev, Errunza and Molchanov 2009.
- 13. Gutiérrez 2003.
- 14. Chaurey 2015.
- 15. Carluccio 2015.
- For more information on the research on the effects of business regulation published in *Doing Business 2014*, see http://www .doingbusiness.org/en/reports/global-reports /doing-business-2014.
- For more information on the legal research findings on business regulations and the law published in *Doing Business* 2016, see http:// www.doingbusiness.org/en/reports /global-reports/doing-business-2016.
- 18. These areas include: starting a business (DB2019, DB2018, DB2015, DB2009, DB2008), dealing with construction permits (DB2018, DB2016, DB2008), registering property (DB2019, DB2018, DB2017, DB2013, DB2010, DB2009, DB2008), getting credit (DB2014, DB2013, DB2010, DB2009, DB2007, DB2006), protecting minority investors (DB2019), paying taxes (DB2019, DB2008), trading across borders (DB2019, DB2018, DB2010, DB2008, DB2006). enforcing contracts (DB2015, DB2014, DB2011, DB2010), resolving insolvency (DB2014, DB2010, D2008). Substantial changes were observed in labor market regulation in DB2010.

- Since 2005 a total of five reforms have been captured in Mauritius in the area of starting a business, but four reforms contributed to the reduction in time for business incorporation.
- The extent of disclosure index ranges from 0 to 10, with higher values indicating greater disclosure.
- 21. Djankov, Georgieva and Ramalho 2018.
- Twenty-three changes making it more burdensome for businesses to operate were recorded in *Doing Business 2019*.
- 23. DeVaro, Maxwell and Morita 2017.
- 24. Dabla-Norris, Gradstein and Inchauste 2008.
- 25. Hadfield 2008.
- 26. Ichino, Polo and Rettore 2003.
- 27. Chemin 2009.
- 28. Macchiavello 2008.

TABLE 1A.1 Who reduced	d regulatory complexity and cost or strengther	ed legal institutions in 2017/18—and what did they do?		
Feature	Economies	Some highlights		
Making it easier to start a l	business			
Simplified preregistration and registration formalities (publication, notarization, inspection, and other requirements)	Afghanistan; Argentina; Bolivia; Brazil; Brunei Darussalam; Burundi; Côte d'Ivoire; Ethiopia; Guatemala; India; Mauritania; Morocco; Myanmar; New Zealand; Nigeria; Pakistan; Qatar; South Africa; Sudan; Thailand; Togo; Turkey; Vietnam	Argentina made starting a business easier by introducing an expedited process for limited liability companies that includes company incorporation, book legalization and tax and social security registration. India made starting a business easier by fully integrating multiple application forms into a general incorporation form.		
Abolished or reduced minimum capital requirement	Central African Republic; Guatemala; Kuwait; Timor-Leste; Togo	Kuwait made starting a business easier by eliminating the paid-in minimum capital requirement.		
Cut or simplified postregistration procedures (tax registration, social security registration, licensing)	Armenia; Belarus; Brunei Darussalam; Chile; Georgia; India; Indonesia; Kazakhstan; Mauritius; Peru; Philippines; Rwanda; Singapore; Zimbabwe	Indonesia made starting a business easier by combining different social security registrations. Mauritius made starting a business easier by linking the database of the business registry with the database of the social security office. Singapore made starting a business easier by abolishing corporate seals.		
Introduced or improved online procedures	Bolivia; China; Guatemala; Malaysia; Nigeria; Tanzania; Togo; United Arab Emirates; Vietnam	Nigeria made starting a business easier by introducing an online platform to pay stamp duties. Tanzania made starting a business easier by launching online company registrations. Vietnam made starting a business easier by publishing the notice of incorporation online.		
Introduced or improved one-stop shop	Cameroon; Chad; Djibouti; Egypt, Arab. Rep; Gabon; Guinea; Moldova; Togo; Tunisia	Moldova made starting a business easier by removing the requirement to separately file for registration with the National Bureau of Statistics. Tunisia made starting a business easier by combining different registrations at the one-stop shop.		
Making it easier to deal wi	th construction permits			
Reduced time for processing permit applications	Azerbaijan; Botswana; China; El Salvador; Ethiopia; Greece; Guinea; India; Kosovo; Malaysia; Malta; Russian Federation; Serbia; Sri Lanka; Taiwan, China; Zimbabwe	Sri Lanka made dealing with construction permits easier by reducing the processing times to issue several building certificates.		
Streamlined procedures	Azerbaijan; Botswana; China; El Salvador; Greece; India; Kosovo; Malaysia; Malta; Serbia; Sri Lanka	Kosovo made dealing with construction permits easier by streamlining the inspection system through the use of an in-house engineer.		
Adopted new building regulations	China; Côte d'Ivoire; Gabon; Ghana; Madagascar; Peru; Philippines; Togo	Ghana and Peru strengthened construction quality control by imposing stricter qualification requirements for professionals in charge of technical inspections. The Philippines made the construction sector safer by improving its risk management practices; latent defect liability insurance is now commonly obtained by industry players.		
Improved transparency	Burundi; China (Beijing); India; Mauritania; Sri Lanka; Turkey; Uruguay	Burundi increased the transparency of dealing with construction permits by publishing regulations related to construction online free of charge. Uruguay improved the quality of its building regulations by creating an online portal that provides information on the requirements and fees to obtain a building permit.		
Reduced fees	Azerbaijan; Cambodia; China; Gabon; Greece; Guinea; India; Macedonia, FYR; Madagascar; Niger; Togo	Macedonia, FYR made the construction permitting process less costly by reducing the land development fees.		
Introduced or improved one-stop shop	Azerbaijan; Belarus; China; India; Sri Lanka; Taiwan, China; Zimbabwe	Taiwan, China, made dealing with construction permits less time-consuming by improving the efficiency of its single window counter in the Taipei City Construction Management Office. Zimbabwe made dealing with construction permits faster by adopting a one-stop shop for building plan approvals.		
Introduced or improved electronic platforms or online services	China; India; Russian Federation; Serbia; Sri Lanka; Taiwan, China; Uruguay	Serbia reduced the time needed to obtain a construction permit by introducing an electronic application system.		
Making it easier to get elec	tricity			
Facilitated more reliable power supply and transparency of tariff information	Angola; Azerbaijan; Brazil (São Paulo); Gabon; Mozambique; Myanmar; Paraguay; Papua New Guinea; Rwanda; Saudi Arabia; South Africa; Togo; Thailand	Gabon improved the regulatory framework of the electricity sector; the national regulator now monitors the utility's performance on reliability of supply. Papua New Guinea improved the reliability of supply by expanding electricity generation capacities. Paraguay rolled out a Supervisory Control and Data Acquisition (SCADA) system to monitor power outages.		
Improved process efficiency	Algeria; Armenia; Azerbaijan; Hong Kong SAR, China; India (Delhi); Mozambique; Niger; Russian Federation; Rwanda; United Kingdom	Niger made the process for getting an electricity connection faster by increasing the stock of material the utility carries and by allowing the internal wiring certificate of conformity to be obtained at the same time as the external connection works.		
Streamlined approval process	Brunei Darussalam; China; France; Malaysia; Nigeria; Russian Federation; Thailand	Thailand streamlined procedures by setting up a dedicated task force at the utility that coordinates the external works, meter installation and electricity turn-on without the need for customer interaction.		
Reduced connection costs	Azerbaijan; China; India (Delhi); Russian Federation; Togo; United Arab Emirates	India (Delhi) issued a regulation prescribing new electricity charges. The United Arab Emirates made getting electricity easier by eliminating all costs for commercial and industrial connections of up to 150 kVA.		

TABLE 1A.1	Who reduced regulatory	complexity and cost or st	engthened legal institutions in 2017/18	—and what did they do?

Feature	Economies	Some highlights
Making it easier to register	r property	
Increased reliability of infrastructure	Croatia; Djibouti; Pakistan; Sri Lanka; Togo	Croatia became fully digitized, increasing the efficiency and transparency of services provided by the Land Registry and Cadaster. Sri Lanka worked toward implementing a fully digital Land Registry and Survey Department by rolling out a geographic information system and creating a Single Window Counter for the issuance of certificates.
Increased transparency of information	Azerbaijan; Croatia; Eswatini; Gabon; Indonesia; Israel; Mauritius; Pakistan; Papua New Guinea; Rwanda; Togo; Tunisia; United Arab Emirates; West Bank and Gaza	Gabon and Israel upgraded their official websites to include relevant information to the public at large regarding land registry services. Pakistan and West Bank and Gaza began publishing online official statistics tracking the number of transactions at the immovable property registration agency.
Reduced taxes or fees	Chad; Congo, Dem. Rep.; Congo, Rep.; Djibouti; Guinea; Togo	Congo, Dem. Rep. reduced the cost of securing land and property titles. Guinea reduced the fees to transfer property from 2% to 1.2% of the property value.
Reduced time for registering property	China; Djibouti; France; Kenya; Malawi; Malaysia; Morocco; Sri Lanka; Togo; West Bank and Gaza	Malawi made property transfer faster by decentralizing the consent to transfer property to local government authorities.
Increased administrative efficiency	China; Djibouti; Indonesia; Israel; Kenya; Morocco; Niger; Pakistan; Senegal; Sri Lanka; Togo	Niger improved communication between the taxation department and the registration department by merging procedures, making reviewing and approving property transfers significantly faster. Senegal further streamlined the interactions between different departments at the Property Registry (Conservation Foncière).
Strengthening legal rights	of borrowers and lenders	
Created a unified and/or modern collateral registry for movable property	Azerbaijan; Belgium; Kenya; Nicaragua; United Arab Emirates	United Arab Emirates established a modern and unified collateral registry.
Introduced a functional and secured transactions system	Azerbaijan; Kenya	Kenya strengthened access to credit by implementing a functional secured transactions system. The new law regulates functional equivalents to loans secured with movable property, such as financial leases and fiduciary transfer of title.
Allowed for general description of assets that can be used as collateral	Djibouti	Djibouti allowed the general description of debts and obligations.
Expanded range of movable assets that can be used as collateral	Azerbaijan; Belgium, Djibouti; Egypt, Arab. Rep.; Turkey; United Arab Emirates	Egypt, Arab Rep. introduced a new law that broadens the scope of assets which can be used as collateral to secure a loan.
Granted absolute priority to secured creditors or allowed out-of-court enforcement	Afghanistan; Belgium; Djibouti; Egypt, Arab. Rep.; India; Sudan; Turkey; United Arab Emirates	Afghanistan introduced a new law that grants secured creditors absolute priority over other claims within insolvency proceedings.
Granted exemptions to secured creditors from automatic stay in insolvency proceedings	Azerbaijan; Rwanda; Sudan	Rwanda adopted a new law on insolvency that contemplates protections for secured creditors during an automatic stay in reorganization proceedings.

Improving the sharing of credit information

Established a new credit bureau or registry	Azerbaijan; Benin; Haiti; Ireland; San Marino	San Marino improved access to credit information by launching a new credit registry.
Improved regulatory framework for credit reporting	Antigua and Barbuda; Bahamas, The; Grenada; Madagascar	Madagascar improved access to credit information by adopting a law that creates a new credit information system.
Expanded scope of information collected and reported by credit bureau or registry	Brazil; Côte d'Ivoire; Indonesia; Jamaica; Jordan; Turkey	In Indonesia, one public utility began submitting positive and negative information on consumer accounts to the credit bureau.
Introduced bureau or registry credit scores as a value- added service	Brunei Darussalam; Zimbabwe	In Brunei Darussalam, the credit registry began offering credit scores to banks and other financial institutions to better inform their lending decisions.
Guaranteed by law borrowers' right to inspect data	Mauritania; Qatar	Qatar adopted the Consumer Credit Act 2016 guaranteeing borrowers' right to inspect their own data.
Expanded borrower coverage by credit bureau or registry	Côte d'Ivoire; Zimbabwe	Zimbabwe expanded the number of borrowers listed by its credit registry with information on their borrowing history from the past five years to more than 5% of the adult population.

Feature	Economies	Some highlights		
Strengthening minority inv	estor protections			
Expanded shareholders' role in company management Superstrict Strategy (Strate Strategy Strat		The Philippines issued new rules for companies listed on its stock exchange. Shareholders can now approve the appointment and dismissal of the auditor and companies must establish an audit committee composed exclusively of board members.		
Increased disclosure requirements for related-party transactions	Afghanistan; Armenia; Bahrain; Cyprus; Djibouti; Kenya; Kuwait; Tunisia; Ukraine	In Tunisia, an amendment to capital market rules requires that companies promptly make public information on interested party transactions and conflicts of interest.		
Enhanced access to information in shareholder actions	Afghanistan; Bahrain; China; Djibouti; Jordan; Sudan	Djibouti introduced major changes to its Code of Commerce. Among the changes, any information relevant to the subject matter of the claim must now be made available to shareholders when they bring a lawsuit.		
Increased director liability Djibouti; Kenya; Saudi Arabia		Kenya enacted the Companies Amendment Act 2017, which holds directors liable for transactions with interested parties valued at 10% or more of a company's assets and that cause damages to the company. Directors involved in prejudicial transactions are now required to pay damages, disgorge profits and may be disqualified from holding similar office for up to five years.		
Making it easier to pay tax	es			
Introduced or enhanced electronic systems	Azerbaijan; Bahamas, The; Bhutan; China; Côte d'Ivoire; Cyprus; Finland; Iran, Islamic Rep.; Jordan; Kenya; Mauritius; Panama; Sri Lanka; Thailand; Togo; Turkey	The Bahamas implemented an online system for filing and payment of value added tax		
Reduced profit tax rate, allowed for more tax- deductible expenses and made changes to tax depreciation rules		Ecuador introduced a Tax Incentive Law in 2017 allowing businesses to deduct ar additional 100% on amounts paid to cover private medical insurance or prepaid health care for its employees.		
Reduced labor taxes and mandatory contributions, or taxes other than profit and labor		Vietnam reduced the employer's contribution to the labor fund from 1% to 0.5%		
Introduced new or significantly revised tax law or tax code	Georgia; India	India introduced the Maharashtra Goods and Services Tax Act 2017 and the Delhi Goods and Services Tax Act 2017, which unified all sales taxes into one new tax called the Goods and Services Tax (GST).		
Simplified tax compliance processes or decreased number of tax filings or payments Afghanistan; Armenia; Azerbaijan; China; Georgia; India; Kenya; Kosovo; Lithuania; Vietnam		Armenia improved the quality of the local accounting software (Arm accounting) for corporate income tax and labor taxes in 2017 by incorporating a wider range or tax calculations. This allowed for the integration of the local accounting software with the tax authority's secure data transmission and storage system.		
Merged or eliminated taxes	China; Cyprus; Ecuador; India; Kenya; Lithuania; Tunisia; Vietnam	Cyprus abolished the immovable property tax and did not extend the levy of the Specia Contribution for Employees, Pensioners and Self-Employed individuals in 2017.		
Improved VAT refund process	Egypt, Arab Rep.; Iran, Islamic Rep.; Kosovo; Mauritius; Mozambique	Mauritius introduced an expedited processing system for the repayment of value added tax refunds and upgraded its online platform to allow for the online submission of invoices and amended corporate tax returns.		
Improved tax audit processes and correction of corporate income tax processes	Afghanistan; Iran, Islamic Rep.; Kosovo; Mauritius	In 2017 Afghanistan introduced a new tax administration and law manual with clear rules and guidelines on tax audit and automated the submission of tax returns.		

Feature	Economies	Some highlights
Making it easier to trade a	cross borders	
Introduced or improved electronic submission and processing of documents for exports	Angola; Azerbaijan; China; Congo, Dem. Rep.; India; Iran, Islamic Rep.; Kazakhstan; Kosovo; Lesotho; Lithuania; Malaysia; Morocco; Mozambique; Nigeria; Russian Federation; Rwanda; Saudi Arabia; Thailand; Turkey; Uganda; Uzbekistan	Kazakhstan made trading across borders easier by introducing an electronic customs declaration system, ASTANA-1 IS, and reducing customs administrative fees. Uganda fully implemented the Centralized Document Processing Centre, an electronic processing platform that centralizes all documentary checks. Traders in Uganda also began using the Uganda Electronic Single Window, which allows for electronic submission of documents as well as for the exchange of information between trade agencies.
Introduced or improved electronic submission and processing of documents for imports	Angola; Azerbaijan; Bahrain; Brazil; China; Congo, Dem. Rep.; Ghana; India; Iran, Islamic Rep.; Lesotho; Malaysia; Morocco; Mozambique; Nigeria; Paraguay; Russian Federation; Saudi Arabia; Turkey; Uganda	Lesotho made importing faster by implementing the Automated System for Customs Data (ASYCUDA), reducing documentary compliance time for imports by two hours. In January 2017, Paraguay introduced the legal validity of the electronic signature for trade operations.
Strengthened border infrastructure for exports	China; El Salvador; India; Malaysia; Morocco; Rwanda; Uganda	El Salvador made exporting easier by introducing an intermediate customs post in Santa Ana, reducing congestion at the Anguiatú border crossing. Rwanda reduced border compliance time by having staff from the Rwanda Revenue Authority and the Tanzania Revenue Authority at the Rusomo one-stop border post, the result of the implementation of the Single Customs Territory.
Strengthened border infrastructure for imports	Bahrain; China; India; Malaysia; Morocco; Mozambique; Nigeria; Rwanda; Saudi Arabia; Uganda	Malaysia strengthened infrastructure at Port Klang by opening a second gate with additional scanners, upgrading the management system, expanding two terminals and decreasing the cut-off time.
Enhanced customs administration and inspections for exports and imports	Algeria; Azerbaijan; China; Ghana; Guinea; India; Iran, Islamic Rep.; Kazakhstan; Kosovo; Kyrgyz Republic; Lao PDR; Malaysia; Mauritius; Nigeria; Russian Federation; Rwanda; Tajikistan; Turkey; Ukraine	Mauritius made exporting easier by introducing a risk-based management system which reduced border compliance time by 14 hours. Ukraine made trading across borders easier by eliminating the verification requirement on auto-parts. Kosovo also introduced simplified controls at the border with Albania, reducing the numbe of physical examinations during customs clearance.
Making it easier to enforce	contracts	
Introduced significant changes to the applicable civil procedure or enforcement rules	Albania; Armenia; Djibouti; Kyrgyz Republic; Malawi; Mongolia; Niger; Nigeria (Lagos); Rwanda; São Tomé and Príncipe; Saudi Arabia; Slovenia; Sri Lanka; Ukraine	Kyrgyz Republic, Slovenia, Sri Lanka and Ukraine amended the civil procedure rules to introduce a pre-trial conference as part of the case management techniques used in court. Albania, Armenia, Niger, Nigeria (Lagos) and Ukraine issued new rules of procedure for small claims.
Expanded court automation by introducing electronic payment, electronic service of process, automatic assignment of cases to judges or by publishing judgments	Canada; Georgia; Jordan; Kazakhstan; Madagascar; Poland; Puerto Rico (U.S.); Slovak Republic; Turkey; Vietnam; Zambia; Zimbabwe	Canada, Jordan and Puerto Rico (U.S.) implemented a platform to pay fees electronically. Georgia, Madagascar and Poland introduced random and automatic assignment of cases to judges throughout the courts. Slovak Republic implemented electronic service of process. Kazakhstan, Turkey, Vietnam and Zimbabwe made decisions rendered in commercial cases publicly available.
Introduced or expanded the electronic case management system	Denmark; Kazakhstan; Madagascar; Namibia; Puerto Rico (U.S.)	Denmark, Madagascar and Puerto Rico (U.S.) introduced an electronic case management system. Kazakhstan and Namibia introduced the possibility of generating performance measurement reports.
Introduced electronic filing	Canada; Chile; Denmark; Puerto Rico (U.S.); Saudi Arabia	Canada, Chile, Denmark, Puerto Rico (U.S.) and Saudi Arabia introduced an electronic filing system for commercial cases, allowing attorneys to submit the initial summons online.
Introduced or expanded specialized commercial court	Djibouti; Ethiopia	Djibouti and Ethiopia introduced dedicated benches to resolve commercial dispute:
Expanded the alternative dispute resolution framework	Benin; Burkina Faso; Cameroon; Central African Republic; Chad; Comoros; Congo, Dem. Rep.; Congo, Rep.; Côte d'Ivoire; Djibouti; Equatorial Guinea; Gabon; Guinea; Guinea-Bissau; Ireland; Kyrgyz Republic; Mali; Niger; Senegal; Singapore; Sudan; Toqo; Turkey	Djibouti, Ireland and Kyrgyz Republic adopted laws that regulate all aspects of mediation as an alternative dispute resolution mechanism. Sudan recognized voluntary conciliation and mediation as ways of resolving commercial disputes. Turkey introduced financial incentives for mediation.

TABLE 1A.1 Who reduced regulatory complexity and cost or strengthened legal institutions in 2017/18—and what did they do?					
Feature	Economies	Some highlights			
Making it easier to resolve	insolvency				
Improved the likelihood of successful reorganization	Afghanistan; Djibouti; Egypt, Arab. Rep.; Kenya; Morocco; Pakistan; Rwanda; Turkey	Morocco established the possibility for the debtor to receive new financing after the commencement of insolvency proceedings and introduced corresponding priority rules.			
Introduced a new restructuring procedure	Afghanistan; Egypt, Arab. Rep.; Malaysia; Pakistan	Pakistan introduced the option of reorganization for commercial entities as an alternative to previously available option of liquidation.			
Strengthened creditors' rights	Afghanistan; Djibouti; Kenya; Kyrgyz Republic; Morocco; Rwanda; Sudan; Turkey	Kyrgyz Republic granted an individual creditor the right to access information about the debtor's business and financial affairs.			
Improved provisions on treatment of contracts during insolvency	Afghanistan; Azerbaijan; Kenya; Kyrgyz Republic; Pakistan; Sudan	Kenya allowed for the continuation of contracts supplying essential goods and services to the debtor, giving the administrator the power to continue or disclaim contracts of the debtor.			
Streamlined insolvency procedures	Belgium; Burundi	Belgium unified its insolvency legal framework and streamlined provisions related to liquidation and reorganization procedures.			
Changing labor legislation					
Altered hiring rules and probationary period	Benin; Nepal	Benin increased the maximum length of fixed-term contracts. Nepal allowed fixed-term contracts for permanent tasks and reduced probationary periods.			
Amended regulation of working hours	Brazil; Canada; Haiti; India (Mumbai); Israel; Lithuania; Nepal; Norway; South Sudan	India (Mumbai) eliminated restrictions on weekly holiday work and introduced a 100% wage premium for work on the weekly rest day.			
Changed redundancy rules and cost	Azerbaijan; Brazil; Costa Rica; France; Lithuania; Nepal; South Sudan	France increased severance payments. Lithuania decreased the notice period and severance payments in case of redundancy. Nepal eliminated the third-party approval requirement in case of redundancy.			
Reformed legislation regulating worker protection and social benefits	Bulgaria; Canada; Costa Rica; Israel; Luxembourg; Malaysia; Mali; Mozambique; Nepal; South Sudan; United States (New York)	Canada introduced two days of paid sick leave. Israel, Luxembourg, Nepal and South Sudan increased the duration of paid maternity leave.			

Note: Reforms affecting the labor market regulation indicators are included here but do not affect the ranking on the ease of doing business.



- Doing Business measures aspects of business regulation affecting small and medium-size domestic firms defined based on standardized case scenarios and located in the largest business city of 190 economies. In addition, for 11 economies a second city is covered.
- Doing Business covers 11 areas of business regulation. Ten of these areas—starting a business, dealing with construction permits, getting electricity, registering property, getting credit, protecting minority investors, paying taxes, trading across borders, enforcing contracts and resolving insolvency—are included in the ease of doing business score and ease of doing business ranking. Doing Business also measures features of labor market regulation, which is not included in these two measures.
- Doing Business relies on four main sources of information: the relevant laws and regulations, Doing Business respondents, the governments of the economies covered and World Bank Group regional staff.
- Over the past 16 years more than 43,800 professionals in 190 economies have assisted in providing the data that inform the *Doing Business* indicators.
- Doing Business data are widely used by governments, researchers, international organizations and think tanks to guide policies, conduct research and develop new indexes.
- There are no methodological changes in *Doing Business 2019* data.



About Doing Business

Doing Business is founded on the principle that economic activity benefits from clear and coherent rules: rules that set out strong property rights, facilitate the resolution of disputes and provide contractual partners with protections against arbitrariness and abuse. Such rules are much more effective in promoting growth and development when they are efficient, transparent and accessible to those for whom they are intended. The strength and inclusivity of the rules also have a crucial bearing on how societies distribute the benefits and finance the costs of development strategies and policies.

Good rules create an environment where new entrants with drive and innovative ideas can get started in business and where productive firms can invest, expand and create new jobs. The role of government policy in the daily operations of small and medium-size domestic firms is a central focus of the Doing Business data. The objective is to encourage regulation that is efficient, transparent and easy to implement so that businesses can thrive and promote economic and social progress. Doing Business data focus on the 11 areas of regulation affecting small and medium-size domestic firms in the largest business city of an economy. The project uses standardized case studies to provide objective, quantitative measures that can be compared across 190 economies.

FACTORS DOING BUSINESS MEASURES

Doing Business captures several important dimensions of the regulatory environment affecting domestic firms. It provides quantitative indicators on regulation for starting a business, dealing with construction permits, getting electricity, registering property, getting credit, protecting minority investors, paying taxes, trading across borders, enforcing contracts and resolving insolvency (table 2.1). *Doing Business* also measures features of labor market regulation which are reported as a separate section and not included in the ranking.

How the indicators are selected

The design of the *Doing Business* indicators has been informed by theoretical insights gleaned from extensive research and the literature on the role of institutions in enabling economic development.¹ In addition, the background papers developing the methodology for each of the *Doing Business* indicator sets have established the importance of the rules and regulations that *Doing Business* focuses on for such economic outcomes as trade volumes, foreign direct investment (FDI), market capitalization in

TABLE 2.1 What Doing Business measures—11 areas of business regulation				
Indicator set	What is measured			
Starting a business	Procedures, time, cost and paid-in minimum capital to start a limited liability company for men and women			
Dealing with construction permits	Procedures, time and cost to complete all formalities to build a warehouse and the quality control and safety mechanisms in the construction permitting system			
Getting electricity	Procedures, time and cost to get connected to the electrical grid, the reliability of the electricity supply and the transparency of tariffs			
Registering property	Procedures, time and cost to transfer a property and the quality of the land administration system for men and women			
Getting credit	Movable collateral laws and credit information systems			
Protecting minority investors	Minority shareholders' rights in related-party transactions and in corporate governance			
Paying taxes	Payments, time and total tax and contribution rate for a firm to comply with all tax regulations as well as postfiling processes			
Trading across borders	Time and cost to export the product of comparative advantage and import auto parts			
Enforcing contracts	Time and cost to resolve a commercial dispute and the quality of judicial processes for men and women			
Resolving insolvency	Time, cost, outcome and recovery rate for a commercial insolvency and the strength of the legal framework for insolvency			
Labor market regulation	Flexibility in employment regulation and aspects of job quality			

stock exchanges and private credit as a percentage of GDP.²

The choice of the 11 sets of *Doing Business* indicators has also been guided by economic research and firmlevel data, specifically data from the World Bank Enterprise Surveys.³ These surveys provide data highlighting the main obstacles to business activity as reported by entrepreneurs from more than 136,880 companies in 139 economies. Access to finance and access to electricity, for example, are among the factors identified by the surveys as important to businesses—inspiring the design of the *Doing Business* indicators on getting credit and getting electricity.

Some *Doing Business* indicators give a higher score for more regulation and better-functioning institutions (such as courts or credit bureaus). Higher scores are given for stricter disclosure requirements for related-party transactions, for example, in the area of protecting minority investors. Higher scores are also given for a simplified way of applying regulation that keeps compliance costs for firms low—such as by easing the burden of business startup formalities with a one-stop shop or through a single online portal. Finally, the scores reward economies that apply a risk-based approach to regulation as a way to address social and environmental concerns—such as by imposing a greater regulatory burden on activities that pose a high risk to the population and a lesser one on lower-risk activities. Thus, the economies that rank highest on the ease of doing business are not those where there is no regulation, but those where governments have managed to create rules that facilitate interactions in the marketplace without needlessly hindering the development of the private sector.

The ease of doing business score and ease of doing business ranking

To provide different perspectives on the data, *Doing Business* presents data both for individual indicators and for two aggregate measures: the ease of doing business score and the ease of doing business ranking. The ease of doing business score aids in assessing the absolute level of regulatory performance and how it improves over time. The individual indicator scores show the distance of each economy to the best regulatory performance observed in each of the indicators across all economies in the Doing Business sample since 2005 or the third year in which data were collected for the indicator. The best regulatory performance is set at the highest possible value for indicators calculated as scores, such as the strength of legal rights index or the quality of land administration index. This underscores the gap between a particular economy's performance and the best regulatory performance at any point in time and is used to assess the absolute change in the economy's regulatory environment over time as measured by *Doing Business* (see the chapter on the ease of doing business score and ease of doing business ranking). The ranking on the ease of doing business complements the ease of doing business score by providing information about an economy's performance in business regulation relative to the performance of other economies as measured by Doing Business.

Doing Business uses a simple averaging approach for weighting component indicators, calculating rankings and determining the ease of doing business score.⁴ Each topic covered by *Doing* Business relates to a different aspect of the business regulatory environment. The scores and rankings of each economy vary considerably across topics, indicating that a strong performance by an economy in one area of regulation can coexist with weak performance in another (figure 2.1). One way to assess the variability of an economy's regulatory performance is to look at its scores across topics (see the country tables). Qatar, for example, has an overall ease of doing business score of 65.89, meaning that it is about two-thirds of the way from the worst to the best performance. It scores highly at 99.44 on paying taxes, 87.67 on starting a

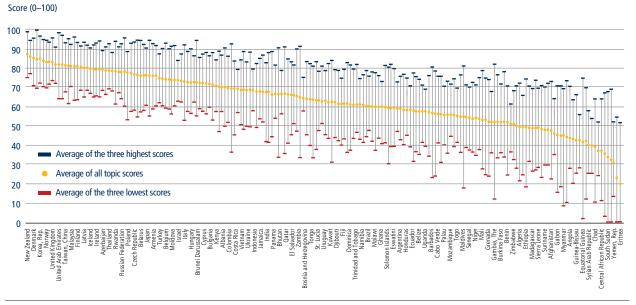


FIGURE 2.1 An economy's regulatory environment may be more business-friendly in some areas than in others

Note: The scores reflected are those for the 10 Doing Business topics included in this year's aggregate ease of doing business score. The figure is illustrative only; it does not include all 190 economies covered by this year's report. See the country tables for the scores for each Doing Business topic for all economies.

business and 83.27 on registering property. At the same time, it has a score of 28.33 for protecting minority investors, 38.12 for resolving insolvency and 40 for getting credit.

FACTORS DOING BUSINESS DOES NOT MEASURE

Many important policy areas are not covered by *Doing Business*; even within the areas it covers its scope is narrow (table 2.2). *Doing Business* does not measure the full range of factors, policies and institutions that affect the quality of an economy's business environment or its national competitiveness. It does

TABLE 2.2Examples of areas notcovered by Doing Business

Macroeconomic stability Development of the financial system Quality of the labor force Incidence of bribery and corruption Market size Lack of security not, for example, capture aspects of macroeconomic stability, development of the financial system, market size, the incidence of bribery and corruption or the quality of the labor force.

The focus is deliberately narrow even within the relatively small set of indicators included in Doing Business. The time and cost required for the logistical process of exporting and importing goods is captured in the trading across borders indicators, for example, but they do not measure the cost of tariffs or of international transport. Doing Business provides a narrow perspective on the infrastructure challenges that firms face, particularly in the developing world, through these indicators. It does not address the extent to which inadequate roads, rail, ports and communications may add to firms' costs and undermine competitiveness (except to the extent that the trading across borders indicators indirectly measure the quality of ports and border connections). Similar to the indicators on trading across borders, all aspects of commercial legislation are not covered by those on starting a

business or protecting minority investors. Given that *Doing Business* measures only a few features of each area that it covers, business regulatory reforms should not focus only on these narrow areas and should be evaluated within a broader perspective.

Doing Business does not attempt to guantify all costs and benefits of a particular law or regulation to society as a whole. The paving taxes indicators measure the total tax and contribution rate, which, in isolation, is a cost to businesses. However, the indicators do not measure-nor are they intended to measure-the benefits of the social and economic programs funded with tax revenues. Measuring the quality and efficiency of business regulation provides only one input into the debate on the regulatory burden associated with achieving regulatory objectives, which can differ across economies. Doing Business provides a starting point for this discussion and should be used in conjunction with additional data sources. Other World Bank Group databases that provide comprehensive data related to some areas of Doing Business include: Women,

Business and the Law, which measures legal restrictions on women's economic opportunities in 189 economies; the Logistic Performance Index, which benchmarks the performance of trade logistics in 160 economies; the World Governance Indicators, which provides data on different dimensions of governance in 214 economies; and Country Policy and Institutional Assessments, which measure the quality of policies and institutions in International Development Association (IDA) economies.⁵

ADVANTAGES AND LIMITATIONS OF THE METHODOLOGY

The *Doing Business* methodology is designed to be an easily replicable way to benchmark specific characteristics of business regulation—how they are implemented by governments and experienced by private firms on the ground. Its advantages and limitations should be understood when using the data (table 2.3).

Ensuring comparability of the data across a global set of economies is a central consideration for the *Doing Business* indicators, which are developed using standardized case scenarios with specific assumptions. One such assumption is the location of a standardized business the subject of the *Doing Business* case study—in the largest business city of the

economy. The reality is that business regulations and their enforcement may differ within a country, particularly in federal states and large economies. But gathering data for every relevant jurisdiction in each of the 190 economies covered by Doing Business is infeasible. Nevertheless, where policy makers are interested in generating data at the local level, beyond the largest business city, and learning from local good practices, Doing Business has complemented its global indicators with subnational studies (box 2.1). Also, coverage was extended to the second largest business city in economies with a population of more than 100 million (as of 2013) in Doing Business 2015.

Doing Business recognizes the limitations of the standardized case scenarios and assumptions. But while such assumptions come at the expense of generality, they also help to ensure the comparability of data. Some Doing Business topics are complex, and so it is important that the standardized cases are defined carefully. For example, the standardized case scenario usually involves a limited liability company or its legal equivalent. There are two reasons for this assumption. First, private limited liability companies are the most prevalent business form (for firms with more than one owner) in many economies around the world. Second, this choice reflects the focus of Doing Business on expanding opportunities for entrepreneurship: investors are encouraged to venture into business when potential losses are limited to their capital participation.

Another assumption underlying the Doing Business indicators is that entrepreneurs have knowledge of and comply with applicable regulations. In practice, entrepreneurs may not be aware of what needs to be done or how to comply with regulations and may lose considerable time trying to find out. Alternatively, they may intentionally avoid compliance-by not registering for social security, for example. Firms may opt for bribery and other informal arrangements intended to bypass the rules where regulation is particularly onerous-an aspect that helps explain differences between the de jure data provided by Doing Business and the de facto insights offered by the World Bank Enterprise Surveys.⁶ Levels of informality tend to be higher in economies with particularly burdensome regulation. Compared with their formal sector counterparts, firms in the informal sector typically grow more slowly, have poorer access to credit and employ fewer workers-and these workers remain outside the protections of labor law and, more generally, other legal protections embedded in the law.7 Firms in the informal sector are also less likely to pay taxes. Doing Business measures one set of factors that help explain the occurrence of informality and provides policy makers with insights into potential areas of regulatory reform.

TABLE 2.3 Advantages and limitations of the Doing Business methodology		
Feature	Advantages	Limitations
Use of standardized case scenarios	Makes data comparable across economies and methodology transparent	Reduces scope of data; only regulatory reforms in areas measured can be systematically tracked
Focus on largest business city ^a	Makes data collection manageable (cost-effective) and data comparable	Reduces representativeness of data for an economy if there are significant differences across locations
Focus on domestic and formal private sector	Keeps attention on formal sector—where regulations are relevant and firms are most productive	Unable to reflect reality for informal sector—important where that is large—or for foreign firms facing a different set of constraints
Reliance on expert respondents	Ensures that data reflect knowledge of those with most experience in conducting types of transactions measured	Indicators less able to capture variation in experiences among entrepreneurs
Focus on the law	Makes indicators "actionable"—because the law is what policy makers can change	Where systematic compliance with the law is lacking, regulatory changes will not achieve full results desired

a. In economies with a population of more than 100 million as of 2013, Doing Business covers business regulation in both the largest and second largest business city.

BOX 2.1 Subnational *Doing Business* indicators: the European Union series

Doing Business in the European Union is a series of subnational reports being produced by the World Bank Group at the request of and funded by the European Commission's Directorate-General for Regional and Urban Policy (DG REGIO). A first edition, covering 22 cities in Bulgaria, Hungary and Romania, was released in 2017. This year, 25 more cities in Croatia, the Czech Republic, Portugal and the Slovak Republic were benchmarked (see map). The next study in the subnational series will cover 24 cities in Greece, Ireland and Italy. The ambition is to continue this series until all member states with at least 4 million inhabitants have been covered. The focus of the series is on indicator sets that measure the complexity and cost of regulatory processes as well as the strength of legal institutions, affecting five stages in the life of a small to medium-size domestic firm: starting a business, dealing with construction permits, getting electricity, registering property and enforcing contracts through a local court.

Because many regulations and administrative measures are implemented or determined by local authorities, subnational *Doing Business* studies give a nuanced and comprehensive representation of the business regulatory system and the efficacy of the bureaucracy at the local administrative unit level. By providing a factual baseline, along with local examples of good practices, the studies promote peer learning—both within national boundaries and beyond—and convergence among locations toward regulatory good practices.

The results are revealing. The studies show that there remain substantial differences in the business environment both between and within EU member states. And these differences matter. A study that looked at cities in Italy, Poland, Romania and Spain found that firms located in places with a better business environment have a stronger performance in sales, employment and productivity growth as well as in investments.^a Reducing the cost for local firms to do business would enhance their efficiency and competitiveness abroad and encourage investments, which are critical for regional growth. A European Commission report on competitiveness in low-income and low-growth regions also emphasizes the need to improve public administration and make procedures more transparent.^b

The findings of the studies indicate how reform-minded officials can make tangible improvements by replicating good practices already existing in other cities in their country. For example, by adopting all the good practices found at the subnational level, all four member states benchmarked in 2018 would move substantially closer to the regulatory best performance.

The insights from the subnational *Doing Business in the European Union* series will be relevant for the individual country reports produced for the European Semester (the European Union's economic and fiscal policy coordination framework) and for the Cohesion Policy (the EU's main investment policy) and will be closely linked with the European Commission's "lagging regions" initiative, which studies constraints to growth and investment in the low-income and low-growth regions of the European Union.



a. Farole and others 2017.

b. European Commission 2017.

DATA COLLECTION IN PRACTICE

The Doing Business data are based on a detailed reading of domestic laws, regulations and administrative requirements as well as their implementation in practice as experienced by private firms. The report covers 190 economies—including some of the smallest and poorest economies, for which little or no data are available from other sources. The data are collected through several rounds of communication with expert respondents (both private sector practitioners and government officials), through responses to questionnaires, conference calls, written correspondence and visits by the team. Doing Business relies on four main sources of information: the relevant laws and regulations, Doing Business respondents, the governments of the economies covered and the World Bank Group regional staff (figure 2.2). For a detailed explanation of the Doing Business methodology, see the data notes at http:// www.doingbusiness.org.

Relevant laws and regulations

The Doing Business indicators are based mostly on laws and regulations:

approximately two-thirds of the data embedded in the Doing Business indicators are based on a reading of the law. In addition to filling out questionnaires, Doing Business respondents submit references to the relevant laws, regulations and fee schedules. The Doing Business team collects the texts of the relevant laws and regulations and checks the questionnaire responses for accuracy. The team will examine the civil procedure code, for example, to check the maximum number of adjournments in a commercial court dispute, and read the insolvency code to identify if the debtor can initiate liquidation or reorganization proceedings. These and other types of laws are available on the Doing Business law library website.8 Since the data collection process involves an annual update of an established database, having a very large sample of respondents is not strictly necessary. In principle, the role of the contributors is largely advisory-helping the Doing Business team to locate and understand the laws and regulations. There are quickly diminishing returns to an expanded pool of contributors. This notwithstanding, the number of contributors rose by 70% between 2010 and 2018.

Extensive consultations with multiple contributors are conducted by the team to minimize measurement errors for the rest of the data. For some indicators-for example, those on dealing with construction permits, enforcing contracts and resolving insolvency-the time component and part of the cost component (where fee schedules are lacking) are based on actual practice rather than the law on the books. This introduces a degree of judgment by respondents on what actual practice looks like. When respondents disagree, the time indicators reported by Doing Business represent the median values of several responses given under the assumptions of the standardized case.

Doing Business respondents

More than 43,800 professionals in 190 economies have assisted in providing the data that inform the Doing Business indicators over the past 16 years.⁹ This year's report draws on the inputs of more than 13,800 professionals.¹⁰ The Doing Business website shows the number of respondents for each economy and each indicator set.

Selected on the basis of their expertise in these areas, respondents are



FIGURE 2.2 How Doing Business collects and verifies the data



Doing Business offers policy makers a benchmarking tool useful in stimulating policy debate.

professionals who routinely administer or advise on the legal and regulatory requirements in the specific areas covered by Doing Business. Because of the focus on legal and regulatory arrangements, most of the respondents are legal professionals such as lawyers, judges or notaries. In addition, officials of the credit bureau or registry complete the credit information questionnaire. Accountants, architects, engineers, freight forwarders and other professionals answer the questionnaires related to paying taxes, dealing with construction permits, trading across borders and getting electricity. Information that is incorporated into the indicators is also provided by certain public officials (such as registrars from the company or property registry).

The *Doing Business* approach is to work with legal practitioners or other professionals who regularly undertake the transactions involved. Following the standard methodological approach for time-and-motion studies, *Doing Business* breaks down each process or transaction, such as starting a business or registering a building, into separate steps to ensure a better estimate of time. The time estimate for each step is given by practitioners with significant and routine experience in the transaction.

There are two main reasons that *Doing Business* does not survey firms. The first relates to the frequency with which firms engage in the transactions captured by the indicators, which is generally low. For example, a firm goes through the start-up process once in its existence, while an incorporation lawyer may carry out 10 such transactions each month. The incorporation lawyers and other experts providing information to *Doing Business* are therefore better able to assess the process of starting a business than are individual firms. They also have access to current regulations and practices, while a firm may have faced a different set of rules when incorporating years before. The second reason is that the Doing Business questionnaires mostly gather legal information, which firms are unlikely to be fully familiar with. For example, few firms will know about all the main legal procedures involved in resolving a commercial dispute through the courts, even if they have gone through the process themselves. But a litigation lawyer should have little difficulty in providing the requested information on all the procedures.

Governments and World Bank Group regional staff

After receiving the completed questionnaires from the Doing Business respondents, verifying the information against the law and conducting followup inquiries to ensure that all relevant information is captured, the Doing Business team shares the preliminary descriptions of regulatory reforms with the Country Management Units (CMUs) of the World Bank Group in different regions. At a later stage, the team sends the final versions of the reform descriptions to the World Bank Group's Board of Executive Directors, which then informs the governments of the reforms in their economies. Through this process, government authorities and World Bank Group staff working on the economies covered by Doing Business can alert the team about, for example, regulatory reforms not reported by the respondents or additional achievements of regulatory reforms. In addition, the team responds formally to the comments of governments or regional staff and provides explanations of the scoring decisions.

Data adjustments

Information on data corrections is provided in the data notes available at the *Doing Business* website. A transparent complaint procedure allows anyone to challenge the data. From November 2017 to October 2018 the team received and responded to over 150 queries on the data.

USES OF THE DOING BUSINESS DATA

Doing Business was designed with two main types of users in mind: policy makers and researchers. It is a tool that governments can use to design sound business regulatory policies. Nevertheless, the Doing Business data are limited in scope and should be complemented with other sources of information. Doing Business focuses on a few specific rules relevant to the specific case studies analyzed. These rules and case studies are chosen to be illustrative of the business regulatory environment, but they are not a comprehensive description of that environment. By providing a unique data set that enables analysis aimed at better understanding the role of business regulation in economic development, Doing Business is also an important source of information for researchers.

Governments and policy makers

Doing Business offers policy makers a benchmarking tool useful in stimulating policy debate, both by exposing potential challenges and by identifying good practices and lessons learned. Despite the narrow focus of the indicators, the initial debate in an economy on the results they highlight typically turns into a deeper discussion on areas where business regulatory reform is needed, including areas well beyond those measured by Doing Business. In economies where subnational studies are conducted, the Doing Business indicators go one step further in offering policy makers a tool to identify good practices that can be adopted within their economies (see box 2.1).

Many Doing Business indicators can be considered "actionable." For example, governments can set the minimum capital requirement for new firms, invest in company and property registries to increase their efficiency, or improve the efficiency of tax administration by adopting the latest technology to facilitate the preparation, filing and payment of taxes by the business community. And they can undertake court reforms to shorten delays in the enforcement of contracts. But some Doing Business indicators capture procedures, time and costs that involve private sector participants, such as lawyers, notaries, architects, electricians or freight forwarders. Governments may have little influence in the short run over the fees these professions charge, though much can be achieved by strengthening professional licensing regimes and preventing anticompetitive behavior. And governments have no control over the geographic location of their economy, a factor that can adversely affect businesses.

While many Doing Business indicators are actionable, this does not necessarily mean that they are all "action-worthy" in a particular context. Business regulatory reforms are only one element of a strategy aimed at improving competitiveness and establishing a solid foundation for sustainable economic growth. There are many other important goals to pursuesuch as effective management of public finances, adequate attention to education and training, adoption of the latest technologies to boost economic productivity and the quality of public services, and appropriate regard for air and water quality to safeguard public health. Governments must decide what set of priorities best suits their needs. To say that governments should work toward a sensible set of rules for private sector activity (as embodied, for example, in the Doing Business indicators) does not suggest that doing so should come at the expense of other worthy policy goals.

Over the past decade governments have increasingly turned to Doing Business as a repository of actionable, objective data providing unique insights into good practices worldwide as they have come to understand the importance of business regulation as a driving force of competitiveness. To ensure the coordination of efforts across agencies, economies such as Colombia, Malaysia and the Russian Federation have formed regulatory reform committees. These committees use the Doing Business indicators as one input to inform their programs for improving the business environment. More than 70 other economies have also formed such committees. In East Asia and the Pacific, they include Brunei Darussalam; Indonesia; the Republic of Korea; Myanmar; the Philippines; Sri Lanka; Taiwan, China; and Thailand. In the Middle East and North Africa: Algeria, the Arab Republic of Egypt, Israel, Kuwait, Morocco, Qatar, Saudi Arabia and the United Arab Emirates. In South Asia: Afghanistan, Bangladesh, India and Pakistan. In Europe and Central Asia: Albania, Azerbaijan, Croatia, Georgia, Kazakhstan, Kosovo, the Kyrgyz Republic, the former Yugoslav Republic of Macedonia, Moldova, Montenegro, Poland, Tajikistan, Turkey, Ukraine and Uzbekistan. In Sub-Saharan Africa: Benin, Burundi, the Comoros, the Democratic Republic of Congo, the Republic of Congo, Côte d'Ivoire, Guinea, Guinea-Bissau, Kenya, Liberia, Madagascar, Malawi, Mali, Mauritius, Niger, Nigeria, Rwanda, Senegal, Sierra Leone, Sudan, Tanzania, Togo, Zambia and Zimbabwe. And in Latin America and the Caribbean: Argentina, Brazil, Chile, Costa Rica, the Dominican Republic, Guatemala, Jamaica, Mexico, Nicaragua, Panama, Peru and St. Lucia. Governments have reported more than 3,500 regulatory reforms, 1,116 of which

have been informed by Doing Business since 2003.¹¹

Many economies share knowledge on the regulatory reform process related to the areas measured by *Doing Business*. Among the most common venues for this knowledge sharing are peer-to-peer learning events—workshops where officials from different governments across a region or even across the globe meet to discuss the challenges of regulatory reform and to share their experiences.

Researchers

Doing Business data are widely used by researchers in academia, think tanks, international organizations and other institutions. Since 2003, thousands of researchers have utilized Doing Business data or its conceptual framework to analyze the impact of business regulation on various economic outcomes. This section provides a brief overview of studies published in the top 100 journals during the last 10 years or recently distributed as a working paper of a wellestablished institution.12 The papers cited here are just a few examples of research done in the areas measured by Doing Business.¹³ A comprehensive review of the literature is provided in the research chapters of Doing Business 2014 and Doing Business 2015.

Regulation of firm entry is one of the most investigated areas of business regulation. The results of this body of research suggest that excessive regulation of entry increases the number of informal businesses and employment. A natural experimental study in Mexico found that reforms that simplified business registration increased registration by 5% and wage employment by 2.2%.¹⁴ These reforms also resulted in 14.9% of informal business owners shifting to the

Thousands of researchers have utilized Doing Business data or its conceptual framework to analyze the impact of business regulation on various economic outcomes. formal economy.¹⁵ In Portugal, reforms reducing the time and cost for company formalization increased the number of business start-ups by 17% and created seven new jobs per 100,000 inhabitants per month. These new start-ups were more likely to be female-owned, were smaller and headed by less experienced and less-educated entrepreneurs compared to others, suggesting that the reform created a more inclusive environment for aspiring entrepreneurs.¹⁶

Efficient and non-distortionary business regulations are crucial for productivity. A study on India, for example, shows that inefficient licensing and size restrictions cause a misallocation of resources, reducing total factor productivity (TFP) by preventing efficient firms from achieving their optimal scale and allowing inefficient firms to remain in the market.¹⁷ The study concludes that removing these restrictions would boost TFP by 40-60%. In the European Union and Japan, implicit taxes on capital use were shown to reduce the average size of firms by 20%, output by 8.1% and output per firm by 25.6%.¹⁸ A recent study on Côte d'Ivoire, Ethiopia, Ghana and Kenya demonstrates large productivity gains following the removal of firm-level distortions caused by uneven regulations and a poor business environment.¹⁹ Research also shows that raising the efficiency level of bankruptcy laws in select OECD high-income economies to that of the United States would increase the TFP of the former by about 30% through a rise in bank loans to large firms.²⁰

In many economies, companies engaged in international trade struggle with high trade costs arising from transport, logistics and regulations that impede their competitiveness and growth potential. With the *Doing Business* indicators on trading across borders, several empirical studies have assessed how trade costs affect the export and import performance of economies. A rich body of empirical research shows that efficient infrastructure and a healthy business

environment are positively linked to export performance.²¹ According to a study, a 1-day increase in transit time reduces exports by an average of 7% in Sub-Saharan Africa.²² Another study found that a 1-day delay in transport time for landlocked economies and for timesensitive agricultural and manufacturing products reduce trade by more than 1% for each day of delay.²³ Delays in customs clearance also negatively impact a firm's ability to export, particularly when goods are destined for new clients.24 In economies with flexible entry regulations, a 1% increase in trade is associated with an increase of more than 0.5% in income per capita but has no positive income effects in economies with more rigid regulation.²⁵ Research has also shown that potential gains for consumers from import competition are reduced in economies with cumbersome regulation.²⁶

Even though Doing Business measures aspects of business regulation affecting domestic firms, several studies indicate that better business regulation is associated with higher levels of FDI.27 Also, the impact of FDI on domestic investment depends on how businessfriendly entry regulations are in the host economy. A study shows that FDI can crowd out domestic investment in economies with costly processes for starting a business.²⁸ Another study points out that economies with simpler processes for starting a business have higher international market integration on average.29

A well-designed insolvency framework is a vital determinant of debt recovery. A reform making bankruptcy laws more efficient in Colombia, for example, improved the recovery rate of viable firms significantly.³⁰ In India the establishment of debt recovery tribunals reduced nonperforming loans by 28% and lowered interest rates on larger loans, suggesting that faster processing of debt recovery cases cut the cost of credit.³¹ A recent study using *Doing Business* data showed that insolvency resolution is one of the main drivers behind "missing" corporate bond markets in many economies.³²

More borrowers gain access to credit in economies with a robust legal system that supports the use of movable assets as collateral and a well-developed credit information sharing system. In a multieconomy study, the introduction of collateral registries for movable assets was shown to increase firms' access to finance by approximately 8%.33 Creditors' ability to use movable assets, vis-à-vis real estate, is shown to increase the debt capacity of firms.³⁴ An in-depth review of global bank flows revealed that firms in economies with better credit information sharing systems and higher branch penetration evade taxes to a lesser degree.³⁵

There is also a large body of work investigating the distortionary effects of high tax rates and cumbersome tax codes and procedures. After a tax reform in Brazil, business licensing among retail firms rose by 13%.³⁶ Research shows that a 10% reduction in tax complexity is comparable to a 1% reduction in effective corporate tax rates³⁷ and higher tax rates discourage entry.³⁸ A recent study finds that a lower tax compliance burden has a positive impact on the productivity of small and young firms.³⁹

Labor market regulation—as measured by Doing Business-has been shown to have important implications for economies. According to one study, graduating from school during a time of adverse economic conditions has a persistent, harmful effect on workers' subsequent employment opportunities. The persistence of this negative effect is stronger in economies with stricter employment protection legislation.⁴⁰ Rigid employment protection legislation can also have negative distributional consequences. A study analyzing the labor market regulation literature points out that the impact of labor market regulation on productivity could be in either direction, and the magnitude of the

impact is modest. The study provides clear evidence that labor market regulation equalizes the income of the covered workers, but youth, women and lessskilled workers generally are left outside this coverage and the benefits.⁴¹

Indexes

Doing Business identified 20 different data projects or indexes that use Doing Business as one of its sources of data.42 Most of these projects or institutions use indicator level data and not the aggregate ease of doing business ranking. The indicator set most widely used is starting a business, followed by labor market regulation and paying taxes. These indexes typically combine Doing Business data with data from other sources to assess an economy along a particular aggregate dimension such as competitiveness or innovation. The Heritage Foundation's Index of Economic Freedom, for example, has used 22 Doing Business indicators to measure the degree of economic freedom in the world in four areas, including rule of law, government size, regulatory efficiency and market openness.43 Economies that score better in these four areas also tend to have a high degree of economic freedom.

Similarly, the World Economic Forum uses Doing Business data in its Global Competitiveness Index to demonstrate how competitiveness is a global driver of economic growth. The organization also uses 13 Doing Business indicators in five indexes that measure institutions, product market efficiency, labor market efficiency, financial market development and business dynamism. These publicly accessible sources expand the general business environment data generated by Doing Business by incorporating it into the study of other important social and economic issues across economies and regions. They prove that, taken individually, Doing Business indicators remain a useful starting point for a rich body of analysis across different areas and dimensions in the research world.

WHAT IS NEXT?

The Doing Business team is developing a new indicator set-contracting with the government-that benchmarks the efficiency, quality, transparency, accountability and integrity of public procurement systems around the world. Public procurement refers to the process by which public authorities purchase goods or services from firms. Globally, public procurement accounts for between 10 and 25% of GDP on average, with governments cumulatively spending about \$9.5 trillion in public contracts every year. The government is the biggest buyer on many national markets and the policy issues endorsed through public procurement can be a catalyst for economic development, innovation, employment and growth. Inefficient public procurement, on the other hand, is extremely costly. It compromises competition, thus raising the prices paid by governments for goods and services. Also, given the magnitude of the resources involved, the unique purchasing power of governments, the multitude of stakeholders and the complexity of processes, public procurement is particularly vulnerable to fraud and corruption. In the European Union alone, annual losses due to corruption in public procurement could equal approximately €5 billion (\$5.7 billion), higher than the GDP of more than 30% of Sub-Saharan African economies.44

Data are collected using a questionnaire that follows the life cycle of a procurement contract in the road infrastructure sector. The questionnaire was built to reflect internationally-recognized good practices in public procurement, peer-reviewed and piloted in 18 economies in late 2017. The team is in the process of collecting data for approximately 85 economies with the aim of publishing the results in the *Doing Business* website by early 2019 alongside the indicator set's preliminary methodology. Data collection will then be scaled-up to the full *Doing Business* sample of 190 economies during the *Doing Business 2020* report cycle, when the indicators will be considered for inclusion in the *Doing Business* rankings.

Doing Business recognizes that the comparability of data over time is vital for both researchers and policy makers. The team has not, therefore, made any methodological changes in this year's data. This decision is also supported by the Doing Business External Audit Report 2018, which can be accessed at http:// www.doingbusiness.org/.

NOTES

- . Djankov 2016.
- These papers are available on the Doing Business website at http://www .doingbusiness.org/methodology.
- For more on the World Bank Enterprise Surveys, see the website at http://www .enterprisesurveys.org.
- 4. For getting credit, indicators are weighted proportionally, according to their contribution to the total score, with a weight of 60% assigned to the strength of legal rights index and 40% to the depth of credit information index. In this way, each point included in these indexes has the same value independent of the component it belongs to. Indicators for all other topics are assigned equal weights. For more details, see the chapter on the ease of doing business ranking available at http://www.doingbusiness.org.
- For more information on these databases, see their websites: Women, Business and the Law (https://wbl.worldbank.org/); Logistic Performance Index (https://lpi.worldbank. org/); World Governance Indicators (http:// info.worldbank.org/governance/wgi/#home); Country Policy and Institutional Assessments (https://datacatalog.worldbank.org/dataset /country-policy-and-institutional -assessment).
- 6. Hallward-Driemeier and Pritchett 2015.
- 7. Schneider 2005; La Porta and Shleifer 2008.
- For the law library, see the website at http:// www.doingbusiness.org/law-library.
- 9. The annual data collection exercise is an update of the database. The *Doing Business* team and the contributors examine the extent to which the regulatory framework has changed in ways relevant for the features captured by the indicators. The data collection process should therefore be seen as adding each year to an existing stock of knowledge reflected in the previous year's report, not as creating an entirely new data set.
- While about 13,800 contributors provided data for this year's report, many of them completed a questionnaire for more than one *Doing Business* indicator set. Indeed, the

total number of contributions received for this year's report is more than 17,200, which represents a true measure of the inputs received. The average number of contributions per indicator set and economy is more than seven. For more details, see http://www .doingbusiness.org/contributors/doing -business.

- These are reforms for which Doing Business is aware that information provided by Doing Business was used in shaping the reform agenda.
- The journal and institution rankings are from Research Papers in Economics (RePEc) and cover the last 10 years. They can be accessed at https://ideas.repec.org/top/top.journals .simple10.html and https://ideas.repec.org /top/top.inst.allbest10.html.
- 13. Since 2003, when the *Doing Business* report was first published, more than 3,400 research articles discussing how regulation in the areas measured by *Doing Business* influence economic outcomes have been published in peer-reviewed academic journals and 1,360 of these are published in the top 100 journals. Another 9,450 are published as working papers, books, reports, dissertations or research notes.
- 14. Bruhn 2011.
- 15. Bruhn 2013.
- 16. Branstetter and others 2014.
- 17. Hsieh and Klenow 2009.
- 18. Guner, Ventura and Xu 2008.
- 19. Cirera, Fattal Jaef and Maemir 2017.
- 20. Neira 2017.
- 21. Portugal-Perez and Wilson 2011.
- 22. Freund and Rocha 2011.
- 23. Djankov, Freund and Pham 2010.
- 24. Martincus, Carballo and Graziano 2015.
- 25. Freund and Bolaky 2008.
- 26. Amiti and Khandelwal 2011.
- 27. Corcoran and Gillanders 2015.
- 28. Munemo 2014.
- 29. Norbäck, Persson and Douhan 2014.
- 30. Giné and Love 2010.
- 31. Visaria 2009.
- 32. Becker and Josephson 2016.
- 33. Love, Martínez Pería and Singh 2016.
- 34. Calomiris and others 2017.
- 35. Beck, Lin and Ma 2014.
- 36. Monteiro and Assunção 2012.
- 37. Lawless 2013.
- 38. Belitski, Chowdhury and Desai 2016.
- 39. Dabla-Norris and others 2017.
- 40. Kawaguchi and Murao 2014.
- 41. Betcherman 2015.
- 42. The projects or indexes using *Doing Business* as a source of data are the following: Citi and Imperial College London's Digital Money Index; Cornell University and the World Intellectual Property Organization's Global Innovation Index (GII); DHL's Global Connectedness Index (GCI); Fraser Institute's Economic Freedom of the World (EFW) index; Heritage Foundation's Index of Economic Freedom (IEF); INSEAD's Global Talent Competitiveness Index (GTCI); International Institute for Management Development's World Competitiveness Yearbook; KPMG's Change Readiness Index (CRI); Legatum Institute's Legatum Prosperity Index;

Millennium Challenge Corporation's Open Data Catalog; Oxford University's International Civil Service Effectiveness (InCiSE) Index; PricewaterhouseCoopers' Paying Taxes 2018: In-depth Analysis on Tax Systems in 190 Economies Report; TRACE's Bribery Risk Matrix; U.S. Chamber of Commerce's Global Rule of Law and Business Dashboard; University of Gothenburg's Quality of Government (QoG) Standard Dataset; and World Economic Forum's Enabling Trade Index (ETI), Global Competitiveness Index (GCI); Human Capital Index (HCI), Networked Readiness Index (NRI) and Travel and Tourism Competitiveness Index (TTCI).

- 43. For more on the Heritage Foundation's Index of Economic Freedom, see the website at http://heritage.org/index.
- 44. European Parliament 2016.

DOING BUSINESS 2019

Starting a Business and Registering Property

The role of training in facilitating entrepreneurship and property rights

By keeping records of a company's formal existence and of land ownership rights, business and land registries play a critical role in any economy's business environment. Registering a new company or a property right is best done when registry officers are well trained and knowledgeable. A combination of targeted training and effective communication to both civil servants and the public can improve the overall quality of the public goods and services provided by business and land registries.

For the first time this year Doing Business collected data on the training and communication of changes provided to both the officers and the users of business and land registries. Regarding registry officers, Doing Business research covered qualification requirements for civil servants, the mandatory training of officers, the frequency and duration of training and how changes in the registries are communicated to them. Data were also collected on training for registry users, including the workshops offered to new business owners and the targeted communication of registry changes to the general public. This case study examines how training contributes to business activity by improving the quality of services provided by business registries (to entrepreneurs) and land registries (to property owners).

TRAINING REGISTRY OFFICERS

Business and land registry officers play a key role in facilitating the delivery of highquality services to new entrepreneurs. The systematic training of registry officers is, therefore, vital for a well-functioning registry system and the effective implementation of government policies to promote entrepreneurship.

Relevance of training in business and land registries

Well-trained staff are more efficient and less prone to making errors when assessing transactions or assisting entrepreneurs. Business registrars typically undertake a series of training programs and examinations to gain the qualifications required to perform their duties. The Canadian province of Alberta, for example, requires aspiring business registrars to complete three levels of exams to receive the highest accreditation for the Corporate Registry Electronic System. To pass these exams, students complete three online courses (costing 365 Canadian dollars-about \$282—each) through which they learn how to perform procedures such as registering limited liability partnerships and amending corporate structures, among others.1



- This year *Doing Business* collected data on training provided to business and land registry officers and users in 183 economies.
- Training opportunities at business and land registries are only provided in a limited number of economies.
- Only 24% of the economies measured for this case study legally require professional training for business registry officers.
- Mandatory training for business registry officers is associated with higher business registry efficiency while annual training for land registry officers is also associated with higher land registry efficiency.
- Communication of changes at the business and land registries—through workshops for registry officers and dissemination campaigns for registry users—is associated with a lower transaction completion time.



Training registry officers about upcoming changes is associated with a positive impact on the business operating environment.

Land registrars also play a fundamental role in guaranteeing legal certainty to property rights transactions. To perform their duties local land officers need a range of technical and communication skills that can be attained through staff training programs.² Most economies regulate the position of land registrar, typically through minimum skill or education requirements. Of the 183 economies included in this case study, 74% require that land registrars attain a minimum level of education (usually a university degree in law), 47% require a professional qualification and 44% mandate a minimum number of years of experience. Only 15% of economies require a combination of four criteria-typically a minimum level of education, minimum years of experience, professional qualification and being a civil servant. Prospective land registrars in Bulgaria, for example, must have a university degree in law, a license to practice law, evidence of moral integrity and professional standing, no record of intentional criminal offenses, and the candidate must not be an elected member of the Supreme Judicial Council.

Continuous training in business and land registries

Most economies do not have legally binding regulation that mandates training for business registry officers (figure 3.1). Indeed, just 24% of the economies measured for this case study legally require professional training for business registry officers. Such requirements vary significantly among regions-nearly twothirds (59%) of economies in Europe and Central Asia have a legal requirement for training, but only 11% of economies in the Middle East and North Africa do.³ Although group classes are the most common form of training, online learning tools are used in about 5% of economies with a legal requirement to provide training to business registry officers. The content of the training is diverse, varying from technical skills (legislative changes, types of entities and incorporation requirements, IT skills) to soft skills (professional ethics, communication skills). In Spain, the Professional Association of Registrars offers online and in-person courses free of charge for registry officers. Topics include the legal forms and corporate structure of a company and the processes of registering or dissolving each type of company, among others.⁴

Slightly more than half of the economies that legally mandate training also define a minimum frequency or duration of that training. In China and Romania, for example, mandatory training programs must be held annually. Registry staff typically make decisions on the duration and frequency of training programs.

The Land Administration Guidelines from the United Nations Economic Commission for Europe suggest that continuous training for land registry officers be practical, available to all who require it and range from university-level courses for comprehensive professional training to short-term courses for the introduction of new techniques.⁵ Land registries should provide both formal and in-house training for employees and ensure that staff have adequate time to take advantage of training opportunities.6 Training is essential to convey registry service standards (procedural times, for example) so that staff understand their duties and are equipped to handle problems when they arise.7

Training should not be limited to managers and supervisors. Land registry staff that interact with the public on a daily basis should also be well trained. Capacity-building training programs such as that provided for the staff of Turkey's land and cadaster agency in 2018 or the workshop on land records management in Thailand held in 2017 can be important for maintaining the quality of land registry services.⁸

Although most economies do not legally require continuous training, one-third of economies measured by this case study hold regular training programs on

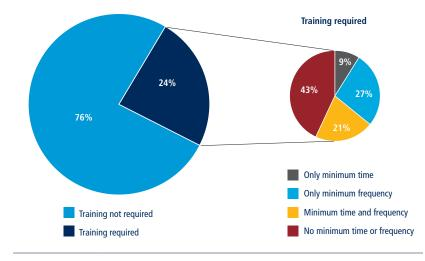


FIGURE 3.1 Most economies do not legally require training for business registry officers

Source: Doing Business database.

a variety of topics for land registry officials. Routine training is offered in 45% of OECD high-income economies but just 24% of economies in Sub-Saharan Africa.⁹ While the topics of these training programs vary, they commonly include administrative processes (offered in 35% of economies with training), property rights (30%), new systems or innovations (27%) and customer service and coordination with other agencies such as the cadaster or tax authority (22%).

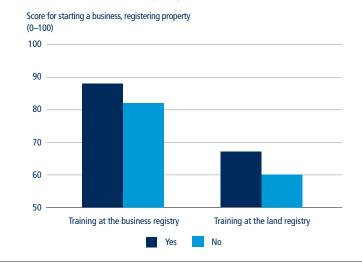
Business and land registry efficiency tends to be higher in economies where training is offered to registry staff. Economies with mandatory training for business registry officers have a score for starting a business that is 6 points higher on average than those without it (figure 3.2). Furthermore, economies with annual training programs at the land registry have a higher score (by 7 points on average) for registering property than economies without it.

Communicating changes to registry officers

Changes to regulations or processes at business and land registries can be communicated to staff in various ways. At business registries, officers learn about changes to the business start-up process through workshops in 66% of economies; in 39% of economies they are informed via pilot tests. Workshops and pilot tests are also the most common means of informing staff of changes to regulations or processes at land registries; 56% of economies mainly use workshops for this purpose while 24% use pilot tests (figure 3.3).

By using pilot testing, business and land registries can identify and address potential challenges before the full implementation of new processes. Pilot tests are most commonly implemented in registries in Europe and Central Asia, where 55% of business registries and 41% of land registries use pilot testing. A significant share of registries in the OECD high-income economies



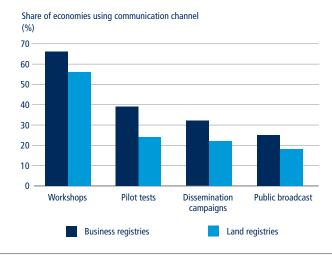


Source: Doing Business database.

Note: For training at the business registry, this relationship is significant at the 1% level after controlling for income per capita. For training at the land registry, this relationship is significant at the 5% level after controlling for income per capita.

and East Asia and the Pacific also run pilot tests before implementing new processes. Pilot testing is used in less than 20% of economies in Latin America and the Caribbean, the Middle East and North Africa, South Asia and Sub-Saharan Africa. Training registry officers about upcoming changes is associated with a positive impact on the business operating environment. *Doing Business* data indicate that it takes 12 days less on average to incorporate a business and 29 days less on average to transfer a property in





Source: Doing Business database.

Note: An economy can use multiple channels of communication as listed above. Economies where changes are not communicated (two economies) are excluded from the sample. Workshops refer to the use of presentations for a group of people. Pilot tests refer to the use of small-scale experiments or tests to introduce changes. Dissemination campaigns refer to the use of social media or billboards. Public broadcast refers to using television or radio transmission to convey changes. economies where registry officers have received training compared to economies where no training is offered (figure 3.4).

TRAINING REGISTRY USERS

Registry users also benefit from training. As the popularity of entrepreneurial training programs has risen in recent years governments worldwide have taken steps to develop and expand such programs.

Relevance of training for entrepreneurs

In 2014 some 230 Entrepreneurship Education and Training (ETT) programs were identified around the world; these include global initiatives like the International Labor Organization's Know About Business and Start and Improve Your Business and regional programs like Injaz AI-Arab.¹⁰

When EET programs target budding entrepreneurs, results show significant increases in self-employment, household consumption, and income two years after the intervention.¹¹ Over time, evaluations find positive and significant effects of EET on business growth such as, for example, enhancing entrepreneurs' access to credit.¹² Training programs also succeeded in teaching new entrepreneurs managerial skills useful to the operation of their businesses.¹³ In addition, business-support interventions for small and medium-size enterprises like training programs help improve firm performance and create jobs.¹⁴ However, depending on the national context and on the audience receiving the program, the impact of training programs can vary widely. An experiment in Bosnia and Herzegovina, for example, showed that individuals with an existing business tend to benefit more from training opportunities and make more investments than individuals without a business.¹⁵

For more than three decades, the New Enterprise Incentive Scheme—a program run by Australia's Department of Jobs and Small Business—has provided accredited training and mentoring to help individuals start a business. Delivered by a network of 21 providers nationally, each year the scheme provides 8,600 people with small business training, income support and rental assistance during their first year in business.¹⁶

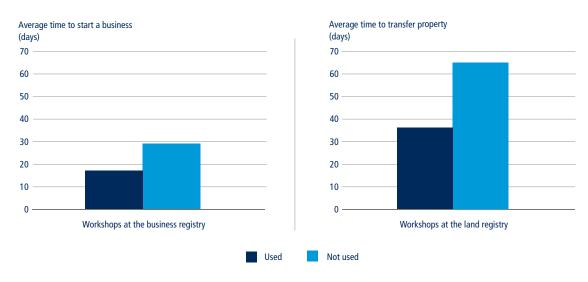
Guatemala's business registry maintains a budget explicitly dedicated to training system users—the registry has an annual budget of 70,000 quetzales (about \$10,000) specifically for training notaries and lawyers. In recent years the land registry spent 208,000 quetzales (about \$28,000) to provide training to more than 3,000 system users, mainly notaries and lawyers.

Skills training programs are more successful when the private sector is involved in curriculum development as well as providing on-the-job training via internships or apprenticeships.¹⁷ Colombia's *Jóvenes en Acción* program, for example, combines classroom instruction with on-the-job training at private companies. This model's short-term outcomes—namely a higher probability of formal employment and greater earnings—were sustained over the long term.

Training and information opportunities for registry users

Registries offer training to start-up firms in just over one-half of OECD highincome economies, the highest share among the regions measured by *Doing Business*; registries in South Asia offer





Source: Doing Business database.

Note: Both relationships are significant at the 1% level after controlling for income per capita.

the least training to entrepreneurs (figure 3.5). Where training opportunities are offered to entrepreneurs, these usually take the form of group classes, workshops and seminars. Online courses are available in one-third of the economies that offer training.

Training can be offered to anyone starting a business but, in some cases, special learning opportunities are directed to targeted groups, such as youth, elderly and woman entrepreneurs. However, just 17% of economies that provide training implement targeted training programs. In Niger the Chamber of Commerce and Industry and the National Employment Promotion Agency run an entrepreneurship training program tailored specifically to young people, including high school students and other youths who did not complete formal education.¹⁸

Help desks play a critical role in addressing citizens concerns and inquiries regarding various processes developed by public agencies. By providing access to information help desks act as a strategic educational tool for the public; they allow citizens to have

answers to specific inquiries related to procedures. Of the economies included in this case study, 57% have a help desk specifically for property registration available to the public. In general, economies with a publicly-available help desk tend to have a higher score on the quality of land administration index.¹⁹ The help desk, which is entirely focused on user and customer satisfaction, improves land registry quality by providing feedback on the types of issues raised by customers, which the registry can then address. Since Peru's Superintendencia Nacional de los Reaistros Públicos (SUNARP, the national public registry superintendency) established the Citizen Attention Center in 2014, the help desk has addressed more than half a million inquiries. The center's lawyers, registration law specialists, provide guidance free of charge on registration and general procedures at the land registry. All citizens have access to this service via e-mail, chat and a free hotline, Aló SUNARP. Economies that have a help desk at the land registry tend to perform better on the ease of registering property indicator set and have a better score in the quality of land administration index.20

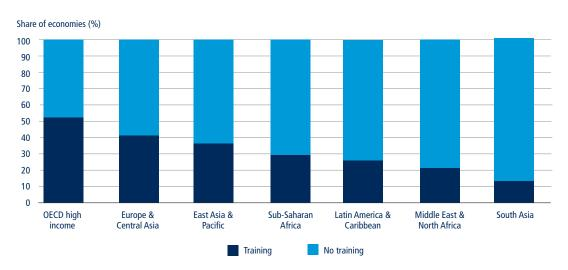
Communication of changes to registry users

Business and land registries inform the public of changes—for example, to requirements for registering a company or selling a property—using various channels of communication. In a majority of economies, business registries communicate changes to the business start-up process via a dissemination campaign using social media or physical billboards (63%) and public broadcasts on television or radio (65%). Training and workshops are a less-common method of conveying such changes (36%).

Income level plays a role in determining which communication method is used. Business registries in around two-thirds (70%) of low- and middle-income economies use public broadcasting; those in high-income economies rely more heavily on web-based methods of dissemination, such as publication on the business registry's website.

Similarly, when a new initiative is adopted by the land registry, or when significant changes are made to the legislation or a new system is implemented, registries in 46% of economies communicate those





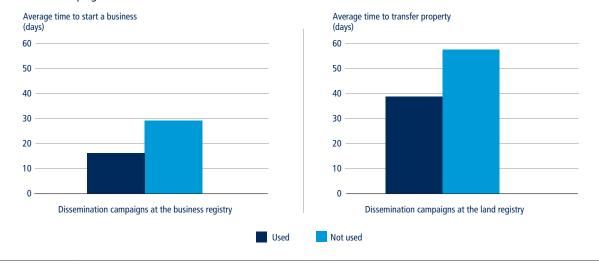


FIGURE 3.6 Starting a business and transferring property tend to be faster when registry changes are introduced through dissemination campaigns

Source: Doing Business database.

Note: For the business registry, this relationship is significant at the 1% level after controlling for income per capita. For the land registry, this relationship is significant at the 5% level after controlling for income per capita.

changes to the public through a dissemination campaign; 61% rely most heavily on television and radio.

When citizens are made aware of the changes implemented at the business and land registries, they may be more likely to assert their rights with confidence. *Doing Business* data show that it takes 13 days less on average to start a business and 19 days less on average to transfer a property when a dissemination campaign is used to communicate changes to the public (figure 3.6).

CONCLUSION

Training can be important for ensuring the quality of business and land registries. Data collected for *Doing Business* 2019 suggest that training initiatives are beneficial to both registry officers and entrepreneurs. Access to training for registry officials and the public can be provided through a variety of channels. Workshops, learning programs, help desks, media broadcasts and awareness campaigns can improve the efficiency of business and land registries and create a well-informed public.

NOTES

This case study was written by Cyriane Coste, Marie Lily Delion, Fatima Hewaidi, Frédéric Meunier, Albert Nogues i Comas, Nadia Novik, Nathalie Reyes, Erick Tjong and Yuriy Valentinovich Avramov.

- For more information, see the registries training section of the website of the Association of Alberta Registry Agents (AARA) at http://www.aaratraining.com /index.aspx?tabid=1.
- 2. Fourie 1998.
- The share of economies (as measured by this case study) with a legal requirement for training is as follows: Europe and Central Asia (59%); East Asia and the Pacific (28%); OECD high income (27%); Latin America and the Caribbean (16%); Sub-Saharan Africa (16%); South Asia (13%); and Middle East and North Africa (11%).
- For more information, see the website of the Asociación Profesional de Registradores at http://www.apregistradores.com/.
- 5. UNECE 1996.
- 6. Williamson 2000.
- 7. FAO 2017.
- For more information on the World Bank's Land Registration and Cadastre Modernization Project in Turkey, see http://documentsworldbank.org /curated/en/774231526581694132/pdf /Disclosable-Version-of-the-ISR-Turkey-Land -Registration-and-Cadastre-Modernization -Project-P106284-Sequence-No-21.pdf. Additional information on the Workshop on Land Records Management and Information Systems:Community of Learning Exchange can be found at http://www.worldbank.org/en /events/2017/06/12/workshop-on-land

-records-management-and-information -systems-community-of-learning-exchange#1.

- The share of economies (as measured by this case study) that hold regular training programs for land registry officials is as follows: OECD high income (45%); East Asia and the Pacific (40%); South Asia (38%); Europe and Central Asia (32%); Middle East and North Africa (32%); Latin America and the Caribbean (29%); and Sub-Saharan Africa (24%).
- 10. Valerio, Parton and Robb 2014.
- 11. Valerio, Parton and Robb 2014.
- 12. Valerio, Parton and Robb 2014.
- 13. Dana 2001.
- 14. Cravo and Piza 2016.
- 15. Bruhn 2011.
- 16. For more information on Australia's New Enterprise Incentive Scheme, see the website of the Department of Jobs and Small Business at https://www.jobs.gov.au/self-employment -new-enterprise-incentive-scheme-neis.
- 17. Valerio, Parton and Robb 2014.
- Le Sahel. 2014. "Signature de conventions de financement entre le PRODEC, la CCIAN et l'ANPE: près de 404 millions de FCFA pour soutenir la formation professionnelle et l'insertion économique des jeunes." January 30. http://news.aniamey.com/h/11947.html.
- This relationship is significant at the 1% level after controlling for income per capita.
- This relationship is significant at the 1% level after controlling for income per capita.

DOING BUSINESS 2019

Getting Electricity

Understanding the benefits of wiring regulation

An extensive fire broke out in one of Bamako's largest markets, the Marché Rose, in December 2017. Business owners watched as their investments were destroyed.¹ After the fire was extinguished, the extent of the damage was clear—hundreds of stalls had been burnt down at a cost of more than 1 billion CFA francs (approximately \$1.7 million), most of which was shouldered by small firms. An investigation by the utility later found that faulty installation of electrical wiring caused the fire.

Such incidents act as a reminder that electricity is inherently hazardous. However, electrification is crucial for economic development-its impact on education, labor and income is well documented. Household electrification is estimated to result in an average rise of around 7% in school enrollment, 25% in employment and 30% in income.² Where electricity services are deficient, firm performance is negatively impacted. World Bank Enterprise Survey data for 2017 indicate that business owners in developing economies perceive a lack of reliable electricity supply as the biggest obstacle to the operation of their businesses, behind only access to finance, the informal sector and political instability.³

There are myriad supply-side impediments to gaining access to electricity. A complicated connection process, for example, can make obtaining a new electricity connection difficult for a newlyincorporated startup.⁴ Furthermore, once connected to the grid, firms may face blackouts that force them to halt production⁵ or hikes in electricity tariffs that undermine their productivity.⁶

Safety is often absent from the discussion on access to electricity. Faulty wiring can cause direct harm or indirect injury due to fires or explosions. To adequately mitigate safety risks, electricians must be well qualified. However, without a proper accreditation system, asymmetry of information arises-the seller of a good (or service, in this case), has greater knowledge than the buyer.⁷ The public is unable to differentiate a good electrician from a bad one. Regulation is also necessary to offset negative market externalities that arise when a firm is not liable for the full cost of an economic decision.8 Ultimately, the hiring decision will vary depending on the perspective of the consumer-one individual may be willing to hire an unqualified professional while the neighboring community may not (as it would bear the full cost associated with faulty wiring in the case of a fire).

THE HUMAN AND ECONOMIC COST OF FAULTY WIRING

Between 2011 and 2015, fire departments in the United States responded to



- A robust regulatory framework governing the electricity sector and accrediting the electrician profession protects public safety by helping the market overcome asymmetry of information and moral hazards.
- Doing Business data show that approximately three-quarters of economies have an electrical code or regulation setting forth standards for electrical installations.
- Requirements for qualifications and skill development in the electrical profession can prevent electrical system failure incidents. Barely two-thirds of the economies covered by *Doing Business* require electricians to have accreditations guaranteeing their qualifications to carry out a building's internal wiring.
- Mandatory inspections and liability regimes introduce accountability vis-àvis the party undertaking the internal wiring works of a building. Inspections can be carried out by utilities, certified electrical engineers or third-party inspection bodies. Such inspections are required in about 70% of economies.
- Doing Business data indicate that effective regulatory regimes that protect the public from electrical system failure incidents also tend to have an efficient grid connection process.



nearly 200,000 fires at manufacturing or industrial properties. These fires caused the largest share of civilian deaths and direct property damage, averaging \$1.2 billion annually.⁹ Most industrial property fires are the result of incidents associated with "electrical distribution and lighting equipment" (figure 4.1). The types of equipment most typically involved in a fire's ignition are the wiring installation or transformer and power supply. Moreover, the leading cause of ignition is electrical failure (for example, a short circuit or an arc from a broken conductor).

Deadly fires involving electrical failure are common, particularly in developing economies. In South Africa, for example, electrical fires accounted for 80% of the economic loss caused by the 46,000 fires that were attended to in 2015.¹⁰ Improper equipment often causes such fires. In 2012, a fire destroyed a shoe factory in Lahore; investigators later confirmed that a faulty electrical generator was to blame. Incorrect wiring installation is another major cause of electrical fires. Peru's National Institute of Quality (INACAL) has reported that the main causes of fires in that country are (i) electricians not conforming with wiring codes and standards, and (ii) non-certified electrical engineers performing wiring installation and connection works. Unsurprisingly, data indicate that seven of every 10 fires in urban areas in Peru are the result of defective electricity installations, such as faulty wiring or equipment that does not comply with the norms of the National Electric Code and Norm NTP 370.304 Electrical Installations of Buildings.¹¹

ENSURING SAFE ACCESS TO ELECTRICITY MAKES ECONOMIC SENSE

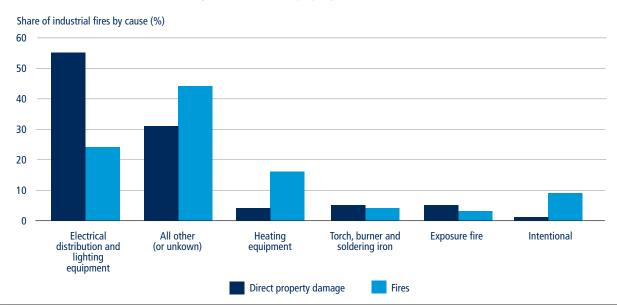
The risks associated with electrical failures undermine firms. At the same time, access to the electrical grid is a key driver of firm production. A casual relationship has been established between electricity consumption and economic growth in India, Indonesia, the Philippines and Thailand.¹² Across Sub-Saharan Africa, it is estimated that the economic growth drag of a weak power infrastructure is about 2 percentage points annually.¹³ In Nigeria, increases in

energy consumption have been found to spur economic expansion.¹⁴

Small and medium-size enterprises (SMEs) are especially dependent on grid access as they often lack the resources to rely on captive power solutions. Doe and Asamoah (2014) find that without reliable energy supply, SMEs in Ghana struggle to boost output, resulting in low profitability.¹⁵ Similarly, research on electricity provision in India shows that the expansion of the electricity network boosts industrial development and increases the performance of smaller firms.¹⁶

Given the importance of electricity, managing the risks associated with its use is imperative. The lack of professional certification requirements and quality controls that characterize an inadequately regulated electricity sector reinforce the asymmetry of information individuals face when assessing the qualifications of electricians and engineers. Analogous to Akerlof's "lemons problem,"¹⁷ unqualified electricians may drive their qualified counterparts out of the market since the latter group will





Sources: Campbell 2018; National Fire Protection Association. *Note:* Data are annual averages for the period 2011–15.

be reluctant to lower their prices if they cannot make a return on their educational investment. In turn, the quality of electrician services will suffer.

Furthermore, in the event that a wiring defect causes a fire, the societal costs can extend beyond the private parties onto neighboring communities. Because private companies do not assume all damages, their decisions may stand in contrast to societal interests. In short, if the electricity market is unregulated, the hiring party may find it economically justifiable to use an unqualified electrician rather than a well-qualified (but more expensive) technician.

A robust regulatory framework governing the electricity sector is necessary to maintain public safety. Regulation must be transparent and cover a broad range of areas. Examples of good practice in electricity sector regulation are highlighted below, as are key findings from a *Doing Business* cross-economy comparison of electrical wiring safety provisions.

CLEAR REGULATION: THE FIRST STEP TOWARD ENSURING PUBLIC SAFETY

A regulatory foundation establishes qualification requirements and electrical installation norms. In nearly all economies private contractors carry out the internal wiring within buildings. And in about one-half of the economies covered by *Doing Business*, private firms undertake the connection works *outside* the building, from the switchboard to the network. It is, therefore, important that commercial interests not be placed ahead of public safety.

Regulation should provide clear rules on (i) norming electrotechnical equipment, (ii) stipulating professional requirements in relation to electricians and installers, and (iii) establishing an inspection regime to ensure wiring works are up to code. *Doing Business* data show that,

When electricians are certified and licensed, the public has proof of their professional qualification and an informed hiring decision can be made.

across 190 economies, approximately three-quarters of economies have an electricity code or comprehensive legislative text that covers some or all of these areas. Having clear regulation in place establishes a foundation for regulating the electrical profession. The National Electric Code of Barbados, for example, sets forth requirements for professional qualifications to carry out electrical wiring, conditions for inspections of electrical wiring and prerequisites for the professional qualifications necessary to inspect electrical wiring.

Independent regulatory agencies contribute to the design of regulation governing electrical installation safety in good practice economies. An independent regulator can ensure clarity and transparency and form the basis of a system that encourages accountability.¹⁸ In South Africa, for example, the statutory Bureau of Standards (SABS) has an explicit mandate to promote quality in products and services in several sectors, including engineering certifications and electrical appliances.

Common standards and rules encourage shared manufacturing facilities across economies.¹⁹ It is indeed easier for private firms to operate beyond their borders in economies where regulation is similar. The European Committee for Electrotechnical Standardization (CENELEC) has strengthened regulatory coherence by aligning the electrical installation standards of the members of the European Union through standard HD 384 on Electrical Installations of Buildings. These standards provide clear guidelines on electrical installations for new buildings. Similarly, the African Electrotechnical Standardization Commission (AFSEC), established in 2008, promotes the harmonization of standards across Africa and aims to incorporate international good practices. It currently has 11 statutory members.

Communication is just as important as regulation—market players must be informed of the rules. A first step, therefore, is to make the laws that stipulate the required professional qualifications for electricians—as well as norms on electrical equipment and installation —available to the public. In most economies, electricity codes and regulations are not publicly available online and only half of economies measured by *Doing Business* provide a list of steps online which customers must complete to obtain a new connection.

In the event of a legislative change to electricity sector regulation, market participants—including employees of the distribution utility and private contractors—must be informed swiftly. While modes of communicating such changes vary from one economy to another, two-thirds of distribution utilities report organizing training workshops for engineers, technicians and inspectors involved in the connection process when a change in regulation occurs. The majority of economies, however, do not provide public funds for such programs.

ENSURING ELECTRICIANS HAVE THE RIGHT SKILLS

When electricians are certified and licensed, the public has proof of their professional qualification and an informed hiring decision can be made. Certification and licensing mechanisms can incentivize qualified professionals to offer their services, as their credential will allow them to stand out from their uncertified counterparts. Proof of professional experience and education is commonly required for professionals to carry out electrical installation works. Different approaches exist across economies, however, with regards to licensing. Licenses can be issued by a dedicated public authority -for example, the Electrical and Mechanical Services Department in Jamaica—or the national regulatory body, as in the case of Uganda's Electricity Regulatory Authority. Other economies rely on professional organizations or academic institutions to issue licenses. In Pakistan, electricians performing internal installations are required to be a member of the board of engineers, a professional body that regulates the engineering profession. In the Dominican Republic, licenses are issued by the Colegio Dominicano de Ingenieros Arquitectos y Agrimensores (CODIA, a national engineering association). In other economies, including Brunei Darussalam and Singapore, the utility is responsible for issuing certifications. Such cases are usually confined to smaller economies where the utility is vertically integrated and has broad national coverage.

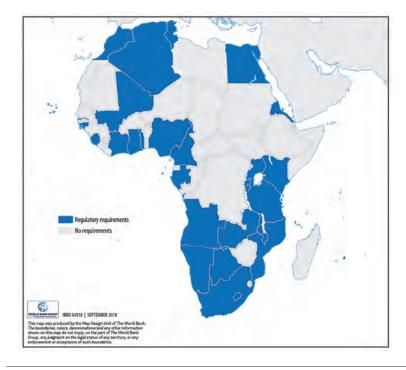
The requirements to be certified as an electrician also vary widely across economies. In Malaysia, to carry out internal wiring works, one must be registered as a professional engineer and have at least three years of professional experience, have successfully completed the required courses as determined by the Board of Engineers Malaysia and have either undergone a professional assessment examination or be a member of the Institution of Engineers Malaysia.²⁰ In Germany, electrical contractors require a certification which they can only obtain through an Ausbildung, a program that combines an apprenticeship and education. While most economies measured by Doing Business mandate a minimum level of education to undertake internal wiring installations, about 30% of economies have no requirements at all—and many

of these economies are in Sub-Saharan Africa (figure 4.2).

While entry into the electrical trade requires regulation, emphasis should also be placed on continuing participation. Many electricians are self-employed and are not associated with a professional body at the time they receive their trade license. As such, keeping them up to date on new regulation or technological changes can be challenging. Most companies lack the financial resources to offer formal training to their employees. In some economies, therefore, the onus is put on electricians to remain active to retain their license.

Hong Kong SAR, China, offers an extensive professional training program—the Continuing Professional Development (CPD) Scheme—in which all Registered Electrical Workers (REWs) must participate to renew their registration. The training consists of two modules: (i) statutory requirements in electricity ordinance, wiring regulations and safety protocols; and (ii) dissemination of information on the design, maintenance and testing of electrical installations. The CPD Scheme requires REWs to complete the training, which is provided by various organizations and agencies, within the three years prior to the expiration of their registration.²¹ Similarly, in the United States, all licensed professional engineers in the state of California are required to obtain 32 hours of continuing education at an approved trainee school—or any federate or state apprenticeship program—every three years prior to the renewal of their license. Elsewhere, the private sector has taken an active role in organizing training programs to improve the qualifications of all construction professionals. The Korea





Source: Doing Business database.

Note: Economies in blue have an electricity code (or set of regulations) that sets forth the professional qualifications (education and professional experience, for example) required to legally carry out a building's internal wiring installation. Economies in grey have no such requirements.

Electric Association, for example, which is comprised of corporations that are engaged in electricity-related businesses, provides regular training programs taught by leading experts in the industry.

ENSURING THAT INTERNAL INSTALLATIONS ARE SAFE THROUGH MANDATED INSPECTIONS OR LIABILITY REGIMES

Regulatory compliance is as essential as the rules themselves. In 2009, a fire caused by ineffective grounding and aging cables destroyed the building of the Ministry of Foreign Affairs in Accra. Ghana. As is often the case in economies where there is a shortage of qualified engineers and a large informal sector, although regulation existed-Ghana's National Wiring Code-it had not been observed. In Kenya, the informal sector, also known as jua kali, is extensively involved in the manufacturing sector. A study of electrical safety management in Kenya's informal sector shows that most jua kali operators do not follow electrical safety regulations

and lack the appropriate equipment for electrical services.²²

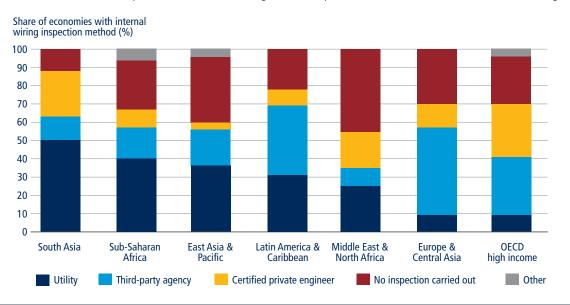
Despite the information prescribed in electrical codes and other regulation, technical audits often reveal faults in design, installation and maintenance. Inspections provide an incentive to comply with regulation. Initial inspections carried out before the facility becomes operational-can help identify and fix any nonconformity of the installation.²³ In economies where private sector electricians make the external connection to the network, nearly all require that the utility inspect the connection works ahead of the electricity turn-on. Similarly, in about 70% of economies covered by Doing Business inspections of a new building's electrical wiring are compulsory.

Inspections are typically carried out by the utility, a third-party agency or a certified electrical engineer (figure 4.3). Utilities perform this function in nearly 40% of economies where internal wiring inspections are required. In the United Arab Emirates, the Dubai Electricity and Water Authority (DEWA) checks the internal wiring of the building to ensure compliance with the approved plans. Inspections approval is communicated internally within the utility, allowing DEWA to carry out the external electrical works immediately without the need for the customer to be present.

Third-party bodies carry out inspections in about one-third of economies with internal wiring inspection requirements. In Côte d'Ivoire, a public works institution, the Laboratoire du Bâtiment et des Travaux Publics (LBTP), is tasked with ensuring that all internal electrical installations comply with safety standards. To this end, an inspector examines various points on the installation—the grounding, the electrical panel, and so on. Clients can only apply for a new connection once the installation has been approved and a certificate of conformity has been issued.

In some economies, private certified electrical engineers provide internal wiring inspections. In Croatia, an internal wiring certificate must be submitted before the utility, Hrvatska Elektroprivreda (HEP), installs the meter. This certificate, which





Source: Doing Business database.

proves that the electrical installation has been tested, can be prepared by the client's electrician, provided they have the required accreditation, or—in most cases—by a third-party firm if the electrician lacks the required accreditation. The utility issues a final connection approval once this documentation is deemed satisfactory.

Because the circumstances surrounding electrical failures vary significantly, blanket recommendations on internal wiring inspection schemes are unhelpful. Mandatory inspections may be advisable in economies with a history of faulty wiring incidents; however, a risk-based approach may be more applicable in economies where the electricity profession is well-regulated and qualification standards are enforced. Despite varied practices, one recommendation holds true across all economies: inspectors should receive adequate training and have relevant qualifications.

Beyond inspections, another way to ensure the safety of internal installations is to implement clear liability regimes, placing an added responsibility on electricians by holding them legally responsible when incidents occur. In the Philippines, for example, the Board of Electrical Engineers can suspend electrical engineers for unprofessional or dishonorable conduct. The law specifies the circumstances under which an electrical engineer can be suspended from professional practice (for example in the case of fraudulent documents). Also, in cases of wiring regulation violations, the law gives any person, firm or association the right to file charges resulting in the revocation of the electrical engineer's license.

The choice of whether to employ internal wiring inspections or liability regimes (or both) varies from economy to economy as it depends on myriad factors (such as existing regulation, the size of the informal sector or history of wiring incidents). In economies where the electrician profession is well regulated, norms are respected and the informal sector is small, liability regimes may be sufficient to ensure public safety, provided there is an efficient court system to foster accountability. Internal wiring inspections for lower risk constructions may not be necessary, as is current practice in OECD high-income economies such as Germany and Sweden. These economies do not require internal wiring checks as all electricians (i) must undergo a rigorous professional certification process and (ii) are held legally responsible that the installations they carry out are up to code.

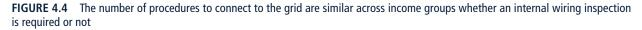
The reality in other economies, however, stands in stark contrast to that of the OECD high-income economies. Many economies lack the qualified professionals needed to impose strict qualification requirements, making the implementation of liability regimes more challenging. Even where the electrician profession is well regulated, unqualified professionals may still offer their services if the informal sector is large and law enforcement is weak. Many economies with these characteristics (rightfully) require that all internal wiring installations be inspected to avoid incidents.

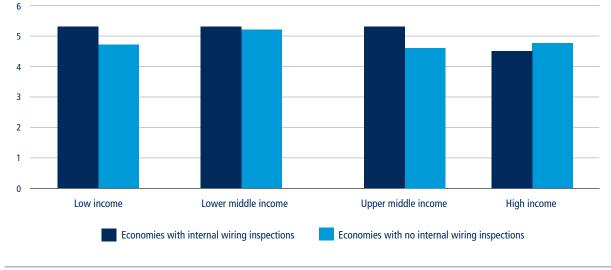
REGULATION AND EFFICIENCY ARE NOT MUTUALLY EXCLUSIVE

Electricity sector regulation is crucial. However, regulation should be designed to transfer the regulatory burden away from end-users. In Mauritania, the utility requires that all electrical materials bought on the private market—including the transformer—be checked by the utility before the private electrical contractor can build a sub-station; this adds time and interactions to the connection process. Alternatively, in Nigeria, materials must be purchased from accredited distributors, which sell transformers that already include a test certificate from the manufacturer. *Doing Business* data reveal that economies that provide efficient grid connection services (as measured in terms of time or cost) also tend to have (i) clear legal standards stating the qualifications necessary to carry out the internal works and (ii) a requirement for an inspection of the internal installation. At the global level, those low-income economies that meet at least one of these two criteria connect businesses to the grid in about 25% less time on average. And across income groups, economies with an internal wiring inspection have, on average, lower connection times. "Smart" regulation does not need to come at the expense of an efficient connection process.

Dubai provides a good example of balancing efficiency and wiring compliance. To be certified by the Dubai Electricity and Water Authority (DEWA), practicing electrical engineers must pass the Municipality Exam for Electrical Installation. This requirement allows the utility to minimize the number of procedures needed to complete the process when the application is submitted without jeopardizing wiring safety standards. The internal wiring inspection is scheduled when the application to the utility is submitted through the utility's online portal by the customer's electrical contractor. Moreover, due to the standardization of internal wiring guidelines, the external connection works are commenced at the same time the inspection is carried out, with the results communicated internally within DFWA

Doing Business data suggest that electricity services are in no way made worse where there is regulation that governs internal wiring inspections and qualifications. For example, there are fewer power outages, on average, in economies where an internal wiring inspection is necessary, which in turn may reduce the likelihood of faulty wiring defects. Moreover, across regions and income groups, there is no significant difference in the number of procedures—or even the connection time—in economies with internal wiring





Average number of procedures to obtain a new electricity connection

Source: Doing Business database.

inspection requirements compared to those with none (figure 4.4).

CONCLUSION

Established standards for electrical materials, wiring installations and electricians are not only essential for public safety—they also make economic sense. Qualification requirements for professional electricians help individuals overcome the asymmetry of information they would otherwise face. Accreditation systems that focus on both experience and education are essential.

Aligning national norms with international standards can ensure regulatory coherence and facilitate the safe use of electricity. Regulation alone is not sufficient—compliance with the law is just as important. To this end, many economies have instituted inspection regimes for internal wiring installations. Other economies have put in place liability regimes so that the electricians carrying out the wiring installation are held accountable in the case of future incidents. Doing Business data demonstrate that economies with efficient electrical connection processes tend to have clear legal standards and quality controls for new electrical connections. In other words, regulatory regimes that protect the public from electrical failure incidents also tend to deliver good services to businesses through an efficient grid connection process or a reliable network.

NOTES

This case study was written by Ahmad F. AlKhuzam, Jean Arlet, Viktoriya Ereshchenko and Silvia Carolina Lopez Rocha.

- Le Republicain. 2017. "Violent incendie au grand marché de Bamako hier: Un mort et des centaines de magasins partis en fumée." December 13. https://www.maliweb.net /societe/violent-incendie-grand-marche-de -bamako-hier-mort-centaines-de-magasins -partis-fumee-2721832.html.
- 2. Jimenez 2017.
- According to World Bank Enterprise Survey data, over 11% of business owners in developing economies perceive a lack of reliable electricity supply as their biggest obstacle, behind access to finance (15%), the informal sector (12%) and political instability (12%). For more information, see http://www .enterprisesurveys.org.
- 4. Geginat and Ramalho 2015.
- 5. Scott and others 2014.

- 6. Abeberese 2016.
- 7. Akerlof 1970.
- 8. Kapp 1950.
- 9. Campbell 2018.
- 10. Fire Protection Association of South Africa 2015.
- International Copper Association Latin America. 2012. "El 70% de los incendios urbanos se debe a las malas instalaciones electricas." September 4. http:// programacasasegura.org/pe/2012/09/04 /el-70-de-los-incendios-urbanos-se-debe-a -las-malas-instalaciones-electricas/.
- 12. Asafu-Adjaye 2000.
- 13. Andersen and Dalgaard 2013.
- 14. Okafor 2012.
- 15. Doe and Asamoah 2014.
- 16. Rud 2012.
- 17. Akerlof 1970.
- Wren-Lewis 2014.
 Josias 2014.
- For more information, see Board of Engineers Malaysia Application for Registration as a Professional Engineer. Available at http://www .bem.org.my/documents/20181/43352 /PEnotes.pdf.
- Fendesspin.
 For more information, see the Continuing Professional Development Scheme for Registered Electrical Workers of the Hong Kong SAR, China, Electrical and Mechanical Services Department. Available at https://www .emsd.gov.hk/en/electricity_safety/cpd _scheme_for_rew/index.html.
- 22. Mutai and others 2007.
- 23. Rangel, Queiroz and Oliveira 2015.

DOING BUSINESS 2019



- In today's globalized and highly digitalized trading environment, the ability of trade professionals to benefit from electronic systems largely depends on training and communication. In recent years, *Doing Business* has captured reforms that highlight the fundamental role played by education, training and communication in trade facilitation.
- Of the economies that implemented trade reforms as captured in *Doing Business 2019*, 85% regularly provide training to customs clearance officials.
- Training of customs clearance officials and customs brokers is positively associated with lower border and documentary compliance times.
- Doing Business data indicate that the average time required to clear customs (for both exports and imports) is 34% lower in economies where clearance officers receive regular training compared to those where no regular training is provided.
- Worldwide, organizing workshops is the most commonly-used channel of communication to convey changes in practice or regulations to customs officials and customs brokers.
- A majority of economies do not require a formal university degree to operate as a customs broker. However, brokers are required to obtain a license in 75% of economies measured by *Doing Business*.



Trading Across Borders

Training for trade facilitation

Nearly a decade ago, the World Customs Organization (WCO) highlighted the importance of education for trade facilitation by advocating for knowledge-based services, training and capacity building. The World Trade Organization's (WTO) Trade Facilitation Agreement (TFA) that entered into force in February 2017 further emphasized the importance of these instruments in trade facilitation. The WCO foresaw that the effective use of information and tools—such as electronic platforms and risk-based inspections—by customs professionals would help economies reduce the time and costs associated with trading across borders.¹ In today's globalized and highly-digitalized trading environment, however, the ability of trade professionals to reap the benefits of these tools depends heavily on training and communication. Indeed, the WTO cites training as one of the most important elements in the successful implementation of trade facilitation measures.²

Cross-border trade is a complex endeavor. According to the United Nations Conference on Trade and Development (UNCTAD), the average international trade operation involves between 20 and 30 parties. Trading includes not only government actors such as customs and port authorities but also brokers, commercial banks, vendors, insurance companies and freight forwarders.³ Customs clearance officials and customs brokers are two of the most important parties involved in a typical international trade transaction. They have different but interconnected roles with regards to education, training and communication since they are the providers and users of customs services, respectively. While the customs clearance official is an employee of the customs administration who acts as a law enforcement officer, the customs broker is a third-party, private entity who deals directly with customs officials

on behalf of the exporter or importer. Customs officials perform several tasks on behalf of customs administrations including valuation, documentary checks, physical inspections of cargo and postclearance audits. Customs brokers' duties include preparing trade documentation, ensuring the proper transfer of cargo as well as advising on exporting and importing requirements. Given these tasks, communication and training on new trade processes, as well as on IT developments, are critical.

Doing Business data show that education and training, together with communication with customs clearance officials and customs brokers, play an important role in the successful implementation of trade-related reforms. Education and training facilitate the implementation of new policies as well as the development of the specific skills or knowledge required to make those policies operational.⁴ Training can target various staff levels-from senior to operational staff-and encompass different types of programs, including technical training on daily operations, training linked to the implementation of new processes or the training of new staff.⁵ Training can support the successful implementation of trade-related reforms by communicating relevant information about new programs and their requirements—simply knowing more about reforms could make government employees more likely to adopt them. Indeed, education and training are positively associated with reform implementation. Education and training can also improve communication, which is crucial for conveying pertinent information on new standards.6

A well-trained and educated workforce is equipped with the knowledge to perform their day-to-day duties as well as to increase the efficiency of the overall trade process. By developing workers' competencies and skills, training can act as a catalyst for improved organizational productivity.⁷ Morocco customs has been implementing a series of reforms in the area of human resources and communication since the 1990s. Together with the introduction of an online declaration system and strong anticorruption measures, an improved training system for customs personnel and new communications channels (including a customs intranet and public website) for both staff and the public have substantially improved the efficiency of the customs service. Indeed, improved customs efficiency was associated with a 7.7% increase in customs revenue between 1998 and 2002.8

THE ROLE OF GOVERNMENT IN EDUCATING AND COMMUNICATING CHANGE

Training policies typically require the support of the government to be successful, and training in customs is Education, training and communication can support the successful implementation of trade-related regulatory reforms.

no exception. Since trade facilitation catalyzes economic growth, educating stakeholders to adopt trade reforms effectively should be a central government priority.⁹ Bangladesh has identified its top priorities for trade facilitation as capacity building activities at ports and customs offices as well as communicating with relevant actors to ensure the proper adoption of regulations.¹⁰

Education, training and communication can support the successful implementation of trade-related regulatory reforms (box 5.1). India has supported its ambitious reform agenda by providing regular training to both customs officials and private sector agents, as well as by establishing Customs Clearance Facilitation Committees which bring together actors involved in international trade at regular meetings. Similarly, the Islamic Republic of Iran has invested in training customs officials, setting up "expert pools" of customs officials with existing technical training who are responsible for electronic goods clearance, as assigned by the national single window.

Governments are tasked with designing and implementing their national trade facilitation programs. Because of this, they are often best placed to lead stakeholder education and communication strategies through their customs administrations and National Trade Facilitation Committees. They are also well positioned to provide standardized, harmonized training programs.¹¹ Furthermore, governments have a stake in educating service providers and users, since the effective implementation of trade reforms will ultimately boost trade volumes. Providing adequate trainingespecially to firms with limited trading experience—can, for example, result in fewer errors when firms are completing customs documents, contributing to time savings and increased trade volumes.¹² Governments provide traderelated training to customs clearance officials in 98% of economies measured by *Doing Business* and to customs brokers in 87%.

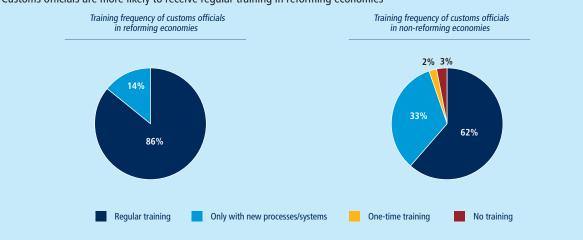
Significant improvements to Bolivia's foreign trade regime in 1985 were systematically offset by administrative shortcomings including high levels of bureaucracy and opacity in the public service. To address these issues, starting in 1997 the government introduced a series of initiatives to strengthen public administration, including redesigning the customs administrative structure and implementing educational programs for customs officers. Of these initiatives, education-related policies had the greatest impact. The introduction of a new competitive selection model for customs officers, higher qualification requirements and technical evaluations through exams—as well as mandatory on-the-job training and a required minimum number of training hours-helped to further reduce customs clearance times. Furthermore, even while imports into Bolivia were declining, the effective tax rate increased,¹³ reflecting enhanced customs efficiency through corruption reduction and the implementation of new regulations.

Governments use a variety of mechanisms to communicate changes in trade processes to customs officials and customs brokers. *Doing Business* data show that a workshop is the most commonly-used channel followed by disseminating information on a website (figure 5.1). Interestingly, 65% of

BOX 5.1 Promoting reform implementation through education, training and communication

In recent years *Doing Business* has captured reforms that underscore the fundamental role played by education, training and communication in international trade processes. These reforms target not only the qualifications of the customs workforce but also the training provided to government officials and private sector agents when implementing new reforms, conducting pilot tests or communicating changes.

Well-trained customs professionals are more likely to navigate new trade procedures effectively. *Doing Business* data show that the share of governments providing regular training (at least once a year) to customs clearance officials is significantly higher in economies where reforms were implemented than in economies where they were not. A decrease in the time to clear goods at the border in El Salvador, for example, was associated with the 2017 recruitment and training of customs clearance officers. A lack of trained customs officers had previously hampered clearance efficiency, despite the introduction of numerous trade reforms.



Customs officials are more likely to receive regular training in reforming economies

Source: Doing Business database.

Note: Reforming economies include 56 economies that implemented trade reforms in *Doing Business 2018* and *Doing Business 2019*. Non-reforming economies include 132 economies for which no reform was captured in *Doing Business 2018* or *Doing Business 2019*. "No practice" economies (Eritrea and the Republic of Yemen) are excluded from the sample. One-time training refers to providing training only once over the duration of service. Results hold when comparing economies within the same income group, with one exception in high-income economies; however, the difference is relatively small.

Training has been pivotal when introducing new electronic systems, such as customs management systems or national electronic single windows. *Doing Business* data show that many economies—including Afghanistan, Grenada and Jamaica in 2016, Cabo Verde and the Comoros in 2017 and Angola and Lesotho in 2018—have experienced reductions in the time to prepare documentation following training programs or pilot tests when implementing the Automated System for Customs Data (ASYCUDA) World, a customs data management system developed by UNCTAD. Brazil, Brunei Darussalam and Kenya also experienced positive results following the implementation of national electronic single window systems in 2017; by increasing awareness of the new platforms through training and seminars, they reduced documentary compliance time as measured by *Doing Business*.

A pilot test period, together with effective communication between government agencies, government officials and private sector agents, can also benefit reform implementation. The pilot period allows both for the testing and correction of a new system's functionality ahead of full implementation and deepens user knowledge of the new procedures. Pilot testing can also serve to mitigate resistance to change among public and private actors. The phased implementation of ASYCUDA in Angola (2017-18) and Lesotho (2015-18) provide good examples of successful pilot test periods. In both economies, ASYCUDA was initially launched as a pilot, allowing customs administrators the opportunity to test implementation issues and traders to get accustomed to the new system before its full launch. Subsequently, ASYCUDA has been used effectively in Angola and Lesotho, decreasing documentary compliance time for exports and imports in both economies.

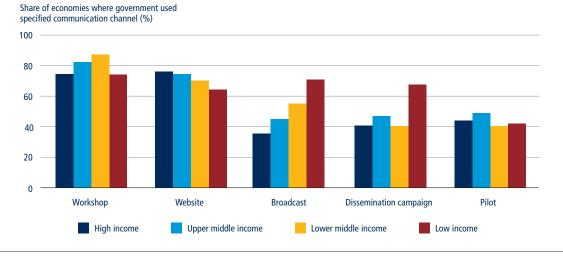


FIGURE 5.1 Most economies use workshops to convey changes in trade practices or regulations to customs officials

Source: Doing Business database.

Note: An economy can use several channels of communication as listed above. Economies where no communication of change is available (the Syrian Arab Republic and Timor-Leste) are excluded from the sample. Dissemination campaign refers to the use of social media or billboards. Pilot refers to the use of small-scale experiments/tests to introduce changes. Broadcast refers to using television or radio transmission to relay changes.

low-income economies use websites only slightly below the 76% rate of high-income economies—even though the Internet penetration rate in lowincome economies is just 12% (compared to a rate of 82% in high-income economies). This figure can be attributed to the fact that customs officials and brokers typically have greater access to the Internet than the average citizen.

Although governments remain the most important source of capacity-building training for customs officials and brokers. opportunities also exist for private sector involvement. In 2011 Mozambique implemented the Janela Única Electrónica (JUE), an electronic single window system, to streamline and harmonize its customs procedures. The JUE is managed by a private company which provided technical training on its use to all agents involved in international trade to ease the migration from a physical to an online system. Training sessions included specific modules for customs officials, brokers, freight forwarders, shipping line representatives, port operators, port authorities and banks. Additional training is available when new processes are launched or upon request.

THE ROLE OF CUSTOMS CLEARANCE OFFICIALS IN INTERNATIONAL TRADE

While customs agencies traditionally have been responsible for revenue collection, border management and fraud prevention, they are now also expected to streamline clearance processes while ensuring border security. The new "dynamic" role of customs agencies demands that customs clearance officials maintain a high level of efficiency, knowledgeability and accountability, underscoring the need for well-educated customs personnel.

Education and training support the professional development of customs clearance officials. Such training provides an opportunity for customs agencies to emphasize the importance of integrity at work, deliver anti-corruption messages and promote the agency's code of conduct.¹⁴ Customs employees should meet the educational requirements defined by customs authorities to qualify for and effectively perform the role of clearance official. For their part, governments should take advantage of training

programs offered by international organizations—both for newly recruited employees as well as for experienced customs officers and executives.¹⁵

The future orientation of customs will require a transition toward a knowledge-based model.¹⁶ Greater investment in the education and skills development of clearance officials is important. The World Bank Group's Customs Modernization Handbook 2005which emphasized human resources management-identified the education and training of staff as the most important factor affecting customs performance, a view that has been reiterated by several recent studies.¹⁷ Education also improves the transferability of skills¹⁸ and is key to building technology absorption capacity.¹⁹

Providing regular training to customs clearance officials is positively related to customs efficiency. *Doing Business* data indicate that the average time required to clear customs (for both exports and imports) is about 34% lower in economies where clearance officers receive regular training compared to those where no regular training is provided (figure 5.2). This trend holds in three of the income groups (upper middle income, lower middle income, and low income), but does not hold in highincome economies. Sub-Saharan Africa and the Middle East and North Africa are the two regions where the difference in clearance time is the most dramatic between economies where regular training is offered and where it is not. In Cabo Verde regular training of customs officials helped the country to successfully upgrade its automated customs data management system from ASYCUDA++ to ASYCUDA World in January 2016. Throughout 2016, Cabo Verde delivered training courses to customs officials, brokers and traders, enabling these actors to take full advantage of the new system, which reduced documentary compliance time by 24 hours for both exports and imports.

The Europe and Central Asia region has the highest share of economies that require a university degree to operate as a customs official (70%), followed by Sub-Saharan Africa (68%). At 29%, the OECD high-income group has the lowest share (figure 5.3). However, a comparison among regions of the average time for export clearance shows that requiring a college degree is not necessarily associated with better customs efficiency; many other variables impact the efficiency of customs procedures (such as technology, legal support, infrastructure, strong anti-corruption measures or membership in a trade agreement). Even though fewer OECD high-income economies require that customs officials have a university degree, candidates are required to complete customs clearance vocational training before their appointment. Furthermore, in economies in Sub-Saharan Africa where a university degree is not required, but regular training is provided to customs officials, the average customs clearance time for both exports and imports is approximately 44% lower than in those where a university degree is required, but no regular training is provided.

FIGURE 5.2 Economies that offer regular training for customs clearance officials have shorter customs clearance times than those that do not

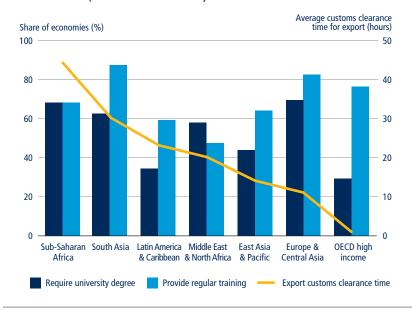


Source: Doing Business database.

Note: Doing Business identified 128 economies where regular training (defined as occurring more than once a year) is provided to customs clearance officials. Doing Business identified 58 economies where such training is not provided.

The experience of the Democratic Republic of Congo highlights the importance of training as well as communicating changes as catalysts to trade reform implementation in Sub-Saharan Africa. In 2016, the country introduced a single window for trade, which began as a pilot. The following year the government continued the implementation of the single window,

FIGURE 5.3 Requiring customs officials to have a university degree is not necessarily associated with improved customs efficiency



Source: Doing Business database.

Note: The average customs clearance time for exports measures the number of hours needed to complete procedures required by customs authorities only and excludes the time for product-specific inspections such as phytosanitary or technical standard inspections. Regular training is defined as training provided at least once a year.

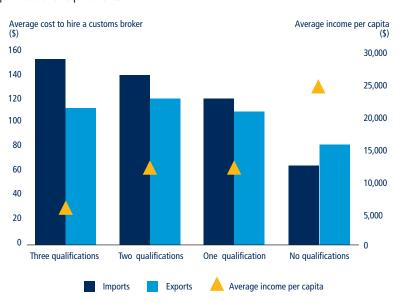
publishing information on new requirements on its website and providing training workshops to the private sector. The government also opened trade facilitation centers equipped with Internet-connected computers to assist and train users. By implementing the single window together with the accompanying training and communication, the Democratic Republic of Congo reduced document preparation time by 122 hours for exports and 42 hours for imports; border compliance time was also cut, by 219 hours for exports and 252 hours for imports.

THE CUSTOMS BROKER: THE LIAISON BETWEEN TRADERS AND OTHER ACTORS INVOLVED IN INTERNATIONAL TRADE

In 156 of the 190 economies measured by Doing Business, customs brokers act as intermediaries between traders and other parties involved in moving goods internationally. Of these, only 56 economies mandate the use of brokers by law. Customs brokers play a pivotal role thanks to their in-depth knowledge of the industry, customs laws, tariffs and regulations; often, brokers are the only channel through which producers can sell their goods internationally. By hiring an agent, firms gain access to international markets without incurring the up-front costs and risks associated with searching for new markets or negotiating deals.²⁰ These responsibilities are transferred to the broker, making the life of the trader easier.

Many economies require brokers to be licensed or to pass an official examination. Indeed, obtaining a license is the most common qualification for customs brokers; 75% of economies measured by *Doing Business* require brokers to be licensed. In the United States, U.S. Customs and Border Protection regulates customs brokers. Although there is no requirement for brokers in the United States to have a university degree, they must be licensed; this requires passing a background check and an exam to demonstrate their understanding of the harmonization tariff schedule, federal regulations and customs electronic interfaces. Furthermore, the American Customs Association, an independent public intergovernmental organization, offers continued training to licensed customs brokers on recent changes in the law as well as updates in the electronic systems used by the trade community. Requirements in some economies go beyond licenses or education. To become a customs broker in the West African Economic and Monetary Union, for example, a petitioner must deposit a minimum of 25 million CFA francs (around \$44,500) with the customs administration as a financial guarantee in the case of errors or fraud.

The customs broker profession is evolving. Ongoing customs reforms, the Internet and e-commerce are prompting some customs brokers to offer more sophisticated services (advisory, for example) rather than merely filing documents for customs clearance.²¹ Brokers are expected to also support the interests of governments by ensuring compliance with regulations and payment of duties and taxes. It is not, therefore, surprising that many economies require more than one qualification (for example a license and an exam) to operate as a customs broker. In turn, data show that it is more expensive to hire more educated customs brokers, particularly for imports (figure 5.4). Furthermore, in economies that do not require any qualification, high income per capita is not necessarily associated with more expensive brokers; instead, in economies requiring more qualifications, even with lower income levels,





Sources: Doing Business database; World Development Indicators database (http://data.worldbank.org/datacatalog/world-development-indicators), World Bank.

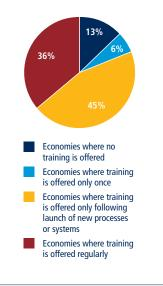
Note: Doing Business collects data on whether the following qualifications are required to operate as a customs broker: university degree, pass an official exam or obtain a license. "One qualification" means that only one of these qualifications is required; "three qualifications" means that a broker must have a university degree, pass an official exam and obtain a license. The average cost to hire a customs broker is calculated based on *Doing Business* data for 188 economies. Of these, 24 economies do not require any qualifications, 68 require one qualification, 68 require two qualifications and 28 require three qualifications. The "no practice" economies of Eritrea and the Republic of Yemen are excluded from the sample.

In 87% of economies measured by Doing Business, customs brokers participate in training programs organized by the customs administration.

it is costlier to hire customs brokers. Market segmentation in the customs brokerage profession may also explain the higher cost for brokers in economies with lower income per capita, where a few large companies control a substantial market share.

Requirements for licensing, examinations and training for customs brokers are fundamental, as a lack of these can lead to delays in the clearance process.²² The WCO recommends that any customs reforms or modernization be accompanied by the necessary training and sharing of information between governments and brokers. Furthermore, the International Trade and Customs Broker Association recommends the establishment of capacity-building initiatives for brokers through certification programs and examinations.²³ In 87% of economies

FIGURE 5.5 Most economies only provide training to customs brokers when new processes or systems are introduced



Source: Doing Business database.

Note: "Training is offered only once" is defined as providing training only once over the duration of service. The sample includes 183 economies.

measured by Doing Business, customs brokers participate in training programs organized by the customs administration. Among economies where the customs administration offers training to customs brokers, 45% offer training only when new processes or systems are launched; 36% offer training on a regular basis (figure 5.5). Doing Business data indicate that the average time for documentary compliance is 41% lower in economies that offer training to customs brokers compared to those where training is not available. This suggests that training could be beneficial in terms of familiarizing brokers with new regulation that could enhance their efficiency in complying with documentary requirements.

CONCLUSION

Doing Business data show that educating customs officials and customs brokers through regular training is positively associated with lower border and documentary compliance times. Training is also related to the successful implementation of trade reforms. Indeed, most of the economies that implemented trade reforms as captured by *Doing Business* provide regular training to customs clearance officials.

Most economies do not require formal higher education to work as a customs clearance official or customs broker. However, many economies do require other types of qualifications, such as obtaining a license or passing exams, to serve as a broker. More educated customs brokers are more expensive to hire, particularly for imports. A majority of customs administrations offer regular training to customs officials. Interestingly, Europe and Central Asia and Sub-Saharan Africa are the two regions with the highest share of economies that require a university degree to operate as a customs clearance official, while the OECD high-income group has the lowest share of economies with this requirement. Economies in South Asia and Europe and Central Asia most commonly provide customs officials with regular training.

NOTES

This case study was written by Iryna Lagodna, Nuno Mendes dos Santos, Esperanza Pastor Nuñez de Castro, Tiffany (Rongpeng) Yang, Marilyne Youbi and Inés Zabalbeitia Múgica.

- 1. WCO 2008.
- 2. WTO 2015.
- 3. McLinden and others 2011.
- 4. Kroll and Moynihan 2015.
- 5. McLinden and others 2011.
- 6. Kroll and Moynihan 2015.
- Mckinnon and others 2017; Elnaga and Imran 2013.
- 8. De Wulf and Sokol 2005.
- 9. Hampson 2002.
- 10. Uzzaman and Abu Yusuf 2011.
- 11. Urciuoli 2016.
- 12. Volpe Martincus and Carballo 2010; Volpe Martincus, Carballo and Graziano 2015.
- 13. De Wulf and Sokol 2005.
- 14. De Wulf and Sokol 2005.
- 15. Examples of training programs include those offered by the World Customs Organization, such as the Virtual Customs Orientation Academy (VCOA), the CLiKC! Customs Learning and Knowledge Community and integrity development workshops. For more information, see the WCO's website at http://www.wcoomd.org. Similarly, the Inter-American Development Bank offers a course on Development of Management and Leadership Capacity for Customs Supervision and Control that can be taken online.
- WCO 2008.
 WTO 2015; Moïsé 2013.
- WTO 2015; Moïsé 2013
 Winters 2004.
- 19. Abramovitz and David 1994.
- 20. Peng and York 2001.
- 21. WCO 2016.
- 22 WCO 2016
- 23. Arvis and others 2011.

DOING BUSINESS 2019

Enforcing Contracts and Resolving Insolvency

Training and efficiency in the judicial system

A well-prepared and robust judiciary is fundamental to the rule of law. The training of judges facilitates the prompt resolution of trials and can lead to judicial decisions of higher quality. Training can also foster greater uniformity and predictability of decisions and can increase public confidence in the legal system's ability to deal effectively with specialized matters. Well-trained judges maintain the rule of law through enduring principles and predictable processes, while also responding to a rapidly changing society.

Ensuring that the judiciary can handle complex commercial cases efficiently is a fundamental aspect of any rule of law system. For that reason, specialized judicial education and training are critical to guaranteeing the efficiency and quality of court processes. The decisions of judges trained in basic economics, for example, are significantly less likely to be appealed than decisions made by their untrained counterparts.¹ Furthermore, judicial training can prevent ruling errors; courts where judges receive training show lower decision reversal rates.² Extensive literature assesses how the regulatory environment for contract enforcement and resolving insolvency affects abroad range of economic outcomes.³ Empirical research also supports the view that efficient contract enforcement is essential to economic development and sustained growth.4

THE CONCEPT OF JUDICIAL TRAINING

Despite the long history of courts, the training of judges is a relatively recent

phenomenon. The first specialized training schools were established in France, the Netherlands and the United States in the 1960s. Previously, it was believed that judges already had all the required knowledge and, therefore, would not benefit from additional or continuous training. In France judges received no training throughout their careers despite suffering from a poor public image as archaic and cut off from the world and society. After they publicly expressed their distress over their lack of preparation for the growing complexity of legislation, the French National School for the Judiciary was created in 1959.5

In recent years, efforts have been made—mainly by the European Union and national judicial schools meeting at international fora—to establish a set of common principles of judicial training (table 6.1). Although these principles are not recognized as international standards, they represent a first effort toward convergence by interested stakeholders.

As law and litigation have grown more complex in recent decades, the need



- Worldwide only 101 of the 190 economies measured by *Doing Business* have a specialized commercial jurisdiction in place; only 31 have a specialized court handling insolvency cases.
- Judicial training programs can improve judicial performance. Economies with training programs for judges on insolvency-related issues tend to perform better in the *Doing Business* resolving insolvency indicators.
- Judicial training is a key factor in the successful implementation and positive impact of regulatory reform governing commercial and insolvency court proceedings.
- Training formed a central part of the United Arab Emirates' strategy to modernize its judiciary and has been instrumental in the successful creation of specialized commercial courts, the introduction of electronic case management systems and the implementation of a new insolvency regime.
- Institutionalized training programs for judges in Indonesia supported the successful implementation of reforms establishing small claims courts and the successful adoption of new insolvency laws, decreasing the time to resolve insolvency cases.



TABLE 6.1 Principles of judicial training		
Common principle	European Judicial Training Network principles	International Organization for Judicial Training principles
Judicial training is multidisciplinary and includes legal and non-legal knowledge, professional skills and values.	Judicial training is a multidisciplinary and practical type of training, essentially intended for the transmission of professional techniques and values complementary to legal education.	Acknowledging the complexity of the judicial role, judicial training should be multidisciplinary and include training in law, non-legal knowledge, skills, social context, values and ethics.
Judges need to receive initial training.	All judges should receive initial training before or on their appointment.	All members of the judiciary should receive training before or upon their appointment.
Continuous training is a right and responsibility for judges.	All judges should have the right to regular continuous training after appointment and throughout their careers and it is their responsibility to undertake it. They should have time for it as part of their working time. Every Member State should put in place systems that ensure judges are able to exercise this right and responsibility.	All members of the judiciary should also receive regular training throughout their careers. It is the right and the responsibility of all members of the judiciary to undertake training. Each member of the judiciary should have time to be involved in training as part of their judicial work.
Institutions responsible for judicial training should determine the content.	In accordance with the principles of judicial independence the design, content and delivery of judicial training are exclusively for national institutions responsible for judicial training to determine.	To preserve judicial independence, the judiciary and judicial training institutions should be responsible for the design, content, and delivery of judicial training.
Judges should train judges.	Training should primarily be delivered by judges who have been previously trained for this purpose.	Training should be judge-led and delivered primarily by members of the judiciary who have been trained for this purpose.
Adequate education techniques should be used.	Active and modern educational techniques should be given primacy in judicial training.	Judicial training should reflect best practices in professional and adult training program design. It should employ a wide range of up-to-date methodologies, involving new technologies, distance/online learning (complementary when appropriate) and electronic media.
Appropriate funding should be allocated.	Member States should provide national institutions responsible for judicial training with sufficient funding and other resources to achieve their aims and objectives.	All states should provide their institutions responsible for judicial training with sufficient funding and other resources to achieve their aims and objectives.
The senior judiciary should support training.	The highest judicial authorities should support judicial training.	Judicial leaders and the senior judiciary should support judicial training.

Sources: Adapted from European Judicial Training Network 2016 and International Organization for Judicial Training 2017.

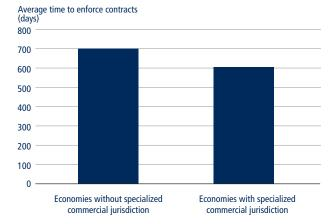
for specialized judges has increased. However, just 101 of the 190 economies measured by *Doing Business* have a specialized commercial jurisdiction⁶ in place, and only 31 economies have a specialized bankruptcy court handling insolvency cases. Having a specialized commercial jurisdiction can result in shorter resolution times (figure 6.1).

Specialized courts are created to handle complex legal issues in the areas of commercial, insolvency, securities or intellectual property law. Such courts require specialized judges with training in specific and complex procedures. In an ever-changing business world, judges' knowledge must be kept current on the rapidly-evolving business regulatory environment (box 6.1).

Bankruptcy cases, in particular, are complicated due to the demanding interests of the many stakeholders involved,⁷

including a large number and diverse type of creditors, insolvency representatives, practitioners and the debtor facing financial difficulties.⁸ Judges that deal with these types of cases must be highly knowledgeable and develop particular skills (such as financial and accounting skills).⁹





Source: Doing Business database.

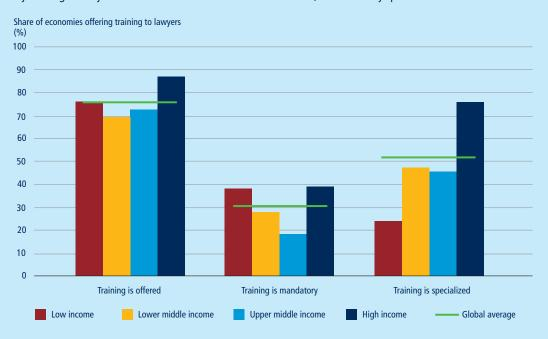
Note: The relationship is significant at the 5% level after controlling for income per capita.

BOX 6.1 Facilitating investment through enhancing specialized training for lawyers and judges

Companies, corporate finance and capital markets are increasingly complex—they impact wages, financial stability and economic growth. Together with frequent legal and technological changes, this complexity creates obstacles for firms. Businesses must be able to rely on trained, certified professionals (such as accountants, attorneys and judges) to navigate these obstacles. The judiciary's function as a check and balance hinges upon its ability to maintain practical know-how.^a Regulatory uncertainty in new, complex areas of corporate law increases the risk for information asymmetry among market players. Judges are expected to stay current on the latest investment instruments. Guaranteeing minority investor protections against accrued risks, digital currencies or initial coin offerings^b are only several examples of the novelties to which legal professionals must adapt.

Given the multidisciplinary nature of business law—it intersects with economics, finance and accounting—specialized training for judges and legal practitioners can act as a critical, mitigating tool. Indeed, the capacity of judges to fairly and efficiently resolve economic disputes is a function of their knowledge of the law and the facts before them. Training can help improve both their understanding of the law and their ability to grapple with complicated financial or technological concepts.

There is a positive correlation between an economy's judicial capacity in commercial law and the quality of its business environment, court efficacy and public confidence.^c *Doing Business* data for 155 economies show that 120 economies offer training to practicing lawyers, but only 83 provide specialized training on commercial and corporate law. Nearly 76% of high-income economies offer specialized legal training to practicing lawyers while only 24% of low-income economies do.





Source: Doing Business database.

The requirements to become a judge vary widely across economies. In 10 economies, judicial candidates to courts adjudicating commercial disputes do not require a law degree (but must satisfy alternative requirements). Only 38 economies—including France, Peru and Madagascar—require that candidates have prior experience or specialized knowledge of business law, finance or capital markets. Specialized training on business, corporate law, finance or capital markets is offered to judges in only 55 economies. Among the main reasons for the lack of specialized training globally are court workload and a lack of targeted training directly applicable to the cases for adjudication.^d

BOX 6.1 Facilitating investment through enhancing specialized training for lawyers and judges (continued)



About one-third of economies offer specialized training to judges

Source: Doing Business database.

Justice systems should act as facilitators of investment and economic growth, not obstacles. *Doing Business* data suggest that specialized training of lawyers and judges is an area that could benefit from more attention and resources worldwide. Even where continuing training and education are offered, they are seldom mandatory or practical to the cases assigned and often exacerbate judges' lack of expertise. However, imposing standardized mandatory training is not an adequate solution. Setting minimum standards should not come at the cost of motivation. Instead, integrating training plans into annual judicial performance evaluations (or otherwise creating incentives to continue learning) are opportunities to enhance judicial systems' indirect but significant role in investment.

a. Palumbo and others 2013; Lorizio and Gurrieri 2014; Magnuson and others 2014.

- b. Initial coin offerings are an alternative way of raising capital through the sale of virtual coins or tokens. New businesses can create and sell their own virtual currencies without selling stocks.
- c. For more on the EBRD's Core Principles for Commercial Law Judicial Training in Transition Countries, see www.ebrd.com/documents/legal-reform/core-principles-forcommercial-law-judicial-training.pdf.

d. European Parliament 2017.

Accumulating job-specific human capital in handling insolvency cases vis-à-vis the general legal knowledge of judges has an outsized effect on bankruptcy outcomes by significantly reducing the duration of the insolvency procedure and achieving more reliable results.¹⁰ To successfully carry out a reorganization proceeding, for example, a judge must demonstrate sound accounting and financial skills; therefore, insolvency judges should be designated on their merit and ability to fully understand the financial situation of the debtor, a skill that is not characteristic of an ordinary commercial judge.¹¹ In France, insolvency judges, as a rule, have a good understanding of how the business operates, which ensures a more active involvement of the judges in the hearings and evidentiary stage.¹² Insolvency training of the judiciary has a broader impact on the successful implementation of regulatory reforms. By providing qualitybased training to judges after insolvency reforms have passed, the system is significantly more likely to operationalize regulatory changes.

REGULATORY REFORM, TRAINING OF JUDGES AND JUDICIAL EFFICIENCY GO HAND IN HAND

Judicial training programs can improve judicial performance. Specialized training and continuous learning on insolvency law and practice allow the competent judge to make better, more informed decisions, taking into account elements such as the financial well-being and viability of a debtor's business, the effect of the procedures on the contracts and assets of the debtor, and so on. Economies with training programs for judges score better and are closer to the best regulatory practice as measured by the *Doing Business* resolving insolvency indicators (figure 6.2).

Training can act as an essential conduit for the introduction of new laws, methods and practices to the judiciary.13 Training can, in effect, make the decisions of judges more predictable. By providing all judges with the same information and knowledge on a particular regulatory reform, they will be more likely to interpret the new rules similarly, resulting in more coordinated, uniform decisions. Chile adopted a new insolvency law in 2014 that specifically required insolvency law training for civil judges dealing with insolvency proceedings; the law also mandated that appellate courts adopt measures to guarantee the law's successful implementation. Since then, judges nationwide have been trained on the new insolvency law and the time to resolve insolvency proceedings has decreased in Santiago. Furthermore, as captured by Doing Business 2018, the time to complete a liquidation procedure after an attempt at reorganization fell from 3.2 to two years. Doing Business data show a positive association between resolving insolvency reforms and training programs (figure 6.3). Indeed, among economies with the same income per capita, economies with training programs are 11% more likely to have reformed in this area in Doing Business 2019.

The cases of Indonesia and the United Arab Emirates provide two examples of economies where training programs have supported the implementation of reforms in the areas of commercial litigation and insolvency. Both countries recently introduced regulatory changes that made it easier to enforce contracts and to resolve insolvency as measured by *Doing Business*, but they also adopted robust training frameworks for judges which contributed to the successful implementation of these reforms.

FIGURE 6.2 There is a positive association between economies with training programs and a higher resolving insolvency score



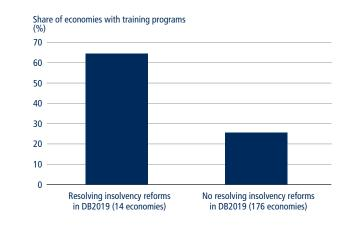
Source: Doing Business database.

Note: The relationship is significant at the 5% level after controlling for income per capita.

United Arab Emirates

The United Arab Emirates has been modernizing and improving the quality and efficiency of its judicial system since the early 1990s. The country has effectively redesigned the architecture of its judicial system by implementing court management techniques, adopting new technologies and professionalizing judicial officers within the courts. These efforts have had transformative and positive effects on the judicial system as a whole, but also in the areas of commercial litigation and insolvency specifically. Judicial training has played a fundamental role in boosting the effectiveness of structural reforms, particularly the creation of specialized commercial courts in 2008, the implementation of an electronic case management system in 2014 and the adoption of a new insolvency regime in 2016. Targeted and continuous

FIGURE 6.3 Economies with training programs are more likely to have reformed in *Doing Business 2019* in the area of resolving insolvency



Source: Doing Business database.

Note: Nine of the 14 economies that reformed in the area of resolving insolvency in 2017/18 have training programs on insolvency law. These economies are Belgium, Djibouti, the Arab Republic of Egypt, Kenya, the Kyrgyz Republic, Malaysia, Pakistan, Rwanda and Turkey. The relationship is significant at the 1% level after controlling for income per capita.

Training can act as an essential conduit for the introduction of new laws, methods and practices to the judiciary.

training has allowed judges to put legislative reforms into practice and to use new case management tools to reduce delays and improve the quality of their decisions.

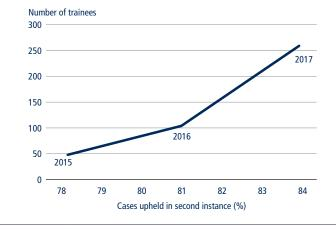
Although training of judicial officers has been an integral part of the strategy to modernize the judiciary since the 1990s, it was formally introduced as a fundamental component in the systems of appointment, performance measurement, incentives and promotion for judges with the Dubai Judicial Authority Law of 2016. The law stipulates that prospective judges must pass a training course before their appointment and that they must attend an orientation before sitting on the bench. Additionally, judges' promotions are linked to their completion of training programs (they are required to attend a minimum number of training programs each year). Indeed, there is a positive association between the accuracy of judgments-understood as the percentage of cases upheld as opposed to the cases overturned or amended by the appellate court-and the number of trainees following the formal inclusion of training in the United Arab Emirates' judicial authority law (figure 6.4).

Under the direction of the Judicial Council, the general strategy for providing judicial training in the United Arab Emirates is guided by existing needs and the requirements of the judicial inspections done on individual judges. Training is provided by the Dubai Judicial Institute, a dedicated institution for judicial training. The institute offers continuous and specialized training in diverse topics such as legal awareness, Islamic economics and Judicial Council leadership as well as customized training programs. Also, all commercial court judges receive training on every legal reform or new court system implemented within 12 months of the enactment of the reform. Training is also offered in the form of workshops in cooperation with other national and international public institutions and programs funded and provided directly by the courts. Monitoring and evaluation are part of the training system; the Dubai Judicial Institute and the Human Resources Department for the courts measure the impact of every training three months after completion.

Judicial training has played a fundamental role in the United Arab Emirates in the effective implementation of regulatory reforms to improve judicial efficiency and quality in commercial litigation. A commercial court was established in 2008 among six specialized courts.¹⁴ Different circuits were created within the court to hear disputes related to commercial contracts, bankruptcy, intellectual property, banking, commercial companies, exclusive distribution licenses and maritime issues. Judges in each circuit received technical training on these matters. This training has resulted in faster resolution times, lower appeal rates and higher-quality judgments. During the past 3-4 years, around 35% of first instance judgments were appealed and, of these decisions, the appellate court upheld 87-89%.¹⁵ These results suggest that the vast majority of the decisions taken by the commercial court were high-quality decisions in the first place.

The United Arab Emirates also invested resources in providing comprehensive training for judges on new technology. In 2014 Dubai Courts adopted a new case management system and established a Case Management Office in every court to aid the flow of cases and expedite the trial process. A Smart Petitions mobile application also facilitated the filing of petitions, court document submission and payment of court fees. High-quality training allowed these new systems to be used effectively. Following the implementation of these reforms at the commercial court, average resolution times declined. From 2014 to 2018, the average time for filing the case, going through the legal process and obtaining the final judgment decreased from 380 to 351 days. By learning how to use the online case management system, many judges stopped relying on clerks to check and print documents for the case and, by

FIGURE 6.4 The higher the number of trainees, the more accurate the judgments



Source: Dubai 2016; Dubai 2017.

Note: Accuracy of judgments is the percentage of cases upheld as opposed to the cases overturned or amended by the appellate court.

the end of 2017, more than 300,000 petitions had been electronically submitted and processed by Dubai Courts.

Specialized training for judges on insolvency procedures was essential for the United Arab Emirates to realize the full benefits of its new insolvency law. Seeking to create a robust legal insolvency framework, the United Arab Emirates adopted a new insolvency law in 2016 that introduced a reorganization procedure and replaced an outdated regime. The adequate application of new insolvency procedures required active court involvement; judges needed relevant bankruptcy experience and training to carry out this role effectively. Judges have been receiving training since the enactment of the law. In 2017 bankruptcy judges participated in two workshops on the new law—one, for 27 bankruptcy judges, was delivered by the Judicial Institute and the other, for 31 judges, was delivered by the U.S. Department of Justice. Senior judges provided additional training programs and workshops.

After several years of promoting a coherent system for judicial training, the United Arab Emirates is experiencing improvements in court efficiency and quality of decisions. Judges are embracing a culture of continuous learning and development, which allows them to acquire specialized skills.

Indonesia

Shaken by the impact of the 1997 Asian financial crisis, Indonesia has worked continuously to improve its commercial regulatory framework. With the assistance of the IMF, the government has focused on bringing commercial sophistication to the courts, including through training.¹⁶ The independence of the judicial system was strengthened in 1999 with the adoption of the so-called "one roof" approach which was implemented following the transfer of administrative control over the courts from the executive branch to the judiciary; fundamental changes were also made to

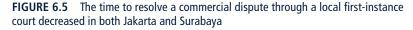
the organization of judicial training.¹⁷ In 2003 the Supreme Court assumed the authority to provide judicial training and became the primary counterpart for international assistance on judicial reform.¹⁸ Within the Supreme Court, the Judicial Training Center (JTC) evolved to be the central unit responsible for developing and organizing judicial training.¹⁹

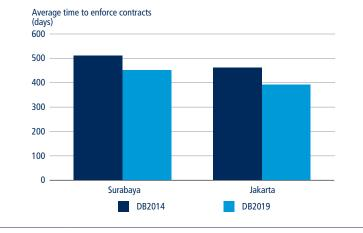
The JTC exercises its mandate by operating three separate training programs: integrated initial judicial training, continuing judicial education and certification training.²⁰ The twoyear integrated initial judicial training program, for judge candidates, includes a combination of courses and an internship. The continuing judicial education program, which provides supplementary training for judges who have worked for 1-5 years and 6-10 years, is organized based on training needs. The certification training program is designed for ad-hoc judges and judges serving in special courts and covers specific issues such as, for example, mediation, commercial disputes and fisheries.

The emphasis on training has spilled over to other areas of Indonesia's legal system. Reforms to improve judicial efficiency were implemented by the Supreme Court, including organizational restructuring, improved work procedures, human resource development, new working groups and a new judicial training center, all of which contributed to reducing the number of unresolved cases from 20,314 in 2004 to 11,479 in 2009.²¹ A significant milestone was reached in 2015 when Indonesia introduced a dedicated procedure for small claims that allows for parties' selfrepresentation.22 Based on the established small claims procedure, the JTC also developed a five-day small claims court training for judges on efficient case administration. This training resulted in a marked increase in the clearance rate for small claims, from 79% in 2015 to 88% in 2016 23

Judicial reform and the development of judicial training in Indonesia are also reflected in the *Doing Business* data, which show a decrease in the time to resolve a commercial dispute through a local first-instance court, both in Jakarta and Surabaya (figure 6.5).

In the area of resolving insolvency, Indonesia's 2004 insolvency law²⁴ included an explicit training provision for prospective judges.²⁵ Training was also provided for existing commercial court judges with jurisdiction over insolvency cases.²⁶ As the judges' expertise





Source: Doing Business database.

FIGURE 6.6 The time to resolve insolvency of SMEs has steadily decreased in Jakarta

Source: Doing Business database.

Note: The time to resolve insolvency of SMEs in Jakarta as measured by Doing Business has remained 13 months since 2012.

increased, so did the performance of the courts, as evidenced by their swift adjudication of cases.²⁷ The latter is also corroborated by Doing Business data. The time to resolve insolvency of small and medium-size enterprises (SMEs), for example, has steadily fallen in Jakarta, from 72 months in 2004 to 13 months in 2012, where it has remained ever since (figure 6.6). Furthermore, although the number of incoming reorganization cases in Jakarta more than doubled—from 66 applications in 2012 to 146 in 2016-the Commercial Court of Central Jakarta continued to consider them at the same pace: 55 closed cases in 2012 compared to 118 in 2016.28

Although Indonesia has established an impressive judicial training program, there is room for improvement in terms of the quality of its judicial services. Given the high rotation rate in the judiciary, training programs may require further development. Nonetheless, the focus of the Indonesian government on judicial training is visible, as is the economy's improvements across the *Doing Business* metrics.

CONCLUSION

Businesses must be able to operate knowing that, if a problem arises, they

can rely on the court system to resolve their case in a timely fashion, with a competent judge correctly interpreting and implementing the law. Judges should be well-trained professionals that enjoy the confidence of the business community and society—and that requires a training framework which enables judges to receive comprehensive and continuous training.

Economies worldwide have adopted effective training frameworks for judges. The United Arab Emirates has been particularly active in promoting a coherent system for judicial training with impressive results in court efficiency and quality of decisions. Indonesia's efforts to train judges following judicial reform bore positive results through a substantial decrease in court backlogs and insolvency case resolution times.

Continuous and comprehensive judicial and court staff training is not, however, the norm in many economies. As evidenced by *Doing Business* data, the education and skills of court staff—including clerks, registrars and bailiffs—are often disregarded in national training programs in the justice sector, but they are no less important to ensure efficiency and quality in the courts.

NOTES

This case study was written by Najah Nina Dannaoui, Maksym lavorskyi, Herve Kaddoura, Klaus Koch-Saldarriaga, Joseph Antoine Lemoine, Tiziana Londero, Raman Maroz, Madwa-Nika Phanord-Cadet, Marion Pinto, María Antonia Quesada Gámez and María Adelaida Vélez Posada.

- 1. Baye and Wright 2011.
- 2. Nees 2007.
- 3. See Dam 2006; Trebilcock and Leng 2006; Mitman 2016.
- 4. Esposito, Lanau and Pompe 2014; Ahsan 2013; Laeven and Woodruff 2007.
- For more information on the École Nationale de la Magistrature, see https://www.enm .justice.fr.
- A specialized commercial jurisdiction is established by setting up a dedicated standalone court, a specialized commercial section within an existing court or specialized judges within a general civil court.
- 7. UNCITRAL 2001.
- 8. Rachlinski, Guthrie and Wistrich 2006.
- Rachlinski, Guthrie and Wistrich 2006.
 Iverson and others 2018.
- Iverson and others 2018.
 UNCITRAL 2001.
- For more on the perspective of insolvency judges, see Broude and others 2002.
- 13. Broude and others 2002.
- Broude and others 2002.
 Dubai, Dubai Courts 2008.
- Dubai, Dubai Courts 2008.
 Dubai, Dubai Courts 2008.
- 16. Tomasic 2013.
- 17. HRRC 2014.
- 18. Cox, Duituturaga and Sholikin 2012.
- In addition to these tasks, the Judicial Training Center is responsible for administrative and management training within the judiciary.
- 20. Indonesia, Supreme Court 2012.
- 21. Men Yon and Hearn 2016.
- 22. These data are from the *Doing Business* database. For more information see http:// www.doingbusiness.org/Reforms/Overview /Economy/indonesia.
- 23. The clearance rate is the number of decided cases as a share of incoming cases. The calculations are based on the data provided by the Commercial Court of Central Jakarta. For more information see http://pn-jakartapusat .go.id/.
- 24. Indonesia's insolvency law is Law No. 37 of 2004 on Bankruptcy and Suspension of Obligation for Payment of Debts.
- 25. The training provision for judges can be found in Article 302 of Law No. 37 of 2004 on Bankruptcy and Suspension of Obligation for Payment of Debts.
- 26. Indonesia, Supreme Court 2008; Indonesia, Supreme Court 2011.
- 27. Bedner 2008.
- These data are from the Commercial Court of Central Jakarta database. For more information see http://pn-jakartapusat.go.id/.

DOING BUSINESS 2019

Annex: Labor Market Regulation

Trends from Doing Business data

Every economy in the world has a system of laws and regulations that mediates the relationship between employees, employers, trade unions and the government. On the one hand, labor market regulation protects workers from unfair treatment and brings a degree of predictability to contracting; on the other, labor markets may not operate efficiently if overregulated, resulting in productivity and employment losses.¹

The question of how economies can design efficient labor policies-that increase employment and productivity without compromising employment protection-has been the subject of intense debate.² The challenge for governments is to set labor policies on an efficiency range, or "plateau," while avoiding distortionary interventions, or "cliffs," which could undermine job creation through rigid policies or leave workers wholly unprotected as a result of excessively flexible ones.3 Denmark's "flexicurity" model has been widely studied because it provides employee protections while maintaining labor market flexibility.⁴ Many economies that enact more flexible regulation, however, fail to make adequate investments to get the unemployed back into work.

Without adequate social protection and active labor market policies—job assistance programs provided by the state, for example—workers are at the mercy of the employment contract. For firms, this can be equally challenging: instead of focusing on their business, they are faced with the burden of protecting their employees. For employees, such protection is not always reliable and, furthermore, it only covers those in formal employment everyone else is left unprotected. To extend protection to all, while easing the burden on firms, policy makers should consider enacting national labor policies that provide universal protection, instead of firm-based arrangements.⁵

By measuring elements of labor market regulation-hiring, working hours, redundancy rules and cost—as well as aspects of job quality (the availability of unemployment protection and sick leave, for example), Doing Business offers a rich dataset of 43 indicators for policy makers to learn from the labor market regulatory experience of 190 economies worldwide. The dataset can be used by governments, employers and researchers to measure excessive or insufficient labor market intervention and investigate the state of social protection in their economies. A researcher could use Doing Business data, for example, to determine whether there is a relationship between the flexibility of an economy's employment regulations



- Given the changing dynamics of work, assessing the right level of regulatory intervention in the labor market is critical. *Doing Business* measures some key aspects of labor market laws and regulations.
- Doing Business data show that flexible labor regulation is associated with a higher number of newly registered companies.
- In economies with a cumbersome labor regulatory framework, a larger share of firms rely on temporary workers as a share of total workers.
- Low-income economies are among those with the highest severance pay upon dismissal. These economies also have the lowest incidence of unemployment protection schemes.
- National training funds are available in two-thirds of economies globally, the majority of which are in the OECD high-income group.



and the number of newly registered companies (figure 7.1). Such findings are in line with earlier research showing that stringent labor market regulation coupled with burdensome regulations on entrepreneurial activity is negatively correlated with the entry of new small firms.⁶

Faced with cumbersome labor laws that result in complex hiring procedures, stringent working hours or high redundancy costs, new businesses may choose to employ workers informally, effectively joining the informal economy.⁷ The existence of a large informal sector in developing economies is one of the central factors undermining productivity and economic development.⁸ In Sub-Saharan Africa, informality remained at an average of 75% of total employment from 2000 to 2016.⁹ In Nepal, 98% of employment is informal.¹⁰

Unequivocally, the reach and impact of improvements in labor market regulation in economies with higher levels of informality will not be the same as in Sub-Saharan Africa is the region with the highest proportion of firms that rely on temporary workers as a share of total workers, followed by South Asia and East Asia and the Pacific.

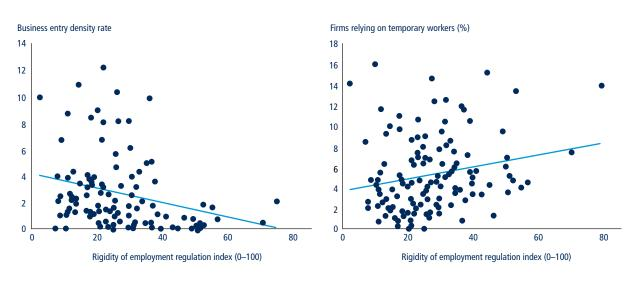
economies with lower levels of informality. Nonetheless, research shows that informality is more prevalent in economies with more cumbersome entry regulations and rigid labor laws.¹¹ Therefore, care should be exercised when designing labor market policies to avoid a further increase in the level of informality as a result of rigid labor laws that constrain firm growth. Doing Business data show that there is an association between economies with more flexible labor regulation and a higher number of newly registered businesses. Even formallyestablished companies may choose to under-hire permanent employees or increase temporary workers when faced with strict regulation governing hiring and redundancy.

Firm-level data also show that where labor market regulation is less flexible,

more firms rely on temporary workers as a share of total workers. Conversely, lower labor costs could give more hiring space to start-ups, particularly in times of economic downturn or production shifts.¹² These findings suggest that stringent labor regulation is related to an increase in temporary employment relative to permanent employment. Sub-Saharan Africa is the region with the highest proportion of firms that rely on temporary workers as a share of total workers, followed by South Asia and East Asia and the Pacific.13 Understanding these linkages and their consequences is important, given that entrepreneurial activity and job creation play a crucial role in poverty reduction and sustainable development.14

Stringent employment protection can also cause employers to create fewer

FIGURE 7.1 Stringent labor regulation is associated with fewer newly registered companies and a greater number of firms relying on temporary workers



Sources: Doing Business database; Entrepreneurship database (http://www.doingbusiness.org/data/exploretopics/entrepreneurship), World Bank; Enterprise Surveys database (http://www.enterprisesurveys.org), World Bank.

Note: The rigidity of employment regulation index is the average of four other indices—hiring, working hours, redundancy rules and cost. For an explanation on how these indexes are computed, see the data notes in *Doing Business 2013*. The business entry density rate is the number of newly registered firms with limited liability per 1,000 working-age people (age 15–64) per calendar year. The relationships are significant at the 5% level after controlling for income per capita and are robust to the removal of the outliers.

permanent jobs as they attempt to circumvent the cost of providing employment protection to permanent employees.¹⁵ While doing so may be a short-term solution for employers, this labor market duality presents significant risks to the economy. These risks—including no overall increase in employment,¹⁶ negative implications for employees' professional development, the costs associated with unfair dismissal¹⁷ and weak productivity growth—are discussed extensively in the literature.¹⁸

It is a challenge for any economy to develop labor policies that avoid labor market segmentation and provide a balance between worker protection and flexibility. Measuring labor market regulation assists policy makers in making informed policy decisions. The differences in selected labor market regulation—such as that governing working hours, severance payment, unemployment protection and the availability of national training funds—is discussed below.

Working hours

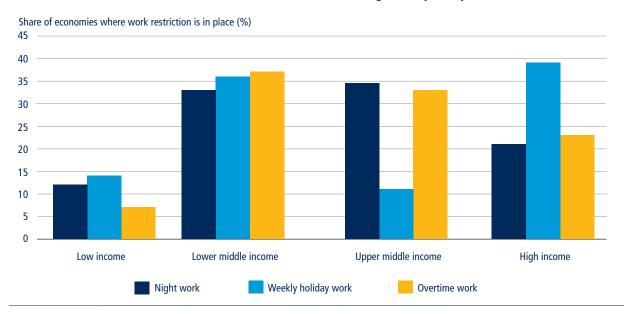
Technological advancements and market dynamics are changing the nature of work. As a result, economies may consider revisiting legal restrictions on non-standard working hours such as night work, weekly holiday or overtime work. Understanding the impacts of regulatory restrictions, including those on working hours, is important for promoting entrepreneurship.¹⁹ According to Doing Business data, 40% of economies have legal restrictions on night work, weekly holiday work or overtime work in the food retail industry. Of these three areas, weekly holiday work is the most restricted. The largest share of high-income economies have restrictions on work performed on a weekly rest day, followed by lowermiddle-income economies (figure 7.2). In Belgium, for example, there is a general prohibition on employing personnel on Sunday; to operate on Sunday, businesses must obtain authorization from the Mayor and Aldermen.²⁰

Night work is the second most restricted area according to *Doing Business* data. Upper-middle-income economies have the most limits on night work, followed by the lower-middle-income group. Nine economies reformed in the area of working hours in 2017/18. In India (Mumbai) the Maharashtra Shops and Establishment Act, 2017, increased overtime hours and eliminated work restrictions on the weekly rest day, while introducing a compensatory day off and a 100% wage premium for work on that day. Norway also eased restrictions on night work by allowing employees to work past 9:00 p.m. and until 11:00 p.m. Non-standard work schedules allow businesses to adjust their workforce as they evolve and face new global dynamics. Weekly holiday or night work prohibitions constrain firms and give them less flexibility to meet their employment needs.

Severance payment and length of employment

New data show that low- and lowermiddle-income economies, which maintain the highest average severance pay as measured by Doing Business,²¹ tend to mandate longer minimum lengths of employment before a worker is entitled to severance pay (figure 7.3). Facing higher dismissal costs, employers may be induced to choose to keep senior workers over junior ones.²² If only





Source: Doing Business database.

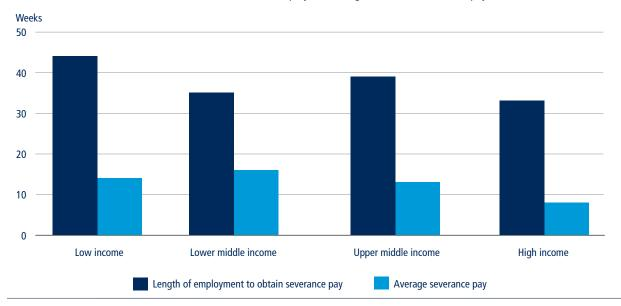


FIGURE 7.3 Workers in low-income economies must be employed the longest to obtain severance pay

Source: Doing Business database.

Note: The sample size includes 177 economies for which data on the minimum length of employment are collected in Doing Business 2019.

available to experienced employees and in economies without unemployment insurance, more vulnerable employees—such as youth, for example—may be left without any income protection. Research shows that youth employment can decrease by roughly 1.5 percentage points when severance pay is increased by 100%.23 The labor market can become segregated between highly protected older workers with job stability, and younger, less experienced workers who are unable to benefit from labor protection mechanisms. Therefore, more flexible regulation should be enacted only once enhanced social assistance and insurance are in place.²⁴ Within the past year, South Sudan adopted legislation introducing severance payments for redundancy termination; France increased severance payments, while Azerbaijan and Lithuania decreased these amounts.

Unemployment protection and skills development

Globally, 40% of economies measured by *Doing Business* provide unemployment protection, with an 8-month average minimum contribution period before an

employee becomes eligible. However, only 5% of low- and lower-middleincome economies require unemployment protection by law. A lack of protection and benefits leaves people vulnerable to poverty, particularly during life events such as poor health or old age.²⁵ Unemployment protection policies are critical in promoting inclusive labor markets, human capital development, productivity and economic growth.²⁶ The need is particularly high in developing economies where informality is predominant. In 2017/18, Malaysia and Nepal introduced unemployment protection schemes, while Bulgaria increased the minimum contribution period for unemployment protection from nine to 10 months. To ensure basic protections for all citizens, effective national level policies should be designed in collaboration with social partners.

Similarly, a lack of training can leave people, especially youth, unprepared for the job market. Economies should continuously improve the skills of the labor force to adapt to rapidly changing business and social environments. Although firms are generally expected to provide training for their employees, professional development as a national policy generates more opportunities for the wider population. India, for example, has set a target of training 500 million people by 2022 to spur employment and national development.²⁷

National training funds are one of the main financing vehicles for putting national skills development policies into practice. Such funds, dedicated to improving the skills of citizens, typically come from a stock or flow of financing outside normal government budget channels.²⁸ Doing Business data indicate that national training funds exist in 60% of economies worldwide at varying levels of development and geography. The OECD high-income group has the largest share of economies with national training funds, followed by Sub-Saharan Africa and Latin America and the Caribbean (figure 7.4). Training funds in high-income economies are most commonly financed by levies (taxes) on enterprises, while in low-income and lower-middle-income economies the funds primarily come from international donors.29

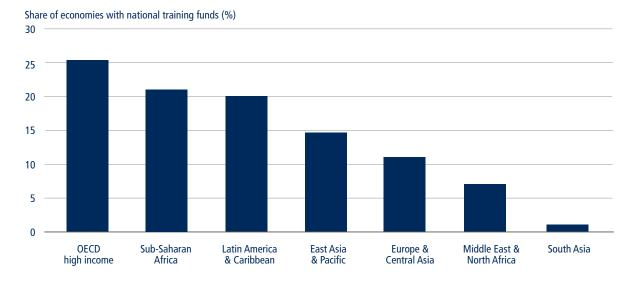
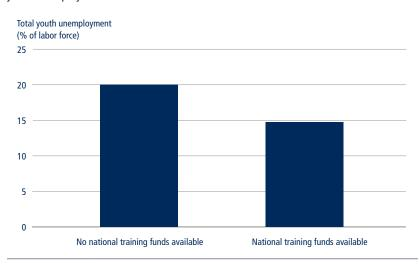


FIGURE 7.4 South Asia has the lowest share of economies with national training funds

Source: Doing Business database.

The benefits of national training programs are yet to be fully evaluated. However, *Doing Business* data show a negative and significant association between the availability of national training funds and youth unemployment (figure 7.5), suggesting the youth unemployment rate is lower in economies where national training funds are available. Since its creation in 2017 Bolivia's National Employment Plan has helped generate about 58,000 jobs for young people by providing incentives to companies including co-financing their training.³⁰ In Brazil the Serviço Nacional de Aprendizagem Industrial (SENAI, the National Service for Industrial Training)

FIGURE 7.5 Availability of national training funds is associated with lower levels of youth unemployment



Source: Doing Business database.

Note: The relationship is significant at the 5% level after controlling for income per capita. The sample includes 116 economies.

and its associated institutions,³¹ which operate under the umbrella of the National Confederation of Industry, have graduated 55 million professionals since 1942. The SENAI offers approximately 3,000 courses that train workers in 28 industrial areas. Courses range from professional learning to college and graduate degrees. In Sub-Saharan Africa, Côte d'Ivoire's Professional Training and Development Fund was created with the core mission of financing employee training initiatives to address the challenge of low education and skills among workers.³² In East Asia and the Pacific, the Lao People's Democratic Republic established a national training fund in 2010.33 The main role of the fund, which is financed through 1% mandatory employee salary contributions, is to foster the development of relevant job skills in the country's workforce.

CONCLUSION

The *Doing Business* labor market regulation dataset serves as a tool for policy makers to identify areas for regulatory reform and for researchers to investigate the links between changes to labor regulation and economic outcomes. Given the changing dynamics of work, determining the right level of regulatory intervention in the labor market is critical. It is important on the one hand to provide businesses with the flexibility to meet their permanent and temporary staffing needs while, on the other, ensuring worker protections and the revision of rigid labor legislation, particularly in developing economies where vulnerable groups may be left behind. Shifts in labor market demand also call for new ways of thinking about skills development and training, including national policies and funding strategies that economies can utilize to prepare their citizens for the future.

NOTES

This case study was written by Lucia Arnal Rodriguez, Liliya F. Bulgakova and Dorina P. Georgieva.

- 1. Botero and others 2004; Besley and Burgess 2004; Amin 2007.
- 2. World Bank 2012.
- The World Bank's World Development Report 2013 uses the term "plateau" to describe the balance between unemployment protection and labor market flexibility.
- 4. Ulku and Muzi 2015.
- 5. World Bank 2018.
- 6. Scarpetta and others 2002; Klapper, Laeven and Rajan 2006.
- 7. Loayza, Oviedo and Servén 2005.
- 8. La Porta and Shleifer 2014.
- 9. World Bank 2018.
- International Labor Organization data (http:// www.ilo.org/ilostat); employment in the informal economy as a percentage of total non-agricultural employment.
- 11. Djankov and Ramalho 2009.
- 12. World Bank 2018.
- Enterprise Surveys database (http://www .enterprisesurveys.org/), World Bank. The share of firms relying on temporary workers by region is as follows: Sub-Saharan Africa 7.2%, South Asia 6.2%, East Asia and the Pacific 5.1%, the Middle East and North Africa 4.3%, Europe and Central Asia 3.9%, and Latin America and the Caribbean 3.9%.
- 14. Djankov, Georgieva and Ramalho 2018.
- 15. Cahuc, Charlot and Malherbet 2016.
- 16. OECD 2013.
- 17. Ulku and Muzi 2015.
- 18. OECD 2014.
- 19. World Bank 2012.
- As stipulated by Belgium's Labour Act of March 16, 1971, and sectoral regulations (JIC 119).

- 21. *Doing Business* measures severance pay for workers with 1, 5 and 10 years of tenure.
- 22. Montenegro and Pagés 2007; Heckman and Pagés 2003; Montenegro and Pagés 2003.
- 23. Montenegro and Pagés 2007.
- 24 . World Bank 2018.
- 25. Alderman and Yemtsov 2013.
- 26 Acemoglu and Shimer 2000; Di Maggio and Kermani 2016; Kuddo, Robalino and Weber 2015.
- For more information on India's national training policy, see the UNESCO Institute for Lifelong Learning brief on India at http://uil .unesco.org/fileadmin/keydocuments /LifelongLearning/en/UIL_Global_Inventory _of_NQFs_India.pdf.
- 28. Johanson 2009.
- 29. Johanson 2009.
- For more information, see the website of Plan Generación de Empleo at http://www .plandeempleo.bo/.
- 31. The SENAI was followed by four other sectorspecific training institutions for commerce (Serviço Nacional de Aprendizagem Comercial, SENAC), rural areas (Serviço Nacional de Aprendizagem Rural, SENAR), small enterprises (Serviço Brasileiro de Apoio às Micro e Pequenas Empresas, SEBRAE) and transport (Serviço Nacional de Aprendizagem do Transporte, SENAT). All of these institutions operate under the same basic structure and legal framework.
- For more information on the Fonds de Développement de la Formation Professionnelle, see the website at http:// www.fdfp.ci/faq.
- 33. Lao PDR's national training fund was established by Decree No. 036/PM of the Ministry of Labour and Social Welfare dated January 22, 2010. The fund is meant to build and develop labor skills at the national and provincial levels by creating opportunities for citizens to receive training and skills development at training centers, schools and colleges. The fund also facilitates academic scholarships, grants and short-term loans.

DOING BUSINESS 2019



S

References

- Abeberese, Ama Baafra. 2016. "Electricity Cost and Firm Performance: Evidence from India." *Review of Economics and Statistics* 99 (5): 839–52.
- Abramovitz, Moses, and Paul David. 1994. "Convergence and Deferred Catch-up: Productivity Leadership and the Waning of American Exceptionalism." Center for Economic Policy Research Publication No. 401, Stanford University, Stanford.
- Acemoglu, Daron, and Robert Shimer. 2000. "Productivity Gains from Unemployment Insurance." *European Economic Review* (44): 1195–1224.
- Aghion, Philippe, Thibault Fally and Stefano Scarpetta. 2007. "Credit Constraints as a Barrier to the Entry and Post-Entry Growth of Firms." *Economic Policy* 22 (52): 731-79.
- Agyeman, Stephen, Herbert Abeka and Sampson Assiamah. 2016. "Re-engineering the Building Permits Acquisition Processing to Control the Development of Unauthorized Structures in Ghanaian Communities." *China-USA Business Review* 15 (4): 170–81.
- Ahsan, Reshad N. 2013. "Input Tariffs, Speed of Contract Enforcement, and the Productivity of Firms in India." *Journal of International Economics* 90 (1): 181–92.
- Akerlof, George. 1970. "The Market for 'Lemons': Quality Uncertainty and the Market Mechanism." *The Quarterly Journal of Economics* 84 (3): 488–500.
- Alderman, Harold, and Ruslan Yemtsov. 2013. "How Can Safety Nets Contribute

to Economic Growth?" Policy Research Working Paper 6437, World Bank, Washington, DC.

- Amin, Mohammad. 2007. "Labor Regulation and Employment in India's Retail Stores." Policy Research Working Paper 4314, World Bank, Washington, DC.
- Amiti, Mary, and Amit K. Khandelwal. 2011. "Import Competition and Quality Upgrading." *Review of Statistics and Economics* 95 (2): 476–90.
- Andersen, Thomas Barnebeck, and Carl-Johan Dalgaard. 2013. "Power Outages and Economic Growth in Africa." *Energy Economics* 38 (C): 19–23.
- Aragón, Fernando M. 2015. "Do Better Property Rights Improve Local Income? Evidence from First Nations' Treaties." *Journal of Development Economics* (116): 43–56.
- Arvis, Jean-François, Robin Carruthers, Graham Smith and Christopher Willoughby. 2011. "Connecting Landlocked Developing Countries to Markets: Trade Corridors in the 21st Century." Directions in Development, World Bank, Washington, DC.
- Asafu-Adjaye, John. 2000. "The Relationship between Energy Consumption, Energy Prices and Economic Growth: Time Series Evidence from Asian Developing Countries." *Energy Economics* 22 (6): 615–25.
- Baye, Michael R., and Joshua D. Wright. 2011. "Is Antitrust Too Complicated for Generalist Judges? The Impact of Economic Complexity and Judicial

Training on Appeals." *Journal of Law and Economics* 54 (1): 1–24.

- Beck, Thorsten, Chen Lin and Yue Ma. 2014. "Why Do Firms Evade Taxes? The Role of Information Sharing and Financial Sector Outreach." *Journal of Finance* (69): 763–817.
- Becker, Bo, and Jens Josephson. 2016. "Insolvency Resolution and the Missing High-Yield Bond Markets." *The Review of Financial Studies* 29 (10): 2814–49.
- Bedner, Adriaan. 2008. "Rebuilding the Judiciary in Indonesia: The Special Courts Strategy." *Yuridika* 23 (3): 248–49.
- Belitski, Maksim, Farzana Chowdhury and Sameeksha Desai. 2016. "Taxes, Corruption and Entry." *Small Business Economics* 47 (1): 201–16.
- Berkowitz, Daniel, Chen Lin and Yue Ma. 2015. "Do Property Rights Matter? Evidence from a Property Law Enactment." *Journal of Financial Economics* 116 (3): 583–93.
- Besley, Timothy, and Robin Burgess. 2004. "Can Labor Regulation Hinder Economic Performance? Evidence from India." *The Quarterly Journal of Economics* 119 (1): 91–134.
- Betcherman, Gordon. 2015. "Labor Market Regulations: What Do We Know About Their Impacts in Developing Countries?" *World Bank Research Observer* 30: 124–53.
- Botero, Juan Carlos, Simeon Djankov, Rafael La Porta, Florencio López-de-Silanes and Andrei Shleifer. 2004. "The Regulation of Labor." Quarterly Journal of Economics 119 (4): 1339–82.
- Branstetter, Lee G., Francisco Lima, Lowell J. Taylor and Ana Venâncio. 2014. "Do Entry Regulations Deter Entrepreneurship and Job Creation? Evidence from Recent Reforms in Portugal." *Economic Journal* 124 (577): 805–32. doi:10.1111// ecoj.12044.
- Broude, Richard F., Judith K. Fitzgerald, Peter Kelly, Bernard Piot, Heinz Vallender, Louis B. Buchman, Hans-Gerd H. Jauch, Francis Sowman and John White. 2002. "The Judge's Role in Insolvency Proceedings: The View from the Bench; the View from the Bar." Panel discussion at "Insolvency Y2K2: Boom or Bust?" conference in

Dublin, Ireland. Published in *American Bankruptcy Institute Law Review* 10 (2): 511-65.

- Bruhn, Miriam. 2011. "License to Sell: The Effect of Business Registration Reform on Entrepreneurial Activity in Mexico." *Review of Economics and Statistics* 93 (1): 382–86.
- 2013. "A Tale of Two Species: Revisiting the Effect of Registration Reform on Informal Business Owners in Mexico." Journal of Development Economics 103: 275–83.
- Cahuc, Pierre, Olivier Charlot and Franck Malherbet. 2016. "Explaining the Spread of Temporary Jobs and its Impact on Labor Turnover." *International Economic Review* 57 (2): 533–72.
- Calomiris, Charles, Mauricio Larrain, José Liberti and Jason Sturgess. 2017. "How Collateral Laws Shape Lending and Sectoral Activity." *Journal of Financial Economics* 123 (1): 163–88.
- Campbell, Richard. 2018. "Fires in Industrial and Manufacturing Properties." National Fire Protection Association. Available at https://www.nfpa.org/-/media/Files /News-and-Research/Fire-statistics /Occupancies/osIndustrial.pdf.
- Carluccio, Juan. 2015. "The Impact of Worker Bargaining Power on the Organization of Global Firms." *Journal of International Economics* 96 (1): 162–81.
- Chaurey, Ritam. 2015. "Labor Regulations and Contract Labor Use: Evidence from Indian Firms." *Journal of Development Economics* 114 (C): 224–32.
- Chemin, Matthieu. 2009. "The Impact of the Judiciary on Entrepreneurship: Evaluation of Pakistan's 'Access to Justice Programme." *Journal of Public Economics* 93 (1-2): 114-25.
- Christiansen, Lone, Martin Schindler and Thierry Tressel. 2013. "Growth and Structural Reforms: A New Assessment." Journal of International Economics 89 (2): 347-56.
- Cirera, Xavier, Roberto N. Fattal Jaef and Hibret B. Maemir. 2017. "Taxing the Good? Distortions, Misallocation, and Productivity in Sub-Saharan Africa." Policy Research Working Paper 7949, World Bank, Washington, DC.

- Corcoran, Adrian, and Robert Gillanders. 2015. "Foreign Direct Investment and the Ease of Doing Business." *Review of World Economics* 151 (1): 103–26.
- Cox, Marcus, Emele Duituturaga and Nur Sholikin. 2012. "Indonesia Case Study: Evaluation of Australian Law and Justice Assistance." Office of Development Effectiveness, Government of Australia. Available at www.ode.ausaid.gov.au.
- Cravo, Tulio A., and Caio Piza. 2016. "The Impact of Business Support Services for Small and Medium Enterprises on Firm Performance in Low- and Middle-Income Countries: A Meta-Analysis." Policy Research Working Paper 7664, World Bank, Washington, DC.
- Dabla-Norris, Era, Mark Gradstein and Gabriela Inchauste. 2008. "What Causes Firms to Hide Output? The Determinants of Informality." *Journal of Development Economics* 85 (1–2): 1–27.
- Dabla-Norris, Era, Florian Misch, Duncan Cleary and Munawer Khwaja. 2017. "Tax Administration and Firm Performance: New Data and Evidence for Emerging Market and Developing Economies." IMF Working Paper 17/95, International Monetary Fund, Washington, DC.
- Dam, Kenneth W. 2006. "The Judiciary and Economic Development." John M. Olin Law and Economics Working Paper 287 (Second Series), University of Chicago Law School, Chicago.
- Dana, Leo Paul. 2001. "The Education and Training of Entrepreneurs in Asia." *Education and Training* 43 (8/9): 405-16.
- De Varo, Jed, Nan Maxwell and Hokada Morita. 2017. "Training and Intrinsic Motivation in Non-Profit and For-Profit Organizations." *Journal of Economic Behavior & Organization* 139 (C): 196–213.
- De Wulf, Luc, and José B. Sokol, eds. 2005. *Customs Modernization Handbook*. Washington, DC: World Bank.
- Demenet, Axel, Mireille Razafindrakoto and François Roubaud. 2016. "Do Informal Businesses Gain from Registration and How? Panel Data Evidence from Vietnam." *World Development* 84 (August): 326-41.
- Di Maggio, Marco, and Amir Kermani. 2016. "The Importance of Unemployment

Insurance as an Automatic Stabilizer." NBER Working Paper 22625, National Bureau of Economic Research, Cambridge, MA.

- Djankov, Simeon. 2016. "The Doing Business Project: How It Started: Correspondence." Journal of Economic Perspectives 30 (1): 247-48.
- Djankov, Simeon, Caroline Freund and Cong S. Pham. 2010. "Trading on Time." Review of Economics and Statistics 92 (1): 166–73.
- Djankov, Simeon, Tim Ganser, Caralee McLiesh, Rita Ramalho and Andrei Shleifer. 2010. "The Effect of Corporate Taxes on Investment and Entrepreneurship." *American Economic Journal: Macroeconomics* 2 (3): 31–64.
- Djankov, Simeon, Dorina Georgieva and Rita Ramalho. 2018. "Business Regulations and Poverty." *Economics Letters* 165 (April): 82–87.
- Djankov, Simeon, Oliver Hart, Caralee McLiesh and Andrei Shleifer. 2008. "Debt Enforcement around the World." *Journal of Political Economy* 116 (6): 1105–49.
- Djankov, Simeon, Rafael La Porta, Florencio
 López-de-Silanes and Andrei Shleifer.
 2002. "The Regulation of Entry." *Quarterly Journal of Economics* 117 (1): 1–37.
- Djankov, Simeon, Rafael La Porta, Caralee McLiesh and Andrei Shleifer. 2003. "Courts." *Quarterly Journal of Economics* 118 (2): 453–517.
- Djankov, Simeon, Darshini Manraj, Caralee McLiesh and Rita Ramalho. 2005. "Doing Business Indicators: Why Aggregate, and How to Do It." World Bank, Washington, DC.
- Djankov, Simeon, Caralee McLiesh and Andrei Shleifer. 2007. "Private Credit in 129 Countries." *Journal of Financial Economics* 84 (2): 299–329.
- Djankov, Simeon, and Rita Ramalho. 2009. "Employment Laws in Developing Countries." *Journal of Comparative Economics* 37 (1): 3-13.
- Doe, Frederick, and Emmanuel Selase Asamoah. 2014. "The Effect of Electric Power Fluctuations on the Profitability

and Competitiveness of SMEs: A Study of SMEs within the Accra Business District of Ghana." *Journal of Competitiveness* 6 (3): 32-48. http://dx.doi.org/10.7441 /joc.2014.03.03.

- Dubai, Dubai Courts. 2008. Annual Report Dubai Courts. Available at http://www .dubaicourts.gov.ae/portal/page /portal/courts_portal/files/pdf /DC_ANNUAL_REPORT_2008_EN.PDF.
- 2016. Annual Report Dubai Courts.
 Available at http://www.dubaicourts.gov
 .ae/jimage/files/annual_report_2016
 _EN_01.pdf.
- 2017. Annual Report Dubai Courts.
 Available at http://www.dubaicourts.gov
 .ae/jimage/files/annual_report_2017
 _EN_3.pdf.
- Durnev, Art, Vihang Errunza and Alexander Molchanov. 2009. "Property Rights Protection, Corporate Transparency, and Growth." *Journal of International Business Studies* 40 (9): 1533–62.
- Elnaga, Amir, and Amen Imran. 2013. "The Effect of Training on Employee Performance." European Journal of Business and Management 5 (4) 137-47.
- Esposito, Gianluca, Sergi Lanau and Sebastiaan Pompe. 2014. "Judicial System Reform in Italy-A Key to Growth." IMF Working Paper 14/32, International Monetary Fund, Washington, DC.
- European Commission. 2017. "Competitiveness in Low-Income and Low-Growth Regions: The Lagging Regions Report." European Commission Staff Working Document, European Commission, Brussels.
- European Judicial Training Network. 2016. "Judicial Training Principles." Available at http://www.ejtn.eu/PageFiles/15756 /Judicial%20Training%20Principles _EN.pdf.
- European Parliament. 2016. "The Cost of Non-Europe in the Area of Organized Crime and Corruption—Annex I— Corruption." European Parliamentary Research Service, PE 579.319, European Union, Brussels. Available at http:// www.europarl.europa.eu/RegData /etudes/STUD/2016/579319 /EPRS_STU(2016)579319_EN.pdf.

- 2017. "The Training of Judges and Legal Practitioners—Ensuring the Full Application of EU Law." Available at http://www.europarl.europa.eu /RegData/etudes/IDAN/2017/583134
 /IPOL_IDA(2017)583134_EN.pdf.
- FAO (Food and Agriculture Organization of the United Nations). 2017. *Improving ways* to record tenure rights. Rome: FAO.
- Farole, Thomas, Issam Hallak, Peter Harasztosi and Shawn Tan. 2017. "Business Environment and Firm Performance in European Lagging Regions." Policy Research Working Paper 8281, World Bank, Washington, DC.
- Fire Protection Association of South Africa. 2015. "South Africa Fire Loss Statistics 2015." Available at http://www.fpasa .co.za/images/FireStats//JUNE-2017 -STATS-FOR-LIBRARY.pdf.
- Fourie, Clarissa. 1998. "The Role of Local Land Administrators: An African Perspective." *Land Use Policy* 15 (1): 55–66.
- Freund, Caroline, and Bineswaree Bolaky. 2008. "Trade, Regulations, and Income." *Journal of Development Economics* 87: 309–21.
- Freund, Caroline, and Nadia Rocha. 2011. "What Constrains Africa's Exports?" *The World Bank Economic Review* 25 (3): 361–86.
- Geginat, Carolin, and Rita Ramalho. 2015. "Electricity Connections and Firm Performance in 183 Countries." Global Indicators Group, World Bank Group, Washington, DC. Available at http://www.doingbusiness.org /~/media/GIAWB/Doing%20Business /Documents/Special-Reports/DB15 -Electricity-Connections-and-Firm -Performance.pdf.
- Giné, Xavier, and Inessa Love. 2010. "Do Reorganization Costs Matter for Efficiency? Evidence from a Bankruptcy Reform in Colombia." *The Journal of Law & Economics* 53 (4): 833–64.
- Guner, Nezih, Gustavo Ventura and Yi Xu. 2008. "Macroeconomic Implications of Size-Dependent Policies." *Review of Economic Dynamics* 11: 721-44.
- Gutiérrez, Maria. 2003. "An Economic Analysis of Corporate Directors' Fiduciary

Duties." The RAND Journal of Economics 34 (3): 516–35.

Hadfield, Gillian K. 2008. "The Levers of Legal Design: Institutional Determinants of the Quality of Law." Journal of Comparative Economics 36 (2008): 43–73.

Hallward-Driemeier, Mary, and Lant Pritchett. 2015. "How Business Is Done in the Developing World: Deals versus Rules." *Journal of Economic Perspectives* 29 (3): 121–40.

Hampson, Ian. 2002. "Training Reform: Back to Square One?" *Economic & Labour Relations Review* 13 (1): 149–74.

Heckman, James, and Carmen Pagés. 2003. "Law and Employment: Lessons from Latin America and the Caribbean." NBER Working Paper 10129, National Bureau of Economic Research, Cambridge, MA.

Herrendorf, Berthold, and Arilton Teixeira. 2011. "Barriers to Entry and Development." *International Economic Review* 52 (2): 573-602.

HRRC (Human Rights Resource Center). 2014. "Judicial Training in ASEAN: A Comparative Overview of Systems and Programs." Available at http://hrrca.org /wp-content/uploads/2015/05/Judicial -Training-in-ASEAN.pdf.

Hsieh, Chang-Tai, and Peter J. Klenow. 2009. "Misallocation and Manufacturing TFP in China and India." *Quarterly Journal of Economics* 124 (4): 1403–48.

Ichino, Andrea, Michele Polo and Enrico Rettore. 2003. "Are Judges Biased by Labor Market Conditions?" *European Economic Review* 47 (5): 913-44.

Indonesia, Supreme Court. 2008. Annual Report: 119. Jakarta: The Republic of Indonesia Supreme Court.

—. 2011. *Annual Report: 109*. Jakarta: The Republic of Indonesia Supreme Court.

——. 2012. Annual Report: 276-283. Jakarta: The Republic of Indonesia Supreme Court.

IOJT (International Organization for Judicial Training). 2017. "Declaration of Judicial Training Principles." Available at http:// www.iojt.org/~/media/Microsites/Files /IOJT/Microsite/2017-Principles.ashx.

Iverson, Benjamin, Joshua Madsen, Wei Wang and Qiping Xu. 2018. "Practice Makes Perfect: Judge Experience and Bankruptcy Outcomes." Available at https://ssrn.com/abstract=3084318.

Johanson, Richard. 2009. "A Review of National Training Funds." Social Protection Working Paper 922, World Bank, Washington, DC.

Josias, Ronald. 2014. "Building Quality Infrastructure in Africa. Overview of Accreditation & Pan-African Quality Infrastructure." African Accreditation Cooperation. Available at https:// www.wto.org/english/tratop_e/tbt_e /session_4nov/4_south_africa.pdf.

Jimenez, Raul. 2017. "Development Effects of Rural Electrification." Policy Brief IDB-PB-261, Infrastructure and Energy Division, Inter-American Development Bank, Washington, DC.

Kapp, William. 1950. *The Social Costs of Private Enterprise*. Cambridge, MA: Harvard University Press.

Kawaguchi, Daiji, and Tetsushi Murao. 2014. "Labor-Market Institutions and Long-Term Effects of Youth Unemployment." *Journal of Money Credit and Banking* 46 (S2): 95-116.

Klapper, Leora, Luc Laeven and Raghuram Rajan. 2006. "Entry Regulation as a Barrier to Entrepreneurship." *Journal of Financial Economics* 82 (3): 591–629.

Kroll, Alexander, and Donald P. Moynihan. 2015. "Does Training Matter? Evidence from Performance Management Reforms." *Public Administration Review* 75 (3): 341–503.

Kuddo, Arvo, David Robalino and Michael Weber. 2015. "Balancing Regulations to Promote Jobs: From Employment Contracts to Unemployment Benefits." World Bank, Washington, DC.

Laeven, Luc, and Christopher Woodruff. 2007. "The Quality of the Legal System, Firm Ownership, and Firm Size." *Review* of *Economics and Statistics* 89 (4): 601–14.

La Porta, Rafael, and Andrei Shleifer. 2008. "The Unofficial Economy and Economic Development." Tuck School of Business Working Paper 2009-57, Dartmouth College, Hanover, NH. Available at Social Science Research Network (SSRN). http://ssrn.com/abstract=1304760. Lawless, Martina. 2013. "Do Complicated Tax Systems Prevent Foreign Direct Investment?" *Economica* 80 (317): 1–22.

Loayza, Norman V., Ana Maria Oviedo and Luis Servén. 2005. "The Impact of Regulation on Growth and Informality: Cross-Country Evidence." Policy Research Working Paper 3623, World Bank, Washington, DC.

Lorizio, Marilene, and Antonia Rosa Gurrieri. 2014. "Efficiency of Justice and Economic Systems." *Procedia Economics and Finance* 17: 104–12.

Love, Inessa, María Soledad Martínez Pería and Sandeep Singh. 2016. "Collateral Registries for Movable Assets: Does Their Introduction Spur Firms' Access to Bank Finance?" *Journal of Financial Services Research* 49 (1): 1–37.

Macchiavello, Rocco. 2008. "Public Sector Motivation and Development Failures." *Journal of Development Economics* 86 (1): 201–13.

Magnuson, Eric J., Steven M. Puiszis, Lisa M. Agrimonti and Nicole S. Frank. 2014. "The Economics of Justice." Available at https://www.americanbar.org/content /dam/aba/administrative/tips/14 _economics_of_justice.authcheckdam .pdf.

Martincus, Christian Volpe, Jeronimo Carballo and Alejandro Graziano. 2015. "Customs." *Journal of International Economics* 96 (2015): 119–37.

McKinnon, Alan, Christoph Flöthmann, Kai Hoberg and Christina Busch. 2017. Logistics Competencies, Skills, and Training: A Global Overview. Washington, DC: World Bank.

McLinden, Gerard, Enrique Fanta, David Widdowson and Tom Doyle, eds. 2011. *Border Management Modernization*. Washington, DC: World Bank.

Men Yon, Kwan, and Simon Hearn. 2016. "Laying the Foundations of Good Governance in Indonesia's Judiciary: A Case Study as Part of an Evaluation of the Australia Indonesia Partnership for Justice." Overseas Development Institute, London.

Mitman, Kurt. 2016. "Macroeconomic Effects of Bankruptcy and Foreclosure Policies." *American Economic Review* 106 (8): 2219-55.

- Mitton, Todd. 2016. "The Wealth of Subnations: Geography, Institutions, and Within-Country Development." *Journal* of Development Economics 118 (January): 88-111.
- Moïsé, Evdokia. 2013. "The Costs and Challenges Implementing Trade Facilitation Measures." OECD Trade Policy Paper 157, OECD, Paris.
- Monteiro, Joana, and Juliano Assunção. 2012. "Coming Out of the Shadows? Estimating the Impact of Bureaucracy Simplification and Tax Cut on Formality in Brazilian Microenterprises." Journal of Development Economics 99: 105-15.
- Montenegro, Claudio, and Carmen Pagés. 2003. "Who Benefits from Labor Market Regulations?" Policy Research Working Paper 3143, World Bank, Washington DC.
- 2007. "Job Security and the Age-Composition of Employment: Evidence from Chile." *Estudios de Economía* (34): 109–39.
- Munemo, Jonathan. 2014. "Business Start-Up Regulations and the Complementarity Between Foreign and Domestic Investment." *Review of World Economics* 150 (4): 745–61.
- Mutai, Kiprotich W., Osumba Ogeta, Chris Wosyanju and Joaz K. Korir. 2007. "Electrical Safety Management in the Kenya Informal Sector: A Case of Eldoret Jua Kali Sector." *Agricultural Engineering International: the CIGR E-journal* 7 (IX). Available at http://www.cigrjournal .org/index.php/Ejounral/article /download/962/956.
- Nees, Anne Tucker. 2007. "Making a Case for Business Courts: A Survey of and Proposed Framework to Evaluate Business Courts." *Georgia State University Law Review* 24 (2): 477–532.
- Neira, Julian. 2017. "Bankruptcy and Cross-Country Differences in Productivity." Journal of Economic Behavior and Organization (2017). Available at http:// dx.doi.org/10.1016/j.jebo.2017.07.011.
- Norbäck, Pehr-Johan, Lars Persson and Robin Douhan. 2014. "Entrepreneurship Policy and Globalization." *Journal of Development Economics* 110: 22–38.
- OECD (Organisation for Economic Co-operation and Development). 2013.

OECD Employment Outlook 2013. Paris, France: OECD.

——. 2014. OECD Employment Outlook 2014. Paris, France: OECD.

- Okafor, Harrison. 2012. "Testing the Relationship between Energy Consumption and Economic Growth: Evidence from Nigeria and South Africa." Journal of Economics and Sustainable Development 3 (11). Available at http:// www.iiste.org/Journals/index.php/JEDS /article/viewFile/3082/3123.
- Palumbo, Giuliana, Giulia Giupponi, Luca Nunziata and Juan Mora-Sanguinetti. 2013. "Judicial Performance and Its Determinants: A Cross-Country Perspective." OECD Economic Policy Paper 5/2013, OECD, Paris. Available at http://www.oecd .org/eco/growth/FINAL%20Civil %20Justice%20Policy%20Paper.pdf.
- Paunov, Caroline. 2016. "Corruption's Asymmetric Impacts on Firm Innovation." Journal of Development Economics 118 (January): 216–31.
- Peng, Mike, and Anne S. York. 2001. "Behind Intermediary Performance in Export Trade: Transactions, Agents and Resources." *Journal of International Business Studies* 32 (2): 327–46.
- Portugal-Perez, Alberto, and John S. Wilson. 2011. "Export Performance and Trade Facilitation Reform: Hard and Soft Infrastructure." *World Development* 40 (7): 1295–1307.
- Rachlinski, Jeffrey J., Chris Guthrie and Andrew J. Wistrich. 2006. "Inside the Bankruptcy Judge's Mind." *Boston University Law Review* 86 (5): 1227-65.
- Rangel, Estellito Junior, Alan Rômulo S. Queiroz and Maurício F. de Oliveira. 2015. "The Importance of Inspections on Electrical Installations in Hazardous Locations." *IEEE Transactions on Industry Applications 2015* (1):1-1. Available at https://www.researchgate.net /publication/282546809_The _Importance_of_Inspections_on _Electrical_Installations_in_Hazardous _Locations.
- Rud, Juan Pablo. 2012. "Electricity Provision and Industrial Development: Evidence from India." *Journal of Development Economics* 97 (2): 352–67. Available at

https://econpapers.repec.org/article /eeedeveco/v_3a97_3ay_3a2012 _3ai_3a2_3ap_3a352-367.htm.

- Scarpetta, Stefano, Philip Hemmings, Thierry Tressel and Jaejoon Woo. 2002. "The Role of Policy and Institutions for Productivity and Firm Dynamics. Evidence from Micro and Industry Data." OECD Economics Department Working Paper 329, OECD, Paris.
- Schneider, Friedrich. 2005. "The Informal Sector in 145 Countries." Department of Economics, University Linz, Austria.
- Scott, Andrew, Emily Darko, Alberto Lemma and Juan-Pablo Rud. 2014. "How Does Electricity Insecurity Affect Businesses in Low and Middle-Income Countries?" ODI Briefing 1, Overseas Development Institute, London.
- Tomasic, Roman. 2013. *Insolvency Law in East* Asia. Burlington: Ashgate.
- Trebilcock, Michael, and Jing Leng. 2006. "The Role of Formal Contract Law and Enforcement in Economic Development." Virginia Law Review 92 (7): 1517-80.
- Ulku, Hulya, and Silva Muzi. 2015. "Labor Market Regulations and Outcomes in Sweden: A Comparative Analysis of Recent Trends." Policy Research Working Paper 7229, World Bank, Washington, DC.
- UNCITRAL (United Nations Commission on International Trade Law). 2001. Yearbook 32. Report on UNCITRAL-INSOL-IBA Global Insolvency Colloquium. New York and Vienna: UNCITRAL.
- ——. 2004. *Legislative Guide on Insolvency Law*. New York: United Nations.
- UNECE (United Nations Economic Commission for Europe). 1996. Land Administration Guidelines with Special Reference to Countries in Transition. New York and Geneva: UNECE.
- Urciuoli, Luca. 2016. "Port Security Training and Education in Europe—A Framework and a Roadmap to Harmonization." *Maritime Policy & Management* (January) 580-96.
- Uzzaman, Almas, and Mohammed Abu Yusuf. 2011. "The Role of Customs and other Agencies in Trade Facilitation in Bangladesh: Hindrances and Ways Forward." *World Customs Journal* 5 (1): 29-42.

- Valerio, Alexandria, Brent Parton and Alicia Robb. 2014. "Entrepreneurship Education and Training Programs around the World: Dimensions for Success." Directions in Development, World Bank, Washington, DC.
- Visaria, Sujata. 2009. "Legal Reform and Loan Repayment: The Microeconomic Impact of Debt Recovery Tribunals in India." American Economic Journal: Applied Economics 1 (3): 59–81.
- Volpe Martincus, Christian, and Jerónimo Carballo. 2010. "Entering New Country and Product Markets: Does Export Promotion Help?" *Review of World Economics* 146 (3): 437-67.
- Volpe Martincus, Christian, Jerónimo Carballo and Alejandro Graziano. 2015. "Customs." Journal of International Economics 96 (1): 119–37.
- Williamson, Ian. 2000. "Best Practices for Land Administration Systems in Developing Countries." Paper presented at the International Conference on Land Policy Reform, Jakarta, Indonesia, July 25–27.
- Winters, L. Alan. 2004. "Trade Liberalisation and Economic Performance: An Overview." *The Economic Journal* (114): F4-21.
- World Bank. 2011. Principles for Effective Insolvency and Creditor/Debtor Regimes. Revised. Washington, DC: World Bank. Available at http://siteresources .worldbank.org/EXTGILD /Resources/5807554-1357753926066
- /ICRPrinciples-Jan2011[FINAL].pdf. ——. 2012. World Development Report 2013: Jobs. Washington, DC: World Bank.
- 2018. World Development Report 2019: The Changing Nature of Work.
 Washington, DC: World Bank.
- WCO (World Customs Organization). 2008. "Customs in the 21st Century: Enhancing Growth and Development through Trade Facilitation and Border Security." Annex II to Doc. SCO090E1a, p. II/8. Available at http://www.wcoomd.org/~/media/wco /public/global/pdf/topics/key-issues /customs-in-the-21st-century/annexes /annex_ii_en.pdf?la=en.
- Wren-Lewis, Liam. 2014. "Utility Regulation in Africa: How Relevant is the British

Model?" Utilities Policy 31 (C): 203-05. Available at https://ideas.repec.org/a /eee/juipol/v31y2014icp203-205.html.

WTO (World Trade Organization). 2016. "WCO Study Report on Customs Brokers." World Customs Organization, Brussels.

——. 2015. World Trade Report 2015. Geneva: WTO.

DOING BUSINESS 2019



S.

Data Notes

The indicators presented and analyzed in *Doing Business* measure business regulation, the quality and strength of legal frameworks, the protection of property rights-and their effect on businesses, especially small and medium-size domestic firms. First, the indicators document the complexity of regulation, such as the number of procedures to start a business or to register a transfer of commercial property. Second, they gauge the time and cost to achieve a regulatory goal or comply with regulation, such as the time and cost to enforce a contract, go through bankruptcy or trade across borders. Third, they measure the extent of legal protections of property, for example, the protections of minority investors against looting by company directors or the range of assets that can be used as collateral according to secured transactions laws. Fourth, a set of indicators documents the tax burden on businesses. Finally, a set of data covers different aspects of employment regulation. The 11 sets of indicators measured in Doing Business were added over time, and the sample of economies and cities expanded (table 8.1).

METHODOLOGY

The *Doing Business* data are collected in a standardized way. To start, the *Doing Business* team, together with expert advisers, designs a questionnaire. The questionnaire uses a simple business case to ensure comparability across economies and over time—with assumptions about the legal form of the business, its size, its location and the nature of its operations.

Questionnaires are administered to more than 13,800 local experts, including lawyers, business consultants, accountants, freight forwarders, government officials and other professionals routinely administering or advising on legal and regulatory requirements (table 8.2). These experts have several rounds of interaction with the *Doing Business* team, involving conference calls, written correspondence and visits by the team. For *Doing Business 2019* team members visited 28 economies to verify data and recruit respondents. The data from questionnaires are subjected to numerous rounds of verification, leading to revisions or expansions of the information collected.

The *Doing Business* methodology offers several advantages. It is transparent, using factual information about what laws and regulations say and allowing multiple interactions with local respondents to clarify potential misinterpretations of questions. Having representative samples of respondents is not an issue;

TABLE 8.1 Topics and economies covered by each <i>Doing Business</i> report																
Торіс	DB 2004	DB 2005	DB 2006	DB 2007	DB 2008	DB 2009	DB 2010	DB 2011	DB 2012	DB 2013	DB 2014	DB 2015	DB 2016	DB 2017	DB 2018	DB 2019
Getting electricity																
Dealing with construction permits																
Trading across borders																
Paying taxes																
Protecting minority investors																
Registering property																
Getting credit																
Resolving insolvency																
Enforcing contracts																
Labor market regulation																
Starting a business																
Number of economies	133	145	155	175	178	181	183	183	183	185	189	189	189	190	190	190

Note: Data for the economies added to the sample each year are back-calculated to the previous year. The exceptions are Kosovo and Montenegro, which were added to the sample after they became members of the World Bank Group. Eleven cities (though no additional economies) were added to the sample starting in *Doing Business 2015.* The data for paying taxes in *Doing Business 2019* refer to January-December 2017. The data for all other sets of indicators are for May 2018.

Doing Business is not a statistical survey, and the texts of the relevant laws and regulations are collected and answers checked for accuracy. The methodology is easily replicable, so data can be collected in a large sample of economies. Because standard assumptions are used in the data collection, comparisons and benchmarks are valid across economies. Finally, the data not only highlight the extent of specific regulatory obstacles to business but also identify their source and point to what might be reformed. *Doing Business 2019* has no major methodological change at the indicators level.

TABLE 8.2 How many experts does Doing Business consult?						
		Economies with given number of respondents (%)				
Indicator set	Respondents	1–2	3–5	5+		
Starting a business	2,364	10	23	67		
Dealing with construction permits	1,320	18	37	45		
Getting electricity	1,283	23	39	38		
Registering property	1,484	15	37	48		
Getting credit	1,817	8	27	65		
Protecting minority investors	1,428	24	32	44		
Paying taxes	1,754	9	23	68		
Trading across borders	1,616	13	36	51		
Enforcing contracts	1,624	14	36	50		
Resolving insolvency	1,364	21	32	47		
Labor market regulation	1,205	17	41	42		
Total	17,259	16	33	51		

Note: The total number of respondents includes experts contributing to multiple indicator sets.

LIMITS TO WHAT IS MEASURED

The *Doing Business* methodology has five limitations that should be considered when interpreting the data. First, for most economies the collected data refer to businesses in the largest business city (which in some economies differs from the capital) and may not be representative of regulation in other parts of the economy. (The exceptions are 11 economies which had a population of more than 100 million in 2013, where *Doing Business* now also collects data for the second largest business city.)¹ To address this limitation, subnational *Doing Business* indicators were created (box 8.1).

BOX 8.1 Comparing business regulation and learning from good practices at the local level: subnational Doing Business studies

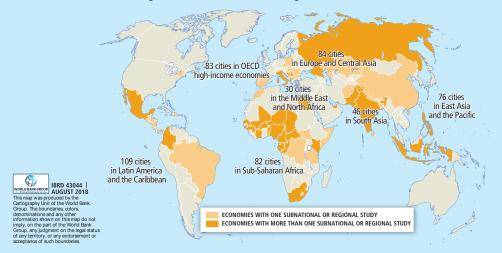
Improving the business regulatory environment by learning from international good practices can propel economies to improve. However, learning from good practices across different locations within the same economy can be an even more powerful motivator. Subnational *Doing Business* studies expand *Doing Business* indicators beyond an economy's largest business city as measured by the annual report. These studies, which are demand driven and conducted at the request of governments, capture differences in regulations or enforcement at the local level, allowing policy makers to effectively target bottlenecks and improve the business environment across their economy.

Data produced by subnational *Doing Business* studies are comparable across locations within an economy and internationally. Policy makers can benchmark their results both locally and globally and see how their overall performance in *Doing Business* would improve if the largest business city were to adopt all the good practices documented within their borders. Subnational studies can prompt discussions of regulatory reform across different levels of government, providing opportunities for local governments and agencies to learn from one another, resulting in local ownership and capacity building.

There can be substantial variations in regulation or in the implementation of national laws across locations within an economy. A subnational *Doing Business* study completed in 2017 benchmarking Colombia's 32 departments showed that entrepreneurs face different realities depending on their geographic location. For starting a business, for example, one-third of Colombia's cities performed similarly to Austria, Germany and Poland—all OECD high-income economies. However, the number of procedures required in the city of Inírida (16) is exceeded by only two of the 10 worst-ranked economies globally (namely República Bolivariana de Venezuela and Equatorial Guinea, with 20 and 16 procedures, respectively).

What is the main lesson? Cooperation between entities facilitates reform. In Colombia, this collaboration took the form of agreements between departmental and municipal governments and Chambers of Commerce to facilitate payment of registration fees and coordinate inspections—and between municipal governments and *Curadores Urbanos* (private professionals responsible for the administration of building permits) to accelerate the approval of construction permits. Studying good practices in other locations within Colombia (in this case, Manizales) can assist policy makers in replicating them locally.

Since 2005 subnational *Doing Business* studies have covered 510 locations in 75 economies. These locations represent all regions of the world and economies of varying income levels, including fragile and conflict-affected states such as Afghanistan, which completed a subnational *Doing Business* study in 2017 (see map). Eighteen economies—including the Arab Republic of Egypt, Colombia, Mexico, Nigeria, the Philippines, the Russian Federation and South Africa—have undertaken two or more rounds of subnational data collection to measure progress over time. This year subnational studies were completed in four EU member states (25 cities in Croatia, the Czech Republic, Portugal and the Slovak Republic), Nigeria (36 states and the Federal Capital Territory of Abuja) and South Africa (13 locations). Ongoing studies include those in an additional three EU member states (24 cities in Greece, Ireland and Italy), Kazakhstan (16 cities), Mozambique (10 cities) and the United Arab Emirates.



Subnational studies cover a large number of cities across all regions of the world

Source: Subnational Doing Business database.

Note: Subnational reports are available on the Doing Business website at http://www.doingbusiness.org/en/reports/subnational-reports. For any additional information, please contact the Subnational Doing Business Team at subnational@worldbank.org.

Economy characteristics

Gross national income per capita

Doing Business 2019 reports 2017 income per capita as published in the World Bank's World Development Indicators 2018. Income is calculated using the Atlas method (in current U.S. dollars). For cost indicators expressed as a percentage of income per capita, 2017 gross national income (GNI) per capita in current U.S. dollars is used as the denominator. GNI data based on the Atlas method were not available for Eritrea; Puerto Rico (territory of the United States); San Marino; Somalia; South Sudar; the Syrian Arab Republic; Taiwan, China; República Bolivariana de Venezuela; and the Republic of Yemen. In these cases, GDP or GNP per capita data and growth rates from other sources, such as the International Monetary Fund's World Economic Outlook database and the Economist Intelligence Unit, were used.

Region and income group

Doing Business uses the World Bank regional and income group classifications, available at https://datahelpdesk.worldbank.org /knowledgebase/articles/906519. Regional averages presented in figures and tables in the *Doing Business* report include economies from all income groups (low, lower middle, upper middle and high income), though high-income OECD economies are assigned the "regional" classification OECD high income.

Population

Doing Business 2019 reports midyear 2017 population statistics as published in World Development Indicators 2018.

Second, the data often focus on a specific business form-generally a limited liability company (or its legal equivalent) of a specified size-and may not be representative of the regulation on other businesses (for example, sole proprietorships). Third, transactions described in a standardized case scenario refer to a specific set of issues and may not represent the full set of issues that a business encounters. Fourth, the measures of time involve an element of judgment by the expert respondents. When sources indicate different estimates, the time indicators reported in Doing Business represent the median values of several responses given under the assumptions of the standardized case.

Finally, the methodology assumes that a business has full information on what is required and does not waste time when completing procedures. In practice, completing a procedure may take longer if the business lacks information or is unable to follow up promptly. Alternatively, the business may choose to disregard some burdensome procedures. For both reasons the time delays reported in *Doing Business 2019* would differ from the recollection of entrepreneurs reported in the World Bank Enterprise Surveys or other firm-level surveys.

DATA CHALLENGES AND REVISIONS

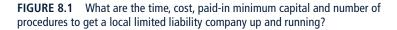
Most laws and regulations underlying the *Doing Business* data are available on the *Doing Business* website at http:// www.doingbusiness.org. All the sample questionnaires and the details underlying the indicators are also published on the website. Questions on the methodology and challenges to data can be submitted through email at rru@worldbank.org.

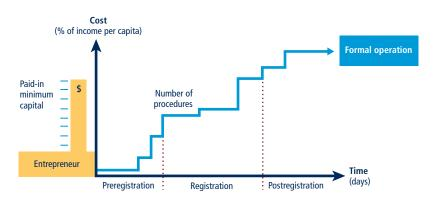
Doing Business publishes 24,120 indicators (120 indicators per economy) each year. To create these indicators, the team measures more than 117,000 data points, each of which is made available on the Doing Business website. Historical data for each indicator and economy are available on the website, beginning with the first year the indicator or economy was included in the report. To provide a comparable time series for research, the data set is back-calculated to adjust for changes in methodology and any revisions in data due to corrections. The website also makes available all original data sets used for background papers. The correction rate between *Doing Business 2018* and *Doing Business 2019* is 5.6%.²

Governments submit queries on the data and provide new information to *Doing Business*. During the *Doing Business* 2019 production cycle the team received 151 such queries from governments. In addition, the team held multiple video conferences with government representatives in 72 economies and in-person meetings with government representatives from 46 economies.

STARTING A BUSINESS

Doing Business records all procedures officially required, or commonly done in practice, for an entrepreneur to start up and formally operate an industrial or commercial business, as well as the time and cost to complete these procedures and the paid-in minimum capital requirement (figure 8.1). These procedures include the processes entrepreneurs undergo when obtaining all necessary approvals, licenses, permits and completing any required notifications, verifications or inscriptions for the





company and employees with relevant authorities. The ranking of economies on the ease of starting a business is determined by sorting their scores for starting a business. These scores are the simple average of the scores for each of the component indicators (figure 8.2).

Two types of local limited liability companies are considered under the starting a business methodology. They are identical in all aspects, except that one company is owned by five married women and the other by five married men. The score for each indicator is the average of the scores obtained for each of the component indicators for both of these standardized companies.

After a study of laws, regulations and publicly available information on business entry, a detailed list of procedures is developed, along with the time and cost to comply with each procedure under normal circumstances and the paid-in minimum capital requirement. Subsequently, local incorporation lawyers, notaries and government officials review and verify the data.

Information is also collected on the sequence in which procedures are to be completed and whether procedures may be carried out simultaneously. It is assumed that any required information is readily available and that the entrepreneur will pay no bribes. If answers by local experts differ, inquiries continue until the data are reconciled.

To make the data comparable across economies, several assumptions about the businesses and the procedures are used.

Assumptions about the business The business:

- Is a limited liability company (or its legal equivalent). If there is more than one type of limited liability company in the economy, the limited liability form most common among domestic firms is chosen. Information on the most common form is obtained from incorporation lawyers or the statistical office.
- Operates in the economy's largest business city. For 11 economies the data are also collected for the second largest business city (table 8A.1 at the end of the data notes).
- Is 100% domestically owned and has five owners, none of whom is a legal entity.
- Has start-up capital of 10 times income per capita.
- Performs general industrial or commercial activities, such as the production or sale to the public of goods or services. The business does not perform foreign trade activities and does not handle products subject

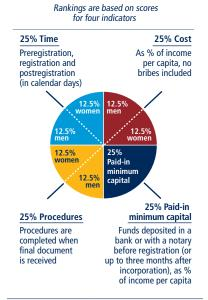
to a special tax regime, for example, liquor or tobacco. It is not using heavily polluting production processes.

- Leases the commercial plant or offices and is not a proprietor of real estate.
- The amount of the annual lease for the office space is equivalent to one income per capita.
- The size of the entire office space is approximately 929 square meters (10,000 square feet).
- Does not qualify for investment incentives or any special benefits.
- Has at least 10 and up to 50 employees one month after the commencement of operations, all of them domestic nationals.
- Has a turnover of at least 100 times income per capita.
- Has a company deed that is 10 pages long.

The owners:

- Have reached the legal age of majority and are capable of making decisions as an adult. If there is no legal age of majority, they are assumed to be 30 years old.
- Are sane, competent, in good health and have no criminal record.

FIGURE 8.2 Starting a business: getting a local limited liability company up and running



- Are married, the marriage is monogamous and registered with the authorities.
- Where the answer differs according to the legal system applicable to the woman or man in question (as may be the case in economies where there is legal plurality), the answer used will be the one that applies to the majority of the population.

Procedures

A procedure is defined as any interaction of the company founders with external parties (for example, government agencies, lawyers, auditors or notaries) or spouses (if legally required). Interactions between company founders or company officers and employees are not counted as procedures. Procedures that must be completed in the same building but in different offices or at different counters are counted as separate procedures. If founders have to visit the same office several times for different sequential procedures, each is counted separately. The founders are assumed to complete all procedures themselves, without middlemen, facilitators, accountants or lawyers, unless the use of such a third party is mandated by law or solicited by the majority of entrepreneurs. If the services of professionals are required, procedures conducted by such professionals on behalf of the company are counted as separate procedures. Each electronic procedure is counted as a separate procedure. Approvals from spouses to own a business or leave the home are considered procedures if required by law or if by failing to obtain such approval the spouse will suffer consequences under the law, such as the loss of right to financial maintenance. Obtaining permissions only required by one gender for company registration and operation, or getting additional documents only required by one gender for a national identification card are considered additional procedures. In that case, only procedures required for one spouse but not the other are counted. Both pre- and postincorporation procedures

that are officially required or commonly done in practice for an entrepreneur to formally operate a business are recorded (table 8.3).

Procedures required for official correspondence or transactions with public agencies are also included. For example, if a company seal or stamp is required on official documents, such as tax declarations, obtaining the seal or stamp is counted. Similarly, if a company must open a bank account in order to complete any subsequent procedure—such as registering for value added tax or showing proof of minimum capital deposit—this transaction is included as a procedure. Shortcuts are counted only if they fulfill four criteria: they are legal, they are available to the general public, they are used by the majority of companies, and avoiding them causes delays.

Only procedures required for all businesses are included. Industry-specific procedures are excluded. For example, procedures to comply with environmental regulations are included only when they apply to all businesses conducting general commercial or industrial activities. Procedures that the company undergoes to connect to electricity, water, gas and waste disposal services are not included in the starting a business indicators.

Time

Time is recorded in calendar days. The measure captures the median duration that incorporation lawyers or notaries indicate is necessary in practice to complete a procedure with minimum follow-up with government agencies and no unofficial payments. It is assumed that the minimum time required for each procedure is one day, except for procedures that can be fully completed online, for which the minimum time required is recorded as half a day. Although procedures may take place simultaneously, they cannot start on the same day (that is, simultaneous procedures start on consecutive days). A registration

TABLE 8.3 What do the starting a business indicators measure?

Procedures to legally start and formally operate a company (number)

Preregistration (for example, name verification or reservation, notarization)

Registration in the economy's largest business city^a

Postregistration (for example, social security registration, company seal)

Obtaining approval from spouse to start a business or to leave the home to register the company

Obtaining any gender specific document for company registration and operation or national identification card

Time required to complete each procedure (calendar days)

Does not include time spent gathering information

Each procedure starts on a separate day (two procedures cannot start on the same day) though procedures that can be fully completed online are an exception to this rule

Registration process considered completed once final incorporation document is received or company can officially start operating

No prior contact with officials takes place

Cost required to complete each procedure (% of income per capita)

Official costs only, no bribes

No professional fees unless services required by law or commonly used in practice

Paid-in minimum capital (% of income per capita)

Funds deposited in a bank or with a third party (for example a notary) before registration or up to three months after incorporation

a. For 11 economies the data are also collected for the second largest business city.

is considered process completed once the company has received the final incorporation document or can officially commence business operations. If a procedure can be accelerated legally for an additional cost, the fastest procedure is chosen if that option is more beneficial to the economy's score. When obtaining a spouse's approval, it is assumed that permission is granted at no additional cost unless the permission needs to be notarized. It is assumed that the entrepreneur does not waste time and commits to completing each remaining procedure without delay. The time that the entrepreneur spends on

gathering information is not measured. It is assumed that the entrepreneur is aware of all entry requirements and their sequence from the beginning but has had no prior contact with any of the officials involved.

Cost

Cost is recorded as a percentage of the economy's income per capita. It includes all official fees and fees for legal or professional services if such services are required by law or commonly used in practice. Fees for purchasing and legalizing company books are included if these transactions are required by law. Although value added tax registration can be counted as a separate procedure, value added tax is not part of the incorporation cost. The company law, the commercial code and specific regulations and fee schedules are used as sources for calculating costs. In the absence of fee schedules, a government officer's estimate is taken as an official source. In the absence of a government officer's estimate, estimates by incorporation experts are used. If several incorporation experts provide different estimates, the median reported value is applied. In all cases the cost excludes bribes.

Paid-in minimum capital

The paid-in minimum capital requirement reflects the amount that the entrepreneur needs to deposit in a bank or with a third party (for example, a notary) before registration or up to three months after incorporation. It is recorded as a percentage of the economy's income per capita. The amount is typically specified in the commercial code or the company law. The legal provision needs to be adopted, enforced and fully implemented. Any legal limitation of the company's operations or decisions related to the payment of the minimum capital requirement is recorded. In case the legal minimum capital is provided per share, it is multiplied by the number of shareholders owning the company. Many economies require minimum capital but allow businesses to pay only a part of it before registration, with the rest to be paid after the first year of operation. In El Salvador in May 2018, for example, the minimum capital requirement was \$2,000, of which 5% needed to be paid before registration. Therefore, the paid-in minimum capital recorded for El Salvador is \$100, or 2.7% of income per capita.

REFORMS

The starting a business indicator set tracks changes related to the ease of incorporating and operating a limited liability company every year. Depending on the impact on the data, certain changes are classified as reforms and listed in the summaries of *Doing Business* reforms in 2017/18 section of the report in order to acknowledge the implementation of significant changes. Reforms are divided into two types: those that make it easier to do business and those changes that make it more difficult to do business. The starting a business indicator set uses one criterion to recognize a reform.

The aggregate gap on the overall score of the indicator set is used to assess the impact of data changes. Any data update that leads to a change of 2% or more on the relative score gap is classified as a reform, except when the change is the result of automatic official fee indexation to a price or wage index (for more details. see the chapter on the ease of doing business score and ease of doing business ranking). For example, if the implementation of a new one-stop shop for company registration reduces time and procedures in a way that the overall gap decreases by 2% or more, the change is classified as a reform. Minor fee updates or other small changes in the indicators that have an aggregate impact of less than 2% on the gap are not classified as a reform, but the data is updated accordingly.

The data details on starting a business can be found for each economy at ://www .doingbusiness.org. This methodology was developed by Djankov and others (2002) and is adopted here with minor changes.

DEALING WITH CONSTRUCTION PERMITS

Doing Business records all procedures required for a business in the construction industry to build a warehouse, along with the time and cost to complete each procedure. In addition, Doing Business measures the building quality control index, evaluating the quality of building regulations, the strength of quality control and safety mechanisms, liability and insurance regimes, and professional certification requirements. Information is collected through a questionnaire administered to experts in construction licensing, including architects, civil engineers, construction lawyers, construction firms, utility service providers, and public officials who deal with building regulations, including approvals, permit issuance and inspections.

The ranking of economies on the ease of dealing with construction permits is determined by sorting their scores for dealing with construction permits. These scores are the simple average of the scores for each of the component indicators (figure 8.3).

FIGURE 8.3 Dealing with construction permits: efficiency and quality of building regulation



EFFICIENCY OF CONSTRUCTION PERMITTING

Doing Business divides the process of building a warehouse into distinct procedures in the questionnaire and solicits data for calculating the time and cost to complete each procedure (figure 8.4). These procedures include, but are not limited to:

- Obtaining all plans and surveys required by the architect and the engineer to start the design of the building plans (for example, topographical surveys, location maps or soil tests).
- Obtaining and submitting all relevant project-specific documents (for example, building plans, site maps and certificates of urbanism) to the authorities.
- Hiring external third-party supervisors, consultants, engineers or inspectors (if necessary).
- Obtaining all necessary clearances, licenses, permits and certificates.
- Submitting all required notifications for the start and end of construction and for inspections.
- Requesting and receiving all necessary inspections (unless completed by a hired private, third-party inspector).

Doing Business also records procedures for obtaining connections for water and sewerage. Procedures necessary to register the warehouse so that it can be used as collateral or transferred to another entity are also counted.

To make the data comparable across economies, several assumptions about the construction company, the warehouse project and the utility connections are used.

Assumptions about the construction company

The construction company (BuildCo):

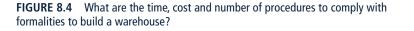
- Is a limited liability company (or its legal equivalent).
- Operates in the economy's largest business city. For 11 economies the data are also collected for the second largest business city (table 8A.1).
- Is 100% domestically and privately owned.
- Has five owners, none of whom is a legal entity.
- Is fully licensed and insured to carry out construction projects, such as building warehouses.
- Has 60 builders and other employees, all of them nationals with the technical expertise and professional experience necessary to obtain construction permits and approvals.
- Has a licensed architect and a licensed engineer, both registered with the local association of architects or engineers, where applicable.

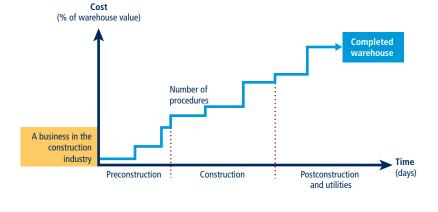
BuildCo is not assumed to have any other employees who are technical or licensed specialists, such as geological or topographical experts.

- Has paid all taxes and taken out all necessary insurance applicable to its general business activity (for example, accidental insurance for construction workers and third-person liability).
- Owns the land on which the warehouse will be built and will sell the warehouse upon its completion.

Assumptions about the warehouse

- The warehouse:
- Will be used for general storage activities, such as storage of books or stationery. The warehouse will not be used for any goods requiring special conditions, such as food, chemicals, or pharmaceuticals.
- Will have two stories, both above ground, with a total constructed area of approximately 1,300.6 square meters (14,000 square feet). Each floor will be 3 meters (9 feet, 10 inches) high.
- Will have road access and be located in the periurban area of the economy's largest business city (that is, on the fringes of the city but still within its official limits). For 11 economies the data are also collected for the second largest business city.
- Will not be located in a special economic or industrial zone.
- Will be located on a land plot of approximately 929 square meters (10,000 square feet) that is 100% owned by BuildCo and is accurately registered in the cadastre and land registry where freehold titles exist. However, when the land is owned by the government and leased by BuildCo, it is assumed that BuildCo will register the land in the cadastre or land registry or both, whichever is applicable, at the completion of the warehouse.
- Is valued at 50 times income per capita.
- Will be a new construction (with no previous construction on the land),





with no trees, natural water sources, natural reserves, or historical monuments of any kind on the plot.

- Will have complete architectural and technical plans prepared by a licensed architect and a licensed engineer. If preparation of the plans requires such steps as obtaining further documentation or getting prior approvals from external agencies, these are counted as separate procedures.
- Will include all technical equipment required to be fully operational.
- Will take 30 weeks to construct (excluding all delays due to administrative and regulatory requirements).

Assumptions about the utility connections

The water and sewerage connections:

- Will be 150 meters (492 feet) from the existing water source and sewer tap. If there is no water delivery infrastructure in the economy, a borehole will be dug. If there is no sewerage infrastructure, a septic tank in the smallest size available will be installed or built.
- Will not require water for fire protection reasons; a fire extinguishing system (dry system) will be used instead. If a wet fire protection system is required by law, it is assumed that the water demand specified below also covers the water needed for fire protection.
- Will have an average water use of 662 liters (175 gallons) a day and an average wastewater flow of 568 liters (150 gallons) a day. Will have a peak water use of 1,325 liters (350 gallons) a day and a peak wastewater flow of 1,136 liters (300 gallons) a day.
- Will have a constant level of water demand and wastewater flow throughout the year.
- Connection pipes will be 1 inch in diameter for water and 4 inches in diameter for sewerage.

Procedures

A procedure is any interaction of the building company's employees,

managers, or any party acting on behalf of the company with external parties, including government agencies, notaries, the land registry, the cadastre, utility companies, public inspectors, and the hiring of external private inspectors and technical experts where needed. Interactions between company employees, such as development of the warehouse plans and inspections by the in-house engineer, are not counted as procedures. However, interactions with external parties that are required for the architect to prepare the plans and drawings (such as obtaining topographic or geological surveys), or to have such documents approved or stamped by external parties, are counted as procedures. Procedures that the company undergoes to connect the warehouse to water and sewerage are included. All procedures that are legally required and done in practice by the majority of companies to build a warehouse are recorded, even if they may be avoided in exceptional cases. For example, obtaining technical conditions for electricity or a clearance of the electrical plans are counted as separate procedures if they are required for obtaining a building permit (table 8.4).

Time

Time is recorded in calendar days. The measure captures the median duration that local experts indicate is necessary to complete a procedure in practice. It is assumed that the minimum time required for each procedure is one day, except for procedures that can be fully completed online, for which the time required is recorded as half a day. Although procedures may take place simultaneously, they cannot start on the same day (that is, simultaneous procedures start on consecutive days), again with the exception of procedures that can be fully completed online. If a procedure can be accelerated legally for an additional cost, the fastest procedure is chosen if that option is more beneficial to the economy's score. It is assumed that BuildCo does not waste time and

TABLE 8.4 What do the indicators on the efficiency of construction permitting measure?

Procedures to legally build a warehouse (number)

Submitting all relevant documents and obtaining all necessary clearances, licenses, permits and certificates

Submitting all required notifications and receiving all necessary inspections

Obtaining utility connections for water and sewerage

Registering the warehouse after its completion (if required for use as collateral or for transfer of the warehouse)

Time required to complete each procedure (calendar days)

Does not include time spent gathering information

Each procedure starts on a separate day though procedures that can be fully completed online are an exception to this rule

Procedure is considered completed once final document is received

No prior contact with officials

Cost required to complete each procedure (% of warehouse value)

Official costs only, no bribes

commits to completing each remaining procedure without delay. The time that BuildCo spends on gathering information is not taken into account. It is assumed that BuildCo follows all building requirements and their sequence as required.

Cost

Cost is recorded as a percentage of the warehouse value (assumed to be 50 times income per capita). Only official costs are recorded. All fees associated with completing the procedures to legally build a warehouse are recorded, including those associated with obtaining land use approvals and preconstruction design clearances; receiving inspections before, during, and after construction; obtaining utility connections; and registering the warehouse at the property registry. Nonrecurring taxes required for the completion of the warehouse project are also recorded. Sales taxes (such as value added tax) or capital gains taxes are not recorded. Nor are deposits that must be paid up front and are later refunded. The building code, information from local experts, specific regulations and fee schedules are used as sources for costs. If several local partners provide different estimates, the median reported value is used.

BUILDING QUALITY CONTROL

The building quality control index is based on six indices—the quality of building regulations, quality control before, during and after construction, liability and insurance regimes, and professional certifications indices (table 8.5). The indicator is based on the same case study assumptions as the measures of efficiency.

Quality of building regulations index

The quality of building regulations index has two components:

- Whether building regulations are easily accessible. A score of 1 is assigned if building regulations (including the building code) or regulations dealing with construction permits are available on a website that is updated as new regulations are passed; 0.5 if the building regulations are available free of charge (or for a nominal fee) at the relevant permit-issuing authority; 0 if the building regulations must be purchased or if they are not made easily accessible anywhere.
- Whether the requirements for obtaining a building permit are clearly specified. A score of 1 is assigned if the building regulations (including the building code) or any accessible website, brochure, or pamphlet clearly specifies the list of required documents to submit, the fees to be paid, and all required preapprovals of the drawings (example: electrical, water and sewerage, environmental) or plans by the relevant agencies; 0 if none of these sources specify any of these requirements or if these sources specify fewer than the three requirements mentioned above.

The index ranges from 0 to 2, with higher values indicating clearer and more transparent building regulations. In New Zealand, for example, all relevant legislation can be found on an official government website (a score of 1). The legislation specifies the list of required documents to submit, the fees to be paid, and all required preapprovals of the drawings or plans by the relevant agencies (a score of 1). Adding these numbers gives New Zealand a score of 2 on the quality of building regulations index.

Quality control before construction index

The quality control before construction index has one component:

 Whether by law, a licensed architect or licensed engineer is part of the committee or team that reviews and approves building permit applications and whether that person has the authority to refuse an application if the plans are not in conformity with regulations. A score of 1 is assigned if the national association of architects or engineers (or its equivalent) must review the building plans, if an independent firm or expert who is a licensed architect or engineer must review the plans, if the architect or engineer who prepared the plans must submit an attestation to the permit-issuing authority stating that the plans are in compliance with the building regulations or if a licensed architect or engineer is part of the committee or team that approves the plans at the relevant permit-issuing authority; 0 if no licensed architect or engineer is involved in the review of the plans to ensure their compliance with building regulations.

The index ranges from 0 to 1, with higher values indicating better quality control in the review of the building plans. In Rwanda, for example, the city hall in Kigali must review the building permit application, including the plans and drawings, and both a licensed architect and a licensed engineer are part

TABLE 8.5What do the indicators onbuilding quality control measure?

Quality of building regulations index (0–2)

Accessibility of building regulations (0–1)

Clarity of requirements for obtaining a building permit (0-1)

Quality control before construction index (0–1)

Whether licensed or technical experts approve building plans (0-1)

Quality control during construction index (0–3)

Types of inspections legally mandated during construction (0-2)

Implementation of legally mandated inspections in practice (0-1)

Quality control after construction index (0-3)

Final inspection legally mandated after construction (0–2)

Implementation of legally mandated final inspection in practice (0-1)

Liability and insurance regimes index (0-2)

Parties held legally liable for structural flaws after building occupancy (0-1)

Parties legally mandated to obtain insurance to cover structural flaws after building occupancy or insurance is commonly obtained in practice (0–1)

Professional certifications index (0-4)

Qualification requirements for individual who approves building plans (0-2)

Qualification requirements for individual who supervises construction or conducts inspections (0-2)

Building quality control index (0-15)

Sum of the quality of building regulations, quality control before construction, quality control during construction, quality control after construction, liability and insurance regimes, and professional certifications indices

of the team that reviews the plans and drawings. Rwanda therefore receives a score of 1 on the quality control before construction index.

Quality control during construction index

The quality control during construction index has two components:

 Whether inspections are mandated by law during the construction process. A score of 2 is assigned if (i) a government agency is legally mandated to conduct technical inspections at different stages during the construction or an in-house engineer (that is, an employee of the building company), an external supervising engineer or firm is legally mandated to conduct technical inspections at different stages during the construction of the building and is required to submit a detailed inspections report at the completion of the construction; and (ii) it is legally mandated to conduct risk-based inspections. A score of 1 is assigned if a government agency is legally mandated to conduct only technical inspections at different stages during the construction or if an in-house engineer (that is, an employee of the building company), an external supervising engineer or an external inspections firm is legally mandated to conduct technical inspections at different stages during the construction of the building and is required to submit a detailed inspections report at the completion of the construction. A score of 0 is assigned if a government agency is legally mandated to conduct unscheduled inspections, or if no technical inspections are mandated by law.

Whether inspections during construction are implemented in practice. A score of 1 is assigned if the legally mandated inspections during construction always occur in practice; 0 if the legally mandated inspections do not occur in practice, if the inspections occur most of the time but not always or if inspections are not mandated by law regardless of whether they commonly occur in practice.

The index ranges from 0 to 3, with higher values indicating better quality control during the construction process. In Antigua and Barbuda, for example, the Development Control Authority is legally mandated to conduct phased inspections under the Physical Planning Act of 2003 (a score of 1). However, the Development Control Authority rarely conducts these inspections in practice (a score of 0). Adding these numbers gives Antigua and Barbuda a score of 1 on the quality control during construction index.

Quality control after construction index

The quality control after construction index has two components:

- Whether a final inspection is mandated by law in order to verify that the building was built in compliance with the approved plans and existing building regulations. A score of 2 is assigned if an in-house supervising engineer (that is, an employee of the building company), an external supervising engineer or an external inspections firm is legally mandated to verify that the building has been built in accordance with the approved plans and existing building regulations, or if a government agency is legally mandated to conduct a final inspection upon completion of the building; 0 if no final inspection is mandated by law after construction and no third party is required to verify that the building has been built in accordance with the approved plans and existing building regulations.
- Whether the final inspection is implemented in practice. A score of 1 is assigned if the legally mandated final inspection after construction always occurs in practice or if a supervising engineer or firm attests that the building has been built in accordance with the approved plans and existing building regulations; 0 if the legally mandated final inspection does not occur in practice, if the legally mandated final inspection occurs most of the time but not always, or if a final inspection is not mandated by law regardless of whether or not it commonly occurs in practice.

The index ranges from 0 to 3, with higher values indicating better quality control after the construction process. In Haiti, for example, the Municipality of Port-au-Prince is legally mandated to conduct a final inspection under the National Building Code of 2012 (a score of 2). However, the final inspection does not occur in practice (a score of 0). Adding these numbers gives Haiti a score of 2 on the quality control after construction index.

Liability and insurance regimes index

The liability and insurance regimes index has two components:

- Whether any parties involved in the construction process are held legally liable for latent defects such as structural flaws or problems in the building once it is in use. A score of 1 is assigned if at least two of the following parties are held legally liable for structural flaws or problems in the building once it is in use: the architect or engineer who designed the plans for the building, the professional or agency that conducted technical inspections, or the construction company; 0.5 if only one of the parties is held legally liable for structural flaws or problems in the building once it is in use; 0 if no party is held legally liable for structural flaws or problems in the building once it is in use, if the project owner or investor is the only party held liable, if liability is determined in court, or if liability is stipulated in a contract.
- Whether any parties involved in the construction process is legally required to obtain a latent defect liability—or decennial (10 years) liability-insurance policy to cover possible structural flaws or problems in the building once it is in use. A score of 1 is assigned if the architect or engineer who designed the plans for the building, the professional or agency that conducted the technical inspections, the construction company, or the project owner or investor is required by law to obtain either a decennial liability insurance policy or a latent defect liability insurance to cover possible structural flaws or problems in the building once it is in use or if a decennial liability insurance policy or a latent defect liability insurance is commonly obtained in practice by the majority of any of these parties even if not required by

law. A score of 0 is assigned if no party is required by law to obtain either a decennial liability insurance or a latent defect liability insurance, and such insurance is not commonly obtained in practice by any party, if the requirement to obtain an insurance policy is stipulated in a contract, if any party must obtain a professional insurance or an all risk insurance to cover the safety of workers or any other defects during construction but not a decennial liability insurance or a latent defect liability insurance that would cover defects after the building is in use, or if any party is required to pay for any damages caused on their own without having to obtain an insurance policy.

The index ranges from 0 to 2, with higher values indicating more stringent latent defect liability and insurance regimes. In Madagascar, for example, under article 1792 of the Civil Code both the architect who designed the plans and the construction company are legally held liable for latent defects for a period of 10 years after the completion of the building (a score of 1). However, there is no legal requirement for any party to obtain a decennial liability insurance policy to cover structural defects, nor do most parties obtain such insurance in practice (a score of 0). Adding these numbers gives Madagascar a score of 1 on the liability and insurance regimes index.

Professional certifications index

The professional certifications index has two components:

The qualification requirements of the professional responsible for verifying that the architectural plans or drawings are in compliance with the building regulations. A score of 2 is assigned if national or state regulations mandate that the professional must have a minimum number of years of practical experience, must have a university degree (a minimum of a bachelor's) in architecture or engineering, and must also either be a registered member of the national order (association) of architects or engineers or pass a qualification exam. A score of 1 is assigned if national or state regulations mandate that the professional must have a university degree (a minimum of a bachelor's) in architecture or engineering and must also either have a minimum number of years of practical experience or be a registered member of the national order (association) of architects or engineers or pass a qualification exam. A score of 0 is assigned if national or state regulations mandate that the professional must meet only one of the above requirements, if they mandate that the professional must meet two of the requirements but neither of the two is to have a university degree, or if no national or state regulation determines the professional's qualification requirements.

The qualification requirements of the professional who conducts the technical inspections during construction. A score of 2 is assigned if national or state regulations mandate that the professional must have a minimum number of years of practical experience, must have a university degree (a minimum of a bachelor's) in engineering, and must also either be a registered member of the national order of engineers or pass a qualification exam. A score of 1 is assigned if national or state regulations mandate that the professional must have a university degree (a minimum of a bachelor's) in engineering and must also either have a minimum number of years of practical experience or be a registered member of the national order (association) of engineers or pass a qualification exam. A score of 0 is assigned if national or state regulations mandate that the professional must meet only one of the requirements, if they mandate that the professional must meet two of the requirements but neither of the two is to have a university degree, or if no national or state regulation determines the professional's qualification requirements.

The index ranges from 0 to 4, with higher values indicating stricter professional certification requirements. In Albania, for example, the professional conducting technical inspections during construction must have a minimum number of years of experience, a relevant university degree and must be a registered architect or engineer (a score of 2). However, the professional responsible for verifying that the architectural plans or drawings are in compliance with building regulations must only have a minimum number of years of experience and a university degree in architecture or engineering (a score of 1). Adding these numbers gives Albania a score of 3 on the professional certifications index.

Building quality control index

The building quality control index is the sum of the scores on the quality of building regulations, quality control before construction, quality control after construction, liability and insurance regimes, and professional certifications indices. The index ranges from 0 to 15, with higher values indicating better quality control and safety mechanisms in the construction regulatory system.

If an economy issued no building permits between June 2017 and May 2018 or if the applicable building legislation in the economy is not being implemented, the economy receives a "no practice" mark on the procedures, time, and cost indicators. In addition, a "no practice" economy receives a score of 0 on the building quality control index even if its legal framework includes provisions related to building quality control and safety mechanisms.

REFORMS

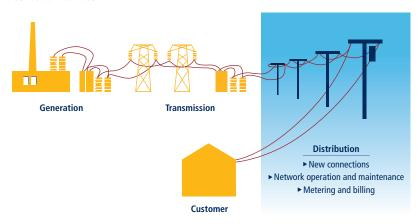
The dealing with construction permits indicator set tracks changes related to the efficiency and quality of construction permitting systems every year. Depending on their impact on the data, certain changes are classified as reforms and listed in the summaries of *Doing Business* reforms in 2017/18 section of the report in order to acknowledge the implementation of significant changes. Reforms are divided into two types: those that make it easier to do business and those changes that make it more difficult to do business. The dealing with construction permits indicator set uses only one criterion to recognize a reform.

The aggregate gap on the overall score of the indicator set is used to assess the impact of data changes. Any data update that leads to a change of 2% or more on the score gap is classified as a reform, except when the change is the result of automatic official fee indexation to a price or wage index (for more details, see the chapter on the ease of doing business score and ease of doing business ranking). For example, if the implementation of a new electronic permitting system reduces time in a way that the overall gap decreases by 2% or more, such a change is classified as a reform. Minor fee updates or other smaller changes in the indicators that have an aggregate impact of less than 2% on the gap are not classified as a reform, but their impact is still reflected on the most updated data for this indicator set.

The data details on dealing with construction permits can be found for each economy at http://www.doingbusiness.org.

GETTING ELECTRICITY

Doing Business records all procedures required for a business to obtain a permanent electricity connection and supply for a standardized warehouse (figure 8.5). These procedures include applications and contracts with electricity utilities, all necessary inspections and clearances from the distribution utility as well as other agencies, and the external and final connection works. The questionnaire divides the process

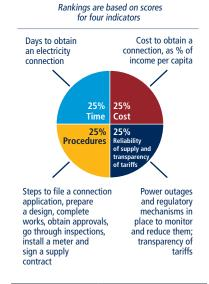


of getting an electricity connection into distinct procedures and solicits data for calculating the time and cost to complete each procedure.

In addition, Doing Business measures the reliability of supply and transparency of tariffs index (included in the aggregate doing business score and ranking on the ease of doing business) and the price of electricity (omitted from these aggregate measures). The reliability of supply and transparency of tariffs index encompasses quantitative data on the duration and frequency of power outages as well as qualitative information on the mechanisms put in place by the utility for monitoring power outages and restoring power supply, the reporting relationship between the utility and the regulator for power outages, the transparency and accessibility of tariffs and, lastly, whether the utility faces a financial deterrent aimed at limiting outages (such as a requirement to compensate customers or pay fines when outages exceed a certain cap).

The ranking of economies on the ease of getting electricity is determined by sorting their scores for getting electricity. These scores are the simple average of the scores for all the component indicators except the price of electricity (figure 8.6). Data on the reliability of supply are collected from the electricity distribution utilities or regulators, depending upon the specific technical nature of the data. The rest of the information, including data on transparency of tariffs and procedures for obtaining electricity connection, are collected from all market players—the electricity distribution utility, electricity regulatory agencies and independent professionals such as electrical engineers, electrical contractors

FIGURE 8.6 Getting electricity: efficiency, reliability and transparency



Note: The price of electricity is measured but does not count for the rankings.



and construction companies. The distribution utility consulted is the one serving the area (or areas) where warehouses are most commonly located. If there is a choice of distribution utilities, the one serving the largest number of customers is selected.

To make the data comparable across economies, several assumptions about the warehouse, the electricity connection and the monthly consumption are used.

Assumptions about the warehouse

The warehouse:

- Is owned by a local entrepreneur.
- Is located in the economy's largest business city. For 11 economies the data are also collected for the second largest business city (table 8A.1).
- Is located in an area where similar warehouses are typically located. In this area a new electricity connection is not eligible for a special investment promotion regime (offering special subsidization or faster service, for example).
- Is located in an area with no physical constraints. For example, the property is not near a railway.
- Is a new construction and is being connected to electricity for the first time.
- Has two stories, both above ground, with a total surface area of approximately 1,300.6 square meters (14,000 square feet). The plot of land on which it is built is 929 square meters (10,000 square feet).
- Is used for storage of goods.

Assumptions about the electricity connection

The electricity connection:

- Is a permanent one.
- Is a three-phase, four-wire Y connection with a subscribed capacity of 140-kilo-volt-ampere (kVA) with a power factor of 1, when 1 kVA = 1 kilowatt (kW).
- Has a length of 150 meters. The connection is to either the low- or

medium-voltage distribution network and is either overhead or underground, whichever is more common in the area where the warehouse is located.

- Requires works that involve the crossing of a 10-meter wide road (by excavation, overhead lines) but are all carried out on public land. There is no crossing of other owners' private property because the warehouse has access to a road.
- Includes only negligible length in the customer's private domain.
- Does not require work to install the internal wiring of the warehouse. This has already been completed up to and including the customer's service panel or switchboard and the meter base. However, internal wiring inspections and certifications that are prerequisites to obtain a new connection are counted as procedures.

Assumptions about the monthly consumption for January

- It is assumed that the warehouse operates 30 days a month from 9:00 a.m. to 5:00 p.m. (8 hours a day), with equipment utilized at 80% of capacity on average and that there are no electricity cuts (assumed for simplicity reasons).
- The monthly energy consumption is 26,880 kilowatt-hours (kWh); hourly consumption is 112 kWh.
- If multiple electricity suppliers exist, the warehouse is served by the cheapest supplier.
- Tariffs effective in January of the current year are used for calculation of the price of electricity for the warehouse. Although January has 31 days, for calculation purposes only 30 days are used.

Procedures

A procedure is defined as any interaction of the company's employees or its main electrician or electrical engineer (that is, the one who may have done the internal wiring) with external parties, such as the electricity distribution utility, electricity supply utilities, government agencies, electrical contractors and electrical firms. Interactions between company employees and steps related to the internal electrical wiring, such as the design and execution of the internal electrical installation plans, are not counted as procedures. However, internal wiring inspections and certifications that are prerequisites to obtain a new connection are counted as procedures. Procedures that must be completed with the same utility but with different departments are counted as separate procedures (table 8.6).

The company's employees are assumed to complete all procedures themselves unless the use of a third party is mandated (for example, if an electrician registered with the utility is the only party allowed to submit an application). If the company can, but is not required to request the services of professionals (such as a private firm), procedures will be counted for each interaction commonly done in practice.

A procedure is always counted for the external works—whether it is carried out by the utility or a private contractor. However, the external work procedure and the meter installation can be counted as one unique procedure provided two specific conditions are met: (i) both the external works and meter installation are carried out by the same company or agency, and (ii) there is no additional interaction for the customer between the external works and the meter installation (such as, for example, a supply contract that needs to be signed or a security deposit that needs to be paid).

If an internal wiring inspection—or a related certification on the installation—is needed to obtain a new connection, then it is counted as a procedure. However, if an internal inspection and the meter installation occur (i) at the same time, and (ii) without additional follow up or through a separate request, then these are counted as one procedure.

TABLE 8.6 What do the getting electricity indicators measure?

Procedures to obtain an electricity connection (number)

Submitting all relevant documents and obtaining all necessary clearances and permits

Completing all required notifications and receiving all necessary inspections

Obtaining external installation works and possibly purchasing material for these works

Concluding any necessary supply contract and obtaining final supply

Time required to complete each procedure (calendar days)

Is at least one calendar day

Each procedure starts on a separate day

Does not include time spent gathering information

Reflects the time spent in practice, with little follow-up and no prior contact with officials

Cost required to complete each procedure (% of income per capita)

Official costs only, no bribes

Value added tax excluded

Reliability of supply and transparency of tariffs index (0–8)

Duration and frequency of power outages (0-3)

Tools to monitor power outages (0–1)

Tools to restore power supply (0-1)

Regulatory monitoring of utilities' performance (0–1)

Financial deterrents aimed at limiting outages (0-1)

Transparency and accessibility of tariffs (0-1)

Price of electricity (cents per kilowatt-hour)

Price based on monthly bill for commercial warehouse in case study

Note: While Doing Business measures the price of electricity, it does not include these data when calculating the score for getting electricity or the ranking on the ease of getting electricity.

Time

Time is recorded in calendar days. The measure captures the median duration that the electricity utility and experts indicate is necessary in practice, rather than required by law, to complete a procedure with minimum follow-up and no extra payments. It is assumed that the minimum time required for each procedure is one day. Although procedures may take place simultaneously, they cannot start on the same day (that is, simultaneous procedures start on consecutive days). It is assumed that the company does not waste time and commits to completing each remaining procedure without delay. The time that the company spends on gathering information is not taken into account. It is assumed that the company is aware of all electricity connection requirements and their sequence from the beginning.

Cost

Cost is recorded as a percentage of the economy's income per capita and is exclusive of value added tax. All the fees and costs associated with completing the procedures to connect a warehouse to electricity are recorded, including those related to obtaining clearances from government agencies, applying for the connection, receiving inspections of both the site and the internal wiring, purchasing material, getting the actual connection works and paying a security deposit. Information from local experts and specific regulations and fee schedules are used as sources. If several local partners provide different estimates, the median reported value is used. In all cases the cost excludes bribes.

Security deposit

Utilities may require security deposits as a guarantee against the possible failure of customers to pay their consumption bills. For this reason, the security deposit for a new customer is most often calculated as a function of the customer's estimated consumption.

Doing Business does not record the full amount of the security deposit. If the deposit is based on the customer's actual consumption, this basis is the one assumed in the case study. Rather than the full amount of the security deposit, Doing Business records the present value of the losses in interest earnings experienced by the customer because the utility holds the security deposit over a prolonged period, in most cases until the end of the contract (assumed to be after five years). In cases where the security deposit is used to cover the first monthly consumption bills, it is not recorded. To calculate the present value of the lost interest earnings, the end-2017 lending rates from the International Monetary Fund's International Financial Statistics are used. In cases where the security deposit is returned with interest, the difference between the lending rate and the interest paid by the utility is used to calculate the present value.

In some economies, the security deposit can be put up in the form of a bond: the company can obtain from a bank or an insurance company a guarantee issued on the assets it holds with that financial institution. In contrast to the scenario in which the customer pays the deposit in cash to the utility, in this case the company does not lose ownership control over the full amount and can continue using it. In return, the company will pay the bank a commission for obtaining the bond. The commission charged may vary depending on the credit standing of the company. The best possible credit standing and thus the lowest possible commission are assumed. Where a bond can be put up, the value recorded for the deposit is the annual commission times the five years assumed to be the length of the contract. If both options exist, the cheaper alternative is recorded.

In Hong Kong SAR, China, a customer requesting a 140-kVA electricity connection in 2018 would have had to put up a security deposit of 64,721 Hong Kong dollars (approximately \$8,250) in cash or check, and the deposit would have been returned only at the end of the contract. The customer could instead have invested this money at the prevailing lending rate of 5.0%. Over the five years of the contract, this would imply a present value of lost interest earnings of 14,008 Hong Kong dollars (\$1,780). In contrast, if the customer chose to settle the deposit with a bank guarantee at an annual rate of 1.5%, the amount lost over the five years would be just 4,854 Hong Kong dollars (\$620).

Reliability of supply and transparency of tariffs index

Doing Business uses the system average interruption duration index (SAIDI) and the system average interruption frequency index (SAIFI) to measure the duration and frequency of power outages in the largest business city of each economy (for 11 economies the data are also collected for the second largest business city; table 8A.1). SAIDI is the average total duration of outages over the course of a year for each customer served, while SAIFI is the average number of service interruptions experienced by a customer in a year. Annual data (covering the calendar year) are collected from distribution utility companies and national regulators on SAIDI and SAIFI. Both SAIDI and SAIFI estimates should include planned and unplanned outages, as well as load shedding.

An economy is eligible to obtain a score on the reliability of supply and transparency of tariffs index if it satisfies two conditions. First, the utility must collect data on all types of outages (measuring the average total duration of outages per customer and the average number of outages per customer). Second, the SAIDI value must be below a threshold of 100 hours and the SAIFI value must be under 100 outages.

An economy is not eligible to obtain a score if outages are too frequent or long-lasting for the electricity supply to be considered reliable—that is, if the SAIDI or the SAIFI values exceed the determined thresholds. An economy is also not eligible to obtain a score on the index if data on power outages are not collected or collected partially (for example, planned outages or load shedding are not included in the calculation of the SAIDI and SAIFI indices), and if the minimum outage time considered for calculation of the SAIDI and SAIFI indices is over 5 minutes.

For all economies that meet the criteria as determined by *Doing Business*, a score

on the reliability of supply and transparency of tariffs index is calculated on the basis of the following six components:

- What the SAIDI and SAIFI values are. If SAIDI and SAIFI are 12 (equivalent to an outage of one hour each month) or below, a score of 1 is assigned. If SAIDI and SAIFI are 4 (equivalent to an outage of one hour each quarter) or below, 1 additional point is assigned. Finally, if SAIDI and SAIFI are 1 (equivalent to an outage of one hour per year) or below, 1 more point is assigned.
- What tools are used by the distribution utility to monitor power outages. A score of 1 is assigned if the utility uses automated tools, such as an Outage/Incident Management System (OMS/IMS) or Supervisory Control and Data Acquisition (SCADA) system; 0 if it relies solely on calls from customers, and records and monitors outages manually.
- What tools are used by the distribution utility to restore power supply. A score of 1 is assigned if the utility uses automated tools, such as an OMS/ IMS or SCADA system; 0 if it relies solely on manual resources for service restoration, such as field crews or maintenance personnel.
- Whether a regulator—that is, an entity separate from the utility monitors the utility's performance on reliability of supply. A score of 1 is assigned if the regulator performs periodic or real-time reviews; 0 if it does not monitor power outages and does not require the utility to report on reliability of supply.
- Whether financial deterrents exist to limit outages. A score of 1 is assigned if the utility compensates customers when outages exceed a certain cap, if the utility is fined by the regulator when outages exceed a certain cap or if both these conditions are met; 0 if no deterrent mechanism of any kind is available.
- Whether electricity tariffs are transparent and easily available. A score of 1 is assigned if effective tariffs are

available online and customers are notified of a change in tariff a full billing cycle (that is, one month) ahead of time; 0 if not.

The index ranges from 0 to 8, with higher values indicating greater reliability of electricity supply and greater transparency of tariffs. In the United Kingdom, for example, the distribution utility company UK Power Networks uses SAIDI and SAIFI metrics to monitor and collect data on power outages. In 2017, the average total duration of power outages in London was 0.27 hours per customer and the average number of outages experienced by a customer was 0.13. Both SAIDI and SAIFI are below the threshold and indicate that there was less than one outage a year per customer, for a total duration of less than one hour. Hence, the economy not only meets the eligibility criteria for obtaining a score on the index, it also receives a score of 3 on the first component of the index. The utility uses the automatic GE PowerOn Control System to identify faults in the network (a score of 1) and restore electricity service (a score of 1). The Office of Gas and Electricity Markets, an independent national regulatory authority, actively reviews the utility's performance in providing reliable electricity service (a score of 1) and requires the utility to compensate customers if outages last longer than a maximum period defined by the regulator (a score of 1). Customers are notified of a change in tariffs ahead of the next billing cycle and can easily check effective tariffs online (a score of 1). Adding these numbers gives the United Kingdom a total score of 8 on the reliability of supply and transparency of tariffs index.

On the other hand, several economies receive a score of 0 on the reliability of supply and transparency of tariffs index. The reason may be that outages occur more than once a month and none of the mechanisms and tools measured by the index are in place. An economy may also receive a score of 0 if either the SAIDI or SAIFI value (or both) exceeds the threshold of 100, or not all outages were considered when calculating the indices. In Suriname, for example, the utility does not include load shedding in the calculation of SAIDI and SAIFI indices. Thus, based on the criteria established, Suriname cannot receive a score on the index even though the utility uses automated systems for monitoring outages and restoration of power supply and there is a transparency of electricity tariffs.

If an economy issued no new electricity connections to an electrical grid between June 2017 and May 2018, or if electricity is not provided during that period, the economy receives a "no practice" mark on the procedures, time and cost indicators. In addition, a "no practice" economy receives a score of 0 on the reliability of supply and transparency of tariff index even if, for example, there is regulatory oversight of utilities on power interruptions, among others.

Price of electricity

Doing Business measures the price of electricity but does not include these data when calculating the score for getting electricity or the ranking on the ease of getting electricity. The data are available on the Doing Business website (http://www.doingbusiness .org) and are based on standardized assumptions to ensure comparability across economies.

The price of electricity is measured in U.S. cents per kilowatt-hour. A monthly electricity consumption is assumed, for which a monthly bill is then computed for a warehouse based in the largest business city of the economy for the month of January (for 11 economies the data are also collected for the second largest business city; table 8A.1). As noted, the warehouse uses electricity 30 days a month, from 9:00 a.m. to 5:00 p.m., so different tariff schedules may apply if a time-of-use tariff is available.

REFORMS

The getting electricity indicator set tracks changes related to the efficiency of the connection process, as well as the reliability of power supply and transparency of tariffs. Depending on the impact on the data, certain changes are classified as reforms and listed in the summaries of Doing Business reforms in 2017/18 section of the report in order to acknowledge the implementation of significant changes. Reforms are divided into two types: those that make it easier to do business and those changes that make it more difficult to do business. The getting electricity indicator set uses two criteria to recognize a reform.

First, the aggregate gap on the overall score of the indicator set is used to assess the impact of data changes. Any data update that leads to a change of 2% or more on the score gap is classified as a reform, except when the change is the result of automatic official fee indexation to a price or wage index (for more details, see the chapter on the ease of doing business score and ease of doing business ranking). For example, if the implementation of a new single window at the utility reduces the time to process new connection requests in a way that the overall gap decreases by 2% or more, such a change is classified as a reform. On the other hand, minor fee updates from the utility or other small changes that have an aggregate impact of less than 2% on the gap are not classified as a reform, but their impact is still reflected in the most updated indicators for this topic.

Second, to be considered a reform, changes in the data must be tied to an initiative led by the utility or by the government—and not an exogenous event. For example, if outages increase considerably from one year to the next due to inclement weather, this cannot be considered a reform that makes doing business harder. Similarly, if the cost of electricity-related materials (such as cabling or transformers) decreases due to a currency appreciation, this cannot be considered a reform that makes doing business easier. However, if a utility establishes a one-stop shop to streamline the connection process or if it installs an automated system to improve monitoring of power outages and restoration of electricity services, these actions would be considered reforms that made doing business easier.

The data details on getting electricity can be found for each economy at http:// www.doingbusiness.org. The initial methodology was developed by Geginat and Ramalho (2015) and is adopted here with minor changes.

REGISTERING PROPERTY

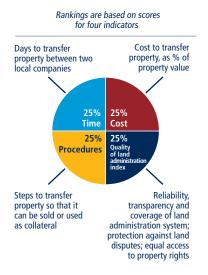
Doing Business records the full sequence of procedures necessary for a limited liability company (the buyer) to purchase a property from another business (the seller) and to transfer the property title to the buyer's name so that the buyer can use the property for expanding its business, use the property as collateral in taking new loans or, if necessary, sell the property to another business. It also measures the time and cost to complete each of these procedures. *Doing Business* also measures the quality of the land administration system in each economy. The quality of land administration index has five dimensions: reliability of infrastructure, transparency of information, geographic coverage, land dispute resolution and equal access to property rights.

The ranking of economies on the ease of registering property is determined by sorting their scores for registering property. These scores are the simple average of the scores for each of the component indicators (figure 8.7).

EFFICIENCY OF TRANSFERRING PROPERTY

As recorded by *Doing Business*, the process of transferring property starts with obtaining the necessary documents, such as a copy of the seller's title if

FIGURE 8.7 Registering property: efficiency and quality of land administration system



necessary, and conducting due diligence if required. The transaction is considered complete when it is opposable to third parties and when the buyer can use the property, use it as collateral for a bank loan or resell it (figure 8.8). Every procedure required by law or necessary in practice is included, whether it is the responsibility of the seller or the buyer or must be completed by a third party on their behalf. Local property lawyers, notaries and property registries provide information on procedures as well as the time and cost to complete each of them.

To make the data comparable across economies, several assumptions about the parties to the transaction, the property and the procedures are used.

Assumptions about the parties

The parties (buyer and seller):

- Are limited liability companies (or the legal equivalent).
- Are located in the periurban area of the economy's largest business city.
 For 11 economies the data are also collected for the second largest business city (table 8A.1).
- Are 100% domestically and privately owned.

- Have 50 employees each, all of whom are nationals.
- Perform general commercial activities.

Assumptions about the property

- The property:
- Has a value of 50 times income per capita, which equals the sale price.
- Is fully owned by the seller.
- Has no mortgages attached and has been under the same ownership for the past 10 years.
- Is registered in the land registry or cadastre, or both, and is free of title disputes.
- Is located in a periurban commercial zone, and no rezoning is required.
- Consists of land and a building. The land area is 557.4 square meters (6,000 square feet). A two-story warehouse of 929 square meters (10,000 square feet) is located on the land. The warehouse is 10 years old, is in good condition, has no heating system and complies with all safety standards, building codes and other legal requirements. The property, consisting of land and building, will be transferred in its entirety.
- Will not be subject to renovations or additional construction following the purchase.
- Has no trees, natural water sources, natural reserves or historical monuments of any kind.

- Will not be used for special purposes, and no special permits, such as for residential use, industrial plants, waste storage or certain types of agricultural activities, are required.
- Has no occupants, and no other party holds a legal interest in it.

Procedures

A procedure is defined as any interaction of the buyer or the seller, their agents (if an agent is legally or in practice required) with external parties, including government agencies, inspectors, notaries and lawyers. Interactions between company officers and employees are not considered. All procedures that are legally or in practice required for registering property are recorded, even if they may be avoided in exceptional cases (table 8.7). If a procedure can be accelerated legally for an additional cost, the fastest procedure is chosen if that option is more beneficial to the economy's score and if it is used by the majority of property owners. Although the buyer may use lawyers or other professionals where necessary in the registration process, it is assumed that the buyer does not employ an outside facilitator in the registration process unless legally or in practice required to do so.

Time

Time is recorded in calendar days. The measure captures the median

FIGURE 8.8 What are the time, cost and number of procedures required to transfer property between two local companies?

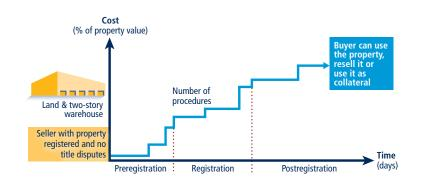


TABLE 8.7 What do the indicators on the efficiency of transferring property measure?

Procedures to legally transfer title on immovable property (number)

Preregistration procedures (for example, checking for liens, notarizing sales agreement, paying property transfer taxes)

Registration procedures in the economy's largest business city^a

Postregistration procedures (for example, filling title with municipality)

Time required to complete each procedure

Does not include time spent gathering information

Each procedure starts on a separate day though procedures that can be fully completed online are an exception to this rule

Procedure is considered completed once final document is received

No prior contact with officials

Cost required to complete each procedure (% of property value)

Official costs only (such as administrative fees, duties and taxes)

Value Added Tax, Capital Gains Tax and illicit payments are excluded

a. For 11 economies the data are also collected for the second largest business city.

duration that property lawyers, notaries or registry officials indicate is necessary to complete a procedure. It is assumed that the minimum time required for each procedure is one day, except for procedures that can be fully completed online, for which the time required is recorded as half a day. Although procedures may take place simultaneously, they cannot start on the same day (again except for procedures that can be fully completed online). It is assumed that the buver does not waste time and commits to completing each remaining procedure without delay. If a procedure can be accelerated for an additional cost, the fastest legal procedure available and used by the majority of property owners is chosen. If procedures can be undertaken simultaneously, it is assumed that they are. It is assumed that the parties involved are aware of all requirements and their sequence from the beginning. Time spent on gathering information is not considered. If time estimates differ

among sources, the median reported value is used.

Cost

Cost is recorded as a percentage of the property value, assumed to be equivalent to 50 times income per capita. Only official costs required by law are recorded, including fees, transfer taxes, stamp duties and any other payment to the property registry, notaries, public agencies or lawyers. Other taxes, such as capital gains tax or value added tax, are excluded from the cost measure. Both costs borne by the buyer and the seller are included. If cost estimates differ among sources, the median reported value is used.

QUALITY OF LAND ADMINISTRATION

The quality of land administration index is composed of five other indices: the reliability of infrastructure, transparency of information, geographic coverage, land dispute resolution and equal access to property rights (table 8.8). Data are collected for each economy's largest business city. For 11 economies the data are also collected for the second largest business city.

Reliability of infrastructure index

The reliability of infrastructure index has six components:

- How land titles are kept at the registry of the largest business city of the economy. A score of 2 is assigned if the majority of land titles are fully digital; 1 if the majority are scanned; 0 if the majority are kept in paper format.
- Whether there is an electronic database for checking for encumbrances. A score of 1 is assigned if yes; 0 if no.
- How maps of land plots are kept at the mapping agency of the largest business city of the economy. A score of 2 is assigned if the majority of maps are fully digital; 1 if the majority are scanned; 0 if the majority are kept in paper format.

- Whether there is a geographic information system—an electronic database for recording boundaries, checking plans and providing cadastral information. A score of 1 is assigned if yes; 0 if no.
- How the land ownership registry and mapping agency are linked. A score of 1 is assigned if information about land ownership and maps are kept in a single database or in linked databases; 0 if there is no connection between the different databases.
- How immovable property is identified.
 A score of 1 is assigned if there is a unique number to identify properties for the majority of land plots; 0 if there are multiple identifiers.

The index ranges from 0 to 8, with higher values indicating a higher quality of infrastructure for ensuring the reliability of information on property titles and boundaries. In Turkey, for example, the land registry offices in Istanbul maintain titles in a fully digital format (a score of 2) and have a fully electronic database to check for encumbrances (a score of 1). The Cadastral Directorate offices in Istanbul have digital maps (a score of 2), and the Geographical Information Directorate has a public portal allowing users to check the plans and cadastral information on parcels along with satellite images (a score of 1). Databases about land ownership and maps are linked to each other through the TAKBIS system, an integrated information system for the land registry offices and cadastral offices (a score of 1). Finally, there is a unique identifying number for properties (a score of 1). Adding these numbers gives Turkey a score of 8 on the reliability of infrastructure index.

Transparency of information index

The transparency of information index has 10 components:

 Whether information on land ownership is made publicly available. A score of 1 is assigned if information

Reliability of i	nfrastructure index (0–8)					
Type of system for archiving information on land ownership						
Availability of e	ectronic database to check for encumbrances					
Type of system	or archiving maps					
Availability of geographic information system						
Link between property ownership registry and mapping system						
Transparency	of information index (0–6)					
Accessibility of	nformation on land ownership					
Accessibility of	maps of land plots					
Publication of fe	ee schedules, lists of registration documents, service standards					
Availability of a	specific and separate mechanism for complaints					
Publication of s	tatistics about the number of property transactions					
Geographic co	verage index (0–8)					
Coverage of lan	d registry at the level of the largest business city and the economy ^a					
Coverage of mapping agency at the level of the largest business city and the economy ^a						
Land dispute	esolution index (0–8)					
Legal framewor	k for immovable property registration					
Mechanisms to	prevent and resolve land disputes					
Equal access	to property rights (-2–0)					
Unequal ownership rights to property between unmarried men and women						
Unequal owner	ship rights to property between married men and women					

Quality of land administration index (0–30)

Sum of the reliability of infrastructure, transparency of information, geographic coverage, land dispute resolution indices and equal access to property rights

a. For 11 economies the data are also collected for the second largest business city.

on land ownership is accessible by anyone; O if access is restricted.

- Whether the list of documents required for completing the registration of property transactions is made publicly available. A score of 0.5 is assigned if the list of documents is accessible online or on a public board; 0 if it is not made available to the public or if it can be obtained only in person.
- Whether the fee schedule for completing the registration of property transactions is made publicly available. A score of 0.5 is assigned if the fee schedule is accessible online or on a public board free of charge; 0 if it is not made available to the public or if it can be obtained only in person.
- Whether the agency in charge of immovable property registration commits to a specific time frame for

delivering a legally binding document that proves property ownership. A score of 0.5 is assigned if the service standard is accessible online or on a public board; 0 if it is not made available to the public or if it can be obtained only in person.

- Whether there is a specific and independent mechanism for filing complaints about a problem that occurred at the agency in charge of immovable property registration. A score of 1 is assigned if there is a specific and independent mechanism for filing a complaint; 0 if there is only a general mechanism or no mechanism.
- Whether there are publicly available official statistics tracking the number of transactions at the immovable property registration agency. A score of 0.5 is assigned if statistics are

published about property transfers in the largest business city in the past calendar year at the latest on May 1st of the following year; 0 if no such statistics are made publicly available.

- Whether maps of land plots are made publicly available. A score of 0.5 is assigned if maps are accessible by anyone; 0 if access is restricted.
- Whether the fee schedule for accessing maps is made publicly available. A score of 0.5 is assigned if the fee schedule is accessible online or on a public board free of charge; O if it is not made available to the public or if it can be obtained only in person.
- Whether the mapping agency commits to a specific time frame for delivering an updated map. A score of 0.5 is assigned if the service standard is accessible online or on a public board; 0 if it is not made available to the public or if it can be obtained only in person.
- Whether there is a specific and independent mechanism for filing complaints about a problem that occurred at the mapping agency. A score of 0.5 is assigned if there is a specific and independent mechanism for filing a complaint; 0 if there is only a general mechanism or no mechanism.

The index ranges from 0 to 6, with higher values indicating greater transparency in the land administration system. In the Netherlands, for example, anyone who pays a fee can consult the land ownership database (a score of 1). Information can be obtained at the office, by mail or online using the Kadaster website (http:// www.kadaster.nl). Anyone can also get information online about the list of documents to submit for property registration (a score of 0.5), the fee schedule for registration (a score of 0.5) and the service standards (a score of 0.5). And anyone facing a problem at the land registry can file a complaint or report an error by filling out a specific form online (a score of 1). In addition, the Kadaster makes statistics about land transactions

available to the public, reporting a total of 39,849 property transfers in Amsterdam in 2017 (a score of 0.5). Moreover, anyone who pays a fee can consult online cadastral maps (a score of 0.5). It is also possible to get public access to the fee schedule for map consultation (a score of 0.5), the service standards for delivery of an updated plan (a score of 0.5) and a specific mechanism for filing a complaint about a map (a score of 0.5). Adding these numbers gives the Netherlands a score of 6 on the transparency of information index.

Geographic coverage index

The geographic coverage index has four components:

- How complete the coverage of the land registry is at the level of the largest business city. A score of 2 is assigned if all privately held land plots in the city are formally registered at the land registry; 0 if not.
- How complete the coverage of the land registry is at the level of the economy. A score of 2 is assigned if all privately held land plots in the economy are formally registered at the land registry; 0 if not.
- How complete the coverage of the mapping agency is at the level of the largest business city. A score of 2 is assigned if all privately held land plots in the city are mapped; 0 if not.
- How complete the coverage of the mapping agency is at the level of the economy. A score of 2 is assigned if all privately held land plots in the economy are mapped; 0 if not.

The index ranges from 0 to 8, with higher values indicating greater geographic coverage in land ownership registration and cadastral mapping. In Japan, for example, all privately held land plots are formally registered at the land registry in Tokyo and Osaka (a score of 2) and the economy as a whole (a score of 2). Also, all privately held land plots are mapped in both cities (a score of 2) and the economy as a whole (a score of 2). Adding these numbers gives Japan a score of 8 on the geographic coverage index.

Land dispute resolution index

The land dispute resolution index assesses the legal framework for immovable property registration and the accessibility of dispute resolution mechanisms. The index has eight components:

- Whether the law requires that all property sale transactions be registered at the immovable property registry to make them opposable to third parties. A score of 1.5 is assigned if yes; 0 if no.
- Whether the formal system of immovable property registration is subject to a guarantee. A score of 0.5 is assigned if either a state or private guarantee over immovable property registration is required by law; 0 if no such guarantee is required.
- Whether there is a specific, out-ofcourt compensation mechanism to cover for losses incurred by parties who engaged in good faith in a property transaction based on erroneous information certified by the immovable property registry. A score of 0.5 is assigned if yes; 0 if no.
- Whether the legal system requires verification of the legal validity of the documents (such as the sales, transfer or conveyance deed) necessary for a property transaction. A score of 0.5 is assigned if there is a review of legal validity, either by the registrar or by a professional (such as a notary or a lawyer); 0 if there is no review.
- Whether the legal system requires verification of the identity of the parties to a property transaction. A score of 0.5 is assigned if there is verification of identity, either by the registrar or by a professional (such as a notary or a lawyer); 0 if there is no verification.
- Whether there is a national database to verify the accuracy of identity documents. A score of 1 is assigned if such a national database is available; 0 if not.

- How much time it takes to obtain a decision from a court of first instance (without an appeal) in a standard land dispute between two local businesses over tenure rights worth 50 times income per capita and located in the largest business city. A score of 3 is assigned if it takes less than one year; 2 if it takes between one and two years; 1 if it takes between two and three years; 0 if it takes more than three years.
- Whether there are publicly available statistics on the number of land disputes in the first instance. A score of 0.5 is assigned if statistics are published about land disputes in the economy in the past calendar year; 0 if no such statistics are made publicly available.

The index ranges from 0 to 8, with higher values indicating greater protection against land disputes. In the United Kingdom, for example, according to the Land Registration Act 2002 property transactions must be registered at the land registry to make them opposable to third parties (a score of 1.5). The property transfer system is guaranteed by the state (a score of 0.5) and has a compensation mechanism to cover losses incurred by parties who engaged in good faith in a property transaction based on an error by the registry (a score of 0.5). In accordance with the Proceeds of Crime Act 2002 and the Money Laundering Regulations 2007, a lawyer verifies the legal validity of the documents in a property transaction (a score of 0.5) and the identity of the parties (a score of 0.5). The United Kingdom has a national database to verify the accuracy of identity documents (a score of 1). In a land dispute between two British companies over the tenure rights of a property worth \$2,026,500, the Land Registration division of the Property Chamber (First-tier Tribunal) gives a decision in less than one year (a score of 3). Finally, statistics about land disputes are collected and published; there were a total of 1,154

land disputes in the country in 2017 (a score of 0.5). Adding these numbers gives the United Kingdom a score of 8 on the land dispute resolution index.

Equal access to property rights index

The equal access to property rights index has two components:

- Whether unmarried men and unmarried women have equal ownership rights to property. A score of -1 is assigned if there are unequal ownership rights to property; 0 if there is equality.
- Whether married men and married women have equal ownership rights to property. A score of -1 is assigned if there are unequal ownership rights to property; 0 if there is equality.

Ownership rights cover the ability to manage, control, administer, access, encumber, receive, dispose of and transfer property. Each restriction is considered if there is a differential treatment for men and women in the law considering the default marital property regime. For customary land systems, equality is assumed unless there is a general legal provision stating a differential treatment.

The index ranges from -2 to 0, with higher values indicating greater inclusiveness of property rights. In Mali, for example, unmarried men and unmarried women have equal ownership rights to property (a score of 0). The same applies to married men and women who can use their property in the same way (a score of 0). Adding these numbers gives Mali a score of 0 on the equal access to property rights index-which indicates equal property rights between men and women. By contrast, in Tonga unmarried men and unmarried women do not have equal ownership rights to property according to the Land Act [Cap 132], Sections 7, 45 and 82 (a score of -1). The same applies to married men and women who are not permitted to use their property in the same way according to the Land

Act [Cap 132], Sections 7, 45 and 82 (a score of -1). Adding these numbers gives Tonga a score of -2 on the equal access to property rights index—which indicates unequal property rights between men and women.

Quality of land administration index

The quality of land administration index is the sum of the scores on the reliability of infrastructure, transparency of information, geographic coverage, land dispute resolution and equal access to property indices. The index ranges from 0 to 30 with higher values indicating better quality of the land administration system.

If private sector entities were unable to register property transfers in an economy between June 2017 and May 2018, the economy receives a "no practice" mark on the procedures, time and cost indicators. A "no practice" economy receives a score of 0 on the quality of land administration index even if its legal framework includes provisions related to land administration.

REFORMS

The registering property indicator set tracks changes related to the efficiency and quality of land administration systems every year. Depending on the impact on the data, certain changes are classified as reforms and listed in the summaries of *Doing Business* reforms in 2017/18 section of the report in order to acknowledge the implementation of significant changes. Reforms are divided into two types: those that make it easier to do business and those changes that make it more difficult to do business. The registering property indicator set uses two criteria to recognize a reform.

First, the aggregate gap on the overall score of the indicator set is used to assess the impact of data changes. Any data update that leads to a change of 2% or more in the score gap is classified as a reform, except when the change is the result of automatic

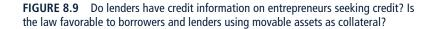
official fee indexation to a price or wage index (for more details, see the chapter on the ease of doing business score and ease of doing business ranking). For example, if the implementation of a new electronic property registration system reduces time in a way that the overall gap decreases by 2% or more, such change is classified as a reform. Minor fee updates or other smaller changes in the indicators that have an aggregate impact of less than 2% on the gap are not classified as a reform, but their impact is still reflected in the most updated indicators for this indicator set.

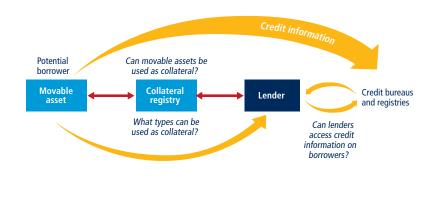
Second, the overall score on the quality of land administration is also considered as a criterion. Any change of 1 point or more on the overall quality score is acknowledged as a reform. For instance, the completion of the geographic coverage of the land registry of the business city (2 points) is considered as a reform.

The data details on registering property can be found for each economy at http://www .doingbusiness.org.

GETTING CREDIT

Doing Business measures the legal rights of borrowers and lenders with respect to secured transactions through one set of indicators and the reporting of credit information through another. The first measures whether certain features that facilitate lending exist within the applicable collateral and bankruptcy laws. The second measures the coverage, scope and accessibility of credit information available through credit reporting service providers such as credit bureaus or credit registries (figure 8.9). The ranking of economies on the ease of getting credit is determined by sorting their scores for getting credit. These scores are the sum of the scores for the strength of legal rights index and the depth of credit information index (figure 8.10).

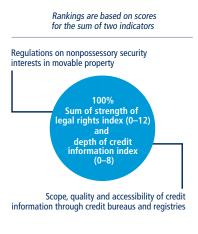




LEGAL RIGHTS OF BORROWERS AND LENDERS

The data on the legal rights of borrowers and lenders are gathered through a questionnaire administered to financial lawyers and verified through analysis of laws and regulations as well as public sources of information on collateral and bankruptcy laws. Questionnaire responses are verified through several rounds of follow-up communication with respondents as well as by contacting third parties and consulting public sources. The questionnaire data are confirmed

FIGURE 8.10 Getting credit: collateral rules and credit information



Note: Credit bureau coverage and credit registry coverage are measured but do not count for the rankings.

through teleconference calls or on-site visits in all economies.

Strength of legal rights index

The strength of legal rights index measures the degree to which collateral and bankruptcy laws protect the rights of borrowers and lenders and thus facilitate lending (table 8.9). For each economy it is first determined whether a unitary secured transactions system exists. Then two case scenarios, case A and case B, are used to determine how a nonpossessory security interest is created, publicized and enforced according to the law. Special emphasis is given to how the collateral registry operates (if registration of security interests is possible). The case scenarios involve a secured borrower, company ABC, and a secured lender, BizBank.

In some economies the legal framework for secured transactions will allow only case A or case B (not both) to apply. Both cases examine the same set of legal provisions relating to the use of movable collateral.

Several assumptions about the secured borrower (ABC) and lender (BizBank) are used:

- ABC is a domestic limited liability company (or its legal equivalent).
- ABC has up to 50 employees.

TABLE 8.9 What do the getting credit indicators measure?

Strength of legal rights index (0–12)

Protection of rights of borrowers and lenders through collateral laws (0–10)

Protection of secured creditors' rights through bankruptcy laws (0-2)

Depth of credit information index (0-8)

Scope and accessibility of credit information distributed by credit bureaus and credit registries (0–8)

Credit bureau coverage (% of adults)

Number of individuals and firms listed in the largest credit bureau as percentage of adult population

Credit registry coverage (% of adults)

Number of individuals and firms listed in a credit registry as percentage of adult population

- ABC has its headquarters and only base of operations in the economy's largest business city. For 11 economies the data are also collected for the second largest business city (table 8A.1).
- Both ABC and BizBank are 100% domestically owned.

The case scenarios also involve assumptions. In case A, as collateral for the loan, ABC grants BizBank a nonpossessory security interest in one category of movable assets, for example, its machinery or its inventory. ABC wants to keep both possession and ownership of the collateral. In economies where the law does not allow nonpossessory security interests in movable property, ABC and BizBank use a fiduciary transfer-oftitle arrangement (or a similar substitute for nonpossessory security interests).

In case B, ABC grants BizBank a business charge, enterprise charge, floating charge or any charge that gives BizBank a security interest over ABC's combined movable assets (or as much of ABC's movable assets as possible). ABC keeps ownership and possession of the assets.

The strength of legal rights index covers functional equivalents to security interests in movable assets (such as financial leases and sales with retention of title) only in its first component, to assess how integrated or unified the economy's legal framework for secured transactions is.

The strength of legal rights index includes 10 aspects related to legal rights in collateral law and 2 aspects in bankruptcy law. A score of 1 is assigned for each of the following features of the laws:

- The economy has an integrated or unified legal framework for secured transactions that extends to the creation, publicity and enforcement of four functional equivalents to security interests in movable assets: fiduciary transfers of title; financial leases; assignments or transfers of receivables; and sales with retention of title.
- The law allows a business to grant a nonpossessory security right in a single category of movable assets (such as accounts receivable, tangible movable assets and inventory), without requiring a specific description of the collateral.
- The law allows a business to grant a nonpossessory security right in substantially all its movable assets, without requiring a specific description of the collateral.
- A security right can be given over future and after-acquired assets, and extends automatically to the products, proceeds and replacements of the original assets.
- All types of debts and obligations can be secured between the parties, and a general description of such debts and obligations is permitted in the collateral agreement and in registration documents.
- A collateral registry or registration institution for security interests granted over movable property by incorporated and nonincorporated entities is in operation, unified geographically and with an electronic database indexed by debtors' names.
- The collateral registry is a noticebased registry—a registry that files only a notice of the existence of a security interest (not the underlying

documents) and does not perform a legal review of the transaction. The registry also publicizes functional equivalents to security interests.

- The collateral registry has modern features such as those that allow secured creditors (or their representatives) to register, search, amend or cancel security interests online.
- Secured creditors are paid first (for example, before tax claims and employee claims) when a debtor defaults outside an insolvency procedure.
- Secured creditors are paid first (for example, before tax claims and employee claims) when a business is liquidated.
- Secured creditors are subject to an automatic stay on enforcement procedures when a debtor enters a court-supervised reorganization procedure, but the law protects secured creditors' rights by providing clear grounds for relief from the automatic stay (for example, if the movable property is not used for the reorganization or sale of the business as a going concern, or if there is a risk to its existence) and setting a time limit for it.
- The law allows parties to agree in the collateral agreement that the lender may enforce its security right out of court; the law allows the assets to be sold through public or private auctions and permits the secured creditor to take the asset in satisfaction of the debt.

The index ranges from 0 to 12, with higher scores indicating that collateral and bankruptcy laws are better designed to expand access to credit.

REFORMS

The strength of legal rights index tracks changes related to secured transactions and insolvency every year. Depending on the impact on the data, certain changes are classified as reforms and listed in the summaries of *Doing Business* reforms in 2017/18 section of the report in order to acknowledge the implementation of significant changes. Reforms are divided in two types: those that make it easier to do business and those changes that make it more difficult to do business. The strength of legal rights index uses the following criteria to recognize a reform.

All changes in laws and regulations that have any impact on the economy's score on the existence of a secured transaction legal framework which regulates the creation, publicity and enforcement of nonpossessory security interests and their functional equivalents. Each year, new laws and amendments are evaluated to see if they facilitate obtaining credit by small and medium enterprises, allowing for maximum flexibility in the choice of assets which can be used as collateral. Guidelines, model rules, principles, recommendations and case law are excluded.

Reforms impacting the strength of legal rights index include amendments to or the introduction of a secured transactions act, insolvency code, or civil code as well as the establishment or modernization of any of the features of a collateral registry as measured by the indicators. For example, introducing a law which provides for a collateral registry and actually establishing that collateral registry-which is geographically centralized, unified for all types of movable assets and for both incorporated and non-incorporated entities searchable by debtor's name-would represent a reform with a 1 point increase and would therefore be acknowledged in the report.

CREDIT INFORMATION

The data on the reporting of credit information are built in two stages. First, banking supervision authorities and public information sources are surveyed to confirm the presence of a credit reporting service provider, such as a credit bureau or credit registry. Second, where applicable, a detailed questionnaire on the credit reporting service provider's structure, laws and associated rules is administered to the entity itself. Questionnaire responses are verified through several rounds of follow-up communication with respondents at the credit reporting service provider as well as by contacting third parties and consulting public sources. The questionnaire data are confirmed through teleconference calls or on-site visits.

Depth of credit information index

The depth of credit information index measures rules and practices affecting the coverage, scope and accessibility of credit information available through either a credit bureau or a credit registry.

A score of 1 is assigned for each of the following eight features of the credit bureau or credit registry (or both):

- Data on firms and individuals are distributed.
- Both positive credit information (for example, original loan amounts, outstanding loan amounts and a pattern of on-time repayments) and negative information (for example, late payments and the number and amount of defaults) are distributed.
- Data from retailers or utility companies are distributed in addition to data from financial institutions.
- At least two years of historical data are distributed. Credit bureaus and registries that erase data on defaults as soon as they are repaid or distribute negative information more than 10 years after defaults are repaid receive a score of 0 for this component.
- Data on loan amounts below 1% of income per capita are distributed.
- By law, borrowers have the right to access their data in the largest credit bureau or registry in the economy. Credit bureaus and registries that charge more than 1% of income per capita for borrowers to inspect their data receive a score of 0 for this component.
- Banks and other financial institutions have online access to the credit information (for example, through a

web interface, a system-to-system connection or both).

 Bureau or registry credit scores are offered as a value-added service to help banks and other financial institutions assess the creditworthiness of borrowers.

The index ranges from 0 to 8, with higher values indicating the availability of more credit information, from either a credit bureau or a credit registry, to facilitate lending decisions. If the credit bureau or registry is not operational or covers less than 5% of the adult population, the score on the depth of credit information index is 0.

In Lithuania, for example, both a credit bureau and a credit registry operate and cover more than 5% of the adult population. Both distribute data on firms and individuals (a score of 1). Although the credit registry does not distribute data on on-time repayments, the credit bureau distributes full positive and negative credit information (a score of 1). While the credit registry does not distribute data from retailers or utilities, the credit bureau does (a score of 1). Both distribute at least two years of historical data (a score of 1). Both the credit registry and the credit bureau distribute data on loan amounts below 1% of income per capita (a score of 1). Borrowers have the right to access their data in both the credit bureau and the credit registry free of charge once a year (a score of 1). Both entities provide data users access to databases through a web interface (a score of 1). Although the credit registry does not provide credit scores, the credit bureau does (a score of 1). Adding these numbers gives Lithuania a score of 8 on the depth of credit information index.

Credit bureau coverage

Credit bureau coverage reports the number of individuals and firms listed in a credit bureau's database as of January 1, 2018, with information on their borrowing history within the past five years, plus the number of individuals and firms that have had no borrowing history in the past five years but for which a lender requested a credit report from the bureau in the period between January 2, 2017, and January 1, 2018. The number is expressed as a percentage of the adult population (the population age 15 to 64 in 2017 according to the World Bank's World Development Indicators). A credit bureau is defined as a private firm or nonprofit organization that maintains a database on the creditworthiness of borrowers (individuals or firms) in the financial system and facilitates the exchange of credit information among creditors. (Many credit bureaus support banking and overall financial supervision activities in practice, though this is not their primary objective.) Credit investigative bureaus that do not directly facilitate information exchange among banks and other financial institutions are not considered. If no credit bureau operates, the coverage value is 0.0%.

Credit registry coverage

Credit registry coverage reports the number of individuals and firms listed in a credit registry's database as of January 1, 2018, with information on their borrowing history within the past five years, plus the number of individuals and firms that have had no borrowing history in the past five years but for which a lender requested a credit report from the registry in the period between January 2, 2017, and January 1, 2018. The number is expressed as a percentage of the adult population (the population age 15 to 64 in 2017 according to the World Bank's World Development Indicators). A credit registry is defined as a database managed by the public sector, usually by the central bank or the superintendent of banks, that collects information on the creditworthiness of borrowers (individuals or firms) in the financial system and facilitates the exchange of credit information among banks and other regulated financial institutions (while their primary objective is to assist banking supervision). If no credit registry operates, the coverage value is 0.0%.

REFORMS

The depth of credit information index tracks changes related to the coverage, scope and accessibility of credit information available through either a credit bureau or a credit registry every year. Depending on the impact on the data, certain changes are classified as reforms and listed in the summaries of Doing Business reforms in 2017/18 section of the report to acknowledge the implementation of significant changes. Reforms are divided into two types: those that make it easier to do business and those changes that make it more difficult to do business. The credit information index uses three criteria to recognize a reform.

First, all changes in laws, regulations and practices that have any impact on the economy's score on the credit information index are classified as reforms. Examples of reforms impacting the index include measures to distribute positive credit data in addition to negative data, the distribution of credit data from utilities or retailers or the introduction of credit scores as a value-added service. Any change that improves the score of a given economy in any of the eight features of the index is considered a reform. Some reforms can have an impact in more than one feature. For example, the introduction of a new credit bureau covering more than 5% of the adult population that distributes information on firms and individuals, as well as positive and negative data and provides online access to data users, represents a 3-point increase in the index. In contrast, the introduction of legislation that guarantees borrowers' rights to access their data in the largest credit bureau or registry in the economy represents a reform with a 1-point increase in the index.

Second, changes that increase the coverage of the largest credit bureau or registry in an economy above 5% of the adult population may also be classified as reforms. According to the getting credit methodology, if the credit bureau

or registry is not operational or covers less than 5% of the adult population, the score on the depth of credit information index is 0. The impact of the reform will depend on the characteristics of the economy's credit reporting system as it relates to the eight features of the index. Expanded coverage that does not reach 5% of the adult population is not classified as a reform, but the impact is still reflected in the most up-to-date statistics.

Third, occasionally the credit information index will acknowledge legislative changes with no current impact on the data as reforms. This option is typically reserved to legislative changes of exceptional magnitude, such as the introduction of laws allowing the operation of credit bureaus or laws on personal data protection.

The data details on getting credit can be found for each economy at http://www .doingbusiness.org. The initial methodology was developed by Djankov, McLiesh and Shleifer (2007) and is adopted here with minor changes.

PROTECTING MINORITY INVESTORS

Doing Business measures the protection of minority investors from conflicts of interest through one set of indicators and shareholders' rights in corporate governance through another (table 8.10). The data come from a questionnaire administered to corporate and securities lawyers and are based on securities regulations, company laws, civil procedure codes and court rules of evidence. The ranking of economies on the strength of minority investor protections is determined by sorting their scores for protecting minority investors. These scores are the simple average of the scores for the extent of conflict of interest regulation index and the extent of shareholder governance index (figure 8.11).

PROTECTION OF SHAREHOLDERS FROM CONFLICTS OF INTEREST

The extent of conflict of interest regulation index measures the protection of shareholders against directors' misuse of corporate assets for personal gain by distinguishing three dimensions of regulation that address conflicts of interest: transparency of related-party transactions (extent of disclosure index), shareholders' ability to sue and hold directors liable for self-dealing (extent of director liability index) and access to evidence and allocation of legal expenses in shareholder litigation (ease of shareholder suits index). To make the data comparable across economies, several assumptions about the business and the transaction are used (figure 8.12).

Assumptions about the business

The business (Buyer):

- Is a publicly traded corporation listed on the economy's most important stock exchange. If there are fewer than 10 listed companies or if there is no stock exchange in the economy, it is assumed that Buyer is a large private company with multiple shareholders.
- Has a board of directors and a chief executive officer (CEO) who may legally act on behalf of Buyer where permitted, even if this is not specifically required by law.
- Has a supervisory board in economies with a two-tier board system on which Mr. James appointed 60% of the shareholder-elected members.
- Has not adopted bylaws or articles of association that go beyond the minimum requirements. Does not follow codes, principles, recommendations or guidelines that are not mandatory.
- Is a manufacturing company with its own distribution network.

Assumptions about the transaction

 Mr. James owns 60% of Buyer, sits on Buyer's board of directors and

TABLE 8.10 What do the protecting minority investors indicators measure?						
Extent of disclosure index (0–10)	Extent of shareholder rights index (0–10)					
Review and approval requirements for related-party transactions	Shareholders' rights and role in major corporate decisions					
Internal, immediate and periodic disclosure requirements for related-party transactions						
Extent of director liability index (0–10)	Extent of ownership and control index (0–10)					
Minority shareholders' ability to sue and hold interested directors liable for prejudicial related- party transactions	Governance safeguards protecting shareholders from undue board control and entrenchment					
Available legal remedies (damages, disgorgement of profits, disqualification, rescission of transactions)						
Ease of shareholder suits index (0–10)	Extent of corporate transparency index (0–10)					
Access to internal corporate documents	Corporate transparency on significant owners, executive compensation, annual meetings and audits					
Evidence obtainable during trial						
Allocation of legal expenses						
Extent of conflict of interest regulation index (0–10)	Extent of shareholder governance index (0–10)					
Simple average of the extent of disclosure, extent of director liability and ease of shareholder suits indices	Simple average of the extent of shareholder rights, extent of ownership and control and extent of corporate transparency indices					
Strength of minority investor protection index (0–10)						
strength of minority investor protection index ((0-10)					

elected two directors to Buyer's five-member board.

- Mr. James also owns 90% of Seller, a company that operates a chain of retail hardware stores. Seller recently closed a large number of its stores.
- Mr. James proposes that Buyer purchase Seller's unused fleet of trucks to expand Buyer's distribution of its food products, a proposal to which Buyer agrees. The price is equal

FIGURE 8.11 Protecting minority

investors: shareholders' rights in conflicts

to 10% of Buyer's assets and is higher than the market value.

- The proposed transaction is part of the company's principal activity and is not outside the authority of the company.
- Buyer enters into the transaction. All required approvals are obtained, and all required disclosures made—that is, the transaction was not entered into fraudulently.

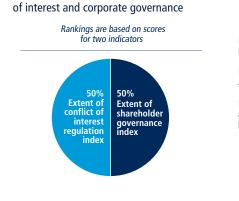
 The transaction causes damages to Buyer. Shareholders sue Mr. James and the executives and directors that approved the transaction.

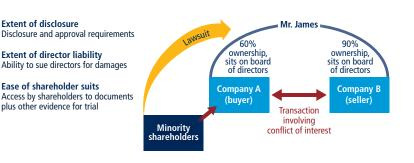
Extent of disclosure index

The extent of disclosure index has five components:

- Which corporate body can provide legally sufficient approval for the transaction. A score of 0 is assigned if it is the CEO or the managing director alone; 1 if the board of directors, the supervisory board or shareholders must vote and Mr. James is permitted to vote; 2 if the board of directors or the supervisory board must vote and Mr. James is not permitted to vote; 3 if shareholders must vote and Mr. James is not permitted to vote.
- Whether an external body (an independent auditor, for example) must review the transaction before it takes place. A score of 0 is assigned if no; 1 if yes.
- Whether disclosure by Mr. James to the board of directors or the supervisory board is required. A score of 0 is assigned if no disclosure is required; 1 if a general disclosure of the existence of a conflict of interest is required without any specifics; 2 if full disclosure of all material facts relating to Mr. James's interest in the Buyer-Seller transaction is required.

FIGURE 8.12 How well are minority shareholders protected from conflicts of interest?





- Whether immediate disclosure of the transaction to the public, the regulator or the shareholders is required.³ A score of 0 is assigned if no disclosure is required; 1 if disclosure on the terms of the transaction is required but not on Mr. James's conflict of interest; 2 if disclosure on both the terms and Mr. James's conflict of interest is required.
- Whether disclosure in periodic filings (for example, annual reports) is required. A score of 0 is assigned if no disclosure on the transaction is required; 1 if disclosure on the terms of the transaction is required but not on Mr. James's conflict of interest; 2 if disclosure on both the terms and Mr. James's conflict of interest is required.

The index ranges from 0 to 10, with higher values indicating greater disclosure. In Poland, for example, the board of directors must approve the transaction and Mr. James is not allowed to vote (a score of 2). Poland does not require an external body to review the transaction (a score of 0). Before the transaction Mr. James must disclose his conflict of interest to the other directors, but he is not required to provide specific information about it (a score of 1). Buyer is required to disclose immediately all information affecting the stock price, including the conflict of interest (a score of 2). In its annual report Buver must also disclose the terms of the transaction and Mr. James's ownership in Buyer and Seller (a score of 2). Adding these numbers gives Poland a score of 7 on the extent of disclosure index

Extent of director liability index

The extent of director liability index has seven components:⁴

Whether shareholders can sue directly or derivatively for the damage the transaction causes to the company. A score of 0 is assigned if suits are unavailable or are available only for shareholders holding more than 10% of the company's share capital; 1 if direct or derivative suits are available for shareholders holding 10% or less of share capital.

- Whether a shareholder plaintiff can hold Mr. James liable for the damage the Buyer-Seller transaction causes to the company. A score of 0 is assigned if Mr. James cannot be held liable or can be held liable only for fraud, bad faith or gross negligence; 1 if Mr. James can be held liable only if he influenced the approval of the transaction or was negligent; 2 if Mr. James can be held liable when the transaction is unfair or prejudicial to shareholders.
- Whether a shareholder plaintiff can hold other executives and directors (the CEO, members of the board of directors or members of the supervisory board) liable for the damage the transaction causes to the company. A score of 0 is assigned if they cannot be held liable or can be held liable only for fraud, bad faith or gross negligence; 1 if they can be held liable for negligence; 2 if they can be held liable when the transaction is unfair or prejudicial to shareholders.
- Whether Mr. James pays damages for the harm caused to the company upon a successful claim by the shareholder plaintiff. A score of 0 is assigned if no; 1 if yes.
- Whether Mr. James repays profits made from the transaction upon a successful claim by the shareholder plaintiff. A score of 0 is assigned if no; 1 if yes.
- Whether Mr. James is disqualified upon a successful claim by the shareholder plaintiff. A score of 0 is assigned if no; 1 if he is disqualified that is, barred from representing or holding a managerial position in any company for a year or more.
- Whether a court can void the transaction upon a successful claim by a shareholder plaintiff. A score of 0 is assigned if rescission is unavailable or is available only in case of fraud, bad faith or gross negligence; 1 if rescission is available when the transaction is oppressive or prejudicial to the other shareholders; 2 if rescission is available when the transaction is unfair or entails a conflict of interest.

The index ranges from 0 to 10, with higher values indicating greater liability of directors. In Austria, for example, derivative suits are available for shareholders holding 10% of share capital (a score of 1). Assuming that the prejudicial transaction was duly approved and disclosed, in order to hold Mr. James liable a plaintiff must prove that Mr. James influenced the approving body or acted negligently (a score of 1). To hold the other directors liable, a plaintiff must prove that they acted negligently (a score of 1). If Mr. James is found liable, he must pay damages (a score of 1) and is required to disgorge his profits (a score of 1). Mr. James, however, cannot be disgualified (a score of 0). The prejudicial transaction cannot be voided (a score of 0). Adding these numbers gives Austria a score of 5 on the extent of director liability index.

Ease of shareholder suits index

The ease of shareholder suits index has six components:

- Whether shareholders owning 10% of the company's share capital have the right to inspect the Buyer-Seller transaction documents before filing a suit. Alternatively, whether they can request that a government inspector investigate the Buyer-Seller transaction without filing a suit. A score of 0 is assigned if no; 1 if yes.
- What range of documents is available to the shareholder plaintiff from the defendant and witnesses during trial. A score of 1 is assigned for each of the following types of documents available: information that the defendant has indicated she/he intends to rely on for her/his defense; information that directly proves specific facts in the plaintiff's claim; and any information relevant to the subject matter of the claim.
- Whether the plaintiff can obtain categories of relevant documents from the defendant without identifying each document specifically. A score of 0 is assigned if no; 1 if yes.
- Whether the plaintiff can directly examine the defendant and

witnesses during trial. A score of 0 is assigned if no; 1 if yes, with prior approval of the questions by the judge or if the judge can set aside questions for any reason; 2 if yes, without prior approval.

- Whether the standard of proof for civil suits is lower than that for a criminal case. A score of 0 is assigned if no; 1 if yes.
- Whether shareholder plaintiffs can recover their legal expenses from the company. A score of 0 is assigned if no; 1 if plaintiffs can recover their legal expenses from the company upon a successful outcome of their legal action; 2 if plaintiffs can recover their legal expenses from the company regardless of the outcome of their legal action.

The index ranges from 0 to 10, with higher values indicating greater powers of shareholders to challenge the transaction. In Croatia, for example, a shareholder holding 10% of Buyer's shares can request that a government inspector review suspected mismanagement by Mr. James and the CEO without filing suit in court (a score of 1). The plaintiff can access documents that the defendant intends to rely on for his defense (a score of 1). The plaintiff must specifically identify the documents being sought (for example, the Buyer-Seller purchase agreement of July 15, 2015) and cannot simply request categories (for example, all documents related to the transaction) (a score of 0). The plaintiff can examine the defendant and witnesses during trial, without prior approval of the questions by the court (a score of 2). The standard of proof for civil suits is the preponderance of the evidence, while the standard for a criminal case is beyond a reasonable doubt (a score of 1). The plaintiff can recover legal expenses from the company only upon a successful outcome of the legal action (a score of 1). Adding these numbers gives Croatia a score of 6 on the ease of shareholder suits index.

Extent of conflict of interest regulation index

The extent of conflict of interest regulation index is the average of the extent of disclosure index, the extent of director liability index and the ease of shareholder suits index. The index ranges from 0 to 10, with higher values indicating stronger regulation of conflicts of interest.

SHAREHOLDERS' RIGHTS IN CORPORATE GOVERNANCE

The extent of shareholder governance index measures shareholders' rights in corporate governance by distinguishing three dimensions of good governance: shareholders' rights and role in major corporate decisions (extent of shareholder rights index), governance safeguards protecting shareholders from undue board control and entrenchment (extent of ownership and control index) and transparency on ownership stakes, compensation, audits and financial prospects (extent of corporate transparency index). The index also measures whether a subset of relevant rights and safeguards are available in limited companies.

Assumptions about the business

- The business (Buyer) is a publicly traded corporation listed on the economy's most important stock exchange. If there is no stock exchange in the economy, it is assumed that Buyer is a large private company with multiple shareholders. Examples of company forms that can be listed and have a large number of shareholders include: the Joint Stock Company (JSC), the Public Limited Company (PLC), the C Corporation, the Societas Europaea (SE), the Aktiengesellschaft (AG) and the Société Anonyme/Sociedad Anónima (SA).
- In 10 of the questions, the assessment is made "assuming that Buyer is a limited company." Buyer is instead a limited liability company or its functional equivalent: a distinct and simpler company form that cannot offer shares to the public. Examples include the Private Limited

Company (Ltd), the Limited Liability Company (LLC), the Sociedad de Responsabilidad Limitada (SRL), the Gesellschaft mit beschränkter Haftung (GmbH) and the Société à Responsabilité Limitée (SARL).

Extent of shareholder rights index

For each component of the extent of shareholder rights index, a score of 0 is assigned if the answer is no; 1 if yes. The index has 10 components:

- Whether the sale of 51% of Buyer's assets requires shareholder approval.
- Whether shareholders representing 10% of Buyer's share capital have the right to call for a meeting of shareholders.
- Whether Buyer must obtain its shareholders' approval every time it issues new shares.
- Whether shareholders automatically receive preemption rights when Buyer issues new shares.
- Whether shareholders elect and dismiss the external auditor.
- Whether changes to the rights of a class of shares are only possible if the holders of the affected shares approve.
- Assuming that Buyer is a limited company, whether the sale of 51% of Buyer's assets requires member approval.
- Assuming that Buyer is a limited company, whether members representing 10% have the right to call for a meeting of members.
- Assuming that Buyer is a limited company, whether all or almost all members must consent to add a new member.
- Assuming that Buyer is a limited company, whether members must first offer their interest to the existing members before they can sell to non-members.

Extent of ownership and control index

For each component of the extent of ownership and control index, a score of

0 is assigned if the answer is no; 1 if yes. The index has 10 components:

- Whether the same individual cannot be appointed CEO and chairperson of the board of directors.
- Whether the board of directors must include independent nonexecutive board members.
- Whether shareholder can remove members of the board of directors without cause before the end of their term.
- Whether the board of directors must have an audit committee.
- Whether a potential acquirer must make a tender offer to all shareholders upon acquiring 50% of Buyer.
- Whether Buyer must pay declared dividends within a maximum period set by law.
- Whether a subsidiary cannot acquire shares issued by its parent company.
- Assuming that Buyer is a limited company, whether it must have a mechanism to resolve disagreements among members.
- Assuming that Buyer is a limited company, whether a potential acquirer must make a tender offer to all members upon acquiring 50% of Buyer.
- Assuming that Buyer is a limited company, whether Buyer must distribute profits within a maximum period set by law.

Extent of corporate transparency index

For each component of the extent of corporate transparency index, a score of 0 is assigned if the answer is no; 1 if yes. The index has 10 components:

- Whether Buyer must disclose direct and indirect beneficial ownership stakes representing 5%.
- Whether Buyer must disclose information about board members' primary employment and directorships in other companies.
- Whether Buyer must disclose the compensation of individual managers.
- Whether a detailed notice of general meeting must be sent 21 calendar days before the meeting.

- Whether shareholders representing 5% of Buyer's share capital can put items on the general meeting agenda.
- Whether Buyer's annual financial statements must be audited by an external auditor.
- Whether Buyer must disclose its audit reports to the public.
- Assuming that Buyer is a limited company, whether members must meet at least once a year.
- Assuming that Buyer is a limited company, whether members representing 5% can put items on the meeting agenda.
- Assuming that Buyer is a limited company larger than a threshold set by law, whether its annual financial statements must be audited by an external auditor.

Extent of shareholder governance index

The extent of shareholder governance index is the average of the extent of shareholder rights index, the extent of ownership and control index and the extent of corporate transparency index. The index ranges from 0 to 10, with higher values indicating stronger rights of shareholders in corporate governance.

REFORMS

The protecting minority investors indicator set captures changes related to the regulation of related-party transactions as well as corporate governance every year. Depending on the impact on the data, certain changes are listed in the summaries of *Doing Business* reforms in 2017/18 section of the report in order to acknowledge the implementation of significant changes. They are divided into two types: reforms that make it easier to do business and changes that make it more difficult to do business. The protecting minority investors indicator set uses the following criteria to recognize a reform.

All legislative and regulatory changes that impact the score assigned to a given economy on any of the 48 questions comprising the six indicators on minority investor protection are classified as a reform. The change must be mandatory, meaning that failure to comply allows shareholders to sue in court or for sanctions to be leveled by a regulatory body such as the company registrar, the capital market authority or the securities and exchange commission. Guidelines, model rules, principles, recommendations and duties to explain in case of non-compliance are excluded. When a change exclusively affects companies that are listed on the stock exchange, it will be captured only if the stock exchange has 10 or more equity listings. If the economy has no stock exchange or a stock exchange with less than 10 equity listings, the change is taken into account only if it affects companies irrespective of whether their shares are listed or not.

Reforms impacting the protecting minority investors indicator set include amendments to or the introduction of a new companies act, commercial code, securities regulation, code of civil procedure, court rules, law, decree, order, supreme court decision, or stock exchange listing rule. The changes must affect the rights and duties of issuers, company managers, directors and shareholders in connection with related-party transactions or, more generally, the aspects of corporate governance measured by the indicators. For example, in a given economy, related-party transactions have to be approved by the board of directors including board members who have a personal financial interest in seeing the transaction succeed. This economy introduces a law requiring that related-party transactions be approved instead by a general meeting of shareholders and that excludes shareholders with conflicting interests from participating in the vote. This law would result in a 2-point increase on the corresponding question in the extent of disclosure index and would therefore be acknowledged in the report.

The data details on protecting minority investors can be found for each economy at http://www.doingbusiness.org. The initial

methodology was developed by Djankov, La Porta and others (2008).

PAYING TAXES

Doing Business records the taxes and mandatory contributions that a mediumsize company must pay in a given year as well as measures of the administrative burden of paying taxes and contributions and complying with postfiling procedures (figure 8.13). The project was developed and implemented in cooperation with PwC.⁵ Taxes and contributions measured include the profit or corporate income tax. social contributions and labor taxes paid by the employer, property taxes, property transfer taxes, dividend tax, capital gains tax, financial transactions tax, waste collection taxes, vehicle and road taxes, and any other small taxes or fees.

The ranking of economies on the ease of paying taxes is determined by sorting their scores for paying taxes. These scores are the simple average of the scores for each of the component indicators (figure 8.14), with a threshold and a nonlinear transformation applied to one of the component indicators, the total tax and contribution rate.⁶ The threshold is defined as the total tax and contribution rate at the 15th percentile of the overall distribution for all years included in the analysis up to and including *Doing* Business 2015, which is 26.1%. All economies with a total tax and contribution rate below this threshold receive the same score as the economy at the threshold.

The threshold is not based on any economic theory of an "optimal tax rate" that minimizes distortions or maximizes efficiency in an economy's overall tax system. Instead, it is mainly empirical in nature, set at the lower end of the distribution of tax rates levied on medium-size enterprises in the manufacturing sector as observed through the paying taxes indicators. This reduces the bias in the total tax and contribution rate indicator toward economies that do not need to levy significant taxes on companies like the Doing Business standardized case study company because they raise public revenue in other ways—for example, through taxes on foreign companies, through taxes on sectors other than manufacturing or from natural resources (all of which are outside the scope of the methodology).

Doing Business measures all taxes and contributions that are government mandated (at any level—federal, state or local) and that apply to the standardized business and have an impact in its financial statements. In doing so, *Doing Business* goes beyond the traditional definition of a tax. As defined for the purposes of government national accounts, taxes include only compulsory, unrequited payments to general government. Doing Business departs from this definition because it measures imposed charges that affect business accounts, not government accounts. One main difference relates to labor contributions. The Doing Business measure includes government-mandated contributions paid by the employer to a requited private pension fund or workers' insurance fund. It includes, for example, Australia's compulsory superannuation guarantee and workers' compensation insurance. For the purpose of calculating the total tax and contribution rate (defined below), only taxes borne are included. For example, value added taxes (VAT) are generally excluded (provided that they are not irrecoverable) because they do not affect the accounting profits of the business-that is, they are not reflected in the income statement. They are, however, included for the purpose of the compliance measures (time and payments), as they add to the burden of complying with the tax system.

Doing Business uses a case scenario to measure the taxes and contributions paid by a standardized business and the complexity of an economy's tax compliance system. This case scenario uses a set of financial statements and assumptions about the transactions made over the course of the year. In each economy

FIGURE 8.13 What are the time, total tax and contribution rate and number of payments necessary for a local medium-size company to pay all taxes and how efficient is it for a local medium-size company to comply with postfiling processes?

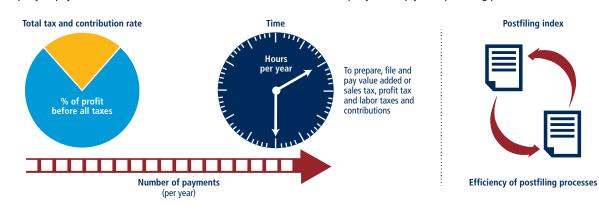
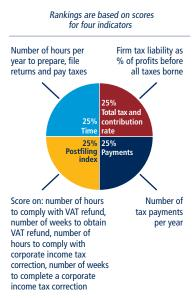


FIGURE 8.14 Paying taxes: tax compliance for a local manufacturing company



Note: All economies below the threshold receive the same score in the total tax and contribution rate component as the economies at the threshold. If both VAT and corporate income tax apply, the postfiling index is the simple average of the scores for each of the four components: time to comply with VAT refund, time to obtain VAT refund, time to complete a corporate income tax correction and time to complete a corporate income tax correction. If only VAT or corporate income tax applies, the postfiling index is the simple average of the applicable tax. If neither VAT nor corporate income tax applies, the postfiling index is not included in the ranking of the ease of paying taxes.

tax experts from a number of different firms (in many economies these include PwC) compute the taxes and mandatory contributions due in their jurisdiction based on the standardized case study facts. Information is also compiled on the frequency of filing and payments, the time taken to comply with tax laws in an economy, the time taken to request and process a VAT refund claim and the time taken to comply with and complete a corporate income tax correction. To make the data comparable across economies, several assumptions about the business and the taxes and contributions are used.

Assumptions about the business

The business:

Is a limited liability, taxable company.
 If there is more than one type of

limited liability company in the economy, the limited liability form most common among domestic firms is chosen. The most common form is reported by incorporation lawyers or the statistical office.

- Started operations on January 1, 2016. At that time the company purchased all the assets shown in its balance sheet and hired all its workers.
- Operates in the economy's largest business city. For 11 economies the data are also collected for the second largest business city (table 8A.1).
- Is 100% domestically owned and has five owners, all of whom are natural persons.
- At the end of 2016, has a start-up capital of 102 times income per capita.
- Performs general industrial or commercial activities. Specifically, it produces ceramic flowerpots and sells them at retail. It does not participate in foreign trade (no import or export) and does not handle products subject to a special tax regime, for example, liquor or tobacco.
- At the beginning of 2017, owns two plots of land, one building, machinery, office equipment, computers and one truck and leases one truck.
- Does not qualify for investment incentives or any benefits apart from those related to the age or size of the company.
- Has 60 employees—4 managers. 8 assistants and 48 workers. All are nationals, and one manager is also an owner. The company pays for additional medical insurance for employees (not mandated by any law) as an additional benefit. In addition, in some economies reimbursable business travel and client entertainment expenses are considered fringe benefits. When applicable, it is assumed that the company pays the fringe benefit tax on this expense or that the benefit becomes taxable income for the employee. The case study assumes no additional salary additions for meals, transportation, education

or others. Therefore, even when such benefits are frequent, they are not added to or removed from the taxable gross salaries to arrive at the labor tax or contribution calculation.

- Has a turnover of 1,050 times income per capita.
- Makes a loss in the first year of operation.
- Has a gross margin (pretax) of 20% (that is, sales are 120% of the cost of goods sold).
- Distributes 50% of its net profits as dividends to the owners at the end of the second year.
- Sells one of its plots of land at a profit at the beginning of the second year.
- Is subject to a series of detailed assumptions on expenses and transactions to further standardize the case. For example, the owner who is also a manager spends 10% of income per capita on traveling for the company (20% of this owner's expenses are purely private, 20% are for entertaining customers, and 60% are for business travel). All financial statement variables are proportional to 2012 income per capita (this is an update from Doing Business 2013 and previous years' reports, where the variables were proportional to 2005 income per capita). For some economies a multiple of two or three times income per capita has been used to estimate the financial statement variables.7 The 2012 income per capita was not sufficient to bring the salaries of all the case study employees up to the minimum wage thresholds that exist in these economies.

Assumptions about the taxes and contributions

 All the taxes and contributions recorded are those paid in the second year of operation (calendar year 2017). A tax or contribution is considered distinct if it has a different name or is collected by a different agency. Taxes and contributions with the same name and agency, but charged at different rates depending on the business, are counted as the same tax or contribution.

The number of times the company pays taxes and contributions in a year is the number of different taxes or contributions multiplied by the frequency of payment (or withholding) for each tax. The frequency of payment includes advance payments (or withholding) as well as regular payments (or withholding).

Tax payments

The tax payments indicator reflects the total number of taxes and contributions paid, the method of payment, the frequency of payment, the frequency of filing and the number of agencies involved for the standardized case study company during the second year of operation (table 8.11). It includes taxes withheld by the company, such as sales tax, VAT and employee-borne labor taxes. These taxes are traditionally collected by the company from the consumer or employee on behalf of the tax agencies. Although they do not affect the income statements of the company, they add to the administrative burden of complying with the tax system and so are included in the tax payments measure.

The number of payments takes into account electronic filing. Where full electronic filing and payment is allowed and it is used by the majority of medium-size businesses, the tax is counted as paid once a year even if filings and payments are more frequent. For payments made through third parties, such as tax on interest paid by a financial institution or fuel tax paid by a fuel distributor, only one payment is included even if payments are more frequent.

Where two or more taxes or contributions are filed for and paid jointly using the same form, each of these joint payments is counted once. For example, if mandatory health insurance contributions and mandatory pension contributions are filed for and paid together, only one of these contributions would be included in the number of payments.

Time

Time is recorded in hours per year. The indicator measures the time taken to prepare, file and pay three major types of taxes and contributions: the corporate income tax, value added or sales tax, and labor taxes, including payroll taxes and social contributions. Preparation time includes the time to collect all information necessary to compute the tax payable and to calculate the amount payable. If separate accounting books must be kept for tax purposes—or separate calculations made-the time associated with these processes is included. This extra time is included only if the regular accounting work is not enough to fulfill the tax accounting requirements. Filing time includes the time to complete all necessarv tax return forms and file the relevant returns at the tax authority. Payment time considers the hours needed to make the payment online or in person. Where taxes and contributions are paid in person, the time includes delays while waiting.

Total tax and contribution rate

The total tax and contribution rate measures the amount of taxes and mandatory contributions borne by the business in the second year of operation, expressed as a share of commercial profit. Doing Business 2019 reports the total tax and contribution rate for calendar year 2017. The total amount of taxes and contributions borne is the sum of all the different taxes and contributions payable after accounting for allowable deductions and exemptions. The taxes withheld (such as personal income tax) or collected by the company and remitted to the tax authorities (such as VAT, sales tax or goods and service tax) but not borne by the company are excluded. The taxes included can be divided into five categories: profit or corporate income tax, social contributions and labor taxes paid by the employer (for which all mandatory contributions are included,

TABLE 8.11What do the paying taxesindicators measure?

Tax payments for a manufacturing company in 2017 (number per year adjusted for electronic and joint filing and payment)

Total number of taxes and contributions paid, including consumption taxes (value added tax, sales tax or goods and service tax)

Method and frequency of filing and payment

Time required to comply with three major taxes (hours per year)

Collecting information and computing the tax payable

Completing tax return forms, filing with proper agencies

Arranging payment or withholding

Preparing separate mandatory tax accounting books, if required

Total tax and contribution rate (% of profit before all taxes)

Profit or corporate income tax

Social contributions and labor taxes paid by the employer

Property and property transfer taxes

Dividend, capital gains and financial transactions taxes

Waste collection, vehicle, road and other taxes

Postfiling index

Compliance time of a VAT refund process

Time to receive a VAT refund

Compliance time of correcting an error in the corporate income tax return including compliance with an audit process if applicable

Time to complete a corporate income tax correction

even if paid to a private entity such as a requited pension fund), property taxes, turnover taxes and other taxes (such as municipal fees and vehicle taxes). Fuel taxes are no longer included in the total tax and contribution rate because of the difficulty of computing these taxes in a consistent way for all economies covered. The fuel tax amounts are in most cases very small, and measuring these amounts is often complicated because they depend on fuel consumption. Fuel taxes continue to be counted in the number of payments.

The total tax and contribution rate is designed to provide a comprehensive measure of the cost of all the taxes a business bears. It differs from the statutory tax rate, which merely provides the factor to be applied to the tax base. In computing the total tax and contribution rate, the actual tax or contribution payable is divided by commercial profit. Data for Iraq are provided as an example (table 8.12).

Commercial profit is essentially net profit before all taxes and contributions borne. It differs from the conventional profit before tax, reported in financial statements. In computing profit before tax, many of the taxes borne by a firm are deductible. In computing commercial profit, these taxes are not deductible. Commercial profit therefore presents a clear picture of the actual profit of a business before any of the taxes it bears in the course of the fiscal year.

Commercial profit is computed as sales minus cost of goods sold, minus gross salaries, minus administrative expenses, minus other expenses, minus provisions, plus capital gains (from the property sale) minus interest expense, plus interest income and minus commercial depreciation. To compute the commercial depreciation, a straight-line depreciation method is applied, with the following rates: 0% for the land, 5% for the building, 10% for the machinery, 33% for the computers, 20% for the office equipment, 20% for the truck and 10% for business development expenses. Commercial profit amounts to 59.4 times income per capita.

The methodology for calculating the total tax and contribution rate is broadly consistent with the Total Tax Contribution framework developed by PwC and the calculation within this framework for taxes borne. But while the work under-taken by PwC is usually based on data received from the largest companies in the economy, *Doing Business* focuses on a case study for a standardized medium-size company.

Postfiling index

The postfiling index is based on four components-time to comply with VAT refund, time to obtain VAT refund, time to comply with a corporate income tax correction and time to complete a corporate income tax correction. If both VAT and corporate income tax apply, the postfiling index is the simple average of the scores for each of the four components. If only VAT or corporate income tax applies, the postfiling index is the simple average of the scores for only the two components pertaining to the applicable tax. If neither VAT nor corporate income tax applies, the postfiling index is not included in the ranking of the ease of paying taxes.

The four components include the time to comply with and complete a tax audit

when applicable (see details below). The definition of a tax audit includes any interaction between the taxpayer and the tax authority post filing of the tax return and payment of the tax liability due, including informal inquiries, formal inquiries and formal tax audits to verify whether such taxpayers have correctly assessed and reported their tax liability and fulfilled other obligations.

The indicators are based on expanded case study assumptions.

Assumptions about the VAT refund process

- In June 2017, TaxpayerCo. makes a large capital purchase: one additional machine for manufacturing pots.
- The value of the machine is 65 times income per capita of the economy.
- Sales are equally spread per month (that is, 1,050 times income per capita divided by 12).
- Cost of goods sold are equally expensed per month (that is, 875 times income per capita divided by 12).
- The seller of the machinery is registered for VAT.
- Excess input VAT incurred in June will be fully recovered after four consecutive months if the VAT rate is the same for inputs, sales and the machine and the tax reporting period is every month.

TABLE 8.12 Computing the total tax and contribution rate for Iraq										
	Statutory rate r (%)	Taxable base <i>b</i> (ID)	Actual tax payable a = r x b (ID)	Commercial profit* c (ID)	Total tax and contribution rate t = a/c (%)					
Corporate income tax (taxable income)	15	452,461,855	67,869,278	453,188,210	14.98					
Employer paid—Social security contributions (taxable wages)	12	511,191,307	61,342,957	453,188,210	13.54					
Employee paid—Social security contributions (taxable wages)	5.00	511,191,307			Not included					
Stamp duty on contracts	Fixed fee	Varies	Small amount		Small amount					
Real Estate Ownership Transfer tax	0—6	Value of property	10,480,197	453,188,210	2.31					
Total			139,692,432		30.82					

Source: Doing Business database.

Note: Commercial profit is assumed to be 59.4 times income per capita. ID is Iraqi dinar.

* Profit before all taxes borne.

 Input VAT will exceed output VAT in June 2017 (table 8.13).

Assumptions about the corporate income tax correction process

- An error in the calculation of the income tax liability (for example, use of incorrect tax depreciation rates, or incorrectly treating an expense as tax deductible) leads to an incorrect income tax return and consequently an underpayment of corporate income tax.
- TaxpayerCo. discovered the error and voluntarily notified the tax authority of the error in the corporate income tax return.
- The value of the underpaid income tax liability is 5% of the corporate income tax liability due.
- TaxpayerCo. submits the corrected information after the deadline for submitting the annual tax return, but within the tax assessment period.

Time to comply with VAT refund

Time is recorded in hours. The indicator has two parts:

- The process of claiming a VAT refund. Time includes: time spent by TaxpayerCo. on gathering VAT information from internal sources, including time spent on any additional analysis of accounting information and calculating the VAT refund amount; time spent by TaxpayerCo. on preparing the VAT refund claim; time spent by TaxpayerCo. preparing any additional documents that are needed to substantiate the claim for the VAT refund; time spent submitting the VAT refund claim and additional documents if that submission is done separately from the submission of the standard VAT return; time spent making representation at the tax office if required; and time spent by TaxpayerCo. completing any other mandatory activities or tasks associated with the VAT refund (table 8.13).
- The process of a VAT audit. This is captured if companies with a request

TABLE 8.13 Computing the value of the VAT input tax credit for Albania										
VAT rate Output VAT Input VAT R R x Sales (R x A + R x E)										
Sales = ALL 37,398,864.84	20%	ALL 7,479,772.97								
Capital purchase (A) = ALL 27,782,013.88	20%		ALL 5,556,402.78							
Raw material expenses (B) = ALL 31,165,720.70	20%		ALL 6,233,144.14							
VAT refund (<i>R</i> x A + R x B) – (<i>R</i> x Sales)			ALL 4,309,773.95							

Source: Doing Business database.

Note: ALL is Albanian lek.

for a VAT cash refund due to a capital purchase are pooled into additional review in 50% or more of cases. Time includes: time spent by TaxpayerCo. on gathering information and preparing any documentation (information such as receipts, financial statements, pay stubs) as required by the tax auditor; time spent by TaxpayerCo. on submitting the documents requested by the auditor.

A total estimate of zero hours is recorded if the process of claiming a VAT refund is done automatically within the standard VAT return without the need to complete any additional section or part of the return, no additional documents or tasks are required as a result of the input tax credit and, in 50% or more of similar cases, the company is not subjected to an audit.

An estimate of half an hour is recorded for submission of documents if the submission is done electronically and is a matter of minutes. An estimate of zero hours is recorded in the case of a field audit if documents are submitted in person and at the taxpayer's premises.

In Kosovo, for example, taxpayers spend 27 hours complying with the process of claiming a VAT refund. Taxpayers request the VAT refund in the standard VAT return. Taxpayers spend two hours gathering information from internal sources and accounting records to calculate the

amount of the VAT refund. There is no additional time for preparing the refund claim because taxpayers indicate in the online VAT return that they want the outstanding VAT balance to be refunded. Taxpayers must also prepare and have available for review all purchase and sales invoices for the past three months, a business explanation of VAT overpayment for large purchases or investments, bank statements, any missing tax declaration and a copy of fiscal and VAT certificates. Taxpayers spend four hours preparing these additional documents. These documents are submitted electronically at the same time as the submission of the VAT return. Taxpayers must also appear in person at the tax office to explain the VAT refund claim and the reasons for the excess input VAT in the month of June. This takes three hours. Additionally, the claim for a VAT refund would trigger a full audit at the tax office. Taxpayers spend 16 hours preparing the documents requested by the auditor including purchase and sales invoices, bills, bank transactions, records on accounting software, tax returns and contracts. Taxpayers submit the documents to the auditor in person at the tax office (two hours for submission).

Time to obtain VAT refund

Time is recorded in weeks. Time measures the total waiting time to receive a VAT refund from the moment the request has been submitted. If companies with a request for a VAT cash refund due to a capital purchase are pooled into additional review in 50% or more of cases. time includes time to start the audit from the moment of claiming the VAT refund, time spent by TaxpayerCo. interacting with the auditor from the moment an audit begins until there are no further interactions between TaxpayerCo. and the auditor (including the various rounds of interactions between TaxpayerCo. and the auditor), time spent waiting for the tax auditor to issue the final audit decision from the moment TaxpaverCo. has submitted all relevant information and documents and there are no further interactions between TaxpaverCo, and the auditor and time spent waiting for the release of the VAT refund payment from the moment the final audit decision has been issued by the auditor.

Time also includes an average waiting time to submit the refund claim. The average waiting time to submit the refund claim is half a month if the VAT refund claim is filed monthly. The average waiting time to submit the refund claim is one month if the VAT refund claim is filed bimonthly. The average waiting time to submit the refund claim is one and a half months if the VAT refund claim is filed quarterly. The average waiting time to submit the refund claim is three months if the VAT refund claim is filed semi-annually. The average waiting time to submit the refund claim is six months if the VAT refund claim is filed annually.

Time includes the mandatory carry forward time before a VAT refund in cash can be paid. The carry forward time is zero if there is no mandatory carry forward period.

In Albania, for example, it takes 37 weeks to receive a VAT refund. The request for a VAT refund triggers an audit by the tax authorities. It takes four weeks for the tax authority to start the audit. Taxpayers spend 8.6 weeks interacting with the auditor and wait four weeks until the final assessment is issued. Taxpayers only receive the VAT refund after the audit is completed. Taxpayers wait five weeks for the release of the VAT refund payment. In Albania the taxpayers must carry forward the VAT refund for three consecutive VAT accounting periods (three months in the case of Albania) before a refund in cash is requested. The three months (13 weeks) carry forward period is included in the total time to receive a VAT refund. The VAT return is filed monthly and thus 0.5 month (2.1 weeks) is included in the total time to receive a VAT refund.

If an economy does not have a VAT, the economy will not be scored on the two indicators for a VAT refund processtime to comply with VAT refund and time to obtain VAT refund. This is the case in Bahrain. If an economy has a VAT and the purchase of a machine is not subject to VAT, the economy will not be scored on time to comply with VAT refund and time to obtain VAT refund. This is the case in Sierra Leone. If an economy has a VAT that was introduced in calendar year 2017 and there is not sufficient data to assess the refund process, the economy will not be scored on time to comply with VAT refund and time to obtain VAT refund.

If an economy has a VAT but the ability to claim a refund is restricted to specific categories of taxpayers that do not include the case study company, the economy is assigned a score of 0 for time to comply with VAT refund and time to obtain VAT refund. In Bolivia, for example, only exporters are eligible to request a VAT refund. As a result, Bolivia receives a score of O for time to comply with VAT refund and time to obtain VAT refund. If an economy has a VAT and the case study company is eligible to claim a refund but cash refunds do not occur in practice, the economy is assigned a score of 0 for time to comply with VAT refund and time to obtain VAT refund. This is the case in Central African Republic. If an economy has a VAT but there is no refund mechanism in place, the economy is assigned a score of 0 for time to comply with VAT refund and

time to obtain VAT refund. This is the case in Sudan. If an economy has a VAT but input tax on a capital purchase is a cost on the business, the economy is scored 0 for time to comply with VAT refund and time to obtain VAT refund. This is the case in Myanmar.

Time to comply with a corporate income tax correction

Time is recorded in hours. The indicator has two parts:

- The process of notifying the tax authorities of the error, amending the return and making additional payment. Time includes: time spent by TaxpayerCo. gathering information and preparing the documents required to notify the tax authorities; time spent by TaxpayerCo. in submitting the documents; and time spent by TaxpayerCo. in making the additional tax payment if the payment is done separately from the submission of the amended corporate income tax return.
- The process of complying with a corporate income tax correction. This is captured if companies that had a case of self-reporting an error in the corporate income tax return resulting in an underpayment of the corporate income tax due liability were included in the pool of companies that were exposed to additional review in 25% or more of cases. The threshold used for assessing the corporate income tax audit is lower than the threshold used in the case of the VAT cash refund. This is because the case study scenario of self-reporting an error in the corporate income tax return and resulting in an underpayment of the tax liability should only be an issue among a small sample of companies selected for a tax audit. On the contrary to the VAT cash refund, it is common that a one-time request for a VAT cash refund be exposed to a tax audit. Time includes: time spent by TaxpayerCo. on gathering information and preparing any documentation (information such as

receipts, financial statements, pay stubs) as required by the tax auditor; and time spent by TaxpayerCo. in submitting the documents requested by the auditor.

An estimate of half an hour is recorded for submission of documents or payment of the income tax liability due if the submission or payment is done electronically in several minutes. An estimate of zero hours is recorded in the case of a field audit if documents are submitted in person and at the taxpayer's premises.

In the Slovak Republic, for example, taxpayers would submit an amended corporate income tax return electronically. It takes taxpayers one hour to correct the error in the return, half an hour to submit the amended return online and half an hour to make the additional payment online. Amending a corporate income tax return per the case study scenario in the Slovak Republic would not be subject to additional review. This brings the total compliance time to two hours.

Time to complete a corporate income tax correction

Time is recorded in weeks. Time includes the time to start an audit from the moment the tax authority has been notified of the error in the corporate income tax return, time spent by TaxpaverCo. interacting with the auditor from the moment an audit begins until there are no further interactions between TaxpaverCo, and the auditor (including the various rounds of interactions between TaxpayerCo. and the auditor), and time spent waiting for the tax auditor to issue the final tax assessment from the moment TaxpayerCo. has submitted all relevant information and documents and there are no further interactions between TaxpayerCo. and the auditor.

Time to complete a corporate income tax correction is recorded as zero if less than 25% of companies will not go through an additional review. In Switzerland, for example, taxpayers with an amended corporate income tax return per the case study scenario are subject to a single-issue audit conducted at the taxpayer's premises. Taxpayers wait 30 days (4.28 weeks) until the tax authority starts the audit and interact for a total of four days (0.57 weeks) with the auditor and wait for four weeks until the final assessment is issued by the auditor, resulting in a total of 8.86 weeks to complete a corporate income tax correction.

If an economy does not levy corporate income tax, the economy will not be scored on the two indicators: time to comply with a corporate income tax correction and time to complete a corporate income tax correction. This is the case in Vanuatu.

An economy receives a "no practice" mark on the payments, time, total tax and contribution rate and postfiling index indicators if the economy does not levy any taxes or mandatory contributions.

REFORMS

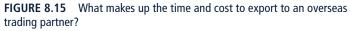
The paying taxes indicator set tracks changes related to the different taxes and mandatory contributions that a mediumsize company must pay in a given year, the administrative burden of paying taxes and contributions and the administrative burden of complying with two postfiling processes (VAT refund, and tax audit) per calendar year. Depending on the impact on the data, certain changes are classified as reforms and listed in the summaries of Doing Business reforms in 2017/18 section of the report in order to acknowledge the implementation of significant changes. Reforms are divided into two types: those that make it easier to do business and those changes that make it more difficult to do business. The paying taxes indicator set uses one criterion to recognize a reform.

The aggregate gap on the overall score of the indicator set is used to assess the impact of data changes. Any data update that leads to a change of 2% or more on the score gap is classified as a reform, except when the change is the result of automatic official fee indexation to a price or wage index (for more details, see the chapter on the ease of doing business score and ease of doing business ranking). For example, if the implementation of a new electronic system for filing or paying one of the three major taxes (corporate income tax, VAT, labor taxes and mandatory contributions) reduces the time or the number of payments in a way that the overall gap decreases by 2% or more, such change is classified as a reform. Alternatively, minor updates to tax rates or fixed charges or other smaller changes in the indicators that have an aggregate impact less than 2% on the gap are not classified as a reform, but their impact is still reflected on the most updated indicators for this indicator set.

The data details on paying taxes can be found for each economy at http://www .doingbusiness.org. This methodology was developed by Djankov and others (2010).

TRADING ACROSS BORDERS

Doing Business records the time and cost associated with the logistical process of exporting and importing goods. Doing Business measures the time and cost (excluding tariffs) associated with three sets of procedures-documentary compliance, border compliance and domestic transport-within the overall process of exporting or importing a shipment of goods. Figure 8.15, using the example of Brazil (as exporter) and China (as importer), shows the process of exporting a shipment from a warehouse in the origin economy to a warehouse in an overseas trading partner through a port. Figure 8.16, using the example of Kenya (as exporter) and Uganda (as importer), shows the process of exporting a shipment from a warehouse in the origin economy to a warehouse in a regional trading partner through a land border. The ranking of economies





Source: Doing Business database.





Source: Doing Business database.

on the ease of trading across borders is determined by sorting their scores for trading across borders. These scores are the simple average of the scores for the time and cost for documentary compliance and border compliance to export and import (figure 8.17).

Although Doing Business collects and publishes data on the time and cost for domestic transport, it does not use these data in calculating the score for trading across borders or the ranking on the ease of trading across borders. The main reason for this is that the time and cost for domestic transport are affected by many external factors—such as the geography and topography of the transit territory, road capacity and general infrastructure, proximity to the nearest port or border, and the location of warehouses where the traded goods are stored—and so are not directly influenced by an economy's trade policies and reforms.

The data on trading across borders are gathered through a questionnaire administered to local freight forwarders, customs brokers, port authorities and traders.

If an economy has no formal, large-scale, private sector cross-border trade taking place as a result of government restrictions, armed conflict or a natural disaster, it is considered a "no practice" economy. A "no practice" economy receives a score of 0 for all the trading across borders indicators.

Assumptions of the case study

To make the data comparable across economies, several assumptions are made about the traded goods and the transactions:

 For each of the 190 economies covered by *Doing Business*, it is assumed that a shipment is located in a warehouse in the largest business city of the exporting economy and travels to a warehouse in the largest business city of the importing economy. For 11 economies the data are also collected, under the same case study assumptions, for the second largest business city (table 8A.1).

The import and export case studies assume different traded products. It is assumed that each economy imports a standardized shipment of 15 metric tons of containerized auto parts (HS 8708) from its natural import partner-the economy from which it imports the largest value (price times quantity) of auto parts. It is assumed that each economy exports the product of its comparative advantage (defined by the largest export value) to its natural export partner-the economy that is the largest purchaser of this product. Precious metal and gems, mineral fuels, oil products, live animals, residues and waste of foods and products as well as pharmaceuticals are excluded from the list of possible export products, however, and in these cases the second largest

FIGURE 8.17 Trading across borders: time and cost to export and import



Note: The time and cost for domestic transport and the number of documents to export and import are measured but do not count for the rankings.

product category is considered as needed.⁸

- A shipment is a unit of trade. Export shipments do not necessarily need to be containerized, while import shipments of auto parts are assumed to be containerized.
- If fees are determined by the value of the shipment, the value is assumed to be \$50,000.
- The product is new, not secondhand or used merchandise.
- The exporting/importing firm hires and pays for a freight forwarder or customs broker (or both) and pays for all costs related to domestic transport, clearance and mandatory inspections by customs and other agencies, port or border handling, documentary compliance fees and the like.
- The mode of transport is the one most widely used for the chosen export or import product and the trading partner, as is the seaport or land border crossing.
- All electronic submissions of information requested by any government agency in connection with the shipment are considered to be documents obtained, prepared and submitted during the export or import process.
- A port or border is defined as a place (seaport or land border crossing) where merchandise can enter or leave an economy.
- Government agencies considered relevant are agencies such as customs, port authorities, road police, border guards, standardization agencies, ministries or departments of agriculture or industry, national security agencies, central banks and any other government authorities.

Time

Time is measured in hours, and 1 day is 24 hours (for example, 22 days are recorded as 22 × 24 = 528 hours). If customs clearance takes 7.5 hours, the data are recorded as is. Alternatively, suppose that documents are submitted to a customs agency at 8:00 a.m., are processed overnight and can be picked up at 8:00 a.m. the next day. In this case the time for customs clearance would be recorded as 24 hours because the actual procedure took 24 hours.

Cost

Insurance cost and informal payments for which no receipt is issued are excluded from the costs recorded. Costs are reported in U.S. dollars. Contributors are asked to convert local currency into U.S. dollars based on the exchange rate prevailing on the day they answer the questionnaire. Contributors are private sector experts in international trade logistics and are informed about exchange rates and their movements.

Documentary compliance

Documentary compliance captures the time and cost associated with compliance with the documentary requirements of all government agencies of the origin economy, the destination economy and any transit economies (table 8.14). The aim is to measure the total burden of preparing the bundle of documents that will enable completion of the international trade for the product and partner pair assumed in the case study. As a shipment moves from Mumbai to New York City, for example, the freight forwarder must prepare and submit documents to the customs agency in India, to the port authorities in Mumbai and to the customs agency in the United States.

The time and cost for documentary compliance include the time and cost for obtaining documents (such as time spent to get the document issued and stamped); preparing documents (such as time spent gathering information to complete the customs declaration or certificate of origin); processing documents (such as time spent waiting for the relevant authority to issue a phytosanitary certificate); presenting documents (such as time spent showing a port terminal receipt to port authorities); and submitting documents (such as time spent submitting a customs declaration to the customs agency in person or electronically).

All electronic or paper submissions of information requested by any government agency in connection with the shipment are considered to be documents obtained, prepared and submitted during the export or import process. All documents prepared by the freight forwarder or customs broker for the product and partner pair assumed in the case study are included regardless of whether they are required by law or in practice. Any documents prepared and submitted so as to get access to

TABLE 8.14What do the indicators on the time and cost to export and import cover?Documentary compliance

Obtaining, preparing and submitting documents during transport, clearance, inspections and port or border handling in origin economy

Obtaining, preparing and submitting documents required by destination economy and any transit economies

Covers all documents required by law and in practice, including electronic submissions of information

Border compliance

Customs clearance and inspections by customs

Inspections by other agencies (if applied to more than 20% of shipments)

Port or border handling at most widely used port or border of economy

Domestic transport

Loading and unloading of shipment at warehouse or border

Transport by most widely used mode between warehouse and border

Transport by most widely used mode between border and warehouse

Traffic delays and road police checks while shipment is en route

preferential treatment—for example, a certificate of origin—are included in the calculation of the time and cost for documentary compliance. Any documents prepared and submitted because of a perception that they ease the passage of the shipment are also included (for example, freight forwarders may prepare a packing list because in their experience this reduces the probability of physical or other intrusive inspections).

In addition, any documents that are mandatory for exporting or importing are included in the calculation of time and cost. Documents that need to be obtained only once are not counted, however. And *Doing Business* does not include documents needed to produce and sell in the domestic market—such as certificates of third-party safety standards testing that may be required to sell toys domestically—unless a government agency needs to see these documents during the export process.

Border compliance

Border compliance captures the time and cost associated with compliance with the economy's customs regulations and with regulations relating to other inspections that are mandatory in order for the shipment to cross the economy's border, as well as the time and cost for handling that takes place at its port or border. The time and cost for this segment include time and cost for customs clearance and inspection procedures conducted by other agencies. For example, the time and cost for conducting a phytosanitary inspection would be included here.

The computation of border compliance time and cost depends on where the border compliance procedures take place, who requires and conducts the procedures and what is the probability that inspections will be conducted. If all customs clearance and other inspections take place at the port or border at the same time, the time estimate for border compliance takes this simultaneity into account. It is entirely possible that the border compliance time and cost could be negligible or zero, as in the case of trade between members of the European Union or other customs unions.

If some or all customs or other inspections take place at other locations, the time and cost for these procedures are added to the time and cost for those that take place at the port or border. In Kazakhstan, for example, all customs clearance and inspections take place at a customs post in Almaty that is not at the land border between Kazakhstan and China. In this case border compliance time is the sum of the time spent at the terminal in Almaty and the handling time at the border.

Doing Business asks contributors to estimate the time and cost for clearance and inspections by customs agenciesdefined as documentary and physical inspections for the purpose of calculating duties by verifying product classification, confirming quantity, determining origin and checking the veracity of other information on the customs declaration. (This category includes all inspections aimed at preventing smuggling.) These are clearance and inspection procedures that take place in the majority of cases and thus are considered the "standard" case. The time and cost estimates capture the efficiency of the customs agency of the economy.

Doing Business also asks contributors to estimate the total time and cost for clearance and inspections by customs and all other agencies for the specified product. These estimates account for inspections related to health, safety, phytosanitary standards, conformity and the like, and thus capture the efficiency of agencies that require and conduct these additional inspections.

If inspections by agencies other than customs are conducted in 20% or fewer cases, the border compliance time and cost measures take into account only clearance and inspections by customs (the standard case). If inspections by other agencies take place in more than 20% of cases, the time and cost measures account for clearance and inspections by all agencies. Different types of inspections may take place with different probabilities—for example, scanning may take place in 100% of cases while physical inspection occurs in 5% of cases. In situations like this, Doing Business would count the time only for scanning because it happens in more than 20% of cases while physical inspection does not. The border compliance time and cost for an economy do not include the time and cost for compliance with the regulations of any other economy.

Domestic transport

Domestic transport captures the time and cost associated with transporting the shipment from a warehouse in the largest business city of the economy to the most widely used seaport or land border of the economy. For 11 economies the data are also collected for the second largest business city (table 8A.1). This set of procedures captures the time for (and cost of) the actual transport; any traffic delays and road police checks; as well as time spent on loading or unloading at the warehouse or border. For a coastal economy with an overseas trading partner, domestic transport captures the time and cost from the loading of the shipment at the warehouse until the shipment reaches the economy's port (figure 8.15). For an economy trading through a land border, domestic transport captures the time and cost from the loading of the shipment at the warehouse until the shipment reaches the economy's land border (figure 8.16).

The time and cost estimates are based on the most widely used mode of transport (truck, train) and the most widely used route (road, border posts) as reported by contributors. The time and cost estimates are based on the mode and route chosen by the majority of contributors. For the 11 economies for which data are collected for both the largest and the second largest business city, *Doing Business* allows the most widely used route and the most widely used mode of transport to be different for the two cities. For example, shipments from Delhi are transported by train to Mundra port for export, while shipments from Mumbai travel by truck to Nhava Sheva port to be exported.

In the export case study, as noted, Doing Business does not assume a containerized shipment, and time and cost estimates may be based on the transport of 15 tons of noncontainerized products. In the import case study auto parts are assumed to be containerized. In the cases where cargo is containerized, the time and cost for transport and other procedures are based on a shipment consisting of homogeneous cargo belonging to a single Harmonized System (HS) classification code. This assumption is particularly important for inspections, because shipments of homogeneous products are often subject to fewer and shorter inspections than shipments of products belonging to various HS codes.

In some cases the shipment travels from the warehouse to a customs post or terminal for clearance or inspections and then travels onward to the port or border. In these cases the domestic transport time is the sum of the time for both transport segments. The time and cost for clearance or inspections are included in the measures for border compliance, however, not in those for domestic transport.

REFORMS

The trading across borders indicator set records the time and cost associated with the logistical process of exporting and importing goods every year. Depending on the impact on the data, certain changes are classified as reforms and listed in the summaries of *Doing Business* reforms in 2017/18 section of the report in order to acknowledge the implementation of significant changes. Reforms are divided into two types: those that make it easier to do business and those changes that make it more difficult to do business. The trading across borders indicator set uses a standard criterion to recognize a reform.

The aggregate gap on the overall score of the indicator set is used to assess the impact of data changes. Any data update that leads to a change of 2% or more on the score gap is classified as a reform, except when the change is the result of automatic official fee indexation to a price or wage index (for more details, see the chapter on the ease of doing business score and ease of doing business ranking). For example, if the implementation of a single window system reduces time or cost in a way that the overall gap decreases by 2% or more, such change is classified as a reform. Minor fee updates or other small changes on the indicators that have an aggregate impact of less than 2% on the gap are not classified as a reform, yet, but their impact is still reflected on the most updated indicators for this indicator set.

The data details on trading across borders can be found for each economy at http:// www.doingbusiness.org. This methodology was initially developed by Djankov and others (2008) and was revised in 2015.

ENFORCING CONTRACTS

Doing Business measures the time and cost for resolving a commercial dispute through a local first-instance court (table 8.15) and the quality of judicial processes index, evaluating whether each economy has adopted a series of good practices that promote quality and efficiency in the court system. The data are collected through study of the codes of civil procedure and other court regulations as well as questionnaires completed by local litigation lawyers and judges. The ranking of economies on the ease of enforcing contracts is determined by sorting their scores for enforcing contracts. These scores are the simple

TABLE 8.15 What do the indicators on the efficiency of resolving a commercial dispute measure?

Time required to enforce a contract through the courts (calendar days)
Time to file and serve the case
Time for trial and to obtain the judgment
Time to enforce the judgment
Cost required to enforce a contract through the courts (% of claim value)
Average attorney fees
Court costs
Enforcement costs

average of the scores for each of the component indicators (figure 8.18).

EFFICIENCY OF RESOLVING A COMMERCIAL DISPUTE

The data on time and cost are built by following the step-by-step evolution of a commercial sale dispute (figure 8.19). The data are collected for a specific court for each city covered, under the assumptions about the case described below. The "competent court" is the one with jurisdiction over disputes worth 200% of income per capita or \$5,000, whichever is greater. Whenever more than one court has original jurisdiction over a case comparable to the standardized case study, the data are collected based

FIGURE 8.18 Enforcing contracts: efficiency and quality of commercial dispute resolution



FIGURE 8.19 What are the time and cost to resolve a commercial dispute through a local first-instance court?



on the court that would be used by litigants in the majority of cases. The name of the relevant court in each economy is published on the *Doing Business* website at http://www.doingbusiness.org/data /exploretopics/enforcing-contracts. For the 11 economies for which the data are also collected for the second largest business city, the name of the relevant court in that city is given as well.

Assumptions about the case

- The value of the claim is equal to 200% of the economy's income per capita or \$5,000, whichever is greater.
- The dispute concerns a lawful transaction between two businesses (Seller and Buver), both located in the economy's largest business city. For 11 economies the data are also collected for the second largest business city (table 8A.1). Pursuant to a contract between the businesses, Seller sells some custom-made furniture to Buyer worth 200% of the economy's income per capita or \$5,000, whichever is greater. After Seller delivers the goods to Buyer, Buyer refuses to pay the contract price, alleging that the goods are not of adequate quality. Because they were custom-made, Seller is unable to sell them to anyone else.
- Seller (the plaintiff) sues Buyer (the defendant) to recover the amount

under the sales agreement. The dispute is brought before the court located in the economy's largest business city with jurisdiction over commercial cases worth 200% of income per capita or \$5,000, whichever is greater. As noted, for 11 economies the data are also collected for the second largest business city.

- At the outset of the dispute, Seller decides to attach Buyer's movable assets (for example, office equipment and vehicles) because Seller fears that Buyer may hide its assets or otherwise become insolvent.
- The claim is disputed on the merits because of Buyer's allegation that the quality of the goods was not adequate. Because the court cannot decide the case on the basis of documentary evidence or legal title alone, an expert opinion is given on the quality of the goods. If it is standard practice in the economy for each party to call its own expert witness, the parties each call one expert witness. If it is standard practice for the judge to appoint an independent expert, the judge does so. In this case the judge does not allow opposing expert testimony.
- Following the expert opinion, the judge decides that the goods delivered by Seller were of adequate quality and that Buyer must pay the contract price. The judge thus renders a final judgment that is 100% in favor of Seller.
- Buyer does not appeal the judgment. Seller decides to start enforcing the judgment as soon as the time allocated by law for appeal lapses.
- Seller takes all required steps for prompt enforcement of the judgment. The money is successfully collected through a public sale of Buyer's movable assets (for example, office equipment and vehicles). It is assumed that Buyer does not have any money on her/his bank account, making it impossible for the judgment to be enforced through a seizure of the Buyer's accounts.

Time

Time is recorded in calendar days. counted from the moment Seller decides to file the lawsuit in court until payment. This includes both the days when actions take place and the waiting periods in between. The average duration of the following three different stages of dispute resolution is recorded: (i) filing and service; (ii) trial and judgment; and (iii) enforcement. Time is recorded considering the case study assumptions detailed above and only as applicable to the competent court. Time is recorded in practice. regardless of time limits set by law if such time limits are not respected in the majority of cases.

The filing and service phase includes:

- The time for Seller to try and obtain payment out of court through a nonlitigious demand letter, including the time to prepare the letter and the deadline that would be provided to Buyer to comply.
- The time necessary for a local lawyer to write the initial complaint and gather all supporting documents needed for filing, including authenticating or notarizing them, if required.
- The time necessary to file the complaint at the court.
- The time necessary for Buyer to be served, including the processing time at the court and the waiting periods between unsuccessful attempts if more than one attempt is usually required.

The trial and judgment phase includes:

- The time between the moment the case is served on Buyer and the moment a pre-trial conference is held, if such pre-trial conference is part of the case management techniques used by the competent court.
- The time between the pre-trial conference and the first hearing, if a pre-trial conference is part of the case management techniques used by the competent court. If not, the time between the moment the case is

served on Buyer and the moment the first hearing is held.

- The time to conduct all trial activities, including exchanges of briefs and evidence, multiple hearings, waiting times in between hearings and obtaining an expert opinion.
- The time necessary for the judge to issue a written final judgment once the evidence period has closed.
- The time limit for appeal.

The enforcement phase includes:

- The time it takes to obtain an enforceable copy of the judgment and contact the relevant enforcement office.
- The time it takes to locate, identify, seize and transport the losing party's movable assets (including the time necessary to obtain an order from the court to attach and seize the assets, if applicable).
- The time it takes to advertise, organize and hold the auction. If more than one auction would usually be required to fully recover the value of claim in a case comparable to the standardized case study, then the time between multiple auction attempts is recorded.
- The time it takes for the winning party to fully recover the value of the claim once the auction is successfully completed.

Cost

Cost is recorded as a percentage of the claim value, assumed to be equivalent to 200% of income per capita or \$5,000, whichever is greater. Three types of costs are recorded: average attorney fees, court costs and enforcement costs.

Average attorney fees are the fees that Seller (plaintiff) must advance to a local attorney to represent Seller in the standardized case, regardless of final reimbursement. Court costs include all costs that Seller (plaintiff) must advance to the court, regardless of the final cost borne by Seller. Court costs include the fees that the parties must pay to obtain an expert opinion, regardless of whether they are paid to the court or to the expert directly. Enforcement costs are all costs that Seller (plaintiff) must advance to enforce the judgment through a public sale of Buyer's movable assets, regardless of the final cost borne by Seller. Bribes are not taken into account.

QUALITY OF JUDICIAL PROCESSES

The quality of judicial processes index measures whether each economy has adopted a series of good practices in its court system in four areas: court structure and proceedings, case management, court automation and alternative dispute resolution (table 8.16).

Court structure and proceedings index

The court structure and proceedings index has five components:

- Whether a specialized commercial court, section or division dedicated solely to hearing commercial cases is in place. A score of 1.5 is assigned if yes; 0 if no.
- Whether a small claims court and/or a fast-track procedure for small claims is in place. A score of 1 is assigned if such a court or procedure is in place, it is applicable to all civil cases and the law sets a cap on the value of cases that can be handled through this court or procedure. The point is assigned only if this court applies a simplified procedure or if the procedure for small claims is simplified. An additional score of 0.5 is assigned if parties can represent themselves before this court or during this procedure. If no small claims court or fast-track procedure is in place, a score of O is assigned.
- Whether plaintiffs can obtain pretrial attachment of the defendant's movable assets if they fear the assets may be moved out of the jurisdiction or otherwise dissipated. A score of 1 is assigned if yes; 0 if no.

TABLE 8.16What does the quality ofjudicial processes index measure?

Court structure and proceedings index (-1–5)

Availability of specialized commercial court, division or section (0-1.5)

Availability of small claims court and/or simplified procedure for small claims (0–1.5) $\,$

Availability of pretrial attachment (0–1)

Criteria used to assign cases to judges (0–1) Evidentiary weight of woman's testimony (-1–0)

Case management index (0-6)

Regulations setting time standards for key court events $\left(0{-}1\right)$

Regulations on adjournments and continuances (0-1)

Availability of performance measurement reports (0-1)

Availability of pretrial conference (0-1)

Availability of electronic case management system for judges (0-1)

Availability of electronic case management system for lawyers (0–1)

Court automation index (0–4)

Ability to file initial complaint electronically (0-1)

Ability to serve initial complaint electronically (0-1)

Ability to pay court fees electronically (0-1)

Publication of judgments (0-1)

Alternative dispute resolution index (0-3)

Arbitration (0–1.5)

Voluntary mediation and/or conciliation (0–1.5)

Quality of judicial processes index (0-18)

Sum of the court structure and proceedings, case management, court automation and alternative dispute resolution indices

- Whether cases are assigned randomly and automatically to judges throughout the competent court. A score of 1 is assigned if the assignment of cases is random and automated; 0.5 if it is random but not automated; 0 if it is neither random nor automated.
- Whether a woman's testimony carries the same evidentiary weight in court as a man's. A score of -1 is assigned if the law differentiates between the evidentiary value of a woman's testimony and that of a man in any type of civil case, including family cases; 0 if it does not.

The index ranges from -1 to 5, with higher values indicating a more sophisticated and streamlined court structure. In Bosnia and Herzegovina, for example, a specialized commercial court is in place (a score of 1.5), and small claims can be resolved through a dedicated division in which self-representation is allowed (a score of 1.5). Plaintiffs can obtain pretrial attachment of the defendant's movable assets if they fear dissipation during trial (a score of 1). Cases are assigned randomly through an electronic case management system (a score of 1). A woman's testimony carries the same evidentiary weight in court as a man's (a score of 0). Adding these numbers gives Bosnia and Herzegovina a score of 5 on the court structure and proceedings index.

Case management index

The case management index has six components:

- Whether any of the applicable laws or regulations on civil procedure contain time standards for at least three of the following key court events: (i) service of process; (ii) first hearing; (iii) filing of the statement of defense; (iv) completion of the evidence period; (v) filing of testimony by expert; and (vi) submission of the final judgment. A score of 1 is assigned if such time standards are available and respected in more than 50% of cases; 0.5 if they are available but not respected in more than 50% of cases: 0 if there are time standards for less than three of these key court events or for none.
- Whether there are any laws regulating the maximum number of adjournments or continuances that can be granted, whether adjournments are limited by law to unforeseen and exceptional circumstances and whether these rules are respected in more than 50% of cases. A score of 1 is assigned if all three conditions are met; 0.5 if only two of the three conditions are met; 0 if only one of the conditions is met or if none are.
- Whether there are any publicly available performance measurement

reports about the competent court to monitor the court's performance, to track the progress of cases through the court and to ensure compliance with established time standards. A score of 1 is assigned if at least two of the following four reports are made publicly available: (i) time to disposition report (measuring the time the court takes to dispose/adjudicate its cases); (ii) clearance rate report (measuring the number of cases resolved versus the number of incoming cases); (iii) age of pending cases report (providing a snapshot of all pending cases according to case type, case age, last action held and next action scheduled); and (iv) single case progress report (providing a snapshot of the status of one single case). A score of O is assigned if only one of these reports is available or if none are.

- Whether a pretrial conference is among the case management techniques used in practice before the competent court and at least three of the following issues are discussed during the pretrial conference: (i) scheduling (including the time frame for filing motions and other documents with the court); (ii) case complexity and projected length of trial; (iii) possibility of settlement or alternative dispute resolution; (iv) exchange of witness lists; (v) evidence; (vi) jurisdiction and other procedural issues; and (vii) narrowing down of contentious issues. A score of 1 is assigned if a pretrial conference in which at least three of these events are discussed is held within the competent court; 0 if not.
- Whether judges within the competent court can use an electronic case management system for at least four of the following purposes: (i) to access laws, regulations and case law; (ii) to automatically generate a hearing schedule for all cases on their docket; (iii) to send notifications (for example, e-mails) to lawyers; (iv)

to track the status of a case on their docket; (v) to view and manage case documents (briefs, motions); (vi) to assist in writing judgments; (vii) to semiautomatically generate court orders; and (viii) to view court orders and judgments in a particular case. A score of 1 is assigned if an electronic case management system is available that judges can use for at least four of these purposes; 0 if not.

 Whether lawyers can use an electronic case management system for at least four of the following purposes: (i) to access laws, regulations and case law; (ii) to access forms to be submitted to the court; (iii) to receive notifications (for example, e-mails); (iv) to track the status of a case: (v) to view and manage case documents (briefs, motions); (vi) to file briefs and documents with the court; and (vii) to view court orders and decisions in a particular case. A score of 1 is assigned if an electronic case management system that lawyers can use for at least four of these purposes is available; 0 if not.

The index ranges from 0 to 6, with higher values indicating a more qualitative and efficient case management system. In Australia, for example, time standards for at least three key court events are established in applicable civil procedure instruments and are respected in more than 50% of cases (a score of 1). The law stipulates that adjournments can be granted only for unforeseen and exceptional circumstances and this rule is respected in more than 50% of cases (a score of 0.5). A time to disposition report, a clearance rate report and an age of pending cases report can be generated about the competent court (a score of 1). A pretrial conference is among the case management techniques used before the District Court of New South Wales (a score of 1). An electronic case management system satisfying the criteria outlined above is available to judges (a score of 1) and to lawyers (a score of 1). Adding these

numbers gives Australia a score of 5.5 on the case management index, the highest score attained by any economy on this index.

Court automation index

The court automation index has four components:

- Whether the initial complaint can be filed electronically through a dedicated platform (not e-mail or fax) within the competent court. A score of 1 is assigned if such a platform is available and litigants are not required to follow up with a hard copy of the complaint; O if not. Electronic filing is acknowledged regardless of the percentage of users, as long as no additional in-person interactions are required, and local experts have used it enough to be able to confirm that it is fully functional.
- Whether the initial complaint can be served on the defendant electronically, through a dedicated system or by e-mail, fax or short message service (SMS), for cases filed before the competent court. A score of 1 is assigned if electronic service is available and no further service of process is required; 0 if not. Electronic service is acknowledged regardless of the percentage of users, as long as no additional in-person interactions are required, and local experts have used it enough to be able to confirm that it is fully functional.
- Whether court fees can be paid electronically for cases filed before the competent court, either through a dedicated platform or through online banking. A score of 1 is assigned if fees can be paid electronically and litigants are not required to follow-up with a hard copy of the receipt or produce a stamped copy of the receipt; 0 if not. Electronic payment is acknowledged regardless of the percentage of users, as long as no additional in-person interactions are required, and local experts have used it enough to be able to confirm that it is fully functional.

 Whether judgments rendered by local courts are made available to the general public through publication in official gazettes, in newspapers or on the internet. A score of 1 is assigned if judgments rendered in commercial cases at all levels are made available to the general public; 0.5 if only judgments rendered at the appeal and supreme court level are made available to the general public; 0 in all other instances. No points are awarded if judgments need to be individually requested from the court, or if the case number or parties' details are required in order to obtain a copy of a judgment.

The index ranges from 0 to 4, with higher values indicating a more automated, efficient and transparent court system. In Estonia, for example, the initial summons can be filed online (a score of 1), it can be served on the defendant electronically (a score of 1), and court fees can be paid electronically as well (a score of 1). In addition, judgments in commercial cases at all levels are made publicly available through the internet (a score of 1). Adding these numbers gives Estonia a score of 4 on the court automation index.

Alternative dispute resolution index

The alternative dispute resolution index has six components:

- Whether domestic commercial arbitration is governed by a consolidated law or consolidated chapter or section of the applicable code of civil procedure encompassing substantially all its aspects. A score of 0.5 is assigned if yes; 0 if no.
- Whether commercial disputes of all kinds—aside from those dealing with public order, public policy, bankruptcy, consumer rights, employment issues or intellectual property—can be submitted to arbitration. A score of 0.5 is assigned if yes; 0 if no.
- Whether valid arbitration clauses or agreements are enforced by local

courts in more than 50% of cases. A score of 0.5 is assigned if yes; 0 if no.

- Whether voluntary mediation, conciliation or both are a recognized way of resolving commercial disputes. A score of 0.5 is assigned if yes; 0 if no.
- Whether voluntary mediation, conciliation or both are governed by a consolidated law or consolidated chapter or section of the applicable code of civil procedure encompassing substantially all their aspects. A score of 0.5 is assigned if yes; 0 if no.
- Whether there are any financial incentives for parties to attempt mediation or conciliation (for example, if mediation or conciliation is successful, a refund of court filing fees, an income tax credit or the like). A score of 0.5 is assigned if yes; 0 if no.

The index ranges from 0 to 3, with higher values associated with greater availability of alternative dispute resolution mechanisms. In Israel, for example, arbitration is regulated through a dedicated statute (a score of 0.5), all relevant commercial disputes can be submitted to arbitration (a score of 0.5), and valid arbitration clauses are usually enforced by the courts (a score of 0.5). Voluntary mediation is a recognized way of resolving commercial disputes (a score of 0.5), it is regulated through a dedicated statute (a score of 0.5), and part of the filing fees is reimbursed if the process is successful (a score of 0.5). Adding these numbers gives Israel a score of 3 on the alternative dispute resolution index.

Quality of judicial processes index

The quality of judicial processes index is the sum of the scores on the court structure and proceedings, case management, court automation and alternative dispute resolution indices. The index ranges from 0 to 18, with higher values indicating better and more efficient judicial processes.

REFORMS

The enforcing contracts indicator set tracks changes related to the efficiency and quality of commercial dispute resolution systems every year. Depending on the impact on the data, certain changes are classified as reforms and listed in the summaries of *Doing Business* reforms in 2017/18 section of the report. Reforms are divided into two types: those that make it easier to do business and those changes that make it more difficult to do business. The enforcing contracts indicator set uses three criteria to recognize a reform.

First, changes in laws and regulations that have any impact on the economy's score on the quality of judicial processes index are classified as reforms. Examples of reforms impacting the quality of judicial processes index include measures to introduce electronic filing of the initial complaint, the creation of a commercial court or division, or the introduction of dedicated systems to resolve small claims. Changes affecting the quality of judicial processes index can be different in magnitude and scope and still be considered a reform. For example, implementing a new electronic case management system for the use of judges and lawyers represents a reform with a 2-point increase in the index, while introducing incentives for the parties to use mediation represents a reform with a 0.5-point increase in the index.

Second, changes that have an impact on the time and cost to resolve a dispute may also be classified as reforms depending on the magnitude of the changes. According to the enforcing contracts methodology, any updates in legislation leading to a change of 2% or more on the score gap, except when the change is the result of automatic official fee indexation to a price or wage index (for more details, see the chapter on the ease of doing business score and ease of doing business ranking) of the time and cost indicators is classified as a reform. Changes with lower impact are not classified as reforms, but they

are still reflected on the most updated indicators data.

Third, legislative changes of exceptional magnitude such as sizeable revisions of the applicable civil procedure, or enforcement laws, that are anticipated to have a significant impact on time and cost in the future.

The data details on enforcing contracts can be found for each economy at http://www .doingbusiness.org. This methodology was initially developed by Djankov and others (2003) and is adopted here with several changes. The quality of judicial processes index was introduced in Doing Business 2016. The good practices tested in this index were developed on the basis of internationally recognized good practices promoting judicial efficiency.

RESOLVING INSOLVENCY

Doing Business studies the time, cost and outcome of insolvency proceedings involving domestic entities as well as the strength of the legal framework applicable to judicial liquidation and reorganization proceedings. The data for the resolving insolvency indicators are derived from questionnaire responses by local insolvency practitioners and verified through a study of laws and regulations as well as public information on insolvency systems. The ranking of economies on the ease of resolving insolvency is determined by sorting their scores for resolving insolvency. These scores are the simple average of the scores for the recovery rate and the strength of insolvency framework index (figure 8.20).

RECOVERY OF DEBT IN INSOLVENCY

The recovery rate is calculated based on the time, cost and outcome of insolvency proceedings in each economy. To make the data on the time, cost and outcome of insolvency proceedings comparable across economies, several assumptions about the business and the case are used.

FIGURE 8.20 Resolving insolvency: recovery rate and strength of insolvency framework



Assumptions about the business

The business:

- Is a limited liability company.
- Operates in the economy's largest business city. For 11 economies the data are also collected for the second largest business city (table 8A.1).
- Is 100% domestically owned, with the founder, who is also chairperson of the supervisory board, owning 51% (no other shareholder holds more than 5% of shares).
- Has downtown real estate, where it runs a hotel, as its major asset.
- Has a professional general manager.
- Has 201 employees and 50 suppliers, each of which is owed money for the last delivery.
- Has a 10-year loan agreement with a domestic bank secured by a mortgage over the hotel's real estate property. A universal business charge (an enterprise charge) is also assumed in economies where such collateral is recognized. If the laws of the economy do not specifically provide for an enterprise charge but contracts commonly use some other provision to that effect, this provision is specified in the loan agreement.
- Has observed the payment schedule and all other conditions of the loan up to now.
- Has a market value, operating as a going concern, of 100 times income per capita or \$200,000, whichever is greater. The market value of the

company's assets, if sold piecemeal, is 70% of the market value of the business.

Assumptions about the case

The business is experiencing liquidity problems. The company's loss in 2017 reduced its net worth to a negative figure. It is January 1, 2018. There is no cash to pay the bank interest or principal in full, due the next day, January 2. The business will therefore default on its loan. Management believes that losses will be incurred in 2018 and 2019 as well. But it expects 2018 cash flow to cover all operating expenses, including supplier payments, salaries, maintenance costs and taxes, though not principal or interest payments to the bank.

The amount outstanding under the loan agreement is exactly equal to the market value of the hotel business and represents 74% of the company's total debt. The other 26% of its debt is held by unsecured creditors (suppliers, employees, tax authorities).

The company has too many creditors to negotiate an informal out-of-court workout. The following options are available: a judicial procedure aimed at the rehabilitation or reorganization of the company to permit its continued operation; a judicial procedure aimed at the liquidation or winding-up of the company; or a judicial debt enforcement procedure (foreclosure or receivership) against the company.

Assumptions about the parties

The bank wants to recover as much as possible of its loan, as quickly and cheaply as possible. The unsecured creditors will do everything permitted under the applicable laws to avoid a piecemeal sale of the assets. The majority shareholder wants to keep the company operating and under her/his control. Management wants to keep the company operating and preserve its employees' jobs. All the parties are local entities or citizens; no foreign parties are involved.

Time

Time for creditors to recover their credit is recorded in calendar years (table 8.17). The period of time measured by *Doing Business* is from the company's default until the payment of some or all of the money owed to the bank. Potential delay tactics by the parties, such as the filing of dilatory appeals or requests for extension, are taken into consideration.

Cost

The cost of the proceedings is recorded as a percentage of the value of the debtor's estate. The cost is calculated on the basis of questionnaire responses and includes court fees and government levies; fees of insolvency administrators, auctioneers, assessors and lawyers; and all other fees and costs.

Outcome

Recovery by creditors depends on whether the hotel business emerges from the proceedings as a going concern or the company's assets are sold piecemeal. If the business continues operating, 100% of the hotel value is preserved. If the assets are sold piecemeal, the maximum amount that can be recovered is 70% of the value of the hotel.

Recovery rate

The recovery rate is recorded as cents on the dollar recovered by secured creditors through judicial reorganization, liquidation or debt enforcement (foreclosure or receivership) proceedings (figure 8.21). The calculation takes into account the outcome: whether the business emerges from the proceedings as a going concern or the assets are sold piecemeal. Then the costs of the proceedings are deducted (1 cent for each percentage point of the value of the debtor's estate). Finally, the value lost as a result of the time the money remains tied up in insolvency proceedings is taken into account, including the loss of value due to depreciation of the hotel furniture. Consistent with international accounting practice, the annual depreciation rate

TABLE 8.17What do the indicators on
debt recovery in insolvency measure?

Time required to recover debt (years)

Measured in calendar years

Appeals and requests for extension are included

Cost required to recover debt (% of debtor's estate)

Measured as percentage of estate value

Court fees

Fees of insolvency administrators

Lawyers' fees

Assessors' and auctioneers' fees

Other related fees

Outcome

Whether the business continues operating as a going concern or whether its assets are sold piecemeal

Recovery rate for secured creditors (cents on the dollar)

Measures the cents on the dollar recovered by secured creditors

Present value of debt recovered

Official costs of the insolvency proceedings are deducted

Depreciation of furniture is taken into account

Outcome for the business (survival or not) affects the maximum value that can be recovered

for furniture is taken to be 20%. The furniture is assumed to account for a quarter of the total value of assets. The recovery rate is the present value of the remaining proceeds, based on end-2017 lending rates from the International Monetary Fund's *International Financial Statistics*, supplemented with data from central banks and the Economist Intelligence Unit.

If an economy had zero completed cases a year over the past five years involving a judicial reorganization, judicial liquidation or debt enforcement procedure (foreclosure or receivership), the economy receives a "no practice" mark on the time, cost and outcome indicators. This means that creditors are unlikely to recover their money through a formal legal process. The recovery rate for "no practice" economies is zero. In addition, a "no practice" economy receives a score of 0 on the strength



FIGURE 8.21 Recovery rate is a function of the time, cost and outcome of insolvency proceedings against a local company

of insolvency framework index even if its legal framework includes provisions related to insolvency proceedings (liquidation or reorganization).

STRENGTH OF INSOLVENCY FRAMEWORK

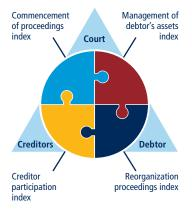
The strength of insolvency framework index is based on four other indices: commencement of proceedings index, management of debtor's assets index, reorganization proceedings index and creditor participation index (figure 8.22; table 8.18).

Commencement of proceedings index

The commencement of proceedings index has three components:

 Whether debtors can initiate both liquidation and reorganization proceedings. A score of 1 is

FIGURE 8.22 Strength of insolvency framework index measures the quality of insolvency laws that govern relations between debtors, creditors and the court



assigned if debtors can initiate both types of proceedings; 0.5 if they can initiate only one of these types (either liquidation or reorganization); 0 if they cannot initiate insolvency proceedings.

- Whether creditors can initiate both liquidation and reorganization proceedings. A score of 1 is assigned if creditors can initiate both types of proceedings; 0.5 if they can initiate only one of these types (either liquidation or reorganization); 0 if they cannot initiate insolvency proceedings.
- What standard is used for commencement of insolvency proceedings. A score of 1 is assigned if a liquidity test (the debtor is generally unable to pay its debts as they mature) is used; 0.5 if the balance sheet test (the liabilities of the debtor exceed its assets) is used; 1 if both the liquidity and balance sheet tests are available but only one is required to initiate insolvency proceedings; 0.5 if both tests are required; 0 if a different test is used.

The index ranges from 0 to 3, with higher values indicating greater access to insolvency proceedings. In Bulgaria, for example, debtors can initiate both liquidation and reorganization proceedings (a score of 1), but creditors can initiate only liquidation proceedings (a score of 0.5). Either the liquidity test or the balance sheet test can be used to commence insolvency proceedings (a score of 1). Adding these numbers gives Bulgaria a score of 2.5 on the commencement of proceedings index.

Management of debtor's assets index

The management of debtor's assets index has six components:

- Whether the debtor (or an insolvency representative on its behalf) can continue performing contracts essential to the debtor's survival. A score of 1 is assigned if yes; O if continuation of contracts is not possible or if the law contains no provisions on this subject.
- Whether the debtor (or an insolvency representative on its behalf) can reject overly burdensome contracts. A score of 1 is assigned if yes; 0 if rejection of contracts is not possible or if the law contains no provisions on this subject.
- Whether transactions entered into before commencement of insolvency proceedings that give preference to one or several creditors can be avoided after proceedings are initiated. A score of 1 is assigned if yes; O if avoidance of such transactions is not possible or if the law contains no provisions on this subject.
- Whether undervalued transactions entered into before commencement of insolvency proceedings can be avoided after proceedings are initiated. A score of 1 is assigned if yes; 0 if avoidance of such transactions is not possible or if the law contains no provisions on this subject.
- Whether the insolvency framework includes specific provisions that allow the debtor (or an insolvency representative on its behalf), after commencement of insolvency proceedings, to obtain financing necessary to function during the proceedings. A score of 1 is assigned if yes; 0 if obtaining post-commencement finance is not possible or if the law contains no provisions on this subject.
- Whether post-commencement finance receives priority over ordinary unsecured creditors during distribution of assets. A score of 1 is assigned if yes; 0.5 if post-commencement finance is granted superpriority over all creditors, secured and unsecured; 0 if no priority

TABLE 8.18 What do the indicators on the strength of the insolvency framework measure?

Commencement of proceedings index (0–3)

Availability of liquidation and reorganization to debtors and creditors (0–2)

Standards for commencement of insolvency proceedings (0-1)

Management of debtor's assets index (0–6)

Continuation and rejection of contracts during insolvency (0-2)

Avoidance of preferential and undervalued transactions (0–2)

Post-commencement finance (0–2)

Reorganization proceedings index (0–3)

Approval and content of reorganization plan (0-3)

Creditor participation index (0-4)

Creditors' participation in and rights during liquidation and reorganization proceedings (0–4)

Strength of insolvency framework index (0-16)

Sum of the commencement of proceedings, management of debtor's assets, reorganization proceedings and creditor participation indices

is granted to post-commencement finance or if the law contains no provisions on this subject.

The index ranges from 0 to 6, with higher values indicating more advantageous treatment of the debtor's assets from the perspective of the company's stakeholders. In Mozambique, for example, debtors can continue essential contracts (a score of 1) and reject burdensome ones (a score of 1) during insolvency proceedings. The insolvency framework allows avoidance of preferential transactions (a score of 1) and undervalued ones (a score of 1). But the insolvency framework contains no provisions allowing post-commencement finance (a score of 0) or granting priority to such finance (a score of 0). Adding these numbers gives Mozambique a score of 4 on the management of debtor's assets index.

Reorganization proceedings index

The reorganization proceedings index has three components:

 Whether the reorganization plan is voted on only by the creditors whose rights are modified or affected by the plan. A score of 1 is assigned if yes; 0.5 if all creditors vote on the plan, regardless of its impact on their interests; 0 if creditors do not vote on the plan or if reorganization is not available.

- Whether creditors entitled to vote on the plan are divided into classes, each class votes separately and the creditors within each class are treated equally. A score of 1 is assigned if the voting procedure has these three features; 0 if the voting procedure does not have these three features or if reorganization is not available.
- Whether the insolvency framework requires that dissenting creditors receive as much under the reorganization plan as they would have received in liquidation. A score of 1 is assigned if yes; 0 if no such provisions exist or if reorganization is not available.

The index ranges from 0 to 3, with higher values indicating greater compliance with internationally accepted practices. Nicaragua, for example, has no judicial reorganization proceedings and therefore receives a score of 0 on the reorganization proceedings index. In Estonia, another example, only creditors whose rights are affected by the reorganization plan are allowed to vote (a score of 1). The reorganization plan divides creditors into classes, each class votes separately and creditors within the same class are treated equally (a score of 1). But there are no provisions requiring that the return to dissenting creditors be equal to what they would have received in liquidation (a score of 0). Adding these numbers gives Estonia a score of 2 on the reorganization proceedings index.

Creditor participation index

The creditor participation index has four components:

 Whether creditors appoint the insolvency representative or approve, ratify or reject the appointment of the insolvency representative. A score of 1 is assigned if yes; 0 if no.

- Whether creditors are required to approve the sale of substantial assets of the debtor in the course of insolvency proceedings. A score of 1 is assigned if yes; 0 if no.
- Whether an individual creditor has the right to access financial information about the debtor during insolvency proceedings. A score of 1 is assigned if yes; 0 if no.
- Whether an individual creditor can object to a decision of the court or of the insolvency representative to approve or reject claims against the debtor brought by the creditor itself and by other creditors. A score of 1 is assigned if yes; 0 if no.

The index ranges from 0 to 4, with higher values indicating greater participation of creditors. In Iceland, for example, the court appoints the insolvency representative, without creditors' approval (a score of 0). The insolvency representative decides unilaterally on the sale of the debtor's assets (a score of 0). Any creditor can inspect the records kept by the insolvency representative (a score of 1). And any creditor is allowed to challenge a decision of the insolvency representative to approve all claims if this decision affects the creditor's rights (a score of 1). Adding these numbers gives Iceland a score of 2 on the creditor participation index.

Strength of insolvency framework index

The strength of insolvency framework index is the sum of the scores on the commencement of proceedings index, management of debtor's assets index, reorganization proceedings index and creditor participation index. The index ranges from 0 to 16, with higher values indicating insolvency legislation that is better designed for rehabilitating viable firms and liquidating nonviable ones.

REFORMS

The resolving insolvency indicator set tracks changes related to the efficiency and quality of insolvency framework every year. Depending on the impact on the data, certain changes are classified as reforms and listed in the summaries of *Doing Business* reforms in 2017/18 section of the report in order to acknowledge the implementation of significant changes. Reforms are divided into two types: those that make it easier to do business and those changes that make it more difficult to do business. The resolving insolvency indicator set uses three criteria to recognize a reform.

First, all changes to laws and regulations that have any impact on the economy's score on the strength of insolvency framework index are classified as reforms. Examples of reforms impacting the strength of insolvency framework index include changes in the commencement standard for insolvency proceedings, the introduction of reorganization procedures for the first time and measures to regulate post-commencement credit and its priority. Changes affecting the strength of insolvency framework index can be different in magnitude and scope and still be considered a reform. For example, implementing a post-commencement credit provision and designating it with certain priorities represents a reform with a potential 2-point increase in the index, while changing the commencement standard from the balance sheet test to the liquidity test represents a reform with a 0.5-point increase in the index.

Second, changes that have an impact on the time, cost or outcome of insolvency proceedings may also be classified as reforms depending on the magnitude of the changes. According to the resolving insolvency methodology any update in legislation leading to a change of 2% or more on the score gap, except when the change is the result of automatic official fee indexation to a price or wage index (for more details, see the chapter on the ease of doing business score and ease of doing business ranking) of the recovery rate indicator is classified as a reform. Changes with lower impact are not classified as reforms but their

impact is still reflected on the most updated indicators.

Third, occasionally the resolving insolvency indicator set will acknowledge legislative changes with no current impact on the data as reforms. This option is typically reserved to legislative changes of exceptional magnitude such as sizeable revisions of corporate insolvency laws.

This methodology was developed by Djankov, Hart and others (2008) and is adopted here with several changes. The strength of insolvency framework index was introduced in Doing Business 2015. The good practices tested in this index were developed on the basis of the World Bank's Principles for Effective Insolvency and Creditor/Debtor Regimes (World Bank 2011) and the United Nations Commission on International Trade Law's Legislative Guide on Insolvency Law (UNCITRAL 2004).

LABOR MARKET REGULATION

Doing Business studies the flexibility of regulation of employment, specifically as it relates to the areas of hiring, working hours and redundancy. Doing Business also measures several aspects of job quality such as the availability of maternity leave, paid sick leave and the equal treatment of men and women at the workplace (figure 8.23).

The report does not present rankings of economies on these indicators or include this indicator set in the aggregate score or ranking on the ease of doing business.

Doing Business 2019 presents detailed data for the labor market regulation indicators on the Doing Business website (http://www.doingbusiness.org). The data on labor market regulation are based on a detailed questionnaire on employment regulations that is completed by local lawyers and public officials. Employment laws and regulations as well as secondary sources are reviewed to ensure accuracy.

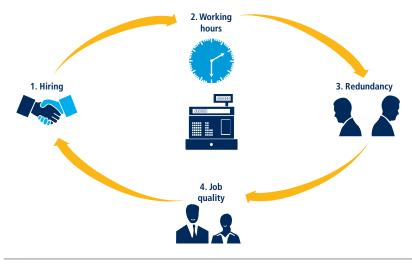
To make the data comparable across economies, several assumptions about the worker and the business are used.

Assumptions about the worker

The worker:

- Is a cashier in a supermarket or grocery store, age 19, with one year of work experience.⁹
- Is a full-time employee.
- Is not a member of the labor union, unless membership is mandatory.

FIGURE 8.23 What do the labor market regulation indicators cover?



Assumptions about the business

The business:

- Is a limited liability company (or the equivalent in the economy).
- Operates a supermarket or grocery store in the economy's largest business city. For 11 economies the data are also collected for the second largest business city (table 8A.1).
- Has 60 employees.
- Is subject to collective bargaining agreements if such agreements cover more than 50% of the food retail sector and apply even to firms that are not party to them.
- Abides by every law and regulation but does not grant workers more benefits than those mandated by law, regulation or (if applicable) collective bargaining agreements.

Employment

Data on employment cover three areas: hiring, working hours and redundancy (table 8.19).

Data on hiring cover five questions: (i) whether fixed-term contracts are prohibited for permanent tasks; (ii) the maximum cumulative duration of fixed-term contracts; (iii) the length of the maximum probationary period (in months) for permanent employees; (iv) the minimum wage for a cashier, age 19, with one year of work experience; and (v) the ratio of the minimum wage to the average value added per worker.¹⁰

Data on working hours cover nine questions: (i) the maximum number of working days allowed per week; (ii) the premium for night work (as a percentage of hourly pay); (iii) the premium for work on a weekly rest day (as a percentage of hourly pay); (iv) the premium for overtime work (as a percentage of hourly pay); (v) whether there are restrictions on night work; (vi) whether nonpregnant and non-nursing women can work the same night hours as men; (vii) whether there are restrictions on work on a weekly rest day; (viii) whether there are restrictions on overtime work; and (ix) the

TABLE 8.19 What do the labor market regulation indicators measure?

Employment

Hiring

Whether fixed-term contracts are prohibited for permanent tasks

Maximum duration of fixed-term contracts (in months), including renewals

Maximum length of probationary period (in months) for permanent employees

Minimum wage for a cashier, age 19, with one year of work experience (US\$/month)

Ratio of minimum wage to value added per worker

Working hours

Maximum number of working days per week

Premium for night work, work on weekly rest day and overtime work (% of hourly pay)

Whether there are restrictions on night work, weekly holiday work and overtime work

Whether nonpregnant and nonnursing women can work the same night hours as men

Paid annual vacation days for workers with 1 year of tenure, 5 years of tenure and 10 years of tenure

Redundancy

Whether redundancy is allowed as grounds for termination

Whether third-party notification is required for termination of a redundant worker or group of workers

Whether third-party approval is required for termination of a redundant worker or group of workers

Whether employer is obligated to reassign or retrain workers prior to making them redundant and to follow priority rules for redundancy and reemployment

Redundancy cost (weeks of salary)

Notice requirements and severance payments due when terminating a redundant worker, expressed in weeks of salary

Job quality

W	hether tl	ne l	aw	mand	ates	equal	remunera	tion	for	worl	< 01	equa	l va	ue	
---	-----------	------	----	------	------	-------	----------	------	-----	------	------	------	------	----	--

Whether the law mandates nondiscrimination based on gender in hiring

Whether the law mandates paid or unpaid maternity leave

Minimum length of paid maternity leave (calendar days)

Whether employees on maternity leave receive 100% of wages

Availability of five fully paid days of sick leave a year

Whether unemployment protection is available after one year of employment

Minimum duration of contribution period (in months) required for unemployment protection

average paid annual leave for workers with one year of tenure, five years of tenure and 10 years of tenure.

Data on redundancy cover eight questions: (i) whether redundancy is allowed as a basis for terminating workers; (ii) whether the employer needs to notify a third party (such as a government agency) to terminate one redundant worker; (iii) whether the employer needs to notify a third party to terminate a group of nine redundant workers; (iv) whether the employer needs approval from a third party to terminate one redundant worker; (v) whether the employer needs approval from a third party to terminate a group of nine redundant workers; (vi) whether the law requires the employer to reassign or retrain a worker before making the worker redundant; (vii) whether priority rules apply for redundancies; and (viii) whether priority rules apply for reemployment.

Redundancy cost

Redundancy cost measures the cost of advance notice requirements and severance payments due when terminating a redundant worker, expressed in weeks of salary. The average value of notice requirements and severance payments applicable to a worker with one year of tenure, a worker with five years and a worker with 10 years is considered. One month is recorded as 4 and 1/3 weeks.

Job quality

Doing Business introduced new data on job quality in 2015. Doing Business 2019 covers the following eight questions on job quality: (i) whether the law mandates equal remuneration for work of equal value: (ii) whether the law mandates nondiscrimination based on gender in hiring; (iii) whether the law mandates paid or unpaid maternity leave;¹¹ (iv) the minimum length of paid maternity leave (in calendar days);¹² (v) whether employees on maternity leave receive 100% of wages;13 (vi) the availability of five fully paid days of sick leave a year; (vii) whether a worker is eligible for an unemployment protection scheme after one year of service; and (viii) the minimum duration of the contribution period (in months) required for unemployment protection.

REFORMS

The labor market regulation indicator set tracks changes in labor rules every year. Depending on the impact on the data, certain changes are classified as reforms and listed in the summaries of Doing Business reforms in 2017/18 section of the report in order to acknowledge the implementation of significant changes. Examples include a change in the maximum duration of fixed-term contracts, regulation of weekly holiday work, redundancy rules, notice requirements and severance payments for redundant workers, introduction of unemployment insurance and laws that mandate gender nondiscrimination in hiring and equal remuneration for work of equal value in line with International Labor Organization (ILO) standards. The introduction of a minimum wage in the private sector is recognized as a major reform and acknowledged in the reform

summary. Changes in minimum wages are reflected in the *Doing Business* data but not acknowledged in the reform summary. The introduction of maternity leave or an increase in the duration of maternity leave would be acknowledged in the reform summary. Occasionally the labor market regulation indicator set will acknowledge legislative changes in areas not directly measured by the indicators. This option is reserved for legislative changes of exceptional magnitude, such as the introduction of a new labor code.

The data details on labor market regulation can be found for each economy at http://www.doingbusiness.org. The Doing Business website also provides historical data sets. The methodology was developed by Botero and others (2004). Doing Business 2019 does not present rankings of economies on the labor market regulation indicators.

NOTES

- These are Bangladesh, Brazil, China, India, Indonesia, Japan, Mexico, Nigeria, Pakistan, Russia and the United States.
- 2. This correction rate reflects changes that exceed 5% up or down.
- This matter is usually regulated by stock exchange or securities laws. Points are awarded only to economies with more than 10 listed firms in their most important stock exchange.
- 4. When evaluating the regime of liability for company directors for a prejudicial relatedparty transaction, *Doing Business* assumes that the transaction was duly disclosed and approved. *Doing Business* does not measure director liability in the event of fraud.
- 5 PwC refers to the network of member firms of PricewaterhouseCoopers International Limited (PwCIL) or, as the context requires, individual member firms of the PwC network. Each member firm is a separate legal entity and does not act as agent of PwCIL or any other member firm. PwCIL does not provide any services to clients. PwCIL is not responsible or liable for the acts or omissions of any of its member firms nor can it control the exercise of their professional judgment or bind them in any way. No member firm is responsible or liable for the acts or omissions of any other member firm nor can it control the exercise of another member firm's professional judgment or bind another member firm or PwCIL in any way.
- 6. The nonlinear score for the total tax and contribution rate is equal to the score for

the total tax and contribution rate to the power of 0.8.

- 7. The economies for which a multiple of three times income per capita has been used are Honduras; Mozambique; West Bank and Gaza; and Zimbabwe. Those for which a multiple of two times income per capita has been used are Belize; Benir; Bosnia and Herzegovina; Burkina Faso; the Central African Republic; Chad; Fiji; Guatemala; Haiti, Kenya; Lesotho; Madagascar; the Federated States of Micronesia; Morocco; Nepal; Nicaragua; Niger; Nigeria; the Philippines; the Solomon Islands; South Africa; South Sudan; Tanzania; Togo; Vanuatu; and Zambia.
- 8. To identify the trading partners and export product for each economy, *Doing Business* collected data on trade flows for the most recent four-year period from international databases such as the United Nations Commodity Trade Statistics Database (UN Contrade). For economies for which trade flow data were not available, data from ancillary government sources (various ministries and departments) and World Bank Group country offices were used to identify the export product and natural trading partners.
- 9. The case study assumption that the worker is 19 years old with one year of work experience is considered only for the calculation of the minimum wage. For all other questions where the tenure of the worker is relevant, *Doing Business* collects data for workers with one, five and 10 years of tenure.
- The average value added per worker is the ratio of an economy's income per capita to the working-age population as a percentage of the total population.
- 11. If no maternity leave is mandated by law, parental leave is measured if applicable.
- The minimum number of days that legally have to be paid by the government, the employer or both. If no maternity leave is mandated by law, parental leave is measured if applicable.
- If no maternity leave is mandated by law, parental leave is measured if applicable.

TABLE 8A.1	Cities cove	red in each ec	onomy by the	Doing Busine	ss report				
Economy	City or cities	Economy	City or cities	Economy	City or cities	Economy	City or cities	Economy	City or cities
Afghanistan	Kabul	Congo, Rep.	Brazzaville	Indonesia	Jakarta, Surabaya	Montenegro	Podgorica	Solomon Islands	Honiara
Albania	Tirana	Costa Rica	San José	Iran, Islamic Rep.	Tehran	Morocco	Casablanca	Somalia	Mogadishu
Algeria	Algiers	Côte d'Ivoire	Abidjan	Iraq	Baghdad	Mozambique	Maputo	South Africa	Johannesburg
Angola	Luanda	Croatia	Zagreb	Ireland	Dublin	Myanmar	Yangon	South Sudan	Juba
Antigua and Barbuda	St. John's	Cyprus	Nicosia	Israel	Tel Aviv	Namibia	Windhoek	Spain	Madrid
Argentina	Buenos Aires	Czech Republic	Prague	Italy	Rome	Nepal	Kathmandu	Sri Lanka	Colombo
Armenia	Yerevan	Denmark	Copenhagen	Jamaica	Kingston	Netherlands	Amsterdam	St. Kitts and Nevis	Basseterre
Australia	Sydney	Djibouti	Djibouti Ville	Japan	Tokyo, Osaka	New Zealand	Auckland	St. Lucia	Castries
Austria	Vienna	Dominica	Roseau	Jordan	Amman	Nicaragua	Managua	St. Vincent and the Grenadines	Kingstown
Azerbaijan	Baku	Dominican Republic	Santo Domingo	Kazakhstan	Almaty	Niger	Niamey	Sudan	Khartoum
Bahamas, The	Nassau	Ecuador	Quito	Kenya	Nairobi	Nigeria	Lagos, Kano	Suriname	Paramaribo
Bahrain	Manama	Egypt, Arab Rep.	Cairo	Kiribati	Tarawa	Norway	Oslo	Sweden	Stockholm
Bangladesh	Dhaka, Chittagong	El Salvador	San Salvador	Korea, Rep.	Seoul	Oman	Muscat	Switzerland	Zurich
Barbados	Bridgetown	Equatorial Guinea	Malabo	Kosovo	Pristina	Pakistan	Karachi, Lahore	Syrian Arab Republic	Damascus
Belarus	Minsk	Eritrea	Asmara	Kuwait	Kuwait City	Palau	Koror	Taiwan, China	Taipei
Belgium	Brussels	Estonia	Tallinn	Kyrgyz Republic	Bishkek	Panama	Panama City	Tajikistan	Dushanbe
Belize	Belize City	Eswatini	Mbabane	Lao PDR	Vientiane	Papua New Guinea	Port Moresby	Tanzania	Dar es Salaam
Benin	Cotonou	Ethiopia	Addis Ababa	Latvia	Riga	Paraguay	Asunción	Thailand	Bangkok
Bhutan	Thimphu	Fiji	Suva	Lebanon	Beirut	Peru	Lima	Timor-Leste	Dili
Bolivia	La Paz	Finland	Helsinki	Lesotho	Maseru	Philippines	Quezon City	Тодо	Lomé
Bosnia and Herzegovina	Sarajevo	France	Paris	Liberia	Monrovia	Poland	Warsaw	Tonga	Nuku'alofa
Botswana	Gaborone	Gabon	Libreville	Libya	Tripoli	Portugal	Lisbon	Trinidad and Tobago	Port of Spain
Brazil	São Paulo, Rio de Janeiro	Gambia, The	Banjul	Lithuania	Vilnius	Puerto Rico (U.S.)	San Juan	Tunisia	Tunis
Brunei Darussalam	Bandar Seri Begawan	Georgia	Tbilisi	Luxembourg	Luxembourg	Qatar	Doha	Turkey	Istanbul
Bulgaria	Sofia	Germany	Berlin	Macedonia, FYR	Skopje	Romania	Bucharest	Uganda	Kampala
Burkina Faso	Ouagadougou	Ghana	Accra	Madagascar	Antananarivo	Russian Federation	Moscow, St. Petersburg	Ukraine	Kiev
Burundi	Bujumbura	Greece	Athens	Malawi	Blantyre	Rwanda	Kigali	United Arab Emirates	Dubai
Cabo Verde	Praia	Grenada	St. George's	Malaysia	Kuala Lumpur	Samoa	Apia	United Kingdom	London
Cambodia	Phnom Penh	Guatemala	Guatemala City	Maldives	Malé	San Marino	San Marino	United States	New York City, Los Angeles
Cameroon	Douala	Guinea	Conakry	Mali	Bamako	São Tomé and Príncipe	São Tomé	Uruguay	Montevideo
Canada	Toronto	Guinea- Bissau	Bissau	Malta	Valletta	Saudi Arabia	Riyadh	Uzbekistan	Tashkent
Central African Republic	Bangui	Guyana	Georgetown	Marshall Islands	Majuro	Senegal	Dakar	Vanuatu	Port-Vila
Chad	N'Djamena	Haiti	Port-au-Prince	Mauritania	Nouakchott	Serbia	Belgrade	Venezuela, RB	Caracas
Chile	Santiago	Honduras	Tegucigalpa	Mauritius	Port Louis	Seychelles	Victoria	Vietnam	Ho Chi Minh City
China	Shanghai, Beijing	Hong Kong SAR, China	Hong Kong SAR	Mexico	Mexico City, Monterrey	Sierra Leone	Freetown	West Bank and Gaza	Ramallah
Colombia	Bogotá	Hungary	Budapest	Micronesia, Fed. Sts.	Island of Pohnpei	Singapore	Singapore	Yemen, Rep.	Sana'a
Comoros	Moroni	Iceland	Reykjavik	Moldova	Chişinău	Slovak Republic	Bratislava	Zambia	Lusaka
					1	Slovenia			Harare

DOING BUSINESS 2019



Ease of Doing Business Score and Ease of Doing Business Ranking

The Doing Business report presents results for two aggregate measures: the ease of doing business score (formerly called the distance to frontier score) and the ease of doing business ranking, which is based on the ease of doing business score. The ease of doing business ranking compares economies with one another; the ease of doing business score benchmarks economies with respect to regulatory best practice, showing the absolute distance to the best regulatory performance on each *Doing Business* indicator. When compared across years, the ease of doing business score shows how much the regulatory environment for local entrepreneurs in an economy has changed over time in absolute terms, while the ease of doing business ranking can show only how much the regulatory environment has changed relative to that in other economies.

EASE OF DOING BUSINESS SCORE

The ease of doing business score captures the gap between an economy's performance and a measure of best practice across the entire sample of 41 indicators for 10 *Doing Business* topics (the labor market regulation indicators are excluded). For starting a business, for example, New Zealand and Georgia have the lowest number of procedures required (1). New Zealand also holds the shortest time to start a business (0.5 days), while Slovenia has the lowest cost (0.0). Australia, Colombia and 115 other economies have no paid-in minimum capital requirement (table 9.1).

Calculation of the ease of doing business score

Calculating the ease of doing business score for each economy involves two main steps. In the first step individual component indicators are normalized to a common unit where each of the 41 component indicators y (except for the total tax and contribution rate) is rescaled using the linear transformation (worst - y)/(worst - best). In this formulation the highest score represents the best regulatory performance on the indicator across all economies since 2005 or the third year in which data for the indicator were collected. Both the best regulatory performance and the worst regulatory performance are established every five years based on the Doing Business data for the year in which they are established and remain at that level for the five years regardless of any changes in data in interim years. Thus an economy may establish the best regulatory performance for an indicator even though it may not have the highest score in a subsequent year. Conversely, an economy may score higher than the best regulatory performance if the



TABLE 9.1 Which economies set the best reg		Deat	144
Topic and indicator	Economy establishing best regulatory performance	Best regulatory performance	Worst regulatory performance
Starting a business	·		
Procedures (number)	Georgia; New Zealand	1	18ª
Time (days)	New Zealand	0.5	100 ^b
Cost (% of income per capita)	Slovenia	0.0	200.0 ^b
Minimum capital (% of income per capita)	Australia; Colombia ^c	0.0	400.0 ^b
Dealing with construction permits		1	
Procedures (number)	No economy was a best performer as of May 1, 2018.	5	30ª
Time (days)	No economy was a best performer as of May 1, 2018.	26	373 ^b
Cost (% of warehouse value)	No economy was a best performer as of May 1, 2018.	0.0	20.0 ^b
Building quality control index (0–15)	Luxembourg; New Zealand; United Arab Emirates	15	0 ^d
Getting electricity	-		1
Procedures (number)	Germany; Republic of Korea; United Kingdom ^e	3	9ª
Time (days)	Republic of Korea; St. Kitts and Nevis; United Arab Emirates	18	248 ^b
Cost (% of income per capita)	China; Japan; United Arab Emirates	0.0	8,100.0 ^b
Reliability of supply and transparency of tariffs index (0–8)	Belgium; Ireland; Malaysia ^f	8	Od
Registering property			1
Procedures (number)	Georgia; Norway; Portugal; Sweden	1	13ª
Time (days)	Georgia; New Zealand	1	210 ^b
Cost (% of property value)	Saudi Arabia	0.0	15.0 ^b
Quality of land administration index (0–30)	No economy has reached the best performance yet.	30	Od
Getting credit			
Strength of legal rights index (0–12)	Montenegro; Puerto Rico (U.S.) ^g	12	0 ^d
Depth of credit information index (0–8)	Ecuador; United Kingdom ^h	8	0 ^d
Protecting minority investors			1
Extent of disclosure index (0–10)	China; Malaysia ⁱ	10	0 ^d
Extent of director liability index (0–10)	Cambodia; Kenya	10	0 ^d
Ease of shareholder suits index (0–10)	Djibouti	10	0 ^d
Extent of shareholder rights index (0–10)	India; Kazakhstan	10	Od
Extent of ownership and control index (0–10)	No economy has reached the best performance yet.	10	Od
Extent of corporate transparency index (0–10)	Azerbaijan; France; Lithuania; Norway; Saudi Arabia; Taiwan, China	10	Od
Paying taxes		1	
Payments (number per year)	Hong Kong SAR, China; Saudi Arabia	3	63 ^b
Time (hours per year)	Singapore	49 ^j	696 ^b
Total tax and contribution rate (% of profit)	Canada; Singapore ^k	26.1 ¹	84.0 ^b
Postfiling index (0–100)	No economy with both CIT and VAT has reached the best performance yet.	100	0
Time to comply with VAT refund (hours)	Croatia; Netherlands ^m	0	50 ^b
Time to obtain VAT refund (weeks)	Austria; Estonia	3.2	55 ^b
Time to comply with corporate income tax correction (hours)	Lithuania; Portugal ⁿ	1.5	56 ^b
Time to complete a corporate income tax correction (weeks)	Sweden; United States°	No CIT audit	32 ^b

Topic and indicator	Economy establishing best regulatory performance	Best regulatory performance	Worst regulatory performance
Trading across borders			
Time to export			
Documentary compliance (hours)	Canada; Poland; Spain ^p	1 ^q	170 ^ь
Border compliance (hours)	Austria; Belgium; Hong Kong SAR, China ^r	1 ^q	160 ^b
Cost to export			
Documentary compliance (US\$)	Hungary; Luxembourg; Norway ^s	0	400 ^b
Border compliance (US\$)	France; Netherlands; Portugal ^t	0	1,060 ^b
Time to import			
Documentary compliance (hours)	Republic of Korea; Latvia; Malta ^u	1 ^q	240 ^b
Border compliance (hours)	Bulgaria; France; Germany ^v	1 ^q	280 ^b
Cost to import			
Documentary compliance (US\$)	Iceland; Latvia; United Kingdom ^w	0	700 ^b
Border compliance (US\$)	Armenia; Denmark; Estonia ^x	0	1,200 ^b
Enforcing contracts			
Time (days)	No economy was a best performer as of May 1, 2018.	120	1,340 ^b
Cost (% of claim)	No economy was a best performer as of May 1, 2018.	0.1	89.0 ^b
Quality of judicial processes index (0–18)	No economy has reached the best performance yet.	18	0 ^d
Resolving insolvency			
Recovery rate (cents on the dollar)	No economy was a best performer as of May 1, 2018.	92.9	0 ^d
Strength of insolvency framework index (0–16)	No economy has reached the best performance yet.	16	Od

Source: Doing Business database.

a. Worst performance is defined as the 99th percentile among all economies in the Doing Business sample.

b. Worst performance is defined as the 95th percentile among all economies in the Doing Business sample.

c. Another 115 economies also have a paid-in minimum capital requirement of 0.0.

d. Worst performance is the worst value recorded.

e. In 23 other economies it takes no more than 3 procedures to get an electricity connection.

f. Another 24 economies score 8 out of 8 on the reliability of supply and transparency of tariffs index.

g. Three additional economies score 12 out of 12 on the strength of legal rights index.

h. Another 40 economies score 8 out of 8 on the depth of credit information index.

i. Another 11 economies score 10 out of 10 on the extent of disclosure index.

j. Defined as the lowest time recorded among all economies in the *Doing Business* sample that levy the three major taxes: profit tax, labor taxes and mandatory contributions, and VAT or sales tax.

k. Another 30 economies have a total tax and contribution rate equal to or lower than 26.1% of profit.

Defined as the highest total tax and contribution rate among the 15% of economies with the lowest total tax and contribution rate in the Doing Business sample for all years
included in the analysis up to and including Doing Business 2015.

m. Another eight economies also have a compliance time for VAT refund of 0 hours.

n. Another 11 economies also have a compliance time for corporate income tax audit of no more than 1.5 hours.

o. Another 94 economies also do not impose a corporate income tax audit.

p. Another 23 economies also have a documentary compliance time to export of no more than 1 hour.

q. Defined as 1 hour even though in many economies the time is less.

r. Another 16 economies also have a border compliance time to export of no more than 1 hour.

s. Another 17 economies also have a documentary compliance cost to export of 0.0.

t. Another 16 economies also have a border compliance cost to export of 0.0.

u. Another 27 economies also have a documentary compliance time to import of no more than 1 hour.

v. Another 22 economies also have a border compliance time to import of no more than 1 hour.

w. Another 27 economies also have a documentary compliance cost to import of 0.0.

x. Another 25 economies also have a border compliance cost to import of 0.0.

economy reforms after the best regulatory performance is set. For example, the best regulatory performance for the time to get electricity is set at 18 days. In the Republic of Korea it now takes 13 days to get electricity while in the United Arab Emirates it takes just 10 days. Although the two economies have different times, both economies score 100 on the time to get electricity because they have exceeded the threshold of 18 days.

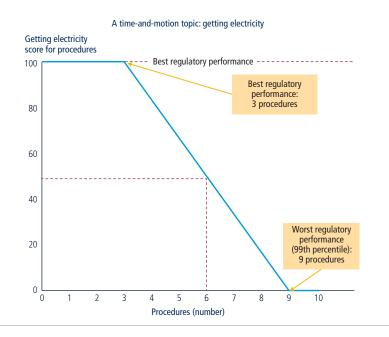
For scores such as those on the strength of legal rights index or the quality of land administration index, the best regulatory performance is set at the highest possible value (although no economy has vet reached that value in the case of the latter). For the total tax and contribution rate, consistent with the use of a threshold in calculating the rankings on this indicator, the best regulatory performance is defined as the total tax and contribution rate at the 15th percentile of the overall distribution for all years included in the analysis up to and including Doing Business 2015. For the time to pay taxes, the best regulatory performance is defined as the lowest time recorded among all economies that levy the three major taxes: profit tax, labor taxes and mandatory contributions, and value added tax (VAT) or sales tax. For the different times to trade across borders, the best regulatory performance is defined as 1 hour even though in many economies the time is less than that.

In the same formulation, to mitigate the effects of extreme outliers in the distributions of the rescaled data for most component indicators (very few economies need 700 days to complete the procedures to start a business, but many need 9 days), the worst performance is calculated after the removal of outliers. The definition of outliers is based on the distribution for each component indicator. To simplify the process two rules were defined: the 95th percentile is used for the indicators with the most dispersed distributions (including minimum capital,

number of payments to pay taxes, and the time and cost indicators), and the 99th percentile is used for number of procedures. No outlier is removed for component indicators bound by definition or construction, including legal index scores (such as the depth of credit information index, extent of disclosure index and strength of insolvency framework index) and the recovery rate (figure 9.1).

In the second step for calculating the ease of doing business score, the scores obtained for individual indicators for each economy are aggregated through simple averaging into one score, first

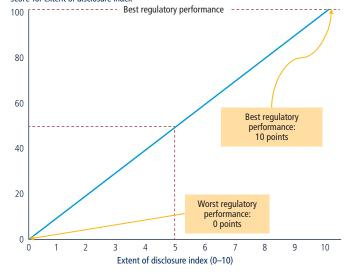
FIGURE 9.1 How are scores calculated for indicators?











Source: Doing Business database.

for each topic and then across all 10 topics: starting a business, dealing with construction permits, getting electricity, registering property, getting credit, protecting minority investors, paying taxes, trading across borders, enforcing contracts and resolving insolvency. More complex aggregation methods—such as principal components and unobserved components—yield a ranking nearly identical to the simple average used by Doing Business.¹ Thus Doing Business uses the simplest method: weighting all topics equally and, within each topic, giving equal weight to each of the topic components.²

An economy's score is indicated on a scale from 0 to 100, where 0 represents the worst regulatory performance and 100 the best regulatory performance. All score calculations are based on a maximum of five decimals. However, topic ranking calculations and the ease of doing business ranking calculations are based on two decimals.

The difference between an economy's score in any previous year and its score in *Doing Business 2019* illustrates the extent to which the economy has closed the gap between its score and the best regulatory performance over time. In any given year the score measures how far an economy is from the best regulatory performance at that time.

Treatment of the total tax and contribution rate

The total tax and contribution rate component of the paying taxes topic enters the score calculation in a different way than any other indicator. The score obtained for the total tax and contribution rate is transformed in a nonlinear fashion before it enters the score for paying taxes. As a result of the nonlinear transformation, an increase in the total tax and contribution rate has a smaller impact on the score for the total tax and contribution rate—and therefore on the score for paying taxes—for economies with a below-average total tax and contribution rate than it would have had before this approach was adopted in *Doing Business 2015* (line B is smaller than line A in figure 9.2). And for economies with an extreme total tax and contribution rate (a rate that is very high relative to the average), an increase has a greater impact on both these scores than it would have had before (line D is bigger than line C in figure 9.2).

The nonlinear transformation is not based on any economic theory of an "optimal tax rate" that minimizes distortions or maximizes efficiency in an economy's overall tax system. Instead, it is mainly empirical in nature. The nonlinear transformation along with the threshold reduces the bias in the indicator toward economies that do not need to levy significant taxes on companies like the Doing Business standardized case study company because they raise public revenue in other waysfor example, through taxes on foreign companies, through taxes on sectors other than manufacturing or from natural resources (all of which are outside the scope of the methodology). In addition, it

acknowledges the need of economies to collect taxes from firms.

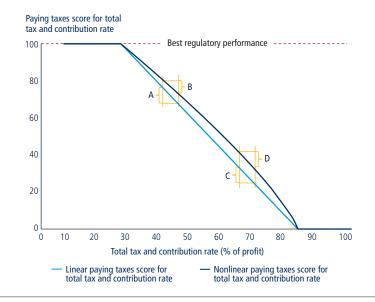
Calculation of scores for economies with two cities covered

For each of the 11 economies in which *Doing Business* collects data for the second largest business city as well as the largest one, the score is calculated as the population-weighted average of the scores for these two cities (table 9.2). This is done for the aggregate ease of doing business score, the scores for each topic and the scores for all the component indicators for each topic.

Variability of economies' scores across topics

Each *Doing Business* topic measures a different aspect of the business regulatory environment. The scores and associated rankings of an economy can vary, sometimes significantly, across topics. The average correlation coefficient between the 10 topics included in the aggregate ease of doing business score is 0.49, and the coefficients





Source: Doing Business database.

Note: The nonlinear paying taxes score for the total tax and contribution rate is equal to the paying taxes score for the total tax and contribution rate to the power of 0.8.

TABLE 9.2 Weights used in calculating the scores for economies with two cities covered

Economy	City	Weight (%)
Bangladesh	Dhaka	78
	Chittagong	22
Brazil	São Paulo	61
	Rio de Janeiro	39
China	Shanghai	55
	Beijing	45
India	Mumbai	47
	Delhi	53
Indonesia	Jakarta	78
	Surabaya	22
Japan	Tokyo	65
	Osaka	35
Mexico	Mexico City	83
	Monterrey	17
Nigeria	Lagos	77
	Kano	23
Pakistan	Karachi	65
	Lahore	35
Russian	Moscow	70
Federation	St. Petersburg	30
United States	New York City	60
	Los Angeles	40

Source: United Nations, Department of Economic and Social Affairs, Population Division, World Urbanization Prospects, 2014 Revision, "File 12: Population of Urban Agglomerations with 300,000 Inhabitants or More in 2014, by Country, 1950–2030 (thousands)," http://esa.un.org/unpd/wup/CD-ROM/Default.aspx.

between 2 topics range from 0.34 (between getting credit and paying taxes) to 0.63 (between getting electricity and trading across borders; and also between dealing with construction permits and getting electricity). These correlations suggest that economies rarely score universally well or universally badly on *Doing Business* topics (table 9.3).

Consider the example of Portugal. Its aggregate ease of doing business score is 76.55. It scores 90.89 for starting a business and 100.00 for trading across borders, but only 60.00 for protecting minority investors and 45.00 for getting credit.

Figure 2.1 in the chapter About Doing Business illustrates the degree of variability for each economy's performance across the different areas of business regulation covered by Doing Business. The figure draws attention to economies with a particularly uneven performance by showing, for each economy, the distance between the average of its highest three scores and the average of its lowest three across the 10 topics included in this year's aggregate ease of doing business score. While a relatively small distance between these two averages suggests a broadly consistent approach across the areas of business regulation measured by Doing Business, a relatively large distance suggests a more uneven approach, with greater room for improvement in some areas than in others.

Variation in performance across topics is not at all unusual. It reflects differences in the degree of priority that government authorities give to particular areas of business regulation reform and in the ability of different government agencies to deliver tangible results in their area of responsibility.

Change in the score gap

Many topics use the magnitude of the change in their score gap to classify changes as reforms. The change in the score gap is defined as (score^{prior year} score^{current} year)/(100 - score^{prior} year). where "score" is the aggregate score for the specific topic. For indicators using macroeconomic variables, such as the cost of starting a business as a percentage of income per capita, the macroeconomic data for the prior year are used to control for exogenous factors such as a change in income per capita. For example, in 2017/18 Algeria reduced the time to trade across borders, resulting in an improvement in Algeria's aggregate score for trading across borders from 27.74 to 38.43. This reduced the score gap for Algeria by (27.74 - 38.43)/(100 - 27.74) or 14.79% on trading across borders in Doing Business 2019. For a complete discussion of the methodology for classifying changes as reforms, see the data notes.

Economies improving the most across three or more *Doing Business* topics in 2017/18

Doing Business 2019 uses a simple method to calculate which economies improved the ease of doing business the most. First, it selects the economies that in 2017/18 implemented regulatory reforms making it easier to do business in three or more of the 10 topics included in this year's aggregate ease of doing business score.³ Forty-six economies meet this criterion: Afghanistan; Armenia; Azerbaijan; Brazil; Brunei Darussalam; Burundi; Chad; China; the Democratic Republic of Congo; Côte d'Ivoire; Djibouti; the Arab Republic of Egypt; Ethiopia; France; Gabon; Georgia; Guinea; India; Indonesia; Jordan; Kazakhstan; Kenya; Kosovo; the Kyrgyz Republic; Lithuania; Madagascar; Mauritania; Mauritius: Malaysia; Morocco; Niger; Nigeria; Pakistan; the Russian Federation; Rwanda; Saudi Arabia; Sri Lanka; Sudan; Thailand; Togo; Tunisia; Turkey; the United Arab Emirates; Uzbekistan; Vietnam; and Zimbabwe. Second, Doing Business sorts these economies on the increase in their ease of doing business score over the previous year and the scores for both years are calculated using the same macroeconomic data (such as income per capita and currency conversion rates) to remove the effect of changes in these variables.

Selecting the economies that implemented regulatory reforms in at least three topics and had the biggest improvements in their ease of doing business scores is intended to highlight economies with ongoing, broad-based reform programs. The improvement in the ease of doing business score is used to identify the top improvers because this allows a focus on the absolute improvement—in contrast with the relative improvement shown by a change in rankings—that economies have made in their regulatory environment for business.

	Dealing with construction	Getting	Registering	Getting	Protecting minority	Paying	Trading across	Enforcing	Resolving
	permits	electricity	property	credit	investors	taxes	borders	contracts	insolvency
Starting a business	0.49	0.51	0.40	0.40	0.58	0.54	0.42	0.38	0.49
Dealing with construction permits		0.63	0.48	0.41	0.46	0.46	0.51	0.39	0.41
Getting electricity			0.50	0.45	0.52	0.57	0.63	0.51	0.56
Registering property				0.47	0.53	0.51	0.51	0.61	0.53
Getting credit					0.56	0.34	0.42	0.38	0.53
Protecting minority investors						0.48	0.42	0.47	0.61
Paying taxes							0.55	0.50	0.44
Trading across borders								0.50	0.55
Enforcing contracts									0.46

Source: Doing Business database.

EASE OF DOING BUSINESS RANKING

The ease of doing business ranking ranges from 1 to 190. The ranking of economies is determined by sorting the aggregate ease of doing business scores, rounded to two decimals.

NOTES

- See Djankov and others 2005. Principal components and unobserved components methods yield a ranking nearly identical to that from the simple average method because both these methods assign roughly equal weights to the topics, since the pairwise correlations among topics do not differ much. An alternative to the simple average method is to give different weights to the topics, depending on which are considered of more or less importance in the context of a specific economy.
- For getting credit, indicators are weighted proportionally, according to their contribution to the total score, with a weight of 60% assigned to the strength of legal rights index and 40% to the depth of credit information index. Indicators for all other topics are assigned equal weights.
- Changes making it more difficult to do business are subtracted from the total number of those making it easier to do business.

DOING BUSINESS 2019

Summaries of Doing Business Reforms in 2017/18

Doing Business reforms affecting all sets of indicators included in this year's report, implemented from June 2017 to May 2018.

- ✓ Reform making it easier to do business
- Change making it more difficult to do business

Afghanistan

Starting a business

Afghanistan made starting a business less costly by reducing the fees for business incorporation.

✓ Getting credit

Afghanistan strengthened access to credit by enacting a new insolvency law. Secured creditors are now given absolute priority over other claims within insolvency proceedings.

Protecting minority investors

Afghanistan strengthened minority investor protections by requiring greater disclosure of transactions with interested parties, easing shareholder suits by extending access to documents and evidence during trial, increasing shareholders' rights and role in major corporate decisions, clarifying ownership and control structures and requiring greater corporate transparency.

✓ Paying taxes

Afghanistan made paying taxes easier by adopting a new tax administration

and law manual with clear rules and guidelines on tax audit, and by automating the submission of tax returns.

✓ Resolving insolvency

Afghanistan made resolving insolvency easier by improving the continuation of the debtor's business during insolvency proceedings, introducing the reorganization procedure and granting creditors greater participation in the proceedings.

Albania

✓ Enforcing contracts

Albania made enforcing contracts easier by amending the code of civil procedure to establish a simplified procedure for small claims and introduce time standards for certain court events.

Algeria

Getting electricity

Algeria made the process for getting an electricity connection easier by streamlining internal administrative processes and by granting new licenses to vendors selling pre-built substations.

✓ Trading across borders

Algeria made importing easier by implementing joint inspections between control agencies.

Reforms affecting the labor market regulation indicators are included here but do not affect the ranking on the ease of doing business nor the list of economies that improved the most in 2017/18.





Angola

✓ Getting electricity

Angola improved the monitoring and regulation of power outages by beginning to record data for the annual system average interruption duration index (SAIDI) and system average interruption frequency index (SAIFI) for all the outages lasting longer than three minutes (down from 15 minutes previously).

Trading across borders

Angola made exporting and importing easier by implementing an automated customs data management system, ASYCUDA (Automated System for Customs Data) World, and by upgrading its port community system to allow for electronic information exchange between different parties involved in the import/export process.

Antigua and Barbuda

✓ Getting credit

Antigua and Barbuda improved access to credit information through the introduction of regulations that govern the licensing and functioning of credit bureaus in the member states of the Eastern Caribbean Currency Union (ECCU).

Argentina

✓ Starting a business

Argentina made starting a business easier by introducing an expedited process for limited liability companies that includes company incorporation, book legalization, tax and social security registration.

Armenia

Starting a business

Armenia made starting a business easier by allowing voluntary value added tax registration at the time of business incorporation.

✓ Getting electricity

Armenia made getting electricity faster by imposing new deadlines for procedures to obtain a new electrical connection.

✓ Protecting minority investors

Armenia strengthened minority investor protections by increasing disclosure of related-party transactions, clarifying ownership and control structures and requiring greater corporate transparency.

✓ Paying taxes

Armenia made paying taxes easier by introducing administrative measures to ease compliance with corporate income tax, value added tax and labor tax rules.

✓ Enforcing contracts

Armenia made enforcing contracts easier by introducing a simplified procedure for small claims and time standards for key court events.

Azerbaijan

✓ Dealing with construction permits

Azerbaijan made dealing with construction permits easier by streamlining its construction permitting process. Construction permits are now issued only by the Baku City Executive Office's single window.

✓ Getting electricity

Azerbaijan improved the reliability of power supply by investing in grid infrastructure and establishing a national regulator to monitor power outages. Azerbaijan also made getting electricity faster and less costly by establishing a single window.

✓ Registering property

Azerbaijan made registering property easier by increasing the transparency of the land administration system.

✓ Getting credit

Azerbaijan strengthened access to credit by introducing a new secured transactions law and insolvency law, which implemented a functional secured transactions system, broadened the scope of assets that can be used as collateral and provided secured creditors with grounds for relief and time limits during an automatic stay. Azerbaijan also set up a unified, modern and notice-based collateral registry, and improved access to credit information by establishing a new credit bureau.

Protecting minority investors

Azerbaijan strengthened minority investor protections by increasing shareholders' rights and role in major corporate decisions, clarifying ownership and control structures and requiring greater corporate transparency.

Paying taxes

Azerbaijan made paying taxes easier by introducing electronic invoicing (e-invoicing) and a unified tax return for social security contributions and enhancing the online platform for filing corporate income tax.

✓ Trading across borders

Azerbaijan made trading across borders faster by streamlining electronic customs procedures and fully implementing the "green corridor" gating system.

Resolving insolvency

Azerbaijan made resolving insolvency easier by providing for the avoidance of preferential transactions.

Labor market regulation

Azerbaijan changed regulations pertaining to the notice period for redundancy dismissals and severance payments.

Bahamas, The

✓ Getting credit

The Bahamas improved access to credit information through the introduction of regulations that govern the licensing, functioning and regulation of credit bureaus in the country.

✓ Paying taxes

The Bahamas made paying taxes easier by establishing an online system for filing and paying value added tax.

Bahrain

Protecting minority investors

Bahrain strengthened minority investor protections by increasing shareholders' rights and role in major decisions, clarifying ownership and control structures and requiring greater corporate transparency.

Trading across borders

Bahrain reduced the time needed to import by deploying portal scanners and upgrading the single window system.

Belarus

Starting a business

Belarus made starting a business easier by abolishing the requirement to register the book of Registry of Inspections and allowing its purchase within six months of incorporation.

✓ Dealing with construction permits

Belarus made dealing with construction permits easier by streamlining the process at the one-stop shop.

Belgium

Getting credit

Belgium strengthened access to credit by implementing a new Pledge Law which allowed security interest to automatically attach to the products, proceeds and replacements of the original asset, and out-of-court enforcement of the security interest. Belgium also established a unified and modern collateral registry.

✓ Resolving insolvency

Belgium made resolving insolvency easier by streamlining the insolvency framework, expanding the scope of the law and introducing new preventive measures.

Benin

✓ Getting credit

Benin improved access to credit information by launching a new credit bureau.

✓ Enforcing contracts

Benin made enforcing contracts easier by adopting a law that regulates all aspects of mediation as an alternative dispute resolution mechanism.

Labor market regulation

Benin amended its regulations pertaining to fixed-term contracts.

Bhutan

Paying taxes

Bhutan made paying taxes easier by introducing an online platform for filing corporate income tax and personal income tax returns.

Bolivia

Starting a business

Bolivia made starting a business easier by eliminating the requirement for name reservation certificates, allowing online publication of the deeds and reducing publication and registration fees at the Ministry of Labor.

Botswana

✓ Dealing with construction permits

Botswana made dealing with construction permits easier by streamlining the inspection system through allowing the use of in-house or thirdparty engineers.

Brazil

Starting a business

Brazil made starting a business easier by launching online systems for company registration, licensing and employment notifications. This reform applies to both Rio de Janeiro and São Paulo.

✓ Getting electricity

Brazil (São Paulo) improved the reliability of electricity by modernizing its grid network and introducing new software programs allowing better outage management and distribution planning.

x Registering property

Brazil (Rio de Janeiro) made registering property more expensive by increasing the municipal property transfer tax.

✓ Getting credit

Brazil improved access to credit information by distributing at least two years of historical data. This reform applies to both Rio de Janeiro and São Paulo.

✓ Trading across borders

Brazil reduced the time required for import documentary compliance by introducing electronic certificates of origin. This reform applies to both Rio de Janeiro and São Paulo.

Labor market regulation

Brazil changed regulations pertaining to intermittent work, work scheduling, compensation, employee termination and union representation. This reform applies to both Rio de Janeiro and São Paulo.

Brunei Darussalam

✓ Starting a business

Brunei Darussalam made starting a business easier by merging the name

verification into the incorporation application, expediting incorporation applications and eliminating the practice of stamping share certificates.

✓ Getting electricity

Brunei Darussalam made getting electricity easier by reducing the number of procedures needed to obtain a new connection.

✓ Getting credit

Brunei Darussalam improved access to credit information by starting to provide consumer and commercial credit scores to banks and financial institutions.

Bulgaria

Labor market regulation

Bulgaria amended its legislation to extend the duration of the contribution period that is required before an employee can become eligible for unemployment protection.

Burkina Faso

✓ Enforcing contracts

Burkina Faso made enforcing contracts easier by adopting a law that regulates all aspects of mediation as an alternative dispute resolution mechanism.

Burundi

✓ Starting a business

Burundi made starting a business less expensive by reducing the cost of registering a business.

Dealing with construction permits

Burundi increased the transparency of dealing with construction permits by publishing regulations related to construction online free of charge.

Resolving insolvency

Burundi made resolving insolvency easier by streamlining the insolvency framework, expanding the scope of the insolvency law and introducing new preventive measures.

Cambodia

✓ Dealing with construction permits

Cambodia made dealing with construction permits less costly by reducing the fees to obtain a building permit.

Cameroon

✓ Starting a business

Cameroon made starting a business easier by publishing notices of company incorporation online through the one-stop shop.

✓ Enforcing contracts

Cameroon made enforcing contracts easier by adopting a law that regulates all aspects of mediation as an alternative dispute resolution mechanism.

Canada

✓ Enforcing contracts

Canada made enforcing contracts easier by introducing an e-system that allows plaintiffs to file the initial complaint and pay court fees electronically.

Labor market regulation

Canada amended its legislation to increase paid annual leave after five and ten years of employment and introduced two days of paid sick leave.

Central African Republic

✓ Starting a business

The Central African Republic made starting a business easier by reducing the paid-in minimum capital requirement for business incorporation.

✓ Enforcing contracts

The Central African Republic made enforcing contracts easier by adopting a law that regulates all aspects of mediation as an alternative dispute resolution mechanism.

Chad

✓ Starting a business

Chad made starting a business easier by allowing registration of the articles of association at the one-stop shop.

✓ Registering property

Chad made property registration easier by halving the registration fee.

✓ Enforcing contracts

Chad made enforcing contracts easier by adopting a law that regulates all aspects of mediation as an alternative dispute resolution mechanism.

Chile

✓ Starting a business

Chile made starting a business easier by replacing the requirement to print and present sealed accounting books and invoices to the Internal Revenue Service with an electronic system.

✓ Enforcing contracts

Chile made enforcing contracts easier by introducing an e-system that allows plaintiffs to file the initial complaint electronically.

China

Starting a business

China made starting a business easier by launching online company registrations and by simplifying social security registrations. This reform applies to both Beijing and Shanghai.

✓ Dealing with construction permits

China streamlined the process of obtaining the building permit, the certificate of completion and registering new buildings with the real estate registry. It also improved its building quality control by introducing stricter qualification requirements for professionals in the construction industry and improving public access to information. This reform applies to both Beijing and Shanghai.

Getting electricity

China made getting electricity easier in Beijing and Shanghai by expanding network capacity so that all connections of power loads of 160kW or less are now made directly to the low voltage network, for which the connection process is carried out entirely by the utility free of charge. The time to obtain an electricity connection was also reduced thanks to the rollout of a new mobile application for customers.

Registering property

China made registering property easier by streamlining administrative procedures and by increasing the reliability and transparency of its land administration system. This reform applies to both Beijing and Shanghai.

Protecting minority investors

China strengthened minority investor protections by increasing shareholders' rights and role in major corporate decisions, clarifying ownership and control structures and requiring reimbursement of legal expenses incurred by shareholders. This reform applies to both Beijing and Shanghai.

✓ Paying taxes

China made paying taxes easier by abolishing the business tax, allowing for joint filing and payment of all stamp duties and by implementing several administrative reforms to lower the compliance time. These reforms apply to both Beijing and Shanghai. Beijing also made paying taxes less costly by reducing the housing fund rate paid by the employer.

✓ Trading across borders

China reduced the time and cost to export and import by implementing a single window, eliminating administrative charges, increasing transparency and encouraging competition. These reforms apply to both Beijing and Shanghai.

Comoros

✓ Enforcing contracts

The Comoros made enforcing contracts easier by adopting a law that regulates all aspects of mediation as an alternative dispute resolution mechanism.

Congo, Dem. Rep.

✓ Registering property

The Democratic Republic of Congo made property registration easier by reducing the fees for securing property titles.

✓ Trading across borders

The Democratic Republic of Congo reduced the time needed to export and import by implementing the national trade single window.

✓ Enforcing contracts

The Democratic Republic of Congo made enforcing contracts easier by adopting a law that regulates all aspects of mediation as an alternative dispute resolution mechanism.

Congo, Rep.

✓ Registering property

The Republic of Congo made property registration easier by reducing the property transfer fee.

✓ Enforcing contracts

The Republic of Congo made enforcing contracts easier by adopting a law that regulates all aspects of mediation as an alternative dispute resolution mechanism.

Costa Rica

× Starting a business

Costa Rica made starting a business more expensive by introducing a new legal entities tax.

Labor market regulation

Costa Rica changed regulations pertaining to the content of dismissal letters, non-discrimination, special protection for employees and limitations to strikes and implemented a new jurisdictional structure of the labor courts.

Côte d'Ivoire

✓ Starting a business

Côte d'Ivoire made starting a business easier by eliminating the requirement to notarize company deeds.

✓ Dealing with construction permits

Côte d'Ivoire strengthened construction quality control by appointing an independent architect in the commission tasked with reviewing building permit applications.

✓ Getting credit

Côte d'Ivoire improved access to credit information by expanding its credit bureau's borrower coverage and beginning to distribute data from utility companies.

✓ Paying taxes

Côte d'Ivoire made paying taxes easier by introducing an online platform for filing corporate income tax and value added tax returns.

✓ Enforcing contracts

Côte d'Ivoire made enforcing contracts easier by adopting a law that regulates all aspects of mediation as an alternative dispute resolution mechanism.

Croatia

✓ Registering property

Croatia made transferring property more efficient by digitizing its land registry.

Cyprus

Protecting minority investors

Cyprus strengthened minority investor protections by increasing disclosure of related-party transactions and strengthening shareholders' rights and role in major corporate decisions.

✓ Paying taxes

Cyprus made paying taxes easier by abolishing the immovable property tax, discontinuing the special contribution for private sector employees, private sector pensioners and self-employed individuals, introducing an online system for filing value added tax returns and value added tax refund claims and reducing the sewerage duty tax rates.

Denmark

✓ Enforcing contracts

Denmark made enforcing contracts easier by introducing an online platform that allows users to file the initial complaint electronically and judges and lawyers to manage cases electronically.

Djibouti

Starting a business

Djibouti made starting a business easier by creating a one-stop shop for business start-up.

Registering property

Djibouti made property transfer easier and more transparent by reducing registration fees, implementing strict deadlines to register the sale agreement with the tax authority, scanning the majority of land titles for Djibouti Ville and by requiring by law that all property sales transactions be registered at the land registry to become opposable to third parties.

✓ Getting credit

Djibouti strengthened access to credit by broadening the scope of assets that can be used as collateral, allowing future assets to be used as collateral, allowing general description of debts and obligations and providing secured creditors with absolute priority outside bankruptcy.

✓ Protecting minority investors

Djibouti strengthened minority investor protections by requiring greater disclosure of transactions with interested parties, strengthening remedies against interested directors, extending access to corporate information before trial, increasing shareholders' rights and role in major corporate decisions, clarifying ownership and control structures and requiring greater corporate transparency.

✓ Enforcing contracts

Djibouti made enforcing contracts easier by establishing a dedicated division within the first-instance court to resolve commercial cases and by adopting a new Code of Civil Procedure that regulates voluntary conciliation and mediation proceedings, as well as time standards for key court events.

Resolving insolvency

Djibouti made resolving insolvency easier by making insolvency proceedings more accessible for creditors and granting them greater participation in the proceedings.

Dominican Republic

✓ Protecting minority investors

The Dominican Republic strengthened minority investor protections by increasing the independence of boards of directors, requiring the roles of chairperson and president to fall on different individuals and charging potential acquirers of significant stakes to make their acquisitions through a public offering.

Ecuador

✓ Paying taxes

Ecuador made paying taxes easier and less costly by discontinuing the solidarity contributions introduced in 2016 and by allowing employers to deduct an additional 100% on amounts paid to cover private medical insurance.

Egypt, Arab Rep.

✓ Starting a business

Egypt made starting a business easier by removing the requirement to obtain a bank certificate and establishing a one-stop shop.

✓ Getting credit

Egypt strengthened access to credit by introducing the possibility of granting a nonpossessory security right in a single category of movable assets without requiring a specific description of the collateral. Secured creditors are now given absolute priority over other claims, such as labor and tax, both outside and within bankruptcy proceedings.

✓ Protecting minority investors

Egypt strengthened minority investors protections by increasing corporate transparency.

✓ Paying taxes

Egypt made paying taxes easier by extending value added tax cash refunds to manufacturers in case of a capital investment.

✓ Resolving insolvency

Egypt made resolving insolvency easier by introducing the reorganization procedure, allowing debtors to initiate the reorganization procedure and granting creditors greater participation in the proceedings.

El Salvador

Dealing with construction permits

El Salvador made dealing with construction permits less time-consuming by eliminating the requirement to obtain a feasibility study for rainwater drainage for land plots under 1,000 square meters.

Trading across borders

El Salvador made exporting easier by introducing an intermediate customs post for shipments transiting through the Anguiatú land border.

Equatorial Guinea

✓ Enforcing contracts

Equatorial Guinea made enforcing contracts easier by adopting a law that regulates all aspects of mediation as an alternative dispute resolution mechanism.

Eswatini

Registering property

Eswatini made registering property easier by increasing the transparency of the land registry.

Ethiopia

✓ Starting a business

Ethiopia made starting a business easier by removing the need to obtain a certificate of competence for certain types of businesses.

✓ Dealing with construction permits

Ethiopia made the process of obtaining construction permits faster by reducing the time needed to obtain planning consent.

✓ Enforcing contracts

Ethiopia made enforcing contracts easier by establishing specialized benches to resolve commercial cases.

Finland

✓ Paying taxes

Finland made paying taxes less costly by reducing the labor contribution rates paid by employers and by introducing a new and more efficient online portal, MyTax, for filing corporate income tax returns.

France

✓ Getting electricity

France made getting electricity easier by streamlining the application process and reducing the time for the external works.

✓ Registering property

France made registering property easier by implementing an electronic registration system and improving efficiency at the land registry.

✓ Paying taxes

France made paying taxes less costly by decreasing the corporate income tax rate, increasing the rate of the competitiveness and employment tax credit (CICE) and decreasing the rates for the territorial economic contribution as well as social security contributions paid by employers.

Labor market regulation

France amended its labor code to modify the amount of severance payments for employees after one, five and ten years of employment.

Gabon

✓ Starting a business

Gabon made starting a business easier by publishing a notice of incorporation with the company registration at the one-stop shop.

✓ Dealing with construction permits

Gabon made dealing with construction permits safer and less expensive by implementing decennial liability and by reducing the cost to obtain a fire safety approval.

Getting electricity

Gabon improved the monitoring and regulation of power outages by beginning to record data for the annual system average interruption duration index (SAIDI) and system average interruption frequency index (SAIFI). Gabon also improved the regulatory framework of the electricity sector as the national regulator now monitors the utility's performance on the reliability of supply.

✓ Registering property

Gabon made registering property easier by increasing the transparency of the land registry.

× Paying taxes

Gabon made paying taxes more difficult by levying two new taxes: the special solidarity contribution tax and the tax for professional training.

✓ Enforcing contracts

Gabon made enforcing contracts easier by adopting a law that regulates all aspects of mediation as an alternative dispute resolution mechanism.

Georgia

Starting a business

Georgia made starting a business easier by allowing voluntary value added tax registration at the time of business incorporation.

✓ Paying taxes

Georgia made paying taxes easier by levying income tax on distributed profits rather than on taxable profits. At the same time, Georgia made paying taxes more difficult by requiring value added tax to be imposed on advance payments for goods and services.

✓ Enforcing contracts

Georgia made enforcing contracts easier by introducing random and automatic assignment of cases to judges throughout the courts.

Ghana

Dealing with construction permits

Ghana strengthened construction quality control by imposing stricter qualification requirements for professionals in charge of technical inspections.

Trading across borders

Ghana made importing easier by implementing a paperless customs clearance processing system.

Greece

Dealing with construction permits

Greece streamlined its construction permitting process as building owners must now use their in-house engineer for the intermediate inspection, as opposed to the municipality.

x Registering property

Greece made registering property more burdensome by requiring a property tax certificate for registering a property transfer.

Grenada

Getting credit

Grenada improved access to credit information through the introduction of regulations that govern the licensing and functioning of credit bureaus in the member states of the Eastern Caribbean Currency Union (ECCU).

Guatemala

✓ Starting a business

Guatemala made starting a business easier by reducing the minimum capital requirement, reducing the registration fees and streamlining registration procedures.

Guinea

✓ Starting a business

Guinea made starting a business easier by allowing registration with the labor promotion agency at the onestop shop.

✓ Dealing with construction permits

Guinea made dealing with construction permits less expensive and timeconsuming by reducing the cost and the time needed to obtain a building permit.

✓ Registering property

Guinea made property registration easier by reducing the property transfer fee.

✓ Trading across borders

Guinea made importing easier by eliminating pre-shipment inspections for imports.

✓ Enforcing contracts

Guinea made enforcing contracts easier by adopting a law that regulates all aspects of mediation as an alternative dispute resolution mechanism.

Guinea-Bissau

✓ Enforcing contracts

Guinea-Bissau made enforcing contracts easier by adopting a law that regulates all aspects of mediation as an alternative dispute resolution mechanism.

Haiti

✓ Getting credit

Haiti improved access to credit information by launching a new credit registry.

Labor market regulation

Haiti amended its legislation pertaining to the 24-hour weekly rest period, weekly holiday and night work premiums, other work-related distribution of hours, services and minimum working age requirements.

Hong Kong SAR, China

✓ Getting electricity

Hong Kong SAR, China, made the process of getting an electricity connection faster by establishing a specialized task force to undertake the trenching, excavation and reinstatement of the underground cables.

Hungary

✓ Paying taxes

Hungary made paying taxes less costly by decreasing the social tax rate paid by the employer and by reducing the corporate income tax rate to a flat rate.

India

✓ Starting a business

India made starting a business easier by fully integrating multiple application forms into a general incorporation form. India also replaced the value added tax with the GST (Goods and Services Tax) for which the registration process is faster. These reforms apply to both Delhi and Mumbai. At the same time, Mumbai abolished the practice of site inspections for registering companies under the Shops and Establishments Act.

✓ Dealing with construction permits

India streamlined the process of obtaining a building permit and made it faster and less expensive to obtain a construction permit. It also improved building quality control by introducing decennial liability and insurance. This reform applies to both Delhi and Mumbai.

✓ Getting electricity

The Delhi Electricity Regulatory Commission reduced charges for low voltage connections. Getting electricity was also made easier in Delhi through a reduction in the time for the utility to carry out the external connection works.

Getting credit

India strengthened access to credit by amending its insolvency law. Secured creditors are now given absolute priority over other claims within insolvency proceedings. This reform applies to both Delhi and Mumbai.

✓ Paying taxes

India made paying taxes easier by replacing many indirect taxes with a single indirect tax, the GST, for the entire country. India also made paying taxes less costly by reducing the corporate income tax rate and the employees' provident funds scheme rate paid by the employer. This reform applies to both Delhi and Mumbai.

Trading across borders

India reduced the time and cost to export and import through various initiatives, including the implementation of electronic sealing of containers, the upgrading of port infrastructure and allowing electronic submission of supporting documents with digital signatures. This reform applies to both Delhi and Mumbai.

Labor market regulation

India (Mumbai) changed regulations pertaining to weekly holiday work, overtime hours and paid annual leave.

Indonesia

Starting a business

Indonesia made starting a business easier by combining different social security registrations and by reducing notarization fees in both Jakarta and Surabaya. Also, different registrations were combined at the one-stop shop in Surabaya.

Registering property

Indonesia made registering property easier by reducing the time to solve land disputes at the first-instance court and enhanced the transparency of the land registry. This reform applies to both Jakarta and Surabaya.

✓ Getting credit

Indonesia improved access to credit information by distributing data from

retailers and utility companies. This reform applies to both Jakarta and Surabaya.

Iran, Islamic Rep.

✓ Paying taxes

The Islamic Republic of Iran made paying taxes easier by introducing an online system for filing social security contributions, allowing the possibility of filing value added tax refund claims online, amending corporate income tax returns online and making payment of additional tax liability at the bank.

✓ Trading across borders

The Islamic Republic of Iran made exporting and importing easier by enhancing the national trade single window.

Ireland

x Registering property

Ireland made property registration more costly by increasing the stamp duty on a non-residential property transfer.

✓ Getting credit

Ireland improved access to credit information by establishing a new credit registry.

✓ Enforcing contracts

Ireland made enforcing contracts easier by introducing a consolidated law on voluntary mediation.

Israel

✓ Registering property

Israel made registering property easier by reducing the time needed to obtain a municipal tax clearance certificate and by increasing the transparency of the land registry and cadaster.

Labor market regulation

Israel changed regulations pertaining to working hours per week, overtime hours and maternity leave.

Italy

x Paying taxes

Italy made paying taxes more costly by introducing lower exemptions on social security contributions paid by employers for employees hired between January 1, 2016, and December 12, 2016.

Jamaica

✓ Getting credit

Jamaica improved access to credit information by distributing data from utility companies.

Jordan

✓ Getting credit

Jordan improved access to credit information by reporting data on credit payments from a retailer.

✓ Protecting minority investors

Jordan strengthened minority investor protections by extending access to evidence before trial, increasing shareholders' rights and role in major corporate decisions, clarifying ownership and control structures and requiring greater corporate transparency.

✓ Paying taxes

Jordan made paying taxes easier by implementing an online system for filing and payment of general sales tax.

✓ Enforcing contracts

Jordan made enforcing contracts easier by introducing a system that allows users to pay court fees electronically.

Kazakhstan

Starting a business

Kazakhstan made starting a business easier by reducing the time required for value added tax registration.

Trading across borders

Kazakhstan made trading across borders easier by introducing an electronic customs declaration system, ASTANA-1 IS, as well as reducing customs administrative fees.

✓ Enforcing contracts

Kazakhstan made enforcing contracts easier by making judgments rendered at all levels in commercial cases publicly available and publishing performance measurement reports on local commercial courts.

Kenya

✓ Registering property

Kenya made registering property easier by introducing an online system to clear land rent rates.

✓ Getting credit

Kenya strengthened access to credit by introducing a new law on secured transactions that created a unified secured transactions legal framework and establishing a new unified and notice-based collateral registry.

Protecting minority investors

Kenya strengthened minority investor protections by increasing disclosure requirements, regulating the approval of transactions with interested parties and increasing available remedies if said transactions are prejudicial, increasing shareholders' rights and role in major corporate decisions and requiring greater corporate transparency.

Paying taxes

Kenya made paying taxes easier by merging all permits into a single unified business permit and by simplifying the value added tax schedule on its iTax platform.

Resolving insolvency

Kenya made resolving insolvency easier by facilitating the continuation of the debtor's business during insolvency proceedings, providing for equal treatment of creditors in reorganization proceedings and granting creditors greater participation in the insolvency proceedings.

Kosovo

✓ Dealing with construction permits

Kosovo made dealing with construction permits easier by streamlining the inspection system through the use of an in-house engineer.

Paying taxes

Kosovo made paying taxes easier by allowing taxpayers to claim value added tax refund on the standard value added tax return form, by streamlining the value added tax audit process and by eliminating the requirement to report purchases over €500 (\$570).

✓ Trading across borders

Kosovo made exporting easier by streamlining customs clearance at the border.

Kuwait

✓ Starting a business

Kuwait made starting a business easier by eliminating the paid-in minimum capital requirement.

✓ Protecting minority investors

Kuwait strengthened minority investor protections by requiring an independent review of related-party transactions and clarifying ownership and control structures.

Kyrgyz Republic

✓ Protecting minority investors

The Kyrgyz Republic strengthened minority investor protections by increasing shareholders' rights and role in major corporate decisions, strengthening the independence of boards of directors and barring subsidiaries from acquiring shares issued by their parent companies.

✓ Trading across borders

The Kyrgyz Republic made trading across borders easier by streamlining exports within the Eurasian Economic Union.

✓ Enforcing contracts

The Kyrgyz Republic made enforcing contracts easier by introducing a pretrial conference as part of the case management techniques in court and adopting a consolidated law on voluntary mediation.

Resolving insolvency

The Kyrgyz Republic made resolving insolvency easier by facilitating the continuation of the debtor's business during insolvency proceedings and granting creditors greater access to information on the debtor's financial situation during the proceedings.

Lao PDR

✓ Trading across borders

Lao PDR made trading across borders faster by streamlining the customs clearance process.

Latvia

x Registering property

Latvia made property transfer less transparent by not publishing statistical data on the number of land disputes for 2017.

Lesotho

✓ Trading across borders

Lesotho made exporting and importing easier by implementing an automated customs data management system, ASYCUDA.

Lithuania

✓ Protecting minority investors

Lithuania strengthened minority investor protections by introducing

greater requirements for the disclosure of the compensation of directors and other high-ranking officers on an individual basis.

Paying taxes

Lithuania made paying taxes easier by merging the filing and payment of two labor contributions and issuing prepopulated value added tax returns.

Trading across borders

Lithuania made exporting easier by enhancing its automated customs data management system.

Labor market regulation

Lithuania changed legislation on working hours, paid annual leave, as well as notice period and severance payments in case of redundancy.

Luxembourg

Labor market regulation

Luxembourg increased post-natal maternity leave, amended statutory provisions for leave for personal reasons and family leave, introduced state cofinancing of professional training and amended pre-retirement rules.

Macedonia, FYR

Dealing with construction permits

FYR Macedonia made the construction permitting process less costly by reducing the land development fees.

Madagascar

Dealing with construction permits

Madagascar strengthened construction quality control by appointing an independent architect in the commission tasked with reviewing building permit applications and reduced the cost to obtain a building permit.

Getting credit

Madagascar improved access to credit information through the introduction of a new law governing the establishment, licensing and functioning of credit bureaus.

✓ Enforcing contracts

Madagascar made enforcing contracts easier by introducing an automated system that randomly assigns cases to judges and that allows judges to manage cases electronically.

Malawi

✓ Registering property

Malawi made property transfer faster by decentralizing the consent to transfer property to local government authorities.

Enforcing contracts

Malawi made enforcing contracts easier by adopting new civil procedure rules regulating time standards for key court events.

Malaysia

✓ Starting a business

Malaysia made starting a business easier by introducing an online registration system for the goods and service tax.

✓ Dealing with construction permits

Malaysia streamlined the process of obtaining a building permit and made it faster to obtain construction permits.

✓ Getting electricity

Malaysia made getting electricity easier by eliminating the site visit for new commercial electricity connections.

✓ Registering property

Malaysia made property transfer simpler by implementing an online single window platform to carry out property searches.

✓ Trading across borders

Malaysia made trading across borders easier by introducing electronic forms and by enhancing its risk-based inspection system. Malaysia also made importing and exporting easier by improving infrastructure and the port operation system at Port Klang.

Resolving insolvency

Malaysia made resolving insolvency easier by introducing the reorganization procedure.

Labor market regulation

Malaysia changed regulations pertaining to unemployment protection.

Mali

✓ Enforcing contracts

Mali made enforcing contracts easier by adopting a law that regulates all aspects of mediation as an alternative dispute resolution mechanism.

Labor market regulation

Mali introduced language guaranteeing equal remuneration for work of equal value in the legislation.

Malta

Dealing with construction permits

Malta made dealing with construction permits easier by streamlining the process of obtaining a building permit. On the other hand, Malta increased the time to issue a building permit.

Marshall Islands

x Paying taxes

The Marshall Islands made paying taxes more costly by raising the retirement fund rate paid by employers.

Mauritania

✓ Starting a business

Mauritania made starting a business less costly by eliminating the company deed registration fees.

✓ Dealing with construction permits

Mauritania increased the transparency of dealing with construction permits

by publishing regulations related to construction online free of charge.

✓ Getting credit

Mauritania improved its credit information system by guaranteeing by law borrowers' right to inspect their personal data.

Mauritius

Starting a business

Mauritius made starting a business easier by linking the database of the business registry with the database of the social security office. Mauritius also eliminated the requirement for married women to provide a marriage certificate when applying for a national identity card.

Registering property

Mauritius made registering property easier by increasing the transparency of the land administration system.

Protecting minority investors

Mauritius strengthened minority investor protections by clarifying ownership and control structures and requiring greater corporate transparency.

Paying taxes

Mauritius made paying taxes easier by introducing an expedited processing system for value added tax refunds and by upgrading its online platform to allow for the online submission of invoices and amended corporate income tax returns.

✓ Trading across borders

Mauritius made exporting easier by introducing a risk-based management system.

Mexico

x Dealing with construction permits

Mexico (Mexico City) made dealing with construction permits more expensive by amending the tax code.

Moldova

Starting a business

Moldova made starting a business easier by removing the requirement to file separately for registration with the national statistics bureau.

Mongolia

Enforcing contracts

Mongolia made enforcing contracts easier by reducing the fees that are advanced by the plaintiff to enforce a judgment.

Morocco

✓ Starting a business

Morocco made starting a business less costly by abolishing the deed registration fee and stamp duties.

✓ Registering property

Morocco made registering property easier by increasing the transparency of the land registry and cadaster and by streamlining administrative procedures.

✓ Trading across borders

Morocco made exporting and importing easier by implementing a paperless customs clearance system and improving infrastructure at the port of Tangier.

Resolving insolvency

Morocco made resolving insolvency easier by facilitating the commencement of proceedings, encouraging the continuation of the debtor's business during insolvency proceedings and by making insolvency proceedings more accessible for creditors and granting them greater participation in the proceedings.

Mozambique

× Starting a business

Mozambique made starting a business more expensive by increasing the cost

to publish the company's deed. At the same time, Mozambique made starting a business less costly by replacing the business license with a notification of activity for some sectors.

✓ Getting electricity

Mozambique improved the monitoring and regulation of power outages by beginning to record data for the annual system average interruption duration index (SAIDI) and system average interruption frequency index (SAIFI). Mozambique also made getting electricity faster by imposing new deadlines for connection procedures and streamlining processes.

✓ Paying taxes

Mozambique made paying taxes easier by reducing the mandatory carry-forward period before taxpayers can request a value added tax cash refund to four months (from 12 months previously).

✓ Trading across borders

Mozambique made trading across borders easier by streamlining the submission of documents for imports, improving infrastructure at the Ressano Garcia border crossing and simplifying export documentary compliance.

Labor market regulation

Mozambique introduced a new social security regulation.

Myanmar

✓ Starting a business

Myanmar made starting a business less expensive by reducing the registration fee.

✓ Getting electricity

Myanmar improved the monitoring and regulation of power outages by beginning to record data for the annual system average interruption duration index (SAIDI) and system average interruption frequency index (SAIFI). Myanmar also made getting electricity more transparent by publishing electricity tariffs online.

Namibia

✓ Enforcing contracts

Namibia made enforcing contracts easier by making performance measurement reports publicly available to show the court's performance and the progress of cases through the court.

Nepal

× Paying taxes

Nepal made paying taxes more difficult by introducing a new labor contribution (gratuity contribution), medical insurance and accident insurance paid by the employer.

Labor market regulation

Nepal changed regulations pertaining to fixed-term contracts, probationary periods, working hours, paid maternity and sick leave, night work for women, thirdparty approval in case of redundancy and unemployment protection.

New Zealand

✓ Starting a business

New Zealand made starting a business less expensive by reducing the fees for name search and company incorporation.

Nicaragua

✓ Getting credit

Nicaragua strengthened access to credit by establishing a unified collateral registry.

Niger

Dealing with construction permits

Niger made dealing with construction permits less costly by reducing the fees associated with obtaining a building permit.

✓ Getting electricity

Niger made the process of getting an electricity connection faster by increasing the stock of material the utility carries and by allowing the internal wiring certificate of conformity to be obtained at the same time as the external connection works.

✓ Registering property

Niger made registering property faster by decreasing the time needed to transfer and register property.

Enforcing contracts

Niger made enforcing contracts easier by introducing a simplified procedure for small claims, rules limiting adjournments and mediation as an alternative dispute resolution mechanism.

Nigeria

✓ Starting a business

Nigeria made starting a business easier by reducing the time needed to register a company at the corporate affairs commission and introducing an online platform to pay stamp duty. This reform applies to both Kano and Lagos.

Getting electricity

Nigeria made getting electricity easier by requiring that the distribution companies obtain the right of way on behalf of the customers and by turning on the electricity once the meter is installed. This reform applies to both Kano and Lagos.

x Registering property

Nigeria (Kano) made property registration less transparent by no longer publishing online the fee schedule and the list of documents necessary to register a property.

✓ Trading across borders

Nigeria reduced the time needed to export and import by implementing joint inspections, the NICIS2 electronic system and around-the-clock operations at Apapa Port. This reform applies to both Kano and Lagos.

✓ Enforcing contracts

Nigeria (Lagos) made enforcing contracts easier by issuing new rules of civil procedure for small claims courts which limit adjournments to unforeseen and exceptional circumstances.

Norway

Labor market regulation

Norway amended its legislation to allow for night work until 11:00 PM if an employer and employee enter into a written agreement.

Oman

x Paying taxes

Oman made paying taxes more costly by increasing the corporate income tax rate and by eliminating the tax exemption on the first 30,000 Omani rials (\$78,000) of taxable profits.

Pakistan

Starting a business

Pakistan made starting a business easier by enhancing the online onestop registration system, replacing several forms for incorporation with a single application and establishing information exchange between the registry and the tax authority. This change applies to both Karachi and Lahore.

✓ Registering property

Pakistan (Lahore) made registering property easier by streamlining and automating administrative procedures and by increasing the transparency of its land administration system. Pakistan (Karachi) made registering property easier by increasing the transparency of the land registry.

✓ Resolving insolvency

Pakistan made resolving insolvency easier by introducing the reorganization

procedure and improving the continuation of the debtor's business during insolvency proceedings. This change applies to both Karachi and Lahore.

Panama

Paying taxes

Panama made paying taxes easier by establishing an online system for filing and payment of corporate income tax, value added tax and real estate tax.

Papua New Guinea

✓ Getting electricity

Papua New Guinea improved the reliability of the electricity supply in Port Moresby by increasing power generation capacity.

Registering property

Papua New Guinea made registering property easier by increasing the transparency of the land administration system.

Protecting minority investors

Papua New Guinea strengthened minority investor protections by introducing greater requirements for the disclosure of direct and indirect beneficial ownership stakes in publicly-listed companies.

x Paying taxes

Papua New Guinea made paying taxes more difficult by mandating bi-weekly reporting and payment of contributions paid by the employer to the superannuation fund.

Paraguay

✓ Getting electricity

Paraguay increased the reliability of power supply by rolling out a Supervisory Control and Data Acquisition (SCADA) automatic energy management system for the monitoring of outages.

✓ Trading across borders

Paraguay reduced the time needed to import by introducing an electronic signature for import customs clearance.

Peru

✓ Starting a business

Peru made starting a business faster by reducing the time required to obtain the municipal license and building safety technical inspection from the district council.

✓ Dealing with construction permits

Peru strengthened construction quality control by imposing stricter qualification requirements for professionals in charge of technical inspections.

Philippines

✓ Starting a business

The Philippines made starting a business easier by simplifying tax registration and business licensing processes. At the same time, the Philippines increased tax registration costs.

✓ Dealing with construction permits

The Philippines improved risk management practices in the construction sector, with latent defect liability insurance now commonly obtained by industry players.

✓ Protecting minority investors

The Philippines strengthened minority investor protections by increasing shareholders' rights and role in major corporate decisions and clarifying ownership and control structures.

x Trading across borders

The Philippines made trading across borders more difficult by increasing the number of inspections for importing, thereby increasing the average time for border compliance.

Poland

x Paying taxes

Poland made paying taxes more complicated by requiring the monthly reporting of value added tax returns, extending the list of goods and services subject to a reverse charge mechanism and introducing new reporting obligations for SAF-T files.

✓ Enforcing contracts

Poland made enforcing contracts easier by introducing an automated system to assign cases to judges randomly.

Portugal

x Registering property

Portugal made registering property more burdensome by reducing the number of officials that can register property transfers.

Puerto Rico (U.S.)

✓ Enforcing contracts

Puerto Rico (territory of the United States) made enforcing contracts easier by introducing a web-based platform that offers lawyers a single access point for electronic filing of the initial complaint and for electronic payment of court fees. The system also allows lawyers and judges to manage case files throughout the litigation process.

Qatar

✓ Starting a business

Qatar made starting a business easier by removing the requirement to open a bank account to deposit the minimum capital.

✓ Getting credit

Qatar improved access to credit information by guaranteeing borrowers the legal right to inspect their credit data from the credit registry.

Romania

x Starting a business

Romania made starting a business more cumbersome by introducing fiscal risk assessment criteria for value added tax applications, thereby increasing the time required to register as a value added tax payer.

Russian Federation

✓ Dealing with construction permits

Russia made the process of obtaining a building permit faster by reducing the time needed to obtain construction and occupancy permits. Russia also increased quality control during construction by introducing risk-based inspections. This reform applies to both Moscow and St. Petersburg.

✓ Getting electricity

Russia made getting electricity faster by imposing new deadlines for connection procedures and by upgrading the utility's single window as well as its internal processes. Getting electricity was also made cheaper by reducing the costs to obtain a connection to the electric network. This reform applies to both Moscow and St. Petersburg.

Paying taxes

Russia made paying taxes less costly by allowing a higher tax depreciation rate for fixed assets. This reform applies to both Moscow and St. Petersburg.

Trading across borders

Russia made trading across borders easier by prioritizing online customs clearance and introducing shortened time limits for its automated completion. This reform applies to both Moscow and St. Petersburg.

Rwanda

Starting a business

Rwanda made starting a business less costly by replacing electronic billing machines with free software for value added tax invoices.

✓ Getting electricity

Rwanda improved the monitoring and regulation of power outages by beginning to record data for the annual system average interruption duration index (SAIDI) and system average interruption frequency index (SAIFI). Rwanda also made getting electricity more time and cost efficient by having the utility supply all connection material.

✓ Registering property

Rwanda made registering property easier by improving the land dispute resolution mechanisms of the land administration system.

✓ Getting credit

Rwanda strengthened access to credit by enacting a new insolvency law. An automatic stay is now imposed on secured creditors for a period of six months and the law provides for relief from such stay when the assets are perishable or are not needed for the reorganization of the company.

✓ Trading across borders

Rwanda reduced the time required to export and import by implementing the Single Customs Territory, risk-based inspections and online certificates.

✓ Enforcing contracts

Rwanda made enforcing contracts easier by issuing new rules of civil procedure which limit adjournments to unforeseen and exceptional circumstances.

✓ Resolving insolvency

Rwanda made resolving insolvency easier by making insolvency proceedings more accessible for creditors and granting them greater participation in the proceedings. Rwanda also made resolving insolvency more difficult by hindering the continuation of the debtor's business during insolvency proceedings.

San Marino

x Registering property

San Marino made registering property more expensive by increasing the property transfer tax.

✓ Getting credit

San Marino improved access to credit information by launching a new credit registry.

São Tomé and Príncipe

✓ Enforcing contracts

São Tomé and Príncipe made enforcing contracts easier by adopting a new code of procedural costs that simplified and reduced court fees.

Saudi Arabia

✓ Getting electricity

Saudi Arabia improved the reliability of electricity supply by imposing a new compensation scheme to incentivize the utility to improve service reliability.

✓ Protecting minority investors

Saudi Arabia strengthened minority investor protections by providing clear rules for the liability of directors and increasing the role of shareholders in major decisions.

✓ Trading across borders

Saudi Arabia made exporting and importing easier by launching a new electronic single window and extending the hours of operation of customs at the Jeddah port.

✓ Enforcing contracts

Saudi Arabia made enforcing contracts easier by introducing an e-system that allows plaintiffs to file the initial complaint electronically and amending the civil procedure rules to introduce time standards for key court events.

Senegal

Registering property

Senegal made registering property easier by decreasing the time needed to transfer and register property.

✓ Enforcing contracts

Senegal made enforcing contracts easier by adopting a law that regulates all aspects of mediation as an alternative dispute resolution mechanism.

Serbia

✓ Dealing with construction permits

Serbia made dealing with construction permits faster by introducing an electronic application system.

Singapore

Starting a business

Singapore made starting a business easier by abolishing the corporate seals.

✓ Enforcing contracts

Singapore made enforcing contracts easier by introducing a consolidated law on voluntary mediation.

Slovak Republic

✓ Enforcing contracts

The Slovak Republic made enforcing contracts easier by implementing electronic service of process.

Slovenia

Starting a business

Slovenia made starting a business more complicated by requiring companies to report their beneficial ownership separately from business incorporation.

✓ Enforcing contracts

Slovenia made enforcing contracts easier by introducing a pre-trial conference as part of the case management techniques used in court.

South Africa

✓ Starting a business

South Africa made starting a business easier by reducing the time for online business registration.

✓ Getting electricity

South Africa improved the monitoring and regulation of power outages by beginning to record data for the annual system average interruption duration index (SAIDI) and system average interruption frequency index (SAIFI).

South Sudan

Labor market regulation

South Sudan introduced a new Labor Act which modified the rules on working hours, leave benefits and severance payments.

Sri Lanka

✓ Dealing with construction permits

Sri Lanka made dealing with construction permits easier by launching a single window, increasing transparency by providing online access to building regulations and reducing the processing times to issue several building certificates.

✓ Registering property

Sri Lanka made property registration easier by implementing a single window to streamline the process of delivering several certificates and increased transparency by providing online access to cadastral information.

✓ Paying taxes

Sri Lanka made paying taxes easier by introducing online systems for filing corporate income tax, value added tax and employee trust fund contributions.

✓ Enforcing contracts

Sri Lanka made enforcing contracts easier by introducing a pre-trial conference as part of the case management techniques used in court.

Sudan

✓ Starting a business

Sudan made starting a business easier by removing the requirement to have a site inspection to obtain the certificate of incorporation.

✓ Getting credit

Sudan strengthened access to credit by amending its companies act. An automatic stay is now imposed on secured creditors for a period of 30 days and the law provides for relief from such stay when the assets are perishable or are not needed for the reorganization of the company. Secured creditors are now given absolute priority over other claims, such as labor and tax, within bankruptcy proceedings.

✓ Protecting minority investors

Sudan strengthened minority investor protections by easing access to evidence in shareholder litigation and increasing rights and role of shareholders in private companies.

✓ Enforcing contracts

Sudan made enforcing contracts easier by recognizing voluntary conciliation and mediation as ways of resolving commercial disputes.

✓ Resolving insolvency

Sudan made resolving insolvency easier by facilitating the continuation of the debtor's business during insolvency proceedings, providing for the rejection of undervalued transactions and overly burdensome contracts and granting creditors greater participation in the proceedings.

Taiwan, China

Dealing with construction permits

Taiwan, China, made dealing with construction permits less time-consuming by improving the efficiency of its single window counter in the Taipei City Construction Management Office.

✓ Protecting minority investors

Taiwan, China, strengthened minority investor protections by enhancing ownership and control structures in listed companies.

Tajikistan

Trading across borders

Tajikistan made trading across borders easier by streamlining customs clearance with Uzbekistan through the Simplified Customs Corridor agreement.

Tanzania

Starting a business

Tanzania made starting a business easier by launching online company registrations.

Thailand

Starting a business

Thailand made starting a business less costly by introducing fixed registration fees.

Getting electricity

Thailand made getting electricity easier by streamlining the number of procedures needed to obtain a new connection. Thailand also increased the transparency of electricity tariff changes.

Paying taxes

Thailand made paying taxes easier by enhancing its online platform for calculating and filing corporate income tax.

Trading across borders

Thailand made trading across borders faster by introducing the E-Matching system for electronic cargo control, thereby reducing the time for border compliance.

Timor-Leste

✓ Starting a business

Timor-Leste made starting a business less costly by reducing the paid-in minimum capital requirement.

Togo

✓ Starting a business

Togo made starting a business easier by reducing the minimum capital requirement, introducing an online platform for company name search, reducing the registration fees and allowing entrepreneurs to pay the fees directly at the one-stop shop.

✓ Dealing with construction permits

Togo made dealing with construction permits safer by implementing decennial liability and insurance and strengthening quality control before construction. Togo also reduced the cost to obtain a building permit.

✓ Getting electricity

Togo improved the monitoring and regulation of power outages by beginning to record data for the annual system average interruption duration index (SAIDI) and system average interruption frequency index (SAIFI). Togo also made getting electricity less costly by reducing the amount billed by the utility for the external works as well as the security deposit for a new connection.

✓ Registering property

Togo reduced the time needed to transfer property by scanning the majority of land titles in Lomé and by creating an office exclusively dedicated to property transfers. Togo also reduced the property transfer tax and increased transparency by making information on cadastral plans and land title ownership freely accessible to all citizens.

Paying taxes

Togo made paying taxes easier by introducing an online platform for filing corporate income tax and value-added tax. Togo also made paying taxes less costly by lowering the corporate income tax rate.

✓ Enforcing contracts

Togo made enforcing contracts easier by adopting a law that regulates all aspects of mediation as an alternative dispute resolution mechanism.

Trinidad and Tobago

× Paying taxes

Trinidad and Tobago made paying taxes more costly by increasing the corporate income tax rate.

Tunisia

✓ Starting a business

Tunisia made starting a business easier by combining different registrations at the one-stop shop.

✓ Registering property

Tunisia made registering property easier by increasing the transparency of the cadaster.

Protecting minority investors

Tunisia strengthened minority investor protections by improving disclosure requirements of related-party transactions to the public and by requiring disclosure of directorships and primary employment.

Paying taxes

Tunisia made paying taxes easier by not extending the exceptional corporate income tax contribution introduced in 2016.

Turkey

✓ Starting a business

Turkey made starting a business easier by removing the paid-in minimum capital requirement and by eliminating the notarization of company documents and legal books.

✓ Dealing with construction permits

Turkey increased the transparency of its building regulations by publishing online all pre-application requirements needed to obtain a construction permit. Turkey also strengthened construction quality control by imposing stricter qualification requirements for professionals in charge of approving architectural plans.

x Registering property

Turkey made registering property more expensive by increasing the costs of transferring property.

✓ Getting credit

Turkey strengthened access to credit by extending the security interest to products, proceeds and replacements of the original collateral; secured creditors are now given absolute priority over other claims, such as labor and tax, both outside and within bankruptcy proceedings. Turkey also improved access to credit information by reporting data on arrears from telecommunications companies.

Paying taxes

Turkey made paying taxes easier by improving the online portal for filing and payment of taxes.

Trading across borders

Turkey reduced the time and cost to export and import through various initiatives, including expanding the functionalities of the national trade single window, enhancing the risk management system and lowering customs brokers' fees.

✓ Enforcing contracts

Turkey made enforcing contracts easier by publishing judgments rendered at all levels in commercial cases and by introducing financial incentives for mediation.

✓ Resolving insolvency

Turkey made resolving insolvency easier by introducing the possibility to obtain post-commencement credit, improving voting arrangements in reorganization and granting creditors greater participation in the proceedings.

Uganda

✓ Trading across borders

Uganda reduced the time needed to export and import by further implementing the Single Customs Territory, as well as by developing the Uganda Electronic Single Window and the Centralized Document Processing Centre.

Ukraine

x Dealing with construction permits

Ukraine made construction permitting more costly by increasing the contribution fee to the city social and engineering-transport infrastructure. On the other hand, Ukraine made dealing with construction permits easier by eliminating a requirement that investors obtain clearance from the State Service of Ukraine for Emergency Situations.

✓ Protecting minority investors

Ukraine strengthened minority investor protections by increasing the requirements for the disclosure in annual reports of related-party transactions.

✓ Trading across borders

Ukraine made trading across borders easier by eliminating the verification requirement on auto parts from the State Service of Export Control.

✓ Enforcing contracts

Ukraine made enforcing contracts easier by introducing a simplified procedure for small claims and pretrial conferences as part of the case management techniques used in all commercial courts.

United Arab Emirates

✓ Starting a business

The United Arab Emirates made starting a business easier by improving online registration.

✓ Getting electricity

The United Arab Emirates made getting electricity easier by eliminating all costs for commercial and industrial connections of up to 150 kilo-Volt-Amperes (kVA).

✓ Registering property

The United Arab Emirates made registering property easier by increasing the transparency of the land administration system.

✓ Getting credit

The United Arab Emirates strengthened access to credit by introducing the possibility of granting a nonpossessory security right in a single category of movable assets without requiring a specific description of the collateral, by allowing out-of-court enforcement of the security interest and by establishing a unified and modern collateral registry.

United Kingdom

Getting electricity

The United Kingdom made getting electricity faster by implementing several initiatives to expedite the external connection works performed by sub-contractors.

United States

Labor market regulation

The United States (New York City) changed regulations pertaining to parental leave.

Uruguay

Dealing with construction permits

Uruguay improved the quality of its building regulations by creating an online portal providing information on the requirements and fees to obtain a building permit.

Uzbekistan

✓ Protecting minority investors

Uzbekistan strengthened minority investor protections by clarifying the ownership and control structures of listed companies.

✓ Paying taxes

Uzbekistan made paying taxes less costly by introducing new classification criteria for enterprises. The new classification allows small enterprises to pay a single social contribution at a fixed rate, but not less than 65% of the minimum wage for each employee.

Trading across borders

Uzbekistan made trading across borders faster by introducing an electronic application and payment system for several export certificates, reducing the time for export documentary compliance.

Vietnam

✓ Starting a business

Vietnam made starting a business easier by publishing the notice of incorporation online and by reducing the cost of business registration.

Paying taxes

Vietnam made paying taxes easier by no longer requiring hard copy submission of the value added tax return and allowing joint payment of the business license tax and value added tax. Vietnam also made paying taxes less costly by reducing the employer's contribution to the labor fund.

✓ Enforcing contracts

Vietnam made enforcing contracts easier by making judgments rendered at all levels in commercial cases available to the public online.

West Bank and Gaza

✓ Registering property

West Bank and Gaza made property registration easier by removing the mandatory requirement to obtain a security check when issuing a purchase permit and publishing official statistics on property transactions at the land registry.

Zambia

✓ Enforcing contracts

Zambia made enforcing contracts easier by making judgments rendered in commercial matters at the appellate and supreme court levels available to the general public online.

Zimbabwe

✓ Starting a business

Zimbabwe made starting a business easier by reducing the time needed to obtain a business license.

✓ Dealing with construction permits

Zimbabwe made dealing with construction permits faster by issuing building permits through a one-stop shop.

✓ Getting credit

Zimbabwe improved access to credit information by increasing the coverage of the credit registry and providing consumer and commercial credit scores to banks and financial institutions.

✓ Enforcing contracts

Zimbabwe made enforcing contracts easier by making judgments rendered at the appellate and supreme court level in commercial cases available to the general public online.

DOING BUSINESS 2019



570 35,530,081 177 30.63 228 48 344 453 324 96 900 750 181 31.76 1,642 29.0 5.0 74 51.78 2.0 25.0 26.5

12.0 4,320 2,873,457 24 96.29 6 9 10 55 8 10 10 77 98 56.44 525 34.9 7.5 39 67.42 2.0 10.0 44.0

14.0

Country Tables

✓ Reform making it easier to do business ✗ Change making it more difficult to do business

AFGHANISTAN			South Asia			GNI per capita (US\$)
Ease of doing business rank (1–190)	167		Ease of doing business score (0–100)	47.77		Population
	10					
 Starting a business (rank) 	49 92.04	V	Getting credit (rank) Score for getting credit (0–100)	99 50.00		Trading across borders (rank) Score for trading across borders (0–100)
Score for starting a business (0–100) Procedures (number)	92.04		Strength of legal rights index (0–10)	50.00 10		Time to export
Time (days)	4.5 8.5		Depth of credit information index (0–12)	0		Documentary compliance (hours)
Cost (% of income per capita)	6.4		Credit bureau coverage (% of adults)	0.0		Border compliance (hours)
Minimum capital (% of income per capita)	0.4		Credit registry coverage (% of adults)	1.3		Cost to export
winimum capital (70 of income per capita)	0.0		creating coverage (// or adults)	1.5		Documentary compliance (US\$)
Dealing with construction permits (rank)	184	V	Protecting minority investors (rank)	26		Border compliance (US\$)
Score for dealing with construction permits (0–100)	34.54		Score for protecting minority investors (0–100)	71.67		Time to import
Procedures (number)	13		Extent of disclosure index (0–10)	8		Documentary compliance (hours)
Time (days)	199		Extent of director liability index (0–10)	1		Border compliance (hours)
Cost (% of warehouse value)	73.0		Ease of shareholder suits index (0–10)	9		Cost to import
Building guality control index (0–15)	3.0		Extent of shareholder rights index (0–10)	9		Documentary compliance (US\$)
51 7			Extent of ownership and control index (0-10)	9		Border compliance (US\$)
Getting electricity (rank)	168		Extent of corporate transparency index (0–10)	7		
Score for getting electricity (0–100)	44.51					Enforcing contracts (rank)
Procedures (number)	6	~	Paying taxes (rank)	177		Score for enforcing contracts (0–100)
Time (days)	114		Score for paying taxes (0–100)	43.27		Time (days)
Cost (% of income per capita)	2,448.3		Payments (number per year)	19		Cost (% of claim value)
Reliability of supply and transparency of tariffs index (0–8)	0		Time (hours per year)	270		Quality of judicial processes index (0–18)
			Total tax and contribution rate (% of profit)	71.4		
Registering property (rank)	186		Postfiling index (0–100)	4.46	V	Resolving insolvency (rank)
Score for registering property (0–100)	27.50					Score for resolving insolvency (0–100)
Procedures (number)	9					Time (years)
Time (days)	250					Cost (% of estate)
Cost (% of property value)	5.0					Recovery rate (cents on the dollar)
Quality of land administration index (0–30)	3.0					Strength of insolvency framework index (0–16)
ALBANIA			Europe & Central Asia			GNI per capita (US\$)
	63			69.51		
Ease of doing business rank (1–190)			Ease of doing business score (0–100)			Population
Ease of doing business rank (1–190) Starting a business (rank)	50		Ease of doing business score (0–100) Getting credit (rank)	44		Population Trading across borders (rank)
Ease of doing business rank (1–190) Starting a business (rank) Score for starting a business (0–100)	50 91.58		Ease of doing business score (0–100) Getting credit (rank) Score for getting credit (0–100)	44 70.00		Population Trading across borders (rank) Score for trading across borders (0–100)
Ease of doing business rank (1–190) Starting a business (rank) Score for starting a business (0–100) Procedures (number)	50 91.58 5		Ease of doing business score (0–100) Getting credit (rank) Score for getting credit (0–100) Strength of legal rights index (0–12)	44 70.00 8		Population Trading across borders (rank) Score for trading across borders (0–100) Time to export
Ease of doing business rank (1–190) Starting a business (rank) Score for starting a business (0–100) Procedures (number) Time (days)	50 91.58 5 5		Ease of doing business score (0–100) Getting credit (rank) Score for getting credit (0–100) Strength of legal rights index (0–12) Depth of credit information index (0–8)	44 70.00 8 6		Population Trading across borders (rank) Score for trading across borders (0–100) Time to export Documentary compliance (hours)
Ease of doing business rank (1–190) Starting a business (rank) Score for starting a business (0–100) Procedures (number) Time (days) Cost (% of income per capita)	50 91.58 5 5 11.3		Ease of doing business score (0–100) Getting credit (rank) Score for getting credit (0–100) Strength of legal rights index (0–12) Depth of credit information index (0–8) Credit bureau coverage (% of adults)	44 70.00 8 6 0.0		Population Trading across borders (rank) Score for trading across borders (0–100) Time to export Documentary compliance (hours) Border compliance (hours)
Ease of doing business rank (1–190) Starting a business (rank) Score for starting a business (0–100) Procedures (number) Time (days)	50 91.58 5 5		Ease of doing business score (0–100) Getting credit (rank) Score for getting credit (0–100) Strength of legal rights index (0–12) Depth of credit information index (0–8)	44 70.00 8 6		Population Trading across borders (rank) Score for trading across borders (0–100) Time to export Documentary compliance (hours) Border compliance (hours) Cost to export
Ease of doing business rank (1–190) Starting a business (rank) Score for starting a business (0–100) Procedures (number) Time (days) Cost (% of income per capita) Minimum capital (% of income per capita)	50 91.58 5 5 11.3 0.0		Ease of doing business score (0–100) Getting credit (rank) Score for getting credit (0–100) Strength of legal rights index (0–12) Depth of credit information index (0–8) Credit bureau coverage (% of adults) Credit registry coverage (% of adults)	44 70.00 8 6 0.0 57.4		Population Trading across borders (rank) Score for trading across borders (0–100) <i>Time to export</i> Documentary compliance (hours) Border compliance (hours) <i>Cost to export</i> Documentary compliance (US\$)
Ease of doing business rank (1–190) Starting a business (rank) Score for starting a business (0–100) Procedures (number) Time (days) Cost (% of income per capita) Minimum capital (% of income per capita) Dealing with construction permits (rank)	50 91.58 5 11.3 0.0 151		Ease of doing business score (0–100) Getting credit (rank) Score for getting credit (0–100) Strength of legal rights index (0–12) Depth of credit information index (0–8) Credit bureau coverage (% of adults) Credit registry coverage (% of adults) Protecting minority investors (rank)	44 70.00 8 6 0.0 57.4 26		Population Trading across borders (rank) Score for trading across borders (0–100) Time to export Documentary compliance (hours) Border compliance (hours) Cost to export Documentary compliance (US\$) Border compliance (US\$)
Ease of doing business rank (1–190) Starting a business (rank) Score for starting a business (0–100) Procedures (number) Time (days) Cost (% of income per capita) Minimum capital (% of income per capita) Dealing with construction permits (rank) Score for dealing with construction permits (0–100)	50 91.58 5 11.3 0.0 151 57.01		Ease of doing business score (0–100) Getting credit (rank) Score for getting credit (0–100) Strength of legal rights index (0–12) Depth of credit information index (0–8) Credit bureau coverage (% of adults) Credit registry coverage (% of adults) Protecting minority investors (rank) Score for protecting minority investors (0–100)	44 70.00 8 6 0.0 57.4 26 71.67		Population Trading across borders (rank) Score for trading across borders (0–100) Time to export Documentary compliance (hours) Border compliance (hours) Cost to export Documentary compliance (US\$) Border compliance (US\$) Time to import
Ease of doing business rank (1–190) Starting a business (rank) Score for starting a business (0–100) Procedures (number) Time (days) Cost (% of income per capita) Minimum capital (% of income per capita) Dealing with construction permits (rank) Score for dealing with construction permits (0–100) Procedures (number)	50 91.58 5 11.3 0.0 151 57.01 18		Ease of doing business score (0–100) Getting credit (rank) Score for getting credit (0–100) Strength of legal rights index (0–12) Depth of credit information index (0–8) Credit bureau coverage (% of adults) Credit registry coverage (% of adults) Protecting minority investors (rank) Score for protecting minority investors (0–100) Extent of disclosure index (0–10)	44 70.00 8 6 0.0 57.4 26 71.67 9		Population Trading across borders (rank) Score for trading across borders (0–100) Time to export Documentary compliance (hours) Border compliance (hours) Cost to export Documentary compliance (US\$) Border compliance (US\$) Time to import Documentary compliance (hours)
Ease of doing business rank (1–190) Starting a business (rank) Score for starting a business (0–100) Procedures (number) Time (days) Cost (% of income per capita) Minimum capital (% of income per capita) Dealing with construction permits (rank) Score for dealing with construction permits (0–100) Procedures (number) Time (days)	50 91.58 5 11.3 0.0 151 57.01 18 299		Ease of doing business score (0–100) Getting credit (rank) Score for getting credit (0–100) Strength of legal rights index (0–12) Depth of credit information index (0–8) Credit bureau coverage (% of adults) Credit registry coverage (% of adults) Protecting minority investors (rank) Score for protecting minority investors (0–100) Extent of director liability index (0–10)	44 70.00 8 6 0.0 57.4 26 71.67 9 7		Population Trading across borders (rank) Score for trading across borders (0–100) Time to export Documentary compliance (hours) Border compliance (hours) Cost to export Documentary compliance (US\$) Border compliance (US\$) Time to import Documentary compliance (hours) Border compliance (hours) Border compliance (hours)
Ease of doing business rank (1–190) Starting a business (rank) Score for starting a business (0–100) Procedures (number) Time (days) Cost (% of income per capita) Minimum capital (% of income per capita) Dealing with construction permits (rank) Score for dealing with construction permits (0–100) Procedures (number) Time (days) Cost (% of warehouse value)	50 91.58 5 11.3 0.0 151 57.01 18 299 5.6		Ease of doing business score (0–100) Getting credit (rank) Score for getting credit (0–100) Strength of legal rights index (0–12) Depth of credit information index (0–8) Credit bureau coverage (% of adults) Credit presure overage (% of adults) Protecting minority investors (rank) Score for protecting minority investors (0–100) Extent of disclosure index (0–10) Extent of director liability index (0–10)	44 70.00 8 6 0.0 57.4 26 71.67 9 7 7 7		Population Trading across borders (rank) Score for trading across borders (0–100) Time to export Documentary compliance (hours) Cost to export Documentary compliance (US\$) Border compliance (US\$) Time to import Documentary compliance (hours) Border compliance (hours) Border compliance (hours) Cost to import Documentary compliance (hours) Border compliance (hours) Border compliance (hours)
Ease of doing business rank (1–190) Starting a business (rank) Score for starting a business (0–100) Procedures (number) Time (days) Cost (% of income per capita) Minimum capital (% of income per capita) Dealing with construction permits (rank) Score for dealing with construction permits (0–100) Procedures (number) Time (days)	50 91.58 5 11.3 0.0 151 57.01 18 299		Ease of doing business score (0–100) Getting credit (rank) Score for getting credit (0–100) Strength of legal rights index (0–12) Depth of credit information index (0–8) Credit bureau coverage (% of adults) Credit registry coverage (% of adults) Protecting minority investors (rank) Score for protecting minority investors (0–100) Extent of disclosure index (0–10) Extent of director liability index (0–10) Extent of shareholder rights index (0–10) Extent of shareholder rights index (0–10)	44 70.00 8 6 0.0 57.4 26 71.67 9 7 7 7 6		Population Trading across borders (rank) Score for trading across borders (0–100) Time to export Documentary compliance (hours) Cost to export Documentary compliance (US\$) Border compliance (US\$) Time to import Documentary compliance (hours) Border compliance (hours) Cost to import Documentary compliance (hours) Cost to import Documentary compliance (US\$)
Ease of doing business rank (1–190) Starting a business (rank) Score for starting a business (0–100) Procedures (number) Time (days) Cost (% of income per capita) Minimum capital (% of income per capita) Dealing with construction permits (rank) Score for dealing with construction permits (0–100) Procedures (number) Time (days) Cost (% of warehouse value) Building quality control index (0–15)	50 91.58 5 11.3 0.0 151 57.01 18 299 5.6 13.0		Ease of doing business score (0–100) Getting credit (rank) Score for getting credit (0–100) Strength of legal rights index (0–12) Depth of credit information index (0–8) Credit bureau coverage (% of adults) Credit registry coverage (% of adults) Protecting minority investors (rank) Score for protecting minority investors (0–100) Extent of disclosure index (0–10) Extent of director liability index (0–10) Extent of shareholder suits index (0–10) Extent of shareholder rights index (0–10) Extent of shareholder rights index (0–10) Extent of shareholder rights index (0–10)	44 70.00 8 6 0.0 57.4 26 71.67 9 7 7 7 7 6 6		Population Trading across borders (rank) Score for trading across borders (0–100) Time to export Documentary compliance (hours) Cost to export Documentary compliance (US\$) Border compliance (US\$) Time to import Documentary compliance (hours) Border compliance (hours) Border compliance (hours) Cost to import Documentary compliance (hours) Border compliance (hours) Border compliance (hours)
Ease of doing business rank (1–190) Starting a business (rank) Score for starting a business (0–100) Procedures (number) Time (days) Cost (% of income per capita) Minimum capital (% of income per capita) Dealing with construction permits (rank) Score for dealing with construction permits (0–100) Procedures (number) Time (days) Cost (% of warehouse value) Building quality control index (0–15) Getting electricity (rank)	50 91.58 5 11.3 0.0 151 57.01 18 299 5.6 13.0 140		Ease of doing business score (0–100) Getting credit (rank) Score for getting credit (0–100) Strength of legal rights index (0–12) Depth of credit information index (0–8) Credit bureau coverage (% of adults) Credit registry coverage (% of adults) Protecting minority investors (rank) Score for protecting minority investors (0–100) Extent of disclosure index (0–10) Extent of director liability index (0–10) Extent of shareholder rights index (0–10) Extent of shareholder rights index (0–10)	44 70.00 8 6 0.0 57.4 26 71.67 9 7 7 7 6		Population Trading across borders (rank) Score for trading across borders (0–100) Time to export Documentary compliance (hours) Gost to export Documentary compliance (US\$) Time to import Documentary compliance (hours) Border compliance (hours) Cost to import Documentary compliance (US\$) Border compliance (US\$) Border compliance (US\$) Border compliance (US\$) Border compliance (US\$)
Ease of doing business rank (1–190) Starting a business (rank) Score for starting a business (0–100) Procedures (number) Time (days) Cost (% of income per capita) Minimum capital (% of income per capita) Dealing with construction permits (rank) Score for dealing with construction permits (0–100) Procedures (number) Time (days) Cost (% of warehouse value) Building quality control index (0–15) Getting electricity (rank) Score for getting electricity (0–100)	50 91.58 5 11.3 0.0 151 57.01 18 299 5.6 13.0 140 57.71		Ease of doing business score (0–100) Getting credit (rank) Score for getting credit (0–100) Strength of legal rights index (0–12) Depth of credit information index (0–8) Credit bureau coverage (% of adults) Credit presau coverage (% of adults) Protecting minority investors (rank) Score for protecting minority investors (0–100) Extent of disclosure index (0–10) Extent of disclosure index (0–10) Extent of shareholder suits index (0–10) Extent of shareholder rights index (0–10) Extent of coversibility index (0–10)	44 70.00 8 6 0.0 57.4 26 71.67 9 7 7 6 6 6 8	r	Population Trading across borders (rank) Score for trading across borders (0–100) Time to export Documentary compliance (hours) Border compliance (hours) Cost to export Documentary compliance (US\$) Border compliance (US\$) Time to import Documentary compliance (hours) Gorder compliance (hours) Gorder compliance (hours) Border compliance (hours) Gost to import Documentary compliance (US\$) Border compliance (US\$)
Ease of doing business rank (1–190) Starting a business (rank) Score for starting a business (0–100) Procedures (number) Time (days) Cost (% of income per capita) Minimum capital (% of income per capita) Dealing with construction permits (rank) Score for dealing with construction permits (0–100) Procedures (number) Time (days) Cost (% of warehouse value) Building quality control index (0–15) Getting electricity (rank) Score for getting electricity (0–100) Procedures (number)	50 91.58 5 11.3 0.0 151 57.01 18 299 5.6 13.0 140 57.71 6		Ease of doing business score (0–100) Getting credit (rank) Score for getting credit (0–100) Strength of legal rights index (0–12) Depth of credit information index (0–8) Credit bureau coverage (% of adults) Credit registry coverage (% of adults) Protecting minority investors (rank) Score for protecting minority investors (0–100) Extent of director liability index (0–10) Extent of director liability index (0–10) Extent of shareholder rights index (0–10) Extent of covmorship and control index (0–10) Extent of covmorship and control index (0–10) Extent of corporate transparency index (0–10) Paying taxes (rank)	44 70.00 8 6 0.0 57.4 26 71.67 7 7 7 7 6 6 8 8	r	Population Trading across borders (rank) Score for trading across borders (0–100) Time to export Documentary compliance (hours) Border compliance (hours) Cost to export Documentary compliance (US\$) Border compliance (US\$) Border compliance (US\$) Border compliance (hours) Cost to import Documentary compliance (hours) Border compliance (hours) Border compliance (S\$) Border compliance (US\$) Enforcing contracts (rank) Score for enforcing contracts (0–100)
Ease of doing business rank (1–190) Starting a business (rank) Score for starting a business (0–100) Procedures (number) Time (days) Cost (% of income per capita) Minimum capital (% of income per capita) Dealing with construction permits (rank) Score for dealing with construction permits (0–100) Procedures (number) Time (days) Cost (% of warehouse value) Building quality control index (0–15) Getting electricity (rank) Score for getting electricity (0–100) Procedures (number) Time (days)	50 91.58 5 5 11.3 0.0 151 57.01 18 299 5.6 13.0 140 57.71 6 134		Ease of doing business score (0–100) Getting credit (ank) Score for getting credit (0–100) Strength of legal rights index (0–12) Depth of credit information index (0–8) Credit bureau coverage (% of adults) Credit registry coverage (% of adults) Protecting minority investors (rank) Score for protecting minority investors (0–100) Extent of disclosure index (0–10) Extent of shareholder rights index (0–10) Extent of shareholder rights index (0–10) Extent of discredit rights index (0–10) Extent of discredit rights index (0–10) Extent of shareholder rights index (0–10) Extent of corporate transparency index (0–10) Paying taxes (rank) Score for paying taxes (0–100)	44 70.00 8 6 0.0 57.4 26 71.67 9 7 7 6 6 6 8 8 122 64.91	r	Population Trading across borders (rank) Score for trading across borders (0–100) Time to export Documentary compliance (hours) Border compliance (hours) Cost to export Documentary compliance (US\$) Time to import Documentary compliance (hours) Border compliance (US\$) Time to import Documentary compliance (hours) Cost to import Documentary compliance (US\$) Border compliance (US\$) Enforcing contracts (rank) Score for enforcing contracts (0–100) Time (days)
Ease of doing business rank (1–190) Starting a business (rank) Score for starting a business (0–100) Procedures (number) Time (days) Cost (% of income per capita) Minimum capital (% of income per capita) Dealing with construction permits (rank) Score for dealing with construction permits (0–100) Procedures (number) Time (days) Cost (% of warehouse value) Building quality control index (0–15) Getting electricity (rank) Score for getting electricity (0–100) Procedures (number) Time (days) Cost (% of income per capita)	50 91.58 5 11.3 0.0 151 57.01 18 299 5.6 13.0 140 57.71 6		Ease of doing business score (0–100) Getting credit (rank) Score for getting credit (0–100) Strength of legal rights index (0–12) Depth of credit information index (0–8) Credit bureau coverage (% of adults) Credit bureau coverage (% of adults) Protecting minority investors (rank) Score for protecting minority investors (0–100) Extent of disclosure index (0–10) Extent of disclosure index (0–10) Extent of shareholder suits index (0–10) Extent of shareholder suits index (0–10) Extent of corporate transparency index (0–10) Extent of corporate transparency index (0–10) Paying taxes (rank) Score for paying taxes (0–100) Payments (number per year)	44 70.00 8 6 0.0 57.4 26 71.67 7 7 7 7 6 6 8 8	r	Population Trading across borders (rank) Score for trading across borders (0–100) Time to export Documentary compliance (hours) Border compliance (hours) Cost to export Documentary compliance (US\$) Border compliance (US\$) Border compliance (US\$) Border compliance (hours) Cost to import Documentary compliance (US\$) Border compliance (US\$) Enforcing contracts (rank) Score for enforcing contracts (0–100) Time (days) Cost (% of claim value)
Ease of doing business rank (1–190) Starting a business (rank) Score for starting a business (0–100) Procedures (number) Time (days) Cost (% of income per capita) Minimum capital (% of income per capita) Dealing with construction permits (rank) Score for dealing with construction permits (0–100) Procedures (number) Time (days) Cost (% of warehouse value) Building quality control index (0–15) Getting electricity (rank) Score for getting electricity (0–100) Procedures (number) Time (days)	50 91.58 5 5 11.3 0.0 151 57.01 18 299 5.6 13.0 140 57.71 6 134 504.7		Ease of doing business score (0–100) Getting credit (rank) Score for getting credit (0–100) Strength of legal rights index (0–12) Depth of credit information index (0–8) Credit bureau coverage (% of adults) Credit registry coverage (% of adults) Protecting minority investors (rank) Score for protecting minority investors (0–100) Extent of director liability index (0–10) Extent of director liability index (0–10) Extent of shareholder suits index (0–10) Extent of covporate transparency index (0–10) Extent of covporate transparency index (0–10) Extent of corporate transparency index (0–10) Extent of shareholder rights index (0–10) Extent of covporate transparency index (0–10) Extent of corporate transparency index (0–10) Faying taxes (rank) Score for paying taxes (0–100) Payments (number per year) Time (hours per year)	44 70.00 8 6 0.0 57.4 26 71.67 9 7 7 6 6 8 8 2 2 6 4.91 35	r	Population Trading across borders (rank) Score for trading across borders (0–100) Time to export Documentary compliance (hours) Border compliance (hours) Cost to export Documentary compliance (US\$) Time to import Documentary compliance (hours) Border compliance (US\$) Time to import Documentary compliance (hours) Cost to import Documentary compliance (US\$) Border compliance (US\$) Enforcing contracts (rank) Score for enforcing contracts (0–100) Time (days)
Ease of doing business rank (1–190) Starting a business (rank) Score for starting a business (0–100) Procedures (number) Time (days) Cost (% of income per capita) Minimum capital (% of income per capita) Dealing with construction permits (rank) Score for dealing with construction permits (0–100) Procedures (number) Time (days) Cost (% of warehouse value) Building quality control index (0–15) Getting electricity (rank) Score for getting electricity (0–100) Procedures (number) Time (days) Cost (% of income per capita)	50 91.58 5 5 11.3 0.0 151 57.01 18 299 5.6 13.0 140 57.71 6 134 504.7		Ease of doing business score (0–100) Getting credit (rank) Score for getting credit (0–100) Strength of legal rights index (0–12) Depth of credit information index (0–8) Credit bureau coverage (% of adults) Credit bureau coverage (% of adults) Protecting minority investors (rank) Score for protecting minority investors (0–100) Extent of disclosure index (0–10) Extent of disclosure index (0–10) Extent of shareholder suits index (0–10) Extent of shareholder suits index (0–10) Extent of corporate transparency index (0–10) Extent of corporate transparency index (0–10) Paying taxes (rank) Score for paying taxes (0–100) Payments (number per year)	44 70.00 8 6 0.0 57.4 9 7 6 6 8 8 122 64.91 3 5252	r	Population Trading across borders (rank) Score for trading across borders (0–100) Time to export Documentary compliance (hours) Border compliance (hours) Cost to export Documentary compliance (US\$) Border compliance (US\$) Border compliance (US\$) Border compliance (hours) Cost to import Documentary compliance (US\$) Border compliance (US\$) Enforcing contracts (rank) Score for enforcing contracts (0–100) Time (days) Cost (% of claim value)
Ease of doing business rank (1–190) Starting a business (rank) Score for starting a business (0–100) Procedures (number) Time (days) Cost (% of income per capita) Minimum capital (% of income per capita) Dealing with construction permits (rank) Score for dealing with construction permits (0–100) Procedures (number) Time (days) Cost (% of warehouse value) Building quality control index (0–15) Getting electricity (rank) Score for negating electricity (0–100) Procedures (number) Time (days) Cost (% of income per capita) Reliability of supply and transparency of tariffs index (0–8) Registering property (rank) Score for registering property (0–100)	50 91.58 5 5 11.3 0.0 151 57.01 18 299 5.6 13.0 140 57.71 6 134 504.7 3		Ease of doing business score (0–100) Getting credit (rank) Score for getting credit (0–100) Strength of legal rights index (0–12) Depth of credit information index (0–8) Credit bureau coverage (% of adults) Credit registry coverage (% of adults) Protecting minority investors (rank) Score for protecting minority investors (0–100) Extent of director liability index (0–10) Extent of shareholder rights index (0–10) Extent of shareholder rights index (0–10) Extent of corporate transparency index (0–10) Extent of corporate transparency index (0–10) Extent of corporate transparency index (0–10) Extent of propersity aves (0–100) Extent of propersity av	44 70.00 8 6 0.0 57.4 26 71.67 9 7 7 7 6 6 8 8 8 252 252 37.3	~	Population Trading across borders (rank) Score for trading across borders (0–100) Time to export Documentary compliance (hours) Border compliance (hours) Cost to export Documentary compliance (US\$) Border compliance (US\$) Border compliance (US\$) Border compliance (US\$) Border compliance (hours) Cost to import Documentary compliance (US\$) Border compliance (US\$)
Ease of doing business rank (1–190) Starting a business (rank) Score for starting a business (0–100) Procedures (number) Time (days) Cost (% of income per capita) Minimum capital (% of income per capita) Dealing with construction permits (rank) Score for dealing with construction permits (0–100) Procedures (number) Time (days) Cost (% of warehouse value) Building quality control index (0–15) Getting electricity (rank) Score for getting electricity (0–100) Procedures (number) Time (days) Cost (% of income per capita) Reliability of supply and transparency of tariffs index (0–8) Registering property (rank)	50 91.58 5 5 11.3 0.0 151 57.01 18 299 5.6 13.0 140 57.71 6 134 4 504.7 3 98		Ease of doing business score (0–100) Getting credit (rank) Score for getting credit (0–100) Strength of legal rights index (0–12) Depth of credit information index (0–8) Credit bureau coverage (% of adults) Credit registry coverage (% of adults) Protecting minority investors (rank) Score for protecting minority investors (0–100) Extent of director liability index (0–10) Extent of shareholder rights index (0–10) Extent of shareholder rights index (0–10) Extent of corporate transparency index (0–10) Extent of corporate transparency index (0–10) Extent of corporate transparency index (0–10) Extent of propersity aves (0–100) Extent of propersity av	44 70.00 8 6 0.0 57.4 26 71.67 9 7 7 7 6 6 8 8 8 252 252 37.3	r	Population Trading across borders (rank) Score for trading across borders (0–100) Time to export Documentary compliance (hours) Border compliance (hours) Cost to export Documentary compliance (US\$) Border compliance (US\$) Border compliance (US\$) Border compliance (hours) Cost to import Documentary compliance (US\$) Border compliance (US\$) Cost (% of claim value) Quality of judicial processes index (0–18) Resolving insolvency (rank)
Ease of doing business rank (1–190) Starting a business (rank) Score for starting a business (0–100) Procedures (number) Time (days) Cost (% of income per capita) Minimum capital (% of income per capita) Dealing with construction permits (rank) Score for dealing with construction permits (0–100) Procedures (number) Time (days) Cost (% of warehouse value) Building quality control index (0–15) Getting electricity (rank) Score for negating electricity (0–100) Procedures (number) Time (days) Cost (% of income per capita) Reliability of supply and transparency of tariffs index (0–8) Registering property (rank) Score for registering property (0–100)	50 91.58 5 5 11.3 0.0 151 57.01 18 299 5.6 6 13.0 140 57.71 6 134 504.7 3 98 62.08		Ease of doing business score (0–100) Getting credit (rank) Score for getting credit (0–100) Strength of legal rights index (0–12) Depth of credit information index (0–8) Credit bureau coverage (% of adults) Credit registry coverage (% of adults) Protecting minority investors (rank) Score for protecting minority investors (0–100) Extent of director liability index (0–10) Extent of shareholder rights index (0–10) Extent of shareholder rights index (0–10) Extent of corporate transparency index (0–10) Extent of corporate transparency index (0–10) Extent of corporate transparency index (0–10) Extent of propersity aves (0–100) Extent of propersity av	44 70.00 8 6 0.0 57.4 26 71.67 9 7 7 7 6 6 8 8 8 252 252 37.3	r	Population Trading across borders (rank) Score for trading across borders (0–100) Time to export Documentary compliance (hours) Border compliance (hours) Cost to export Documentary compliance (US\$) Border compliance (US\$) Border compliance (US\$) Border compliance (hours) Documentary compliance (hours) Border compliance (hours) Border compliance (hours) Border compliance (US\$) Cost (% of claim value) Quality of judicial processes index (0–18) Resolving insolvency (rank) Score for resolving insolvency (0–100)
Ease of doing business rank (1–190) Starting a business (rank) Score for starting a business (0–100) Procedures (number) Time (days) Cost (% of income per capita) Dealing with construction permits (rank) Score for dealing with construction permits (0–100) Procedures (number) Time (days) Cost (% of warehouse value) Building quality control index (0–15) Getting electricity (rank) Score for getting electricity (0–100) Procedures (number) Time (days) Cost (% of income per capita) Reliability of supply and transparency of tariffs index (0–8) Registering property (rank) Score for registering property (0–100) Procedures (number)	50 91.58 5 5 11.3 0.0 151 57.01 18 299 5.6 13.0 140 57.71 6 134 504.7 3 98 62.08 5 5		Ease of doing business score (0–100) Getting credit (rank) Score for getting credit (0–100) Strength of legal rights index (0–12) Depth of credit information index (0–8) Credit bureau coverage (% of adults) Credit registry coverage (% of adults) Protecting minority investors (rank) Score for protecting minority investors (0–100) Extent of director liability index (0–10) Extent of shareholder rights index (0–10) Extent of shareholder rights index (0–10) Extent of corporate transparency index (0–10) Extent of corporate transparency index (0–10) Extent of corporate transparency index (0–10) Extent of propersity aves (0–100) Extent of propersity av	44 70.00 8 6 0.0 57.4 26 71.67 9 7 7 7 6 6 8 8 8 252 252 37.3	r	Population Trading across borders (rank) Score for trading across borders (0–100) Time to export Documentary compliance (hours) Border compliance (hours) Cost to export Documentary compliance (US\$) Border compliance (US\$) Border compliance (US\$) Border compliance (hours) Cost to import Documentary compliance (hours) Cost to import Documentary compliance (US\$) Border compliance (US\$)
Ease of doing business rank (1–190) Starting a business (rank) Score for starting a business (0–100) Procedures (number) Time (days) Cost (% of income per capita) Minimum capital (% of income per capita) Dealing with construction permits (rank) Score for dealing with construction permits (0–100) Procedures (number) Time (days) Cost (% of warehouse value) Building quality control index (0–15) Getting electricity (rank) Score for getting electricity (0–100) Procedures (number) Time (days) Cost (% of income per capita) Reliability of supply and transparency of tariffs index (0–8) Registering property (nank) Score for registering property (0–100) Procedures (number) Time (days) Cost (% of income per capita) Reliability of supply and transparency of tariffs index (0–8)	50 91.58 5 5 11.3 0.0 151 57.01 18 299 5.6 130 140 57.71 6 134 504.7 3 98 62.08 5 19		Ease of doing business score (0–100) Getting credit (rank) Score for getting credit (0–100) Strength of legal rights index (0–12) Depth of credit information index (0–8) Credit bureau coverage (% of adults) Credit registry coverage (% of adults) Protecting minority investors (rank) Score for protecting minority investors (0–100) Extent of director liability index (0–10) Extent of shareholder rights index (0–10) Extent of shareholder rights index (0–10) Extent of corporate transparency index (0–10) Extent of corporate transparency index (0–10) Extent of corporate transparency index (0–10) Extent of propersity aves (0–100) Extent of propersity av	44 70.00 8 6 0.0 57.4 26 71.67 9 7 7 7 6 6 8 8 8 252 252 37.3	~	Population Trading across borders (rank) Score for trading across borders (0–100) Time to export Documentary compliance (hours) Border compliance (hours) Cost to export Documentary compliance (US\$) Border compliance (US\$) Time to import Documentary compliance (hours) Border compliance (US\$) Border compliance (LS\$) Border compliance (US\$) Cost (% of claim value) Quality of judicial processes index (0–18) Resolving insolvency (rank) Score for resolving insolvency (0–100) Time (years) Cost (% of estate)

✔ Change making it more difficult to do business making it easier to do business

	ALGERIA Ease of doing business rank (1–190)	157	Middle East & No Ease of doing busi
	Starting a business (rank)	150	Getting credit (ran
	Score for starting a business (0–100) Procedures (number)	78.07 12	Score for getting crea Strength of legal righ
	Time (days)	17.5	Depth of credit inform
	Cost (% of income per capita) Minimum capital (% of income per capita)	11.8 0.0	Credit bureau covera Credit registry covera
	Dealing with construction permits (rank)	129	Protecting minorit
	Score for dealing with construction permits (0–100) Procedures (number)	63.28 19	Score for protecting r Extent of disclosure in
	Time (days)	136	Extent of director liab
	Cost (% of warehouse value) Building quality control index (0–15)	7.8 12.0	Ease of shareholder s Extent of shareholder Extent of ownership a
r	Getting electricity (rank)	106 69.58	Extent of corporate tr
	Score for getting electricity (0–100) Procedures (number)	5	Paying taxes (rank)
	Time (days) Cost (% of income per capita) Reliability of supply and transparency of tariffs index (0–8)	93 1,478.3 5	Score for paying taxe Payments (number pe Time (hours per year)
	Registering property (rank)	165	Total tax and contrib Postfiling index (0–10
	Score for registering property (0-100)	44.26	
	Procedures (number) Time (days)	10 55	
	Cost (% of property value)	7.1	
	Quality of land administration index (0–30) ANGOLA	7.5	Sub-Saharan Afr
	Ease of doing business rank (1–190)	173	Ease of doing busi
	Starting a business (rank) Score for starting a business (0–100)	139 80.52	Getting credit (ran Score for getting cred
	Procedures (number)	7	Strength of legal righ
	Time (days) Cost (% of income per capita)	36 13.9	Depth of credit inform Credit bureau covera
	Minimum capital (% of income per capita)	0.0	Credit registry covera
	Dealing with construction permits (rank) Score for dealing with construction permits (0–100)	87 68.93	Protecting minorit Score for protecting r
	Procedures (number)	10	Extent of disclosure in
	Time (days) Cost (% of warehouse value)	173 0.4	Extent of director liab Ease of shareholder s
	Building quality control index (0–15)	6.0	Extent of shareholder Extent of ownership a
r	Getting electricity (rank)	152	Extent of corporate tr
	Score for getting electricity (0–100) Procedures (number)	54.08 7	Paying taxes (rank)
	Time (days)	121 786.7	Score for paying taxe
	Cost (% of income per capita) Reliability of supply and transparency of tariffs index (0–8)	3	Payments (number pe Time (hours per year)
		5	Total tay and contribu
	Registering property (rank)	170	Total tax and contribute Postfiling index (0–10)
	Score for registering property (0-100)	170 43.16	
	Score for registering property (0–100) Procedures (number) Time (days)	170 43.16 6 190	
	Score for registering property (0–100) Procedures (number) Time (days) Cost (% of property value)	170 43.16 6 190 2.8	
	Score for registering property (0–100) Procedures (number) Time (days)	170 43.16 6 190	
	Score for registering property (0–100) Procedures (number) Time (days) Cost (% of property value) Quality of land administration index (0–30)	170 43.16 6 190 2.8	Postfiling index (0–10
	Score for registering property (0–100) Procedures (number) Time (days) Cost (% of property value) Quality of land administration index (0–30) ANTIGUA AND BARBUDA Ease of doing business rank (1–190) Starting a business (rank)	170 43.16 6 190 2.8 7.0 112 131	Postfiling index (0–10 Latin America & Ease of doing busin Getting credit (rani
	Score for registering property (0–100) Procedures (number) Time (days) Cost (% of property value) Quality of land administration index (0–30) ANTIGUA AND BARBUDA Ease of doing business rank (1–190)	170 43.16 6 190 2.8 7.0 112	Postfiling index (0–10 Latin America & Ease of doing busi Getting credit (ran Score for getting cred trength of legal righ
	Score for registering property (0–100) Procedures (number) Time (days) Cost (% of property value) Quality of land administration index (0–30) ANTIGUA AND BARBUDA Ease of doing business rank (1–190) Starting a business (rank) Score for starting a business (0–100) Procedures (number) Time (days)	170 43.16 6 190 2.8 7.0 112 131 81.74 9 22	Postfiling index (0–10 Latin America & Ease of doing busi Getting credit (ran Score for getting crec Strength of legal righ Depth of credit inform
	Score for registering property (0–100) Procedures (number) Time (days) Cost (% of property value) Quality of land administration index (0–30) ANTIGUA AND BARBUDA Ease of doing business rank (1–190) Starting a business (rank) Score for starting a business (0–100) Procedures (number)	170 43.16 6 190 2.8 7.0 112 131 81.74 9	Postfiling index (0–10 Latin America & Ease of doing busi Getting credit (ran Score for getting cred trength of legal righ
	Score for registering property (0–100) Procedures (number) Time (days) Quality of land administration index (0–30) ANTIGUA AND BARBUDA Ease of doing business rank (1–190) Starting a business (rank) Score for starting a business (0–100) Procedures (number) Time (days) Cost (% of income per capita) Minimum capital (% of income per capita) Dealing with construction permits (rank)	170 43.16 6 190 2.8 7.0 112 131 81.74 9 22 8.7 0.0 97	 Postfiling index (0–10 Latin America & Ease of doing busin Getting credit (rant Score for getting credit Score for getting credit (rant Score for getting credit regard) Getting credit (rant Score for getting credit for getting credit and the score for getting credit for an and the score for getting credit for getting credit per score for g
	Score for registering property (0–100) Procedures (number) Time (days) Cost (% of property value) Quality of land administration index (0–30) ANTIGUA AND BARBUDA Ease of doing business rank (1–190) Starting a business (nank) Score for starting a business (0–100) Procedures (number) Time (days) Cost (% of income per capita) Minimum capital (% of income per capita) Dealing with construction permits (rank) Score for dealing with construction permits (0–100)	170 43.16 6 190 2.8 7.0 112 131 81.74 9 22 8.7 0.0 97 68.14	Postfiling index (0–10 Latin America & Ease of doing busi Getting credit (ran) Score for getting cred Strength of legal righ Depth of credit inform Credit bureau covera Credit registry covera Protecting minorit Score for protecting r
	Score for registering property (0–100) Procedures (number) Time (days) Cost (% of property value) Quality of land administration index (0–30) ANTIGUA AND BARBUDA Ease of doing business rank (1–190) Starting a business (rank) Score for starting a business (0–100) Procedures (number) Time (days) Cost (% of income per capita) Minimum capital (% of income per capita) Dealing with construction permits (vank) Score for dealing with construction permits (0–100) Procedures (number) Time (days)	170 43.16 6 190 2.8 131 81.74 9 22 8.7 0.0 97 68.14 18 135	 Postfiling index (0–10 Latin America & Ease of doing busin Getting credit (rant Score for getting credit score for getting credit score for credit inform Credit inform Credit bureau covera Credit registry covera Protecting minorit Score for protecting r Extent of disclosure in Extent of disclosure in Extent of discretor liab
	Score for registering property (0–100) Procedures (number) Time (days) Cost (% of property value) Quality of land administration index (0–30) ANTIGUA AND BARBUDA Ease of doing business rank (1–190) Starting a business (rank) Score for starting a business (0–100) Procedures (number) Time (days) Cost (% of income per capita) Minimum capital (% of income per capita) Dealing with construction permits (rank) Score for dealing with construction permits (0–100) Procedures (number)	170 43.16 6 190 2.8 7.0 112 131 81.74 9 22 8.7 0.0 97 68.14 18	Postfiling index (0–10 Latin America & Ease of doing busin Getting credit (ran) Score for getting cred Strength of legal righ Depth of credit inform Credit bureau covera Credit registry covera Protecting minorit Score for protecting r Extent of disclosure in Extent of disclosure in Extent of shareholder Extent of shareholder
	Score for registering property (0–100) Procedures (number) Time (days) Cost (% of property value) Quality of land administration index (0–30) ANTIGUA AND BARBUDA Ease of doing business rank (1–190) Starting a business (nank) Score for starting a business (0–100) Procedures (number) Time (days) Cost (% of income per capita) Minimum capital (% of income per capita) Dealing with construction permits (rank) Score for dealing with construction permits (0–100) Procedures (number) Time (days) Cost (% of warehouse value) Building quality control index (0–15)	170 43.16 6 190 2.8 7.0 112 131 81.74 9 22 8.7 0.0 97 68.14 18 135 0.8 9.0 63	Postfiling index (0–10 Latin America & Ease of doing busi Getting credit (ran Score for getting cred Strength of legal righ Depth of credit inform Credit bureau covera Credit registry covera Protecting minorit Score for protecting r Extent of disclosure in Extent of director liab Ease of shareholders 2
	Score for registering property (0–100) Procedures (number) Time (days) Cost (% of property value) Quality of land administration index (0–30) ANTIGUA AND BARBUDA Ease of doing business rank (1–190) Starting a business (rank) Score for starting a business (0–100) Procedures (number) Time (days) Cost (% of income per capita) Minimum capital (% of income per capita) Dealing with construction permits (rank) Score for dealing with construction permits (0–100) Procedures (number) Time (days) Cost (% of warehouse value) Building quality control index (0–15) Getting electricity (rank) Score for getting electricity (0–100) Procedures (number) Time (days)	170 43.16 6 190 2.8 7.0 112 131 81.74 9 22 8.7 0.0 97 68.14 135 0.8 9.0 380.39 4	Postfiling index (0–10 Latin America & Ease of doing busi Getting credit (rant Score for getting cred Strength of legal righ Depth of credit inform Credit bureau covera Credit registry covera Protecting minorit Score for protecting r Extent of disclosure i Extent of disclosure i Extent of shareholder Extent of shareholder Extent of corporate tr Paying taxes (rank)
	Score for registering property (0–100) Procedures (number) Time (days) Cost (% of property value) Quality of land administration index (0–30) ANTIGUA AND BARBUDA Ease of doing business rank (1–190) Starting a business (nank) Score for starting a business (0–100) Procedures (number) Time (days) Cost (% of income per capita) Minimum capital (% of income per capita) Dealing with construction permits (rank) Score for dealing with construction permits (0–100) Procedures (number) Time (days) Cost (% of warehouse value) Building quality control index (0–15) Getting electricity (rank) Score for getting electricity (0–100) Procedures (number) Time (days)	170 43.16 6 190 2.8 7 112 131 81.74 9 22 8.7 0.0 97 68.14 135 0.8 9.0 90 63 80.39 4 42	Postfiling index (0–10 Latin America & Ease of doing busi Getting credit (ran Score for getting cred Score for getting cred Credit bureau covera Credit registry covera Credit registry covera Protecting minorit Score for protecting r Extent of disclosure i Extent of director liat Ease of shareholder Extent of coverspirate Extent of coverspirat
	Score for registering property (0–100) Procedures (number) Time (days) Cost (% of property value) Quality of land administration index (0–30) ANTIGUA AND BARBUDA Ease of doing business rank (1–190) Starting a business (nank) Score for starting a business (0–100) Procedures (number) Time (days) Cost (% of income per capita) Minimum capital (% of income per capita) Dealing with construction permits (rank) Score for dealing with construction permits (0–100) Procedures (number) Time (days) Cost (% of warehouse value) Building quality control index (0–15) Getting electricity (rank) Score for getting electricity (0–100) Procedures (number) Time (days) Cost (% of income per capita) Reliability of supply and transparency of tariffs index (0–8)	170 43.16 6 190 2.8 7 112 131 81.74 9 22 8.7 0.0 97 68.14 135 0.8 9.0 90 68.39 4 42 109.9 4	 Postfiling index (0–10 Latin America & Ease of doing busing the second sec
	Score for registering property (0–100) Procedures (number) Time (days) Cost (% of property value) Quality of land administration index (0–30) ANTIGUA AND BARBUDA Ease of doing business rank (1–190) Starting a business (rank) Score for starting a business (0–100) Procedures (number) Time (days) Cost (% of income per capita) Minimum capital (% of income per capita) Dealing with construction permits (n-100) Procedures (number) Time (days) Cost (% of warehouse value) Building quality control index (0–15) Getting electricity (nank) Score for desting electricity (0–100) Procedures (number) Time (days) Cost (% of income per capita) Reliability of supply and transparency of tariffs index (0–8) Registering property (nank) Score for registering property (0–100)	170 43.16 6 190 2.8 7.0 112 131 81.74 9 22 8.7 0.0 97 68.14 135 0.8 9.0 9.7 68.14 135 0.8 9.0 63 80.39 4 4 22 109,0 4 120 56.63	Postfiling index (0–10 Latin America & Ease of doing busi Getting credit (rant Score for getting cred Strength of legal righ Depth of credit inform Credit bureau covera Credit registry covera Protecting minorit Score for protecting r Extent of disclosure i Extent of disclosure i Extent of shareholder s Extent of shareholder s Extent of shareholder s Extent of corporate tt Paying taxes (rank) Score for paying taxe Payments (number pe Time (hours per year)
	Score for registering property (0–100) Procedures (number) Time (days) Cost (% of property value) Quality of land administration index (0–30) ANTIGUA AND BARBUDA Ease of doing business rank (1–190) Starting a business (nank) Score for starting a business (0–100) Procedures (number) Time (days) Cost (% of income per capita) Minimum capital (% of income per capita) Dealing with construction permits (nank) Score for dealing with construction permits (0–100) Procedures (number) Time (days) Cost (% of warehouse value) Building quality control index (0–15) Getting electricity (rank) Score for getting electricity (0–100) Procedures (number) Time (days) Cost (% of income per capita) Reliability of supply and transparency of tariffs index (0–8) Registering property (rank) Score for registering property (0–100) Procedures (number) Time (days)	170 43.16 6 190 2.8 7.0 112 131 81.74 9 22 8.7 0.0 97 68.14 18 135 0.8 97 68.14 18 135 0.8 97 68.14 18 135 0.8 97 68.14 10 97 68.14 10 22 8.7 0.0 97 68.14 12 12 10 12 10 12 10 12 12 12 12 12 12 12 12 12 12 12 12 12	 Postfiling index (0–10 Latin America & Ease of doing busing the second sec
	Score for registering property (0–100) Procedures (number) Time (days) Cost (% of property value) Quality of land administration index (0–30) ANTIGUA AND BARBUDA Ease of doing business rank (1–190) Starting a business (nank) Score for starting a business (0–100) Procedures (number) Time (days) Cost (% of income per capita) Minimum capital (% of income per capita) Dealing with construction permits (rank) Score for dealing with construction permits (0–100) Procedures (number) Time (days) Cost (% of warehouse value) Building quality control index (0–15) Getting electricity (rank) Score for getting electricity (0–100) Procedures (number) Time (days) Cost (% of income per capita) Reliability of supply and transparency of tariffs index (0–8) Registering property (rank) Score for registering property (0–100) Procedures (number)	170 43.16 6 190 2.8 7 112 131 81.74 9 22 8.7 0.0 97 68.14 135 0.8 90 97 68.14 135 0.8 9.0 90 639 4 4 22 0.9 97 68.14 135 0.8 90 90 97 68.16 14 12 131 14 135 14 14 14 14 14 14 14 14 14 14 14 14 14	 Postfiling index (0–10 Latin America & Ease of doing busing the second sec

I

I

	Reform making it e			ficult to do business
North Africa siness score (0–100)	49.65		NI per capita (US\$) pulation	3,960 41,318,142
	178		•	173
ank) redit (0—100)	10.00		ading across borders (rank) ore for trading across borders (0–100)	38.43
ghts index (0–12) ormation index (0–8)	2		ne to export cumentary compliance (hours)	149
rage (% of adults)	0.0		rder compliance (hours)	80
erage (% of adults)	3.2		ost to export	374
rity investors (rank)	168		cumentary compliance (US\$) rder compliance (US\$)	593
g minority investors (0–100)	35.00 4		ne to import	96
e index (0–10) iability index (0–10)	4		cumentary compliance (hours) rder compliance (hours)	210
r suits index (0–10)	5		nst to import	400
der rights index (0–10) p and control index (0–10)	3 4		cumentary compliance (US\$) rder compliance (US\$)	400
transparency index (0–10)	4			113
k)	156		forcing contracts (rank) ore for enforcing contracts (0–100)	112 54.78
xes (0–100)	53.91		ne (days)	630
per year) ar)	27 265		ist (% of claim value) iality of judicial processes index (0–18)	21.8 5.5
ibution rate (% of profit)	66.0			70
-100)	49.77		solving insolvency (rank) pre for resolving insolvency (0–100)	76 49.24
		Tir	ne (years)	1.3
			ist (% of estate) covery rate (cents on the dollar)	7.0 50.8
			rength of insolvency framework index (0–16)	7.0
frica	42.05		NI per capita (US\$)	3,330
siness score (0–100)	43.86		pulation	29,784,193
ank) redit (0–100)	184 5.00		ading across borders (rank) ore for trading across borders (0–100)	174 36.15
ghts index (0–12)	1	Tir	ne to export	
ormation index (0—8) rrage (% of adults)	0 0.0		cumentary compliance (hours) rder compliance (hours)	96 164
erage (% of adults)	1.6	Сс	ost to export	
rity investors (rank)	89		cumentary compliance (US\$) rder compliance (US\$)	240 825
g minority investors (0–100)	55.00		ne to import	025
e index (0—10) iability index (0—10)	4		cumentary compliance (hours) rder compliance (hours)	96 72
r suits index (0–10)	6	Сс	ost to import	
der rights index (0–10) p and control index (0–10)	7		cumentary compliance (US\$) rder compliance (US\$)	460 1,030
transparency index (0–10)	4	DO		
ik)	104		forcing contracts (rank) ore for enforcing contracts (0–100)	186 26.26
xes (0–100)	69.54	Tir	ne (days)	1,296
per year) ar)	31 287		ist (% of claim value) iality of judicial processes index (0–18)	44.4 4.5
ibution rate (% of profit)	49.1	QL	anty of judicial processes index (0–18)	4.5
-100)	94.95		esolving insolvency (rank)	168 0.00
			pre for resolving insolvency (0–100) ne (years)	no practice
			ist (% of estate) covery rate (cents on the dollar)	no practice 0.0
			ength of insolvency framework index (0–16)	0.0
& Caribbean		G	NI per capita (US\$)	14,170
siness score (0–100)	59.48	Ро	pulation	102,012
ank)	161		ading across borders (rank)	108
edit (0–100) ghts index (0–12)	25.00 5		ore for trading across borders (0–100) ne to export	68.73
ormation index (0–8)	0	Do	cumentary compliance (hours)	51
rage (% of adults) rage (% of adults)	0.0 0.0		rder compliance (hours) ost to export	61
		Do	cumentary compliance (US\$)	121
rity investors (rank) g minority investors (0—100)	99 51.67		rder compliance (US\$) ne to import	546
e index (0–10)	4	Do	cumentary compliance (hours)	48
iability index (0–10) r suits index (0–10)	8 8		rder compliance (hours) ost to import	61
der rights index (0–10)	4	Do	cumentary compliance (US\$)	100
p and control index (0–10) e transparency index (0–10)	4	RO	rder compliance (US\$)	546
			forcing contracts (rank)	34
ik) xes (0–100)	144 58.96		ore for enforcing contracts (0–100) ne (days)	68.11 476
per year)	57	Co	st (% of claim value)	27.1
ar) ibution rate (% of profit)	177 42.8	Qu	ality of judicial processes index (0–18)	11.5
-100)	69.40		esolving insolvency (rank)	132
			ore for resolving insolvency (0–100) ne (years)	35.40 3.0
		Co	st (% of estate)	7.0
			covery rate (cents on the dollar) ength of insolvency framework index (0–16)	36.8 5.0

ARGENTINA Ease of doing business rank (1–190)	119	Latin America & Caribbean Ease of doing business score (0–100)	58.80	GNI per capita (US\$) Population	13,0 44,271,0
, , , ,		3 ()			
Starting a business (rank)	128 81.99	Getting credit (rank)	85	Trading across borders (rank) Score for trading across borders (0–100)	
Score for starting a business (0–100) Procedures (number)	81.99	Score for getting credit (0–100) Strength of legal rights index (0–12)	55.00 3	Time to export	65
ime (days)	11	Depth of credit information index (0–12)	8	Documentary compliance (hours)	
Cost (% of income per capita)	5.3	Credit bureau coverage (% of adults)	100.0	Border compliance (hours)	
Vinimum capital (% of income per capita)	0.0	Credit registry coverage (% of adults)	45.7	Cost to export	
				Documentary compliance (US\$)	
Dealing with construction permits (rank)	174	Protecting minority investors (rank)	57	Border compliance (US\$)	
Score for dealing with construction permits (0–100)	51.01	Score for protecting minority investors (0–100)	61.67	Time to import	
Procedures (number) Fime (days)	21 341	Extent of disclosure index (0–10) Extent of director liability index (0–10)	7	Documentary compliance (hours) Border compliance (hours)	
Cost (% of warehouse value)	2.9	Ease of shareholder suits index (0–10)	6	Cost to import	
Building quality control index (0–15)	11.0	Extent of shareholder rights index (0–10)	8	Documentary compliance (US\$)	
sanang quanty control mack (o 15)	1110	Extent of ownership and control index (0–10)	7	Border compliance (US\$)	1,
Getting electricity (rank)	103	Extent of corporate transparency index (0–10)	7	• • •	
core for getting electricity (0–100)	70.02			Enforcing contracts (rank)	
Procedures (number)	6	Paying taxes (rank)	169	Score for enforcing contracts (0–100)	55
Fime (days) Cost (% of income per capita)	92 21.0	Score for paying taxes (0–100) Payments (number per year)	49.34 9	Time (days) Cost (% of claim value)	:
Reliability of supply and transparency of tariffs index (0–8)	21.0	Time (hours per year)	311.5	Quality of judicial processes index (0–18)	
lenability of supply and transparency of tarms index (0=0)	J	Total tax and contribution rate (% of profit)	106.0	Quality of Judicial processes findex (0-10)	
Registering property (rank)	119	Postfiling index (0–100)	47.94	Resolving insolvency (rank)	
core for registering property (0–100)	56.73			Score for resolving insolvency (0-100)	4
rocedures (number)	7			Time (years)	
īme (days)	51.5			Cost (% of estate)	
Cost (% of property value)	6.6			Recovery rate (cents on the dollar)	
Quality of land administration index (0–30)	13.5			Strength of insolvency framework index (0–16)	
ARMENIA		Europe & Central Asia		GNI per capita (US\$)	4,
ase of doing business rank (1–190)	41	Ease of doing business score (0–100)	75.37	Population	2,930,
tarting a business (rank)	8	Getting credit (rank)	44	Trading across borders (rank)	
core for starting a business (0-100)	96.21	Score for getting credit (0-100)	70.00	Score for trading across borders (0-100)	8
rocedures (number)	3	Strength of legal rights index (0–12)	6	Time to export	
ime (days)	3.5	Depth of credit information index (0–8)	8	Documentary compliance (hours)	
ost (% of income per capita)	0.8	Credit bureau coverage (% of adults)	80.0	Border compliance (hours)	
linimum capital (% of income per capita)	0.0	Credit registry coverage (% of adults)	0.0	Cost to export Documentary compliance (US\$)	
Dealing with construction permits (rank)	98	 Protecting minority investors (rank) 	51	Border compliance (US\$)	
core for dealing with construction permits (0–100)	68.06	Score for protecting minority investors (0–100)	63.33	Time to import	
Procedures (number)	20	Extent of disclosure index (0–10)	6	Documentary compliance (hours)	
īme (days)	98	Extent of director liability index (0-10)	6	Border compliance (hours)	
Cost (% of warehouse value)	1.4	Ease of shareholder suits index (0-10)	8	Cost to import	
Building quality control index (0–15)	9.0	Extent of shareholder rights index (0–10)	7	Documentary compliance (US\$)	
	17	Extent of ownership and control index (0–10)	3	Border compliance (US\$)	
Getting electricity (rank) core for getting electricity (0–100)	17 90.79	Extent of corporate transparency index (0–10)	8	Enforcing contracts (rank)	
Procedures (number)		 Paying taxes (rank) 	82	Score for enforcing contracts (0–100)	7
Time (days)	72	Score for paying taxes (0–100)	74.46	Time (days)	
Cost (% of income per capita)	70.3	Payments (number per year)	14	Cost (% of claim value)	
Reliability of supply and transparency of tariffs index (0-8)	7	Time (hours per year)	262	Quality of judicial processes index (0–18)	
		Total tax and contribution rate (% of profit)	18.5		
Registering property (rank)	14	Postfiling index (0–100)	49.08	Resolving insolvency (rank)	
core for registering property (0–100) Procedures (number)	86.97			Score for resolving insolvency (0–100)	4
ime (days)	3 7			Time (years) Cost (% of estate)	
Cost (% of property value)	0.1			Recovery rate (cents on the dollar)	
Quality of land administration index (0–30)	20.5			Strength of insolvency framework index (0–16)	
AUSTRALIA		OFCD high income		· · · · ·	51,
ase of doing business rank (1–190)	18	OECD high income Ease of doing business score (0–100)	80.13	GNI per capita (US\$) Population	24,598,
		5		•	,,
tarting a business (rank)	7 96.47	Getting credit (rank) Score for getting credit (0–100)	8 90.00	Trading across borders (rank) Score for trading across borders (0–100)	7
core for starting a business (0–100) rocedures (number)	30.47	Strength of legal rights index (0–12)	90.00	Time to export	7
ime (days)	2.5	Depth of credit information index (0–12)	7	Documentary compliance (hours)	
ost (% of income per capita)	0.7	Credit bureau coverage (% of adults)	100.0	Border compliance (hours)	
finimum capital (% of income per capita)	0.0	Credit registry coverage (% of adults)	0.0	Cost to export	
		5.,		Documentary compliance (US\$)	
ealing with construction permits (rank)	9	Protecting minority investors (rank)	64	Border compliance (US\$)	
core for dealing with construction permits (0–100)	84.59	Score for protecting minority investors (0–100)	60.00	Time to import	
rocedures (number)	11	Extent of disclosure index (0–10)	8	Documentary compliance (hours)	
ime (days) ost (% of warehouse value)	121 0.7	Extent of director liability index (0–10) Ease of shareholder suits index (0–10)	2 8	Border compliance (hours) Cost to import	
ost (% of warehouse value) uilding quality control index (0—15)	0.7 14.0	Ease of shareholder suits index (0–10) Extent of shareholder rights index (0–10)	8 5	Cost to import Documentary compliance (US\$)	
anany quarty control index (0 15)	14.0	Extent of ownership and control index (0–10)	4	Border compliance (US\$)	
ietting electricity (rank)	52	Extent of corporate transparency index (0–10)	9	······································	
core for getting electricity (0–100)	82.31			Enforcing contracts (rank)	
rocedures (number)	5	Paying taxes (rank)	26	Score for enforcing contracts (0–100)	7
ime (days)	75	Score for paying taxes (0–100)	85.64	Time (days)	
ost (% of income per capita)	12.5	Payments (number per year)	11	Cost (% of claim value) Quality of judicial processors index (0, 18)	
teliability of supply and transparency of tariffs index (0–8)	7	Time (hours per year) Total tax and contribution rate (% of profit)	105 47.4	Quality of judicial processes index (0–18)	
egistering property (rank)	50	Postfiling index (0–100)	47.4 95.34	Resolving insolvency (rank)	
core for registering property (0–100)	74.09	. soming mack (0 100)	20.04	Score for resolving insolvency (0–100)	7
	5			Time (years)	1
Incennies (Inninnei)					
īme (days)	4.5			Cost (% of estate)	
rocedures (number) Time (days) Tost (% of property value) Quality of land administration index (0–30)	4.5 5.3 20.0			Recovery rate (cents on the dollar) Strength of insolvency framework index (0–16)	

45,440 8,809,212 1

75.49 397 20.6

13.0 21 77.47

1.1 10.0

80.1 11.0 4,080 9,862,429 84 77.04

40 67.51 277

18.5

6.5 45 63.79

1.5 12.0 40.1

13.5 29,170 395,361 161 53.07

59.07 545 28.9

8.0 69

53.38 3.0 12.0

64.3

6.0

 Reform making it easier to do business ✗ Change making it more difficult to do business

AUSTRIA ase of doing business rank (1–190)	26	OECD high income Ease of doing business score (0–100)	78.57	GNI per capita (US\$) Population
tarting a business (rank) core for starting a business (0–100)	118 83.21	Getting credit (rank) Score for getting credit (0–100)	85 55.00	Trading across borders (rank) Score for trading across borders (0–100)
ocedures (number)	83.21	Strength of legal rights index (0–12)	55.00	Time to export
ne (days)	21	Depth of credit information index (0–8)	7	Documentary compliance (hours)
st (% of income per capita)	4.8	Credit bureau coverage (% of adults)	52.2	Border compliance (hours)
nimum capital (% of income per capita)	11.9	Credit registry coverage (% of adults)	2.2	Cost to export
ealing with construction permits (rank)	42	Protecting minority investors (rank)	33	Documentary compliance (US\$) Border compliance (US\$)
ore for dealing with construction permits (0-100)	75.08	Score for protecting minority investors (0-100)	68.33	Time to import
ocedures (number)	11	Extent of disclosure index (0-10)	5	Documentary compliance (hours)
me (days)	222	Extent of director liability index (0–10)	5 7	Border compliance (hours) Cost to import
ost (% of warehouse value) uilding quality control index (0—15)	1.2 13.0	Ease of shareholder suits index (0–10) Extent of shareholder rights index (0–10)	7	Cost to Import Documentary compliance (US\$)
anding quality control index (0-15)	15.0	Extent of ownership and control index (0–10)	9	Border compliance (US\$)
etting electricity (rank)	28	Extent of corporate transparency index (0–10)	8	
core for getting electricity (0–100)	87.72			Enforcing contracts (rank)
rocedures (number)	5 23	Paying taxes (rank)	40 83.45	Score for enforcing contracts (0–100)
ime (days) ost (% of income per capita)	88.6	Score for paying taxes (0–100) Payments (number per year)	83.45	Time (days) Cost (% of claim value)
eliability of supply and transparency of tariffs index (0–8)	7	Time (hours per year)	131	Quality of judicial processes index (0–18)
		Total tax and contribution rate (% of profit)	51.5	<pre></pre>
egistering property (rank)	32	Postfiling index (0–100)	98.54	Resolving insolvency (rank)
core for registering property (0–100)	79.97			Score for resolving insolvency (0–100)
rocedures (number)	3			Time (years)
ime (days) ost (% of property value)	20.5 4.6			Cost (% of estate) Recovery rate (cents on the dollar)
uality of land administration index (0–30)	23.0			Strength of insolvency framework index (0
		Europe & Central Asia		GNI per capita (US\$)
ase of doing business rank (1–190)	25	Ease of doing business score (0–100)	78.64	Population
				•
tarting a business (rank) core for starting a business (0–100)	9 96.14	✓ Getting credit (rank) Score for getting credit (0−100)	22 80.00	Trading across borders (rank) Score for trading across borders (0–100)
rocedures (number)	30.14	Strength of legal rights index (0–10)	80.00	Time to export
me (days)	3.5	Depth of credit information index (0-8)	8	Documentary compliance (hours)
ost (% of income per capita)	1.3	Credit bureau coverage (% of adults)	41.5	Border compliance (hours)
linimum capital (% of income per capita)	0.0	Credit registry coverage (% of adults)	41.5	Cost to export
ealing with construction permits (rank)	61	 Protecting minority investors (rank) 	2	Documentary compliance (US\$) Border compliance (US\$)
core for dealing with construction permits (0–100)	73.11	Score for protecting minority investors (0–100)	81.67	Time to import
rocedures (number)	18	Extent of disclosure index (0-10)	10	Documentary compliance (hours)
ime (days)	116	Extent of director liability index (0–10)	5	Border compliance (hours)
ost (% of warehouse value)	1.9	Ease of shareholder suits index (0–10)	8	Cost to import
uilding quality control index (0–15)	12.0	Extent of shareholder rights index (0–10) Extent of ownership and control index (0–10)	9 7	Documentary compliance (US\$) Border compliance (US\$)
etting electricity (rank)	74	Extent of corporate transparency index (0–10)	10	Sorder compilance (039)
core for getting electricity (0-100)	77.27			Enforcing contracts (rank)
rocedures (number)	7	Paying taxes (rank)	28	Score for enforcing contracts (0–100)
me (days)	41	Score for paying taxes (0–100)	85.23	Time (days)
ost (% of income per capita) eliability of supply and transparency of tariffs index (0–8)	140.4 7	Payments (number per year) Time (hours per year)	6 159	Cost (% of claim value) Quality of judicial processes index (0–18)
	,	Total tax and contribution rate (% of profit)	40.8	Landy of Judicial processes much (0-10)
egistering property (rank)	17	Postfiling index (0–100)		Resolving insolvency (rank)
core for registering property (0–100)	84.63			Score for resolving insolvency (0–100)
rocedures (number) ime (days)	3 5.5			Time (years) Cost (% of estate)
ost (% of property value)	5.5 0.1			Cost (% of estate) Recovery rate (cents on the dollar)
uality of land administration index (0–30)	17.5			Strength of insolvency framework index (
AHAMAS, THE		Latin America & Caribbean		GNI per capita (US\$)
ase of doing business rank (1–190)	118	Ease of doing business score (0–100)	58.90	Population
tarting a business (rank)	105	 Getting credit (rank) 	144	Trading across borders (rank)
core for starting a business (0–100)	84.47	Score for getting credit (0-100)	30.00	Score for trading across borders (0–100)
rocedures (number)	7	Strength of legal rights index (0–12)	6	Time to export
me (days)	21.5	Depth of credit information index (0–8)	0	Documentary compliance (hours)
ost (% of income per capita) inimum capital (% of income per capita)	11.4 0.0	Credit bureau coverage (% of adults) Credit registry coverage (% of adults)	0.0 0.0	Border compliance (hours) Cost to export
miniani capitar (/o or income per capita)	0.0	Creat registry coverage (% Of dutits)	0.0	Documentary compliance (US\$)
ealing with construction permits (rank)	91	Protecting minority investors (rank)	132	Border compliance (US\$)
ore for dealing with construction permits (0–100)	68.64	Score for protecting minority investors (0–100)	43.33	Time to import
rocedures (number)	16	Extent of disclosure index (0–10)	2	Documentary compliance (hours)
ime (days) ost (% of warehouse value)	180 0.7	Extent of director liability index (0–10) Ease of shareholder suits index (0–10)	5 8	Border compliance (hours) Cost to import
uilding quality control index (0–15)	10.0	Extent of shareholder rights index (0–10)	7	Documentary compliance (US\$)
		Extent of ownership and control index (0-10)	1	Border compliance (US\$)
etting electricity (rank)	87	Extent of corporate transparency index (0-10)	3	
core for getting electricity (0–100)	73.56	Douing toyog (rook)	FO	Enforcing contracts (rank)
rocedures (number) ime (days)	5 67	 Paying taxes (rank) Score for paying taxes (0–100) 	50 80.13	Score for enforcing contracts (0–100) Time (days)
ost (% of income per capita)	90.4	Payments (number per year)	20	Cost (% of claim value)
eliability of supply and transparency of tariffs index (0–8)	4	Time (hours per year)	197	Quality of judicial processes index (0–18)
		Total tax and contribution rate (% of profit)	31.5	
egistering property (rank)	169	Postfiling index (0–100)	79.27	Resolving insolvency (rank)
core for registering property (0–100)	43.31 7			Score for resolving insolvency (0–100)
rocedures (number) ime (days)	122			Time (years) Cost (% of estate)
ost (% of property value)	4.3			Recovery rate (cents on the dollar)
				Strength of insolvency framework index (0

BAHRAIN ase of doing business rank (1–190)	62	Middle East & North Africa Ease of doing business score (0–100)	69.85	GNI per capita (US\$) Population	20,2 1,492,5
tarting a business (rank)	66	Getting credit (rank)	112	 Trading across borders (rank) 	
core for starting a business (0–100)	89.57	Score for getting credit (0–100)	45.00	Score for trading across borders (0–100)	77
rocedures (number)	6.5	Strength of legal rights index (0-12)	1	Time to export	
me (days)	8.5	Depth of credit information index (0-8)	8	Documentary compliance (hours)	
ost (% of income per capita)	1.1	Credit bureau coverage (% of adults)	28.0	Border compliance (hours)	
linimum capital (% of income per capita)	3.1	Credit registry coverage (% of adults)	0.0	Cost to export	
ealing with construction permits (rank)	57	Protecting minority investors (rank)	38	Documentary compliance (US\$) Border compliance (US\$)	1
core for dealing with construction permits (Iank)	73.40	 Protecting minority investors (rank) Score for protecting minority investors (0–100) 	66.67	Time to import	
rocedures (number)	11	Extent of disclosure index (0–10)	8	Documentary compliance (hours)	
me (days)	174	Extent of director liability index (0–10)	4	Border compliance (hours)	
ost (% of warehouse value)	3.9	Ease of shareholder suits index (0–10)	5	Cost to import	
uilding quality control index (0–15)	12.0	Extent of shareholder rights index (0-10)	9	Documentary compliance (US\$)	1
		Extent of ownership and control index (0-10)	7	Border compliance (US\$)	3
etting electricity (rank)	82	Extent of corporate transparency index (0–10)	7		
core for getting electricity (0–100) cocedures (number)	74.82 5	Devine town (real)	5	Enforcing contracts (rank)	51
me (days)	85	Paying taxes (rank) Score for paying taxes (0–100)	93.89	Score for enforcing contracts (0–100) Time (days)	1C (
ost (% of income per capita)	61.0	Payments (number per year)	14	Cost (% of claim value)	1
liability of supply and transparency of tariffs index (0–8)	5	Time (hours per year)	28.5	Quality of judicial processes index (0–18)	I
	5	Total tax and contribution rate (% of profit)	13.8	Quality of Judicial processes match (o 10)	
egistering property (rank)	26	Postfiling index (0–100)	not applicable	Resolving insolvency (rank)	
ore for registering property (0–100)	81.07			Score for resolving insolvency (0–100)	44
ocedures (number)	2			Time (years)	
me (days)	31			Cost (% of estate)	
ost (% of property value)	1.7			Recovery rate (cents on the dollar)	4
uality of land administration index (0–30)	17.5			Strength of insolvency framework index (0–16)	
ANGLADESH		South Asia		GNI per capita (US\$)	1,4
se of doing business rank (1–190)	176	Ease of doing business score (0–100)	41.97	Population	164,669,7
tarting a business (rank)	138	Getting credit (rank)	161	Trading across borders (rank)	
ore for starting a business (0–100)	80.82	Score for getting credit (0–100)	25.00	Score for trading across borders (0–100)	31
ocedures (number)	9	Strength of legal rights index (0–12)	5	Time to export	
me (days)	19.5	Depth of credit information index (0–8)	0	Documentary compliance (hours)	1
ost (% of income per capita) inimum capital (% of income per capita)	21.2 0.0	Credit bureau coverage (% of adults)	0.0 3.2	Border compliance (hours) Cost to export	
ininiuni capital (% of income per capita)	0.0	Credit registry coverage (% of adults)	5.2	Documentary compliance (US\$)	2
ealing with construction permits (rank)	138	Protecting minority investors (rank)	89	Border compliance (US\$)	40
core for dealing with construction permits (0–100)	60.82	Score for protecting minority investors (0–100)	55.00	Time to import	40
ocedures (number)	15.8	Extent of disclosure index (0–10)	6	Documentary compliance (hours)	1
me (days)	273.5	Extent of director liability index (0-10)	7	Border compliance (hours)	ź
ost (% of warehouse value)	1.8	Ease of shareholder suits index (0–10)	7	Cost to import	
uilding quality control index (0–15)	10.0	Extent of shareholder rights index (0–10)	5	Documentary compliance (US\$)	3
		Extent of ownership and control index (0–10)	3	Border compliance (US\$)	9
etting electricity (rank)	179	Extent of corporate transparency index (0–10)	5		
core for getting electricity (0–100) rocedures (number)	30.81 8.6	Paying taxes (rank)	151	Enforcing contracts (rank) Score for enforcing contracts (0–100)	22
me (days)	150.2	Score for paying taxes (0–100)	56.13	Time (days)	1,4
ost (% of income per capita)	2,155.9	Payments (number per year)	33	Cost (% of claim value)	6
eliability of supply and transparency of tariffs index (0–8)	0	Time (hours per year)	435	Quality of judicial processes index (0–18)	
···· ··· ··· ··· ··· ··· ··· ··· ··· ·		Total tax and contribution rate (% of profit)	33.4		
egistering property (rank)	183	Postfiling index (0–100)	44.36	Resolving insolvency (rank)	
ore for registering property (0–100)	28.91			Score for resolving insolvency (0–100)	28
ocedures (number)	8			Time (years)	
me (days)	270.8			Cost (% of estate)	
ost (% of property value)	7.2			Recovery rate (cents on the dollar)	2
uality of land administration index (0–30)	6.5			Strength of insolvency framework index (0–16)	
ARBADOS		Latin America & Caribbean		GNI per capita (US\$)	15,5
se of doing business rank (1–190)	129	Ease of doing business score (0–100)	56.78	Population	285,3
arting a business (rank)	101	Getting credit (rank)	144	Trading across borders (rank)	
ore for starting a business (0–100)	85.15	Score for getting credit (0–100)	30.00	Score for trading across borders (0–100)	61
ocedures (number)	8	Strength of legal rights index (0–12)	6	Time to export	
ne (days)	15	Depth of credit information index (0–8) Credit bureau coverage (% of adults)	0	Documentary compliance (hours)	
ist (% of income per capita) nimum capital (% of income per capita)	7.3 0.0	Credit bureau coverage (% of adults) Credit registry coverage (% of adults)	0.0 0.0	Border compliance (hours) Cost to export	
minum capital (% of income per capita)	0.0	Credit registry coverage (% or addits)	0.0	Documentary compliance (US\$)	
ealing with construction permits (rank)	154	Protecting minority investors (rank)	168	Border compliance (US\$)	
ore for dealing with construction permits (0–100)	56.64	Score for protecting minority investors (0–100)	35.00	Time to import	
ocedures (number)	9	Extent of disclosure index (0–10)	2	Documentary compliance (hours)	
ne (days)	442	Extent of director liability index (0-10)	2	Border compliance (hours)	
ost (% of warehouse value)	0.2	Ease of shareholder suits index (0–10)	7	Cost to import	
ilding quality control index (0–15)	6.5	Extent of shareholder rights index (0–10)	4	Documentary compliance (US\$)	
		Extent of ownership and control index (0–10)	1	Border compliance (US\$)	1,5
etting electricity (rank)	114	Extent of corporate transparency index (0-10)	5	Enforcing contracts (see 1)	
ore for getting electricity (0–100)	65.12	Paving taxos (rank)	02	Enforcing contracts (rank)	00
ocedures (number)	8 88	Paying taxes (rank) Score for paying taxes (0–100)	93 71.88	Score for enforcing contracts (0–100) Time (days)	38 1,3
ne (days) ost (% of income per capita)	61.3	Payments (number per year)	29	Cost (% of claim value)	1,: 1
liability of supply and transparency of tariffs index (0–8)	61.3	Time (hours per year)	29	Quality of judicial processes index (0–18)	I
induinty or supply and transparency of tariffs index (0=0)	U	Total tax and contribution rate (% of profit)	35.3	Quanty of Judicial processes much (0-10)	
egistering property (rank)	129	Postfiling index (0–100)	74.08	Resolving insolvency (rank)	
ore for registering property (0–100)	54.33	· ssaning mack (o 100)	74.00	Score for resolving insolvency (0–100)	69
	6			Time (years)	09
ocedures (number)					
ocedures (number) me (davs)				Cost (% of estate)	1
ocedures (number) ne (days) ost (% of property value)	105 4.4			Cost (% of estate) Recovery rate (cents on the dollar)	1

✓ Reform making it easier to do business X Change making it more difficult to do business

BELARUS			Europe
Ease of doing business ran	k (1–190)	37	Ease of d
Score for starting a business (rank)	0 100)	29 93.39	Getting of Score for of
Procedures (number)	0-100)	4	Strength o
Time (days) Cost (% of income per capita)		9 0.5	Depth of c Credit bur
Minimum capital (% of incom		0.0	Credit regi
Dealing with construction		46	Protectin
Score for dealing with construct Procedures (number)	tion permits (0–100)	74.69 15	Score for p Extent of c
Time (days)		160	Extent of o
Cost (% of warehouse value) Building quality control index	(0-15)	1.9 13.0	Ease of sh Extent of s
Getting electricity (rank)	()	20	Extent of o Extent of o
Score for getting electricity (0-	-100)	90.24	
Procedures (number) Time (days)		3 105	Paying ta Score for p
Cost (% of income per capita) Reliability of supply and transpa		97.8 8	Payments Time (hou
Registering property (rank)		5	Total tax a Postfiling i
Score for registering property	(0–100)	92.19	Fostining i
Procedures (number)		2	
Time (days) Cost (% of property value)		3 0.0	
Quality of land administration	index (0–30)	23.5	
BELGIUM Ease of doing business ran	k (1–190)	45	OECD hi Ease of d
Starting a business (rank)		33	Getting c
Score for starting a business (Procedures (number)	0–100)	93.03 4	Score for g Strength o
Time (days)		4	Depth of c
Cost (% of income per capita) Minimum capital (% of incom		5.4 16.0	Credit bur Credit regi
Dealing with construction Score for dealing with construct		38 75.42	Score for p
Procedures (number)		10 212	Extent of o Extent of o
Time (days) Cost (% of warehouse value)		0.9	Ease of sh
Building quality control index	(0–15)	12.0	Extent of s Extent of c
Getting electricity (rank)		112	Extent of c
Score for getting electricity (0- Procedures (number)	–100)	67.31 6	Paying ta
Time (days)		201	Score for p
Cost (% of income per capita) Reliability of supply and transpa		96.1 8	Payments Time (hou
Registering property (rank)		143	Total tax a Postfiling i
Score for registering property		51.41	rostning i
Procedures (number) Time (days)		8 56	
Cost (% of property value)		12.7	
Quality of land administration	index (0–30)	22.5	
BELIZE Ease of doing business ran	k (1–190)	125	Latin An Ease of d
Starting a business (rank)		162	Getting o
Score for starting a business (Procedures (number)	0–100)	73.22	Score for g Strength o
Time (days)		43	Depth of c
Cost (% of income per capita) Minimum capital (% of incom		34.7 0.0	Credit bur Credit regi
Dealing with construction	permits (rank)	119	Protectin
Score for dealing with construct	tion permits (0-100)	65.24 16	Score for p Extent of c
Procedures (number) Time (days)		127	Extent of c
Cost (% of warehouse value) Building quality control index	(0-15)	2.5 7.0	Ease of sh Extent of s
Getting electricity (rank)		91	Extent of o Extent of o
Score for getting electricity (0-	-100)	72.96	
Procedures (number) Time (days)		5 66	Paying ta Score for p
Cost (% of income per capita)		321.3	Payments
Reliability of supply and transpa		4	Time (hou Total tax a
Registering property (rank) Score for registering property		135 52.42	Postfiling i
Procedures (number)		9	
Time (days)		60	
Cost (% of property value)		4.8	
Cost (% of property value) Quality of land administration	index (0–30)	4.8 11.0	

		Reform making it e	a
	Europe & Central Asia	75 77	
	Ease of doing business score (0–100)	75.77	
	Getting credit (rank)	85	
	Score for getting credit (0–100) Strength of legal rights index (0–12)	55.00 4	
	Depth of credit information index (0–8)	7	
	Credit bureau coverage (% of adults) Credit registry coverage (% of adults)	0.0 48.8	
	Protecting minority investors (rank) Score for protecting minority investors (0–100)	51 63.33	
	Extent of disclosure index (0-10)	7	
	Extent of director liability index (0–10) Ease of shareholder suits index (0–10)	2	
	Extent of shareholder rights index (0-10)	6	
	Extent of ownership and control index (0–10) Extent of corporate transparency index (0–10)	7	
	Extent of corporate autoparency mack (or 10)	0	
	Paying taxes (rank) Score for paying taxes (0–100)	99 70.68	
	Payments (number per year)	70.08	
	Time (hours per year) Total tax and contribution rate (% of profit)	184 53.3	
	Postfiling index (0–100)	50.00	
	-		
	OECD high income	72.05	
	Ease of doing business score (0–100)	73.95	
	Getting credit (rank) Score for getting credit (0–100)	60 65.00	
	Strength of legal rights index (0–12)	8	
	Depth of credit information index (0–8)	5	
	Credit bureau coverage (% of adults) Credit registry coverage (% of adults)	0.0 95.7	
		53	
	Protecting minority investors (rank) Score for protecting minority investors (0–100)	57 61.67	
	Extent of disclosure index (0-10)	8	
	Extent of director liability index (0–10) Ease of shareholder suits index (0–10)	6 7	
	Extent of shareholder rights index (0–10)	5	
	Extent of ownership and control index (0–10) Extent of corporate transparency index (0–10)	4	
	Paying taxes (rank) Score for paying taxes (0–100)	60 77.48	
	Payments (number per year)	11	
	Time (hours per year) Total tax and contribution rate (% of profit)	136 57.7	
	Postfiling index (0–100)	83.45	
_	Latin America & Caribbean Ease of doing business score (0–100)	57.13	
	Getting credit (rank)	172	
	Score for getting credit (0–100)	20.00	
	Strength of legal rights index (0–12) Depth of credit information index (0–8)	4 0	
	Credit bureau coverage (% of adults)	0.0	
	Credit registry coverage (% of adults)	0.0	
	Protecting minority investors (rank)	132	
	Score for protecting minority investors (0-100)	43.33	
	Extent of disclosure index (0–10) Extent of director liability index (0–10)	3	
	Ease of shareholder suits index (0-10)	7	
	Extent of shareholder rights index (0–10) Extent of ownership and control index (0–10)	6 1	
	Extent of corporate transparency index (0–10)	5	
	Paying taxes (rank)	52	
	Score for paying taxes (0-100)	79.90	
	Payments (number per year) Time (hours per year)	29 147	
	Total tax and contribution rate (% of profit)	31.1	
	Postfiling index (0–100)	85.09	

	do business X Change making it more diffic	
	II per capita (US\$) pulation	5,280 9,507,875
Tra	ding across borders (rank)	25
	re for trading across borders (0–100) e to export	96.21
Doo Bor	umentary compliance (hours) der compliance (hours)	4 5
Doo Bor	st <i>to export</i> sumentary compliance (US\$) der compliance (US\$)	60 108
Doo	<i>e to import</i> :umentary compliance (hours) der compliance (hours)	4 0
Co: Doc	st to import sumentary compliance (US\$) der compliance (US\$)	0 0
	orcing contracts (rank)	29
	re for enforcing contracts (0–100) e (days)	69.44 275
Cos	it (% of claim value) ality of judicial processes index (0–18)	23.4 8.5
	solving insolvency (rank)	72
	re for resolving insolvency (0–100) e (years)	52.58 1.5
	t (% of estate) overy rate (cents on the dollar)	17.0 39.6
	ength of insolvency framework index (0–16)	10.0
	II per capita (US\$) pulation	41,790 11,372,068
Tra	ding across borders (rank)	1
Tim	re for trading across borders (0–100) e to export cumentary compliance (hours)	100.00
Bor <i>Co</i> :	der compliance (hours) st to export	0
Bor	cumentary compliance (US\$) der compliance (US\$) ie <i>to import</i>	0 0
Doo Bor	umentary compliance (hours) der compliance (hours) st to import	1 0
Doo	cumentary compliance (US\$) der compliance (US\$)	0 0
	Forcing contracts (rank) re for enforcing contracts (0–100)	54 64.25
Tim	e (days) .t (% of claim value)	505 18.0
	ality of judicial processes index (0–18)	8.0
	solving insolvency (rank) re for resolving insolvency (0–100)	8 83.88
Tim	e (years)	0.9
Rec	t (% of estate) overy rate (cents on the dollar)	3.5 89.1
	ength of insolvency framework index (0–16) II per capita (US\$)	11.5 4,390
	pulation	374,681
Sco	ding across borders (rank) re for trading across borders (0–100) re to export	111 68.13
Doo Bor	umentary compliance (hours) der compliance (hours)	38 96
Doo	st to export sumentary compliance (US\$) der compliance (US\$)	28 710
Doo	e <i>to import</i> :umentary compliance (hours) der compliance (hours)	36 48
Co: Doo	st to import sumentary compliance (US\$)	75
	der compliance (US\$)	688
Sco	forcing contracts (rank) re for enforcing contracts (0–100)	133 50.11
	e (days) .t (% of claim value)	892 27.5
	ality of judicial processes index (0–18)	8.0
	solving insolvency (rank) re for resolving insolvency (0–100)	87 45.94
Tim	e (years)	2.0
	it (% of estate) overy rate (cents on the dollar) math of incoluonal framework index (0, 16)	22.5 56.3

Strength of insolvency framework index (0-16)

5.0

BENIN	450	Sub-Saharan Africa	F4 43	GNI per capita (US\$)	8
Ease of doing business rank (1–190)	153	Ease of doing business score (0–100)	51.42	Population	11,175,6
Starting a business (rank)	61	 Getting credit (rank) 	144	Trading across borders (rank)	
Score for starting a business (0–100)	90.60	Score for getting credit (0–100) Strength of legal rights index (0–12)	30.00	Score for trading across borders (0–100) Time to export	68
Procedures (number) Fime (days)	5.5 8.5	Depth of credit information index (0–12)	6 0	Documentary compliance (hours)	
Cost (% of income per capita)	3.6	Credit bureau coverage (% of adults)	0.0	Border compliance (hours)	
/inimum capital (% of income per capita)	5.2	Credit registry coverage (% of adults)	0.8	Cost to export	
	54			Documentary compliance (US\$)	
ealing with construction permits (rank) core for dealing with construction permits (0–100)	51 73.95	Protecting minority investors (rank) Score for protecting minority investors (0–100)	149 40.00	Border compliance (US\$) Time to import	1
rocedures (number)	13	Extent of disclosure index (0–10)	40.00	Documentary compliance (hours)	
ime (days)	88	Extent of director liability index (0–10)	1	Border compliance (hours)	
ost (% of warehouse value)	2.9	Ease of shareholder suits index (0–10)	5	Cost to import	
Building quality control index (0–15)	9.0	Extent of shareholder rights index (0–10)	4	Documentary compliance (US\$)	
Getting electricity (rank)	176	Extent of ownership and control index (0–10) Extent of corporate transparency index (0–10)	3 4	Border compliance (US\$)	
core for getting electricity (0–100)	33.84	Extent of corporate transparency index (o 10)	4	 Enforcing contracts (rank) 	
rocedures (number)	5	Paying taxes (rank)	176	Score for enforcing contracts (0–100)	37
ime (days)	90	Score for paying taxes (0-100)	44.73	Time (days)	
ost (% of income per capita)	11,987.0	Payments (number per year)	57	Cost (% of claim value)	6
eliability of supply and transparency of tariffs index (0–8)	0	Time (hours per year) Total tax and contribution rate (% of profit)	270 57.4	Quality of judicial processes index (0–18)	
egistering property (rank)	130	Postfiling index (0–100)	49.31	Resolving insolvency (rank)	
core for registering property (0–100)	54.19	········		Score for resolving insolvency (0–100)	40
rocedures (number)	4			Time (years)	-11
me (days)	120			Cost (% of estate)	2
ost (% of property value)	3.4			Recovery rate (cents on the dollar)	2
uality of land administration index (0–30)	6.5			Strength of insolvency framework index (0–16)	
HUTAN ase of doing business rank (1–190)	81	South Asia Ease of doing business score (0–100)	66.08	GNI per capita (US\$) Population	2, 807,
					007,
tarting a business (rank) core for starting a business (0–100)	91	Getting credit (rank)	85 55.00	Trading across borders (rank)	94
core for starting a business (0–100) rocedures (number)	86.38 8	Score for getting credit (0–100) Strength of legal rights index (0–12)	55.00	Score for trading across borders (0–100) Time to export	9,
me (days)	12	Depth of credit information index (0–12)	7	Documentary compliance (hours)	
ost (% of income per capita)	3.5	Credit bureau coverage (% of adults)	35.9	Border compliance (hours)	
linimum capital (% of income per capita)	0.0	Credit registry coverage (% of adults)	0.0	Cost to export	
				Documentary compliance (US\$)	
ealing with construction permits (rank)	88	Protecting minority investors (rank)	125	Border compliance (US\$)	
core for dealing with construction permits (0–100) rocedures (number)	68.85 21	Score for protecting minority investors (0–100) Extent of disclosure index (0–10)	46.67 4	Time to import Documentary compliance (hours)	
ime (days)	150	Extent of director liability index (0–10)	4	Border compliance (hours)	
ost (% of warehouse value)	1.0	Ease of shareholder suits index (0–10)	6	Cost to import	
uilding quality control index (0–15)	12.0	Extent of shareholder rights index (0–10)	4	Documentary compliance (US\$)	
		Extent of ownership and control index (0–10)	5	Border compliance (US\$)	
etting electricity (rank) core for getting electricity (0–100)	73 77.39	Extent of corporate transparency index (0–10)	5	Enforcing contracts (rank)	
rocedures (number)	4	 Paying taxes (rank) 	15	Score for enforcing contracts (0–100)	6
ime (days)	61	Score for paying taxes (0–100)	89.28	Time (days)	
ost (% of income per capita)	412.3	Payments (number per year)	18	Cost (% of claim value)	
eliability of supply and transparency of tariffs index (0-8)	4	Time (hours per year)	52	Quality of judicial processes index (0–18)	
egistering property (rank)	54	Total tax and contribution rate (% of profit) Postfiling index (0–100)	35.3 95.50	Resolving insolvency (rank)	
core for registering property (0–100)	72.99	Postining index (0–100)	95.50	Score for resolving insolvency (0–100)	(
rocedures (number)	3			Time (years)	no pra
ime (days)	77			Cost (% of estate)	no pra
ost (% of property value)	5.0			Recovery rate (cents on the dollar)	
uality of land administration index (0–30)	23.5			Strength of insolvency framework index (0–16)	
OLIVIA		Latin America & Caribbean		GNI per capita (US\$)	3,
ase of doing business rank (1–190)	156	Ease of doing business score (0–100)	50.32	Population	11,051,
tarting a business (rank)	178	Getting credit (rank)	134	Trading across borders (rank)	-
core for starting a business (0–100)	64.33	Score for getting credit (0–100)	35.00	Score for trading across borders (0–100)	7
ocedures (number) me (days)	14 43.5	Strength of legal rights index (0–12) Depth of credit information index (0–8)	0 7	Time to export Documentary compliance (hours)	
ost (% of income per capita)	45.5	Credit bureau coverage (% of adults)	52.9	Border compliance (hours)	
inimum capital (% of income per capita)	0.0	Credit registry coverage (% of adults)	17.6	Cost to export	
				Documentary compliance (US\$)	
ealing with construction permits (rank)	160	Protecting minority investors (rank)	149	Border compliance (US\$)	
ore for dealing with construction permits (0–100)	55.69 13	Score for protecting minority investors (0–100) Extent of disclosure index (0–10)	40.00	Time to import Documentary compliance (hours)	
	10	Extent of director liability index (0–10)	5	Border compliance (hours)	
ocedures (number)		more of an eccor mapping mack (o 10)	6	Cost to import	
ocedures (number) me (days)	322 1.3	Ease of shareholder suits index (0–10)	0		
ocedures (number) me (days) ost (% of warehouse value)	322	Extent of shareholder rights index (0–10)	6	Documentary compliance (US\$)	
ocedures (number) me (days) ost (% of warehouse value) uilding quality control index (0–15)	322 1.3 7.0	Extent of shareholder rights index (0–10) Extent of ownership and control index (0–10)	6 2	Documentary compliance (US\$) Border compliance (US\$)	
ocedures (number) me (days) ost (% of warehouse value) uilding quality control index (0–15) etting electricity (rank)	322 1.3 7.0	Extent of shareholder rights index (0–10)	6	Border compliance (US\$)	
rocedures (number) me (days) ost (% of warehouse value) uilding quality control index (0–15) etting electricity (rank) core for getting electricity (0–100)	322 1.3 7.0	Extent of shareholder rights index (0–10) Extent of ownership and control index (0–10)	6 2		
rocedures (number) me (days) ost (% of warehouse value) uilding quality control index (0–15) etting electricity (rank) core for getting electricity (0–100) rocedures (number) me (days)	322 1.3 7.0 111 68.17 8 42	Extent of shareholder rights index (0–10) Extent of ownership and control index (0–10) Extent of corporate transparency index (0–10) Paying taxes (rank) Score for paying taxes (0–100)	6 2 4 186 21.62	Border compliance (US\$) Enforcing contracts (rank) Score for enforcing contracts (0–100) Time (days)	5
rocedures (number) me (days) sot (% of warehouse value) uilding quality control index (0–15) etting electricity (rank) core for getting electricity (0–100) rocedures (number) me (days) sot (% of income per capita)	322 1.3 7.0 111 68.17 8 42 691.3	Extent of shareholder rights index (0–10) Extent of ownership and control index (0–10) Extent of corporate transparency index (0–10) Paying taxes (rank) Score for paying taxes (0–100) Payments (number per year)	6 2 4 186 21.62 42	Border compliance (US\$) Enforcing contracts (rank) Score for enforcing contracts (0–100) Time (days) Cost (% of claim value)	5
ocedures (number) me (days) sot (% of warehouse value) uilding quality control index (0–15) etting electricity (rank) core for getting electricity (0–100) occedures (number) me (days) sot (% of income per capita)	322 1.3 7.0 111 68.17 8 42	Extent of shareholder rights index (0–10) Extent of ownership and control index (0–10) Extent of corporate transparency index (0–10) Paying taxes (rank) Score for paying taxes (0–100) Payments (number per year) Time (hours per year)	6 2 4 186 21.62 42 1,025	Border compliance (US\$) Enforcing contracts (rank) Score for enforcing contracts (0–100) Time (days)	54
ocedures (number) me (days) ost (% of warehouse value) uilding quality control index (0–15) etting electricity (rank) core for getting electricity (0–100) ocedures (number) me (days) ost (% of income per capita) eliability of supply and transparency of tariffs index (0–8)	322 1.3 7.0 111 68.17 8 42 691.3 6	Extent of shareholder rights index (0–10) Extent of ownership and control index (0–10) Extent of corporate transparency index (0–10) Paying taxes (rank) Score for paying taxes (0–100) Payments (number per year) Time (hours per year) Total tax and contribution rate (% of profit)	6 2 4 186 21.62 42 1,025 83.7	Border compliance (US\$) Enforcing contracts (rank) Score for enforcing contracts (0–100) Time (days) Cost (% of claim value) Quality of judicial processes index (0–18)	5,
ocedures (number) me (days) sot (% of warehouse value) uilding quality control index (0–15) etting electricity (rank) core for getting electricity (0–100) occedures (number) me (days) sot (% of income per capita) eliability of supply and transparency of tariffs index (0–8) egistering property (rank)	322 1.3 7.0 111 68.17 8 42 691.3 6 148	Extent of shareholder rights index (0–10) Extent of ownership and control index (0–10) Extent of corporate transparency index (0–10) Paying taxes (rank) Score for paying taxes (0–100) Payments (number per year) Time (hours per year)	6 2 4 186 21.62 42 1,025	Border compliance (US\$) Enforcing contracts (rank) Score for enforcing contracts (0–100) Time (days) Cost (% of daim value) Quality of judicial processes index (0–18) Resolving insolvency (rank)	54
rocedures (number) me (days) sot (% of warehouse value) uilding quality control index (0–15) etting electricity (rank) core for getting electricity (0–100) rocedures (number) me (days) sot (% of income per capita) eliability of supply and transparency of tariffs index (0–8) egistering property (rank) core for registering property (0–100)	322 1.3 7.0 111 68.17 8 42 691.3 6	Extent of shareholder rights index (0–10) Extent of ownership and control index (0–10) Extent of corporate transparency index (0–10) Paying taxes (rank) Score for paying taxes (0–100) Payments (number per year) Time (hours per year) Total tax and contribution rate (% of profit)	6 2 4 186 21.62 42 1,025 83.7	Border compliance (US\$) Enforcing contracts (rank) Score for enforcing contracts (0–100) Time (days) Cost (% of claim value) Quality of judicial processes index (0–18)	54
rocedures (number) me (days) sot (% of warehouse value) uilding quality control index (0–15) etting electricity (rank) core for getting electricity (0–100) rocedures (number) me (days) sot (% of income per capita) eliability of supply and transparency of tariffs index (0–8) egistering property (rank) core for registering property (0–100) rocedures (number) me (days)	322 1.3 7.0 1111 68.17 8 42 691.3 6 148 49.90 7 90	Extent of shareholder rights index (0–10) Extent of ownership and control index (0–10) Extent of corporate transparency index (0–10) Paying taxes (rank) Score for paying taxes (0–100) Payments (number per year) Time (hours per year) Total tax and contribution rate (% of profit)	6 2 4 186 21.62 42 1,025 83.7	Border compliance (US\$) Enforcing contracts (rank) Score for enforcing contracts (0–100) Time (days) Cost (% of daim value) Quality of judicial processes index (0–18) Resolving insolvency (rank) Score for resolving insolvency (0–100) Time (years) Cost (% of estate)	5. : 4.
rrocedures (number) ime (days) icost (% of warehouse value) uiliding quality control index (0–15) Setting electricity (rank) core for getting electricity (0–100) rocedures (number) ime (days) icost (% of income per capita) eleiability of supply and transparency of tariffs index (0–8) Registering property (rank) core for registering property (0–100) rocedures (number) ime (days) icost (% of property value) uality of land administration index (0–30)	322 1.3 7.0 111 68.17 8 42 691.3 6 148 49.90 7	Extent of shareholder rights index (0–10) Extent of ownership and control index (0–10) Extent of corporate transparency index (0–10) Paying taxes (rank) Score for paying taxes (0–100) Payments (number per year) Time (hours per year) Total tax and contribution rate (% of profit)	6 2 4 186 21.62 42 1,025 83.7	Border compliance (US\$) Enforcing contracts (rank) Score for enforcing contracts (0–100) Time (days) Cost (% of claim value) Quality of judicial processes index (0–18) Resolving insolvency (rank) Score for resolving insolvency (0–100) Time (years)	54 2 42

✓ Reform making it easier to do business
★ Change making it more difficult to do business

BOSNIA AND HERZEGOVINA Ease of doing business rank (1–190)	89	Eur Eas
Starting a business (rank)	183	Get
Score for starting a business (0-100)	59.57	Scor
Procedures (number) Time (days)	13 81	Strei Depi
Cost (% of income per capita)	14.9	Crec
Minimum capital (% of income per capita)	11.1	Crec
Dealing with construction permits (rank) Score for dealing with construction permits (0–100)	167 53.22	Prot
Procedures (number)	16	Exte
Time (days) Cost (% of warehouse value)	193 16.3	Exte Ease
Building quality control index (0–15)	13.0	Exte
Getting electricity (rank)	130	Exte Exte
Score for getting electricity (0–100)	60.26 8	Davi
Procedures (number) Time (days)	125	Pay Scor
Cost (% of income per capita)	332.6 6	Payr Time
Reliability of supply and transparency of tariffs index (0–8)		Tota
Registering property (rank) Score for registering property (0–100)	99 61.99	Post
Procedures (number)	7	
Time (days)	24 5.2	
Cost (% of property value) Quality of land administration index (0–30)	5.2 13.0	
BOTSWANA		Sub
Ease of doing business rank (1–190)	86	Ease
Starting a business (rank)	157	Get
Score for starting a business (0–100) Procedures (number)	76.22 9	Scor Strei
Time (days)	48	Dep
Cost (% of income per capita) Minimum capital (% of income per capita)	0.6 0.0	Crec Crec
Dealing with construction permits (rank)	31	Prot
Score for dealing with construction permits (1416)	76.58	Scor
Procedures (number) Time (days)	15 102	Exte Exte
Cost (% of warehouse value)	0.4	Ease
Building quality control index (0–15)	10.5	Exte Exte
Getting electricity (rank)	133	Exte
Score for getting electricity (0–100) Procedures (number)	59.43 5	Pay
Time (days)	77	Scor
Cost (% of income per capita) Reliability of supply and transparency of tariffs index (0–8)	266.5 0	Payn Time
	00	Tota
Registering property (rank) Score for registering property (0–100)	80 65.43	Post
Procedures (number)	4	
Time (days) Cost (% of property value)	27 5.1	
Quality of land administration index (0-30)	10.0	
BRAZIL Ease of doing business rank (1–190)	109	Lat Eas
	140	V Get
Score for starting a business (nank)	80.23	Scor
Procedures (number) Time (days)	10.6 20.5	Strei Dep
Cost (% of income per capita)	5.0	Crec
Minimum capital (% of income per capita)	0.0	Crec
Dealing with construction permits (rank)	175	Prot
Score for dealing with construction permits (0–100) Procedures (number)	49.86 19.2	Scor Exte
Time (days)	434	Exte
Cost (% of warehouse value) Building quality control index (0–15)	0.7 9.0	Ease Exte
	40	Exte
Getting electricity (rank) Score for getting electricity (0–100)	40 84.37	Exte
Procedures (number)	4	Pay
Time (days) Cost (% of income per capita)	64.4 52.5	Scor Payr
Reliability of supply and transparency of tariffs index (0-8)	6	Time
Registering property (rank)	137	Tota Post
Score for registering property (0–100) Procedures (number)	51.94 13.6	
Time (days)	31.4	
Cost (% of property value) Quality of land administration index (0–30)	3.6 13.8	
	13.0	

x

	Reform making it ea
Europe & Central Asia Ease of doing business score (0–100)	63.82
-	
Getting credit (rank) Score for getting credit (0–100)	60 65.00
Strength of legal rights index (0–12)	7
Depth of credit information index (0–8)	6
Credit bureau coverage (% of adults)	12.9 43.7
Credit registry coverage (% of adults)	43./
Protecting minority investors (rank)	72
Score for protecting minority investors (0–100)	
Extent of disclosure index (0–10) Extent of director liability index (0–10)	3
Ease of shareholder suits index (0–10)	5
Extent of shareholder rights index (0-10)	8
Extent of ownership and control index (0–10) Extent of corporate transparency index (0–10)	6 7
Extent of corporate transparency index (o 10)	,
Paying taxes (rank)	139
Score for paying taxes (0–100) Payments (number per year)	60.43 33
Time (hours per year)	411
Total tax and contribution rate (% of profit)	23.7
Postfiling index (0–100)	47.68
Sub-Saharan Africa	
Ease of doing business score (0–100)	65.40
Getting credit (rank)	85
Score for getting credit (0–100)	55.00
Strength of legal rights index (0–12)	5
Depth of credit information index (0–8) Credit bureau coverage (% of adults)	6 53.6
Credit registry coverage (% of adults)	0.0
Protecting minority investors (rank) Score for protecting minority investors (0–100)	83 56.67
Extent of disclosure index (0–10)	7
Extent of director liability index (0-10)	8
Ease of shareholder suits index (0–10)	3
Extent of shareholder rights index (0–10) Extent of ownership and control index (0–10)	6 3
Extent of corporate transparency index (0–10)	7
	54
Paying taxes (rank) Score for paying taxes (0–100)	51 80.01
Payments (number per year)	34
Time (hours per year)	120
Total tax and contribution rate (% of profit)	25.1 82.70
Postfiling index (0–100)	02.70
Latin America & Caribbean Ease of doing business score (0–100)	60.01
Getting credit (rank) Score for getting credit (0–100)	99 50.00
Strength of legal rights index (0–12)	2
Depth of credit information index (0-8)	8
Credit bureau coverage (% of adults)	80.5
Credit registry coverage (% of adults)	78.7
Protecting minority investors (rank)	48
Score for protecting minority investors (0–100)	
Extent of disclosure index (0–10) Extent of director liability index (0–10)	5 8
Ease of shareholder suits index (0–10)	4
Extent of shareholder rights index (0–10)	7
Extent of ownership and control index (0–10)	6
Extent of corporate transparency index (0–10)	9
Paying taxes (rank)	184
Score for paying taxes (0–100)	34.40
Payments (number per year) Time (hours per year)	10 1,958
	65.1
Total tax and contribution rate (% of profit)	
Total tax and contribution rate (% of profit) Postfiling index (0–100)	7.80

	r to do business X Change making it more diffi GNI per capita (US\$)	4,940
	Population	3,507,017
	Trading across borders (rank)	37
	Score for trading across borders (0–100) Time to export	91.87
	Documentary compliance (hours)	4
	Border compliance (hours) Cost to export	5
	Documentary compliance (US\$)	92
	Border compliance (US\$) Time to import	106
	Documentary compliance (hours)	8
	Border compliance (hours) Cost to import	6
	Documentary compliance (US\$)	97 109
	Border compliance (US\$)	109
	Enforcing contracts (rank) Score for enforcing contracts (0–100)	75 59.67
	Time (days)	595
	Cost (% of claim value) Quality of judicial processes index (0–18)	36.0 10.5
	Resolving insolvency (rank) Score for resolving insolvency (0–100)	37 67.83
	Time (years)	3.3
	Cost (% of estate) Recovery rate (cents on the dollar)	9.0 38.9
	Strength of insolvency framework index (0–16)	15.0
	GNI per capita (US\$)	6,820
	Population	2,291,661
	Trading across borders (rank) Score for trading across borders (0–100)	55
	Time to export	86.65
	Documentary compliance (hours) Border compliance (hours)	18 5
	Cost to export	
	Documentary compliance (US\$) Border compliance (US\$)	179 317
	Time to import	
	Documentary compliance (hours) Border compliance (hours)	3
	Cost to import	67
	Documentary compliance (US\$) Border compliance (US\$)	67 98
		121
	Enforcing contracts (rank) Score for enforcing contracts (0–100)	134 49.99
	Time (days)	660 39.8
	Cost (% of claim value) Quality of judicial processes index (0–18)	7.0
	Resolving insolvency (rank)	81
	Score for resolving insolvency (0–100)	47.99
	Time (years) Cost (% of estate)	1.7 18.0
	Recovery rate (cents on the dollar)	65.9
	Strength of insolvency framework index (0–16)	4.0
	GNI per capita (US\$) Population	8,580 209,288,278
2	Trading across borders (rank)	106
	Score for trading across borders (0-100)	69.85
	Time to export Documentary compliance (hours)	12
	Border compliance (hours)	49
	Cost to export Documentary compliance (US\$)	226.4
	Border compliance (US\$)	862
	Time to import Documentary compliance (hours)	24
	Border compliance (hours) Cost to import	30
	Documentary compliance (US\$)	106.9
	Border compliance (US\$)	375
	Enforcing contracts (rank)	48
	Score for enforcing contracts (0–100) Time (days)	66.00 731
	Cost (% of claim value)	22.0
	Quality of judicial processes index (0–18)	13.1
	Resolving insolvency (rank)	77
	Score for resolving insolvency (0–100) Time (years)	48.48 4.0
	Time (years)	
	Cost (% of estate) Recovery rate (cents on the dollar)	12.0 14.6

Strength of insolvency framework index (0-16)

13.0

BRUNEI DARUSSALAM Ease of doing business rank (1–190)	55	East Asia & Pacit Ease of doing busi
Starting a business (rank)	16	 Getting credit (ran
Score for starting a business (0–100)	94.92	Score for getting cree
Procedures (number)	3.5 5.5	Strength of legal righ
Time (days) Cost (% of income per capita)	1.2	Depth of credit infor Credit bureau covera
Minimum capital (% of income per capita)	0.0	Credit registry covera
Dealing with construction permits (rank) core for dealing with construction permits (0–100)	55 73.49	Protecting minorial Score for protecting
Procedures (number)	20	Extent of disclosure i
Fime (days)	83	Extent of director lial Ease of shareholder
Cost (% of warehouse value) Building quality control index (0–15)	1.9 12.0	Extent of shareholde
Getting electricity (rank)	31	Extent of ownership Extent of corporate t
Score for getting electricity (0–100) Procedures (number)	86.57	Paying taxes (rank)
Time (days)	35	Score for paying taxe
Cost (% of income per capita) Reliability of supply and transparency of tariffs index (0–8)	40.1 7	Payments (number p Time (hours per year
Registering property (rank)	142	Total tax and contrib Postfiling index (0–1
Score for registering property (0–100)	51.48	
Procedures (number) Time (days)	7 298.5	
Cost (% of property value)	0.6	
Quality of land administration index (0–30)	18.0	F
BULGARIA Ease of doing business rank (1–190)	59	Europe & Centra Ease of doing busi
Starting a business (rank)	99	Getting credit (ran
Score for starting a business (0–100) Procedures (number)	85.38 7	Score for getting cree Strength of legal right
Time (days)	23	Depth of credit infor
Cost (% of income per capita)	1.1	Credit bureau covera
Ainimum capital (% of income per capita)	0.0	Credit registry covera
Dealing with construction permits (rank) Score for dealing with construction permits (0–100)	37 75.46	Protecting minorit Score for protecting
Procedures (number)	18	Extent of disclosure i
Time (days) Cost (% of warehouse value)	97 3.8	Extent of director lial Ease of shareholder
Building quality control index (0–15)	14.0	Extent of shareholde
Getting electricity (rank)	147	Extent of ownership Extent of corporate t
Score for getting electricity (0–100)	54.93	
Procedures (number) Time (days)	6 262	Paying taxes (rank) Score for paying taxe
Cost (% of income per capita)	428.8	Payments (number p
Reliability of supply and transparency of tariffs index (0–8)	6	Time (hours per year) Total tax and contrib
Registering property (rank)	67	Postfiling index (0–1
Score for registering property (0–100) Procedures (number)	69.32 8	
Time (days)	19	
Cost (% of property value) Quality of land administration index (0–30)	2.9 19.0	
BURKINA FASO	19.0	Sub-Saharan Afi
Ease of doing business rank (1–190)	151	Ease of doing busi
Starting a business (rank) Score for starting a business (0–100)	79 88,19	Getting credit (ran Score for getting cred
Procedures (number)	3	Strength of legal righ
Time (days)	13	Depth of credit infor
Cost (% of income per capita) Minimum capital (% of income per capita)	42.5 6.6	Credit bureau covera Credit registry covera
Dealing with construction permits (rank)	58	Protecting minori
Score for dealing with construction permits (0–100) Procedures (number)	73.25	Score for protecting Extent of disclosure i
Time (days)	121	Extent of director lial
Cost (% of warehouse value)	4.7 12.0	Ease of shareholder
Building quality control index (0–15)	12.0	Extent of shareholde Extent of ownership
Getting electricity (rank)	181	Extent of corporate t
Score for getting electricity (0–100) Procedures (number)	29.42 4	Paying taxes (rank)
	169	Score for paying taxe
Time (days)	9,353.5	Payments (number p Time (hours per year
Time (days) Cost (% of income per capita)	0	
Time (days) Cost (% of income per capita) Reliability of supply and transparency of tariffs index (0–8)	0 145	
Time (days) Cost (% of income per capita) Reliability of supply and transparency of tariffs index (0–8) Registering property (rank) Score for registering property (0–100)	145 50.47	
Time (days) Cost (% of income per capita) Reliability of supply and transparency of tariffs index (0–8) Registering property (rank) Score for registering property (0–100) Procedures (number)	145	
Time (days) Cost (% of income per capita) Reliability of supply and transparency of tariffs index (0–8) Registering property (rank) Score for registering property (0–100)	145 50.47 4	Total tax and contrib Postfiling index (0–1)

	Reform making it easi	
sia & Pacific f doing business score (0–100)	72.03	GNI per capita (L Population
g credit (rank)	1	
or getting credit (0–100)	100.00	Trading across bor Score for trading acro
n of legal rights index (0–12)	12	Time to export
f credit information index (0–8) ureau coverage (% of adults)	8 0.0	Documentary complia Border compliance (h
egistry coverage (% of adults)	75.2	Cost to export
	40	Documentary complia
ting minority investors (rank) or protecting minority investors (0–100)	48 65.00	Border compliance (U Time to import
of disclosure index (0–10)	4	Documentary complia
of director liability index (0–10) shareholder suits index (0–10)	8 8	Border compliance (h Cost to import
of shareholder rights index (0–10)	7	Documentary complia
of ownership and control index (0-10)	4	Border compliance (U
of corporate transparency index (0–10)	8	Enforcing contract
taxes (rank)	84	Score for enforcing co
r paying taxes (0–100)	74.03	Time (days)
ts (number per year) ours per year)	5 52.5	Cost (% of claim valu Quality of judicial pro
x and contribution rate (% of profit)	8.0	
g index (0–100)	0.00	Resolving insolven
		Score for resolving in: Time (years)
		Cost (% of estate)
		Recovery rate (cents of Strength of insolvence
a 8 Control Asia		-
e & Central Asia f doing business score (0–100)	71.24	GNI per capita (L Population
g credit (rank)	60	Trading across bor
r getting credit (0–100)	65.00	Score for trading acro
n of legal rights index (0–12) f credit information index (0–8)	8 5	Time to export Documentary complia
ureau coverage (% of adults)	0.0	Border compliance (h
egistry coverage (% of adults)	75.4	Cost to export
ting minority investors (rank)	33	Documentary complia Border compliance (U
r protecting minority investors (0–100)	68.33	Time to import
of disclosure index (0–10)	10	Documentary compliance (h
of director liability index (0–10) shareholder suits index (0–10)	2 8	Border compliance (h Cost to import
of shareholder rights index (0–10)	8	Documentary complia
of ownership and control index (0–10) of corporate transparency index (0–10)	4 9	Border compliance (U
in corporate transparency mater (o 10)	5	Enforcing contract
taxes (rank)	92 72.00	Score for enforcing co Time (days)
r paying taxes (0—100) ts (number per year)	14	Cost (% of claim valu
ours per year)	453	Quality of judicial pro
x and contribution rate (% of profit) g index (0–100)	27.7 71.02	Resolving insolven
<u></u>		Score for resolving in:
		Time (years) Cost (% of estate)
		Recovery rate (cents of
		Strength of insolvence
aharan Africa	51.57	GNI per capita (L
f doing business score (0–100)		Population
g credit (rank) r getting credit (0–100)	144 30.00	Trading across bor Score for trading acro
n of legal rights index (0–12)	6	Time to export
f credit information index (0–8) ureau coverage (% of adults)	0 1.1	Documentary complia Border compliance (h
egistry coverage (% of adults)	0.5	Cost to export
	140	Documentary complia
ting minority investors (rank) r protecting minority investors (0–100)	149 40.00	Border compliance (U Time to import
of disclosure index (0-10)	7	Documentary complia
of director liability index (0–10)	1	Border compliance (h
shareholder suits index (0—10) if shareholder rights index (0—10)	5 4	Cost to import Documentary complia
of ownership and control index (0–10)	3	Border compliance (U
of corporate transparency index (0–10)	4	Enforcing contract
taxes (rank)	153	Score for enforcing co
r paying taxes (0—100) ts (number per year)	55.89 45	Time (days) Cost (% of claim valu
ours per year)	270	Quality of judicial pro
x and contribution rate (% of profit)	41.3	Decelular: bread
g index (0–100)	49.31	Resolving insolven Score for resolving in:
		Time (years)
		Cost (% of estate) Recovery rate (cents of
		, iore (celle)

X Change making it more difficult to do business 29,600 US\$) 428,697 rders (rank) 149 oss borders (0-100) 58.70 iance (hours) 155 (hours) 117 iance (US\$) 90 (US\$) 340 iance (hours) 132 (hours) 48 iance (US\$) 50 (US\$) 395 ts (rank) 67 contracts (0-100) 60.95 540 36.6 ue) ocesses index (0–18) 10.5 **ncy** (rank) 64 nsolvency (0-100) 55.11 2.5 3.5 on the dollar) 47.2 cy framework index (0–16) 9.5 7,760 US\$) 7,075,991 rders (rank) 21 97.41 oss borders (0-100) iance (hours) 2 (hours) 4 iance (US\$) 52 (US\$) 55 iance (hours) 1 hours) 1 iance (US\$) 0 (US\$) 0 ts (rank) 42 contracts (0–100) 67.04 564 18.6 ue) ocesses index (0-18) 10.5 **ncy** (rank) 56 nsolvency (0–100) 57.52 3.3 9.0 on the dollar) 37.2 cy framework index (0–16) 12.0 US\$) 610 19,193,382 rders (rank) 120 oss borders (0-100) 66.58 iance (hours) 84 75 hours) liance (US\$) (US\$) 86 261 iance (hours) 96 hours) 102 iance (US\$) 197 (US\$) 265 ts (rank) 165 contracts (0-100) 41.05 446 81.7 ue) ocesses index (0-18) 7.5 107 ncy (rank) nsolvency (0–100) 40.90 4.0 21.0 Recovery rate (cents on the dollar) 23.7 Strength of insolvency framework index (0-16) 9.0

✓ Reform making it easier to do business
✗ Change making it more difficult to do business

	BURUNDI		S
	Ease of doing business rank (1–190)	168	E
•	Starting a business (rank)	17	G
	Score for starting a business (0–100) Procedures (number)	94.84 3	S
	Time (days) Cost (% of income per capita)	4 10.7	D
	Minimum capital (% of income per capita)	0.0	C
,	Dealing with construction permits (rank)	162	P
	Score for dealing with construction permits (0–100) Procedures (number)	55.14 15	S
	Time (days) Cost (% of warehouse value)	70 10.7	E
	Building quality control index (0–15)	4.0	E
	Getting electricity (rank)	183	E
	Score for getting electricity (0–100) Procedures (number)	26.45	P
	Time (days)	158	S
	Cost (% of income per capita) Reliability of supply and transparency of tariffs index (0–8)	13,108.3 0	P T
	Registering property (rank)	97	T P
	Score for registering property (0–100)	62.58	
	Procedures (number) Time (days)	5 23	
	Cost (% of property value) Quality of land administration index (0–30)	3.1 4.5	
	CABO VERDE		S
	Ease of doing business rank (1–190)	131	E
	Starting a business (rank) Score for starting a business (0–100)	116 83.51	S
	Procedures (number)	8	S
	Time (days) Cost (% of income per capita)	18 14.4	D
	Minimum capital (% of income per capita)	0.0	C
	Dealing with construction permits (rank) Score for dealing with construction permits (0–100)	43 75.01	P
	Procedures (number)	16	E
	Time (days) Cost (% of warehouse value)	108 1.1	E
	Building quality control index (0–15)	11.0	E
	Getting electricity (rank)	155 53.50	E
	Score for getting electricity (0–100) Procedures (number)	7	P
	Time (days) Cost (% of income per capita)	88 1,127.4	S
	Reliability of supply and transparency of tariffs index (0-8)	2	T T
	Registering property (rank)	70	P
	Score for registering property (0–100) Procedures (number)	66.65 6	
	Time (days) Cost (% of property value)	22 2.3	
	Quality of land administration index (0-30)	10.0	
_	CAMBODIA Ease of doing business rank (1–190)	138	E
	Starting a business (rank)	185	Ģ
	Score for starting a business (0-100)	52.80	S
	Procedures (number) Time (days)	9 99	D
	Cost (% of income per capita) Minimum capital (% of income per capita)	47.4 76.2	C
	Dealing with construction permits (rank)	179	P
	Score for dealing with construction permits (0–100)	44.23	S
	Procedures (number) Time (days)	20 652	E
	Cost (% of warehouse value) Building quality control index (0–15)	3.3 8.0	E
		141	E
	Getting electricity (rank) Score for getting electricity (0–100)	57.04	
	Procedures (number) Time (days)	4 179	P S
	Cost (% of income per capita) Reliability of supply and transparency of tariffs index (0–8)	1,837.4 3	P
			Т
	Registering property (rank) Score for registering property (0–100)	124 55.16	Р
	Procedures (number) Time (days)	7 55	
	Cost (% of property value) Quality of land administration index (0–30)	4.3 7.5	
	cashing of faile administration muck (U=30)	1.5	

	 Reform making it ea
Sub-Saharan Africa Ease of doing business score (0–100)	47.41
Getting credit (rank)	178
Score for getting credit (0–100) Strength of legal rights index (0–12)	10.00 2
Depth of credit information index (0-8)	0
Credit bureau coverage (% of adults) Credit registry coverage (% of adults)	0.0 4.0
Protecting minority investors (rank)	132
Score for protecting minority investors (0–100) Extent of disclosure index (0–10)	43.33
Extent of director liability index (0-10)	7
Ease of shareholder suits index (0–10) Extent of shareholder rights index (0–10)	2 6
Extent of ownership and control index (0–10) Extent of corporate transparency index (0–10)	1 2
Paying taxes (rank) Score for paying taxes (0–100)	138 60.87
Payments (number per year) Time (hours per year)	24 232
Total tax and contribution rate (% of profit)	41.2
Postfiling index (0–100)	28.21
Sub-Saharan Africa	
Ease of doing business score (0–100)	55.95
Getting credit (rank)	134
Score for getting credit (0–100) Strength of legal rights index (0–12)	35.00 1
Depth of credit information index (0–8) Credit bureau coverage (% of adults)	6 0.0
Credit registry coverage (% of adults)	19.9
Protecting minority investors (rank)	165
Score for protecting minority investors (0–100) Extent of disclosure index (0–10)	36.67 1
Extent of director liability index (0–10) Ease of shareholder suits index (0–10)	5 6
Extent of shareholder rights index (0–10)	3
Extent of ownership and control index (0–10) Extent of corporate transparency index (0–10)	5 2
Paying taxes (rank)	77
Score for paying taxes (0–100) Payments (number per year)	75.02 30
Time (hours per year)	180
Total tax and contribution rate (% of profit) Postfiling index (0–100)	37.0 80.65
East Asia & Pacific Ease of doing business score (0–100)	54.80
Getting credit (rank)	22
Score for getting credit (0–100)	80.00
Strength of legal rights index (0–12) Depth of credit information index (0–8)	10 6
Credit bureau coverage (% of adults) Credit registry coverage (% of adults)	50.4 0.0
Protecting minority investors (rank)	
Score for protecting minority investors (0-100)	110 50.00
Extent of disclosure index (0–10) Extent of director liability index (0–10)	6 10
Ease of shareholder suits index (0–10)	4
Extent of shareholder rights index (0–10) Extent of ownership and control index (0–10)	1 3
Extent of corporate transparency index (0–10)	6
Paying taxes (rank) Score for paying taxes (0–100)	137 61.28
Payments (number per year) Time (hours per year)	40 173
Total tax and contribution rate (% of profit)	21.7
Postfiling index (0–100)	25.97

asie	er to do business $ imes$ Change making it more difficul	t to do business
	GNI per capita (US\$) Population	290 10,864,245
	Trading across borders (rank)	169
	Score for trading across borders (0–100) Time to export	47.34
	Documentary compliance (hours) Border compliance (hours) <i>Cost to export</i>	120 59
	Documentary compliance (US\$) Border compliance (US\$) Time to import	150 109
	Documentary compliance (hours) Border compliance (hours)	180 154
	Cost to import Documentary compliance (US\$) Border compliance (US\$)	1,025 444
	Enforcing contracts (rank)	158
	Score for enforcing contracts (0–100) Time (days)	42.97 832
	Cost (% of claim value) Quality of judicial processes index (0–18)	36.1 5.0
~	Resolving insolvency (rank) Score for resolving insolvency (0–100)	147 30.61
	Time (years) Cost (% of estate)	5.0 30.0
	Recovery rate (cents on the dollar) Strength of insolvency framework index (0–16)	7.5
	GNI per capita (US\$)	2,990
	Population	546,388
	Trading across borders (rank) Score for trading across borders (0–100) Time to export	114 67.41
	Documentary compliance (hours) Border compliance (hours) Cost to export	24 72
	Documentary compliance (US\$) Border compliance (US\$)	125 780
	Time to import Documentary compliance (hours) Border compliance (hours)	24 60
	Cost to import Documentary compliance (US\$) Border compliance (US\$)	125 588
	Enforcing contracts (rank)	45
	Score for enforcing contracts (0–100) Time (days)	66.69 425
	Cost (% of claim value) Quality of judicial processes index (0–18)	19.8 8.5
	Resolving insolvency (rank)	168
	Score for resolving insolvency (0–100) Time (years)	0.00 no practice
	Cost (% of estate) Recovery rate (cents on the dollar)	no practice 0.0
	Strength of insolvency framework index (0–16)	0.0
	GNI per capita (US\$)	1,230
	Population	16,005,373
	Trading across borders (rank) Score for trading across borders (0–100) Time to export	115 67.28
	Documentary compliance (hours) Border compliance (hours) <i>Cost to export</i>	132 48
	Documentary compliance (US\$) Border compliance (US\$)	100 375
	Time to import Documentary compliance (hours) Border compliance (hours)	132 8
	Cost to import Documentary compliance (US\$) Border compliance (US\$)	120 240
	Enforcing contracts (rank) Score for enforcing contracts (0–100)	182 31.75
	Time (days)	483
	Cost (% of claim value) Quality of judicial processes index (0–18)	103.4 4.5
	Resolving insolvency (rank)	79
	Score for resolving insolvency (0–100) Time (years)	48.43 6.0
	Cost (% of estate) Recovery rate (cents on the dollar)	18.0 14.5
	Strength of insolvency framework index (0–16)	13.0

Strength of insolvency framework index (0-16)

13.0

		Sub-Saharan Africa
Ease of doing business rank (1–190)	166	Ease of doing business score (0–100)
Starting a business (rank)	92	Getting credit (rank)
Score for starting a business (0–100)	86.26	Score for getting credit (0–100)
Procedures (number)	5.5	Strength of legal rights index (0–12)
Time (days)	13.5	Depth of credit information index (0–8)
Cost (% of income per capita)	24.8	Credit bureau coverage (% of adults)
Minimum capital (% of income per capita)	12.1	Credit registry coverage (% of adults)
Dealing with construction permits (rank)	132	Protecting minority investors (rank)
Score for dealing with construction permits (0–100)	62.04	Score for protecting minority investors (0-
Procedures (number)	15	Extent of disclosure index (0-10)
Time (days)	135	Extent of director liability index (0-10)
Cost (% of warehouse value)	13.4	Ease of shareholder suits index (0–10)
Building quality control index (0–15)	13.0	Extent of shareholder rights index (0–10)
Getting electricity (rank)	129	Extent of ownership and control index (0– Extent of corporate transparency index (0–
Score for getting electricity (0–100)	61.04	Extent of corporate transparency muex (o
Procedures (number)	4	Paying taxes (rank)
Time (days)	64	Score for paying taxes (0-100)
Cost (% of income per capita)	1,552.7	Payments (number per year)
Reliability of supply and transparency of tariffs index (0–8)	0	Time (hours per year)
	170	Total tax and contribution rate (% of profit
Registering property (rank)	176	Postfiling index (0–100)
Score for registering property (0–100)	37.93	
Procedures (number)	5 81	
Time (days) Cost (% of property value)	18.7	
Quality of land administration index (0–30)	7.0	
	7.0	
CANADA Ease of doing business rank (1–190)	22	OECD high income Ease of doing business score (0–100)
Starting a business (rank)	3	Getting credit (rank)
Score for starting a business (0–100) Procedures (number)	98.23	Score for getting credit (0–100) Strength of legal rights index (0–12)
Time (days)	2 1.5	Depth of credit information index (0–12)
Cost (% of income per capita)	0.3	Credit bureau coverage (% of adults)
Minimum capital (% of income per capita)	0.0	Credit registry coverage (% of adults)
Dealing with construction permits (rank)	63	Protecting minority investors (rank)
Score for dealing with construction permits (0–100)	72.98	Score for protecting minority investors (0-
Procedures (number) Time (days)	12 249	Extent of disclosure index (0–10) Extent of director liability index (0–10)
Cost (% of warehouse value)	1.8	Ease of shareholder suits index (0–10)
Building guality control index (0–15)	14.0	Extent of shareholder rights index (0–10)
51		Extent of ownership and control index (0-
Getting electricity (rank)	121	Extent of corporate transparency index (0-
Score for getting electricity (0–100)	63.78	
Procedures (number)	7	Paying taxes (rank)
Time (days)	137	Score for paying taxes (0–100)
Cost (% of income per capita) Reliability of supply and transparency of tariffs index (0–8)	119.8 6	Payments (number per year) Time (hours per year)
	0	Total tax and contribution rate (% of profit
Registering property (rank)	34	Postfiling index (0–100)
Score for registering property (0–100)	79.31	rosannig maax (o roo)
Procedures (number)	5	
Time (days)	4	
Cost (% of property value)	2.9	
Quality of land administration index (0–30)	21.5	
		Call Calcing Africa
		Sub-Saharan Africa
	183	Ease of doing business score (0–100)
Ease of doing business rank (1–190) Starting a business (rank)	181	Ease of doing business score (0–100) Getting credit (rank)
Ease of doing business rank (1–190) Starting a business (rank) Score for starting a business (0–100)	181 60.90	Ease of doing business score (0–100) Getting credit (rank) Score for getting credit (0–100)
Ease of doing business rank (1–190) Starting a business (rank) Score for starting a business (0–100) Procedures (number)	181 60.90 10	Ease of doing business score (0–100) Getting credit (rank) Score for getting credit (0–100) Strength of legal rights index (0–12)
Ease of doing business rank (1–190) Starting a business (rank) Score for starting a business (0–100) Procedures (number) Time (days)	181 60.90 10 22	Ease of doing business score (0–100) Getting credit (rank) Score for getting credit (0–100) Strength of legal rights index (0–12) Depth of credit information index (0–8)
Ease of doing business rank (1–190) Starting a business (rank) Score for starting a business (0–100) Procedures (number) Time (days) Cost (% of income per capita)	181 60.90 10 22 143.4	Ease of doing business score (0–100) Getting credit (rank) Score for getting credit (0–100) Strength of legal rights index (0–12) Depth of credit information index (0–8) Credit bureau coverage (% of adults)
Ease of doing business rank (1–190) Starting a business (rank) Score for starting a business (0–100) Procedures (number) Time (days) Cost (% of income per capita)	181 60.90 10 22	Ease of doing business score (0–100) Getting credit (rank) Score for getting credit (0–100) Strength of legal rights index (0–12) Depth of credit information index (0–8)
Ease of doing business rank (1–190) Starting a business (rank) Score for starting a business (0–100) Procedures (number) Time (days) Cost (% of income per capita) Minimum capital (% of income per capita)	181 60.90 10 22 143.4 40.7	Ease of doing business score (0–100) Getting credit (rank) Score for getting credit (0–100) Strength of legal rights index (0–12) Depth of credit information index (0–8) Credit bureau coverage (% of adults) Credit registry coverage (% of adults)
Ease of doing business rank (1–190) Starting a business (rank) Score for starting a business (0–100) Procedures (number) Time (days) Cost (% of income per capita) Minimum capital (% of income per capita) Dealing with construction permits (rank)	181 60.90 10 22 143.4	Ease of doing business score (0–100) Getting credit (rank) Score for getting credit (0–100) Strength of legal rights index (0–12) Depth of credit information index (0–8) Credit bureau coverage (% of adults) Credit registry coverage (% of adults) Protecting minority investors (rank)
Ease of doing business rank (1–190) Starting a business (rank) Score for starting a business (0–100) Procedures (number) Time (days) Cost (% of income per capita) Minimum capital (% of income per capita) Dealing with construction permits (rank) Score for dealing with construction permits (0–100) Procedures (number)	181 60.90 10 22 143.4 40.7 181 40.75 16	Ease of doing business score (0–100) Getting credit (rank) Score for getting credit (0–100) Strength of legal rights index (0–12) Depth of credit information index (0–8) Credit bureau coverage (% of adults) Credit registry coverage (% of adults) Protecting minority investors (rank) Score for protecting minority investors (0– Extent of disclosure index (0–10)
Ease of doing business rank (1–190) Starting a business (rank) Score for starting a business (0–100) Procedures (number) Time (days) Cost (% of income per capita) Minimum capital (% of income per capita) Dealing with construction permits (rank) Score for dealing with construction permits (0–100) Procedures (number) Time (days)	181 60.90 10 22 143.4 40.7 181 40.75 16 219	Ease of doing business score (0–100) Getting credit (rank) Score for getting credit (0–100) Strength of legal rights index (0–12) Depth of credit information index (0–8) Credit bureau coverage (% of adults) Credit registry coverage (% of adults) Protecting minority investors (rank) Score for protecting minority investors (0– Extent of disclosure index (0–10) Extent of director liability index (0–10)
Ease of doing business rank (1–190) Starting a business (rank) Score for starting a business (0–100) Procedures (number) Time (days) Cost (% of income per capita) Dealing with construction permits (rank) Score for dealing with construction permits (0–100) Procedures (number) Time (days) Cost (% of warehouse value)	181 60.90 10 22 143.4 40.7 181 40.75 16 219 15.5	Ease of doing business score (0–100) Getting credit (rank) Score for getting credit (0–100) Strength of legal rights index (0–12) Depth of credit information index (0–8) Credit bureau coverage (% of adults) Credit registry coverage (% of adults) Protecting minority investors (rank) Score for protecting minority investors (0– Extent of disclosure index (0–10) Extent of director liability index (0–10) Ease of shareholder suits index (0–10)
Ease of doing business rank (1–190) Starting a business (rank) Score for starting a business (0–100) Procedures (number) Time (days) Cost (% of income per capita) Minimum capital (% of income per capita) Dealing with construction permits (rank) Score for dealing with construction permits (0–100) Procedures (number) Time (days) Cost (% of warehouse value)	181 60.90 10 22 143.4 40.7 181 40.75 16 219	Ease of doing business score (0–100) Getting credit (rank) Score for getting credit (0–100) Strength of legal rights index (0–12) Depth of credit information index (0–8) Credit bureau coverage (% of adults) Credit presistry coverage (% of adults) Protecting minority investors (rank) Score for protecting minority investors (0– Extent of disclosure index (0–10) Extent of director liability index (0–10) Extent of shareholder suits index (0–10) Extent of shareholder rights index (0–10)
Ease of doing business rank (1–190) Starting a business (rank) Score for starting a business (0–100) Procedures (number) Time (days) Cost (% of income per capita) Minimum capital (% of income per capita) Dealing with construction permits (rank) Score for dealing with construction permits (0–100) Procedures (number) Time (days) Cost (% of warehouse value) Building quality control index (0–15)	181 60.90 10 22 143.4 40.7 181 40.75 16 219 15.5 6.0	Ease of doing business score (0–100) Getting credit (rank) Score for getting credit (0–100) Strength of legal rights index (0–12) Depth of credit information index (0–8) Credit bureau coverage (% of adults) Credit registry coverage (% of adults) Protecting minority investors (rank) Score for protecting minority investors (0– Extent of disclosure index (0–10) Extent of director liability index (0–10) Extent of director liability index (0–10) Extent of shareholder suits index (0–10) Extent of somership and control index (0–10)
Ease of doing business rank (1–190) Starting a business (rank) Score for starting a business (0–100) Procedures (number) Time (days) Cost (% of income per capita) Minimum capital (% of income per capita) Dealing with construction permits (rank) Score for dealing with construction permits (0–100) Procedures (number) Time (days) Cost (% of warehouse value) Building quality control index (0–15) Getting electricity (rank)	181 60.90 10 22 143.4 40.7 181 40.75 16 219 15.5 6.0 184	Ease of doing business score (0–100) Getting credit (rank) Score for getting credit (0–100) Strength of legal rights index (0–12) Depth of credit information index (0–8) Credit bureau coverage (% of adults) Credit registry coverage (% of adults) Protecting minority investors (rank) Score for protecting minority investors (0– Extent of disclosure index (0–10) Extent of director liability index (0–10) Extent of director liability index (0–10) Extent of shareholder suits index (0–10) Extent of somership and control index (0–10)
Ease of doing business rank (1–190) Starting a business (rank) Score for starting a business (0–100) Procedures (number) Time (days) Cost (% of income per capita) Minimum capital (% of income per capita) Dealing with construction permits (rank) Score for dealing with construction permits (0–100) Procedures (number) Time (days) Cost (% of warehouse value) Building quality control index (0–15) Getting electricity (rank) Score for getting electricity (0–100)	181 60.90 10 22 143.4 40.7 181 40.75 16 219 15.5 6.0 184 24.64	Ease of doing business score (0–100) Getting credit (rank) Score for getting credit (0–100) Strength of legal rights index (0–12) Depth of credit information index (0–8) Credit bureau coverage (% of adults) Credit registry coverage (% of adults) Protecting minority investors (ank) Score for protecting minority investors (0– Extent of disclosure index (0–10) Extent of director liability index (0–10) Extent of shareholder suits index (0–10) Extent of shareholder suits index (0–10) Extent of shareholder rights index (0–10) Extent of covporate transparency index (0–
CENTRAL AFRICAN REPUBLIC Ease of doing business rank (1–190) Starting a business (rank) Score for starting a business (0–100) Procedures (number) Time (days) Cost (% of income per capita) Minimum capital (% of income per capita) Dealing with construction permits (rank) Score for dealing with construction permits (0–100) Procedures (number) Time (days) Cost (% of warehouse value) Building quality control index (0–15) Getting electricity (rank) Score for getting electricity (0–100) Procedures (number) Time (days)	181 60.90 10 22 143.4 40.7 181 40.75 16 219 15.5 6.0 184 24.64 7	Ease of doing business score (0–100) Getting credit (rank) Score for getting credit (0–100) Strength of legal rights index (0–12) Depth of credit information index (0–8) Credit bureau coverage (% of adults) Credit registry coverage (% of adults) Protecting minority investors (ank) Score for protecting minority investors (0– Extent of disclosure index (0–10) Extent of disclosure index (0–10) Extent of director liability index (0–10) Extent of director liability index (0–10) Extent of shareholder suits index (0–10) Extent of ownership and control index (0– Extent of corporate transparency index (0– Paying taxes (rank)
Ease of doing business rank (1–190) Starting a business (rank) Score for starting a business (0–100) Procedures (number) Time (days) Cost (% of income per capita) Minimum capital (% of income per capita) Dealing with construction permits (rank) Score for dealing with construction permits (0–100) Procedures (number) Time (days) Cost (% of warehouse value) Building quality control index (0–15) Getting electricity (rank) Score for getting electricity (0–100)	181 60.90 10 22 143.4 40.7 181 40.75 16 219 15.5 6.0 184 24.64	Ease of doing business score (0–100) Getting credit (rank) Score for getting credit (0–100) Strength of legal rights index (0–12) Depth of credit information index (0–8) Credit bureau coverage (% of adults) Credit registry coverage (% of adults) Protecting minority investors (ank) Score for protecting minority investors (0– Extent of disclosure index (0–10) Extent of director liability index (0–10) Extent of shareholder suits index (0–10) Extent of shareholder suits index (0–10) Extent of shareholder rights index (0–10) Extent of covporate transparency index (0–
Ease of doing business rank (1–190) Starting a business (rank) Score for starting a business (0–100) Procedures (number) Time (days) Cost (% of income per capita) Dealing with construction permits (rank) Score for dealing with construction permits (0–100) Procedures (number) Time (days) Cost (% of warehouse value) Building quality control index (0–15) Getting electricity (rank) Score for getting electricity (0–100) Procedures (number) Time (days) Cost (% of income per capita)	181 60.90 10 22 143.4 40.75 16 219 15.5 6.0 184 24.64 7 98	Ease of doing business score (0–100) Getting credit (rank) Score for getting credit (0–100) Strength of legal rights index (0–12) Depth of credit information index (0–8) Credit bureau coverage (% of adults) Credit registry coverage (% of adults) Protecting minority investors (nank) Score for protecting minority investors (0–10) Extent of disclosure index (0–10) Extent of director liability index (0–10) Extent of shareholder suits index (0–10) Extent of shareholder suits index (0–10) Extent of convership and control index (0– Extent of corporate transparency index (0– Paying taxes (rank) Score for paying taxes (0–100)
Ease of doing business rank (1–190) Starting a business (rank) Score for starting a business (0–100) Procedures (number) Time (days) Cost (% of income per capita) Dealing with construction permits (rank) Score for dealing with construction permits (0–100) Procedures (number) Time (days) Cost (% of warehouse value) Building quality control index (0–15) Getting electricity (rank) Score for getting electricity (0–100) Procedures (number) Time (days) Cost (% of income per capita)	181 60.90 10 22 143.4 40.75 16 219 15.5 6.0 184 24.64 7 98 11,557.5 0	Ease of doing business score (0–100) Getting credit (rank) Score for getting credit (0–100) Strength of legal rights index (0–12) Depth of credit information index (0–8) Credit bureau coverage (% of adults) Credit registry coverage (% of adults) Protecting minority investors (0–1 Extent of disclosure index (0–10) Extent of disclosure index (0–10) Extent of director liability index (0–10) Extent of shareholder suits index (0–10) Extent of shareholder sits index (0–10) Extent of corporate transparency index (0– Extent of corporate transparency index (0– Extent of corporate transparency index (0– Paying taxes (rank) Score for paying taxes (0–100) Payments (number per year) Time (hours per year)
Ease of doing business rank (1–190) Starting a business (rank) Score for starting a business (0–100) Procedures (number) Time (days) Cost (% of income per capita) Dealing with construction permits (rank) Score for dealing with construction permits (0–100) Procedures (number) Time (days) Cost (% of warehouse value) Building quality control index (0–15) Getting electricity (rank) Score for getting electricity (0–100) Procedures (number) Time (days) Cost (% of income per capita)	181 60.90 10 22 143.4 40.75 16 219 15.5 6.0 184 24.64 7 98 11,557.5 0	Ease of doing business score (0–100) Getting credit (rank) Score for getting credit (0–100) Strength of legal rights index (0–12) Depth of credit information index (0–8) Credit bureau coverage (% of adults) Credit registry coverage (% of adults) Protecting minority investors (0–1 Extent of disclosure index (0–10) Extent of disclosure index (0–10) Extent of director liability index (0–10) Extent of shareholder suits index (0–10) Extent of shareholder sits index (0–10) Extent of corporate transparency index (0– Extent of corporate transparency index (0– Extent of corporate transparency index (0– Paying taxes (rank) Score for paying taxes (0–100) Payments (number per year) Time (hours per year)
Ease of doing business rank (1–190) Starting a business (rank) Score for starting a business (0–100) Procedures (number) Time (days) Cost (% of income per capita) Minimum capital (% of income per capita) Dealing with construction permits (rank) Score for dealing with construction permits (0–100) Procedures (number) Time (days) Cost (% of varehouse value) Building quality control index (0–15) Getting electricity (rank) Score for geting electricity (0–100) Procedures (number) Time (days) Cost (% of income per capita) Registering property (rank) Score for registering property (rank) Score for registering property (nank)	181 60.90 10 22 143.4 40.7 181 40.75 16 219 15.5 6.0 15.5 6.0 184 24.64 7 98 11,557.5 0 11,257.5 0	Ease of doing business score (0–100) Getting credit (rank) Score for getting credit (0–100) Strength of legal rights index (0–12) Depth of credit information index (0–8) Credit bureau coverage (% of adults) Credit registry coverage (% of adults) Protecting minority investors (nank) Score for protecting minority investors (0–10) Extent of disclosure index (0–10) Extent of director liability index (0–10) Extent of director liability index (0–10) Extent of ownership and control index (0– Extent of ownership and control index (0– Extent of corporate transparency index (0– Paying taxes (rank) Score for paying taxes (0–100) Payments (number per year) Time (hours per year) Total tax and contribution rate (% of profit
Ease of doing business rank (1–190) Starting a business (rank) Score for starting a business (0–100) Procedures (number) Time (days) Cost (% of income per capita) Minimum capital (% of income per capita) Dealing with construction permits (rank) Score for dealing with construction permits (0–100) Procedures (number) Time (days) Cost (% of warehouse value) Building quality control index (0–15) Getting electricity (0–100) Procedures (number) Time (days) Cost (% of income per capita) Reliability of supply and transparency of tariffs index (0–8) Registering property (0–100) Procedures (number)	181 60.90 10 22 143.4 40.75 16 219 15.5 6.0 15.5 6.0 15.5 6.0 24.64 7 98 11,557.5 0 11,557.5 0	Ease of doing business score (0–100) Getting credit (rank) Score for getting credit (0–100) Strength of legal rights index (0–12) Depth of credit information index (0–8) Credit bureau coverage (% of adults) Credit registry coverage (% of adults) Protecting minority investors (nank) Score for protecting minority investors (0–10) Extent of disclosure index (0–10) Extent of director liability index (0–10) Extent of director liability index (0–10) Extent of ownership and control index (0– Extent of ownership and control index (0– Extent of corporate transparency index (0– Paying taxes (rank) Score for paying taxes (0–100) Payments (number per year) Time (hours per year) Total tax and contribution rate (% of profit
Ease of doing business rank (1–190) Starting a business (rank) Score for starting a business (0–100) Procedures (number) Time (days) Cost (% of income per capita) Minimum capital (% of income per capita) Dealing with construction permits (rank) Score for dealing with construction permits (0–100) Procedures (number) Time (days) Cost (% of varehouse value) Building quality control index (0–15) Getting electricity (rank) Score for geting electricity (0–100) Procedures (number) Time (days) Cost (% of income per capita) Registering property (rank) Score for registering property (rank) Score for registering property (nank)	181 60.90 10 22 143.4 40.7 181 40.75 16 219 15.5 6.0 15.5 6.0 184 24.64 7 98 11,557.5 0 11,257.5 0	Ease of doing business score (0–100) Getting credit (rank) Score for getting credit (0–100) Strength of legal rights index (0–12) Depth of credit information index (0–8) Credit bureau coverage (% of adults) Credit registry coverage (% of adults) Protecting minority investors (nank) Score for protecting minority investors (0–10) Extent of disclosure index (0–10) Extent of director liability index (0–10) Extent of director liability index (0–10) Extent of ownership and control index (0– Extent of ownership and control index (0– Extent of corporate transparency index (0– Paying taxes (rank) Score for paying taxes (0–100) Payments (number per year) Time (hours per year) Total tax and contribution rate (% of profit

✓ Reform making in	t easie	er to do business X Change making it more diff GNI per capita (US\$)	icult to do business 1,360
47.78		Population	24,053,727
73		Trading across borders (rank)	186
60.00 6		Score for trading across borders (0-100)	15.99
6		Time to export Documentary compliance (hours)	66
0.0 11.1		Border compliance (hours) Cost to export	202
		Documentary compliance (US\$)	306
) 41.67		Border compliance (US\$) Time to import	983
7		Documentary compliance (hours)	163
1		Border compliance (hours) Cost to import	271
4		Documentary compliance (US\$)	849
3		Border compliance (US\$)	1,407
182	~	Enforcing contracts (rank) Score for enforcing contracts (0–100)	166 39.91
36.34		Time (days)	800
44 624		Cost (% of claim value) Quality of judicial processes index (0–18)	46.6 5.0
57.7			127
49.31		Resolving insolvency (rank) Score for resolving insolvency (0–100)	36.63
		Time (years)	2.8
		Cost (% of estate) Recovery rate (cents on the dollar)	33.5 15.8
		Strength of insolvency framework index (0–16)	9.0
79.26		GNI per capita (US\$) Population	42,870 36,708,083
12		Trading across borders (rank)	50,700,005
85.00		Score for trading across borders (0-100)	88.36
9		Time to export Documentary compliance (hours)	1
100.0 0.0		Border compliance (hours)	2
0.0		Cost to export Documentary compliance (US\$)	156
11) 78.33		Border compliance (US\$) Time to import	167
. 8		Documentary compliance (hours)	1
9		Border compliance (hours) Cost to import	2
6		Documentary compliance (US\$)	163
7		Border compliance (US\$)	172
19	~	Enforcing contracts (rank)	96 57.13
88.05		Score for enforcing contracts (0–100) Time (days)	910
8 131		Cost (% of claim value) Quality of judicial processes index (0–18)	22.3 11.0
20.5			
73.23		Resolving insolvency (rank) Score for resolving insolvency (0–100)	13 81.46
		Time (years)	0.8
		Cost (% of estate) Recovery rate (cents on the dollar)	7.0 87.5
		Strength of insolvency framework index (0–16)	11.0
36.90		GNI per capita (US\$) Population	390 4,659,080
144		Trading across borders (rank)	4,059,080
30.00		Score for trading across borders (0-100)	52.36
6 0		Time to export Documentary compliance (hours)	48
0.0		Border compliance (hours)	141
4.6		Cost to export Documentary compliance (US\$)	60
) 40.00		Border compliance (US\$)	280
. 7		Time to import Documentary compliance (hours)	120
1		Border compliance (hours) Cost to import	122
4		Documentary compliance (US\$)	500
3		Border compliance (US\$)	709
	~	Enforcing contracts (rank)	183
187 18.89		Score for enforcing contracts (0–100) Time (days)	31.39 660
56 483		Cost (% of claim value) Quality of judicial processes index (0–18)	82.0 5.5
73.3			
5.13		Resolving insolvency (rank) Score for resolving insolvency (0–100)	154 28.13
		Time (years)	4.8
		Cost (% of estate)	76.0
		Recovery rate (cents on the dollar)	0.0
		Recovery rate (cents on the dollar) Strength of insolvency framework index (0–16)	0.0 9.0

Note: Most indicator sets refer to a case scenario in the largest business city of an economy, though for 11 economies the data are a population-weighted average for the two largest business cities. For some indicators a result of "no practice" may be recorded for an economy; see the data notes for more details. In starting a business, procedures (number), time (days) and cost (% of income per capita) are calculated as the average of both men and women. For the postfiling index, a result of "no applicable" may be recorded for an economy.

 Reform making it easier to do business X Change making it more difficult to do business

	CHAD Ease of doing business rank (1–190)	181		Su Ea
7	Starting a business (rank)	186		Ge
	Score for starting a business (0-100)	52.09		Sco
	Procedures (number) Time (days)	8 58		Str De
	Cost (% of income per capita)	172.3		Cre
	Minimum capital (% of income per capita)	26.0		Cre
	Dealing with construction permits (rank) Score for dealing with construction permits (0–100)	153 56.72		Pr
	Procedures (number)	13		Ext
	Time (days) Cost (% of warehouse value)	226 12.0		Ext Ea:
	Building quality control index (0-15)	11.5		Ext
	Getting electricity (rank)	177		Ext Ext
	Score for getting electricity (0–100) Procedures (number)	32.17		Pa
	Time (days)	67		Sco
	Cost (% of income per capita) Reliability of supply and transparency of tariffs index (0–8)	9,916.3 0		Pa <u>y</u> Tin
,	Registering property (rank)	134		Tot Po:
	Score for registering property (0-100)	52.56		
	Procedures (number) Time (days)	6 44		
	Cost (% of property value) Quality of land administration index (0–30)	8.1 8.0		
	CHILE	0.0		0
	Ease of doing business rank (1–190)	56		Ea
/	Starting a business (rank) Score for starting a business (0–100)	72 89.08		Ge
	Procedures (number)	89.08 7		Str
	Time (days) Cost (% of income per capita)	6 5.7		De Cre
	Minimum capital (% of income per capita)	0.0		Cre
	Dealing with construction permits (rank)	33		Pr
	Score for dealing with construction permits (0–100) Procedures (number)	75.90 12		Sco Ext
	Time (days)	195		Ext
	Cost (% of warehouse value) Building quality control index (0–15)	1.3 13.0		Ea: Ext
				Ext
	Getting electricity (rank) Score for getting electricity (0–100)	36 85.67		Ext
	Procedures (number) Time (days)	5 43		Pa
	Cost (% of income per capita)	48.9		Pa
	Reliability of supply and transparency of tariffs index (0–8)	7		Tin Tot
	Registering property (rank)	61 70.90		Po
	Score for registering property (0–100) Procedures (number)	70.90		
	Time (days) Cost (% of property value)	28.5 1.2		
	Quality of land administration index (0–30)	14.0		
	CHINA	46		Ea
	Ease of doing business rank (1–190)	46		Ea
	Score for starting a business (nank)	28 93.52		Ge
	Procedures (number)	4		Str
				Do
	Time (days) Cost (% of income per capita)	8.6 0.4		De Cre
	Time (days)	8.6		
	Time (days) Cost (% of income per capita) Minimum capital (% of income per capita) Dealing with construction permits (rank)	8.6 0.4 0.0	~	Cre Cre
	Time (days) Cost (% of income per capita) Minimum capital (% of income per capita) Dealing with construction permits (rank) Score for dealing with construction permits (0–100) Procedures (number)	8.6 0.4 0.0 121 65.16 20.4	•	Cre Cre
•	Time (days) Cost (% of income per capita) Minimum capital (% of income per capita) Dealing with construction permits (rank) Score for dealing with construction permits (0–100) Procedures (number) Time (days)	8.6 0.4 0.0 121 65.16 20.4 155.1	•	Cre Cre Pro Sco Ext
•	Time (days) Cost (% of income per capita) Minimum capital (% of income per capita) Dealing with construction permits (rank) Score for dealing with construction permits (0–100) Procedures (number)	8.6 0.4 0.0 121 65.16 20.4	~	Cre Cre Sco Ext Ext Ext
	Time (days) Cost (% of income per capita) Minimum capital (% of income per capita) Dealing with construction permits (nank) Score for dealing with construction permits (0–100) Procedures (number) Time (days) Cost (% of warehouse value)	8.6 0.4 0.0 121 65.16 20.4 155.1 2.9	~	Cre Cre Sco Ext Ext East
	Time (days) Cost (% of income per capita) Minimum capital (% of income per capita) Dealing with construction permits (rank) Score for dealing with construction permits (0–100) Procedures (number) Time (days) Cost (% of warehouse value) Building quality control index (0–15) Getting electricity (rank) Score for getting electricity (0–100)	8.6 0.4 0.0 121 65.16 20.4 155.1 2.9 11.1 14 92.01	،	Cre Cre Scc Ext Ext Ext Ext Ext
	Time (days) Cost (% of income per capita) Minimum capital (% of income per capita) Dealing with construction permits (rank) Score for dealing with construction permits (0–100) Procedures (number) Time (days) Cost (% of warehouse value) Building quality control index (0–15) Getting electricity (rank) Score for getting electricity (0–100) Procedures (number) Time (days)	8.6 0.4 0.0 121 65.16 20.4 155.1 2.9 11.1 14 92.01 3 34	v	Cre Cre Scc Ext Ext Ext Ext Ext Ext Ext
•	Time (days) Cost (% of income per capita) Minimum capital (% of income per capita) Dealing with construction permits (rank) Score for dealing with construction permits (0–100) Procedures (number) Time (days) Cost (% of warehouse value) Building quality control index (0–15) Getting electricity (rank) Score for getting electricity (0–100) Procedures (number) Time (days) Cost (% of income per capita)	8.6 0.4 0.0 121 65.16 20.4 155.1 2.9 11.1 14 92.01 3 34 0.0	r r	Cre Cre Ext Ext Ext Ext Ext Ext Ext Ext Ext Ext
	Time (days) Cost (% of income per capita) Minimum capital (% of income per capita) Dealing with construction permits (rank) Score for dealing with construction permits (0–100) Procedures (number) Time (days) Cost (% of warehouse value) Building quality control index (0–15) Getting electricity (rank) Score for getting electricity (0–100) Procedures (number) Time (days) Cost (% of income per capita) Reliability of supply and transparency of tariffs index (0–8)	8.6 0.4 0.0 121 65.16 20.4 155.16 2.9 11.1 2.9 11.1 3 34 0.0 6	v v	Cre Cre Ext Ext Ext Ext Ext Ext Ext Ext Ext Ext
	Time (days) Cost (% of income per capita) Minimum capital (% of income per capita) Dealing with construction permits (rank) Score for dealing with construction permits (0–100) Procedures (number) Time (days) Cost (% of warehouse value) Building quality control index (0–15) Getting electricity (rank) Score for getting electricity (0–100) Procedures (number) Time (days) Cost (% of income per capita) Reliability of supply and transparency of tariffs index (0–8) Registering property (rank)	8.6 0.4 0.0 121 65.16 20.4 155.1 2.9 11.1 14 92.01 3 34 0.0	•	Cre Cre Ext Ext Ext Ext Ext Ext Ext Ext Ext Ext
	Time (days) Cost (% of income per capita) Minimum capital (% of income per capita) Dealing with construction permits (rank) Score for dealing with construction permits (0–100) Procedures (number) Time (days) Cost (% of warehouse value) Building quality control index (0–15) Getting electricity (nank) Score for getting electricity (0–100) Procedures (number) Time (days) Cost (% of income per capita) Reliability of supply and transparency of tariffs index (0–8) Registering property (rank) Score for registering property (0–100) Procedures (number)	8.6 0.4 0.0 121 65.16 2.04 155.1 2.9 11.1 14 92.01 3 34 0.0 6 27 80.80 3.6	•	Cre Cre Ext Ext Ext Ext Ext Ext Ext Ext Ext Ext
	Time (days) Cost (% of income per capita) Minimum capital (% of income per capita) Dealing with construction permits (rank) Score for dealing with construction permits (0–100) Procedures (number) Time (days) Cost (% of warehouse value) Building quality control index (0–15) Getting electricity (rank) Score for getting electricity (0–100) Procedures (number) Time (days) Cost (% of income per capita) Reliability of supply and transparency of tariffs index (0–8) Registering property (rank) Score for registering property (0–100)	8.6 0.4 0.0 121 65.16 20.4 155.1 155.1 2.9 11.1 14 92.01 3 34 0.0 6 27 80.80	r r	Cre Cre Ext Ext Ext Ext Ext Ext Ext Ext Ext Ext

	Sub-Saharan Africa	5
	Ease of doing business score (0–100)	39.36
,	Getting credit (rank)	144
	Score for getting credit (0–100)	30.00
	trength of legal rights index (0–12)	6
	Depth of credit information index (0–8)	0
	Credit bureau coverage (% of adults) Credit registry coverage (% of adults)	0.0 2.6
	creatine gistily coverage (70 of adults)	2.0
	Protecting minority investors (rank)	161
	Score for protecting minority investors (0–100)	38.33 7
	Extent of disclosure index (0–10) Extent of director liability index (0–10)	1
	Ease of shareholder suits index (0–10)	4
	xtent of shareholder rights index (0–10)	4
	Extent of ownership and control index (0–10) Extent of corporate transparency index (0–10)	3 4
	intent of corporate transparency index (0-10)	4
	Paying taxes (rank)	188
	Score for paying taxes (0–100)	17.92
	Payments (number per year) Time (hours per year)	54 766
	Fotal tax and contribution rate (% of profit)	63.5
F	Postfiling index (0–100)	13.07
	DECD high income	
	Ease of doing business score (0–100)	71.81
	Getting credit (rank) score for getting credit (0–100)	85 55.00
	strength of legal rights index (0–12)	4
	Depth of credit information index (0–8)	7
	Credit bureau coverage (% of adults)	32.4
(Credit registry coverage (% of adults)	50.2
F	Protecting minority investors (rank)	64
	core for protecting minority investors (0–100)	60.00
	xtent of disclosure index (0–10)	8
	xtent of director liability index (0–10) ase of shareholder suits index (0–10)	6 7
	Extent of shareholder rights index (0–10)	9
	xtent of ownership and control index (0–10)	4
E	extent of corporate transparency index (0–10)	2
F	Paying taxes (rank)	76
	Score for paying taxes (0–100)	75.28
	ayments (number per year)	7
	Time (hours per year)	296
	Total tax and contribution rate (% of profit) Postfiling index (0–100)	34.0 57.03
	ustining index (0°100)	57.05
	East Asia & Pacific Ease of doing business score (0–100)	73.64
	-	
	Setting credit (rank)	73 60.00
	core for getting credit (0–100) strength of legal rights index (0–12)	4
	Depth of credit information index (0-8)	8
	Fredit bureau coverage (% of adults)	0.0
(Credit registry coverage (% of adults)	98.1
F	Protecting minority investors (rank)	64
	core for protecting minority investors (0–100)	60.00
	xtent of disclosure index (0–10)	10
	xtent of director liability index (0–10) ase of shareholder suits index (0–10)	1 5
	Extent of shareholder rights index (0–10)	7
E	xtent of ownership and control index (0–10)	4
E	xtent of corporate transparency index (0–10)	9
	Paying taxes (rank)	114
	Score for paying taxes (0–100)	67.53
F	Payments (number per year)	7
	Time (hours per year)	142
	Total tax and contribution rate (% of profit) Postfiling index (0–100)	64.9 50.00
		- 5.00

easie	r to do business $ imes$ Change making it more difficul	t to do business
	GNI per capita (US\$) Population	630 14,899,994
	Trading across borders (rank) Score for trading across borders (0–100)	172 40.12
	Time to export Documentary compliance (hours) Border compliance (hours)	87 106
	Cost to export Documentary compliance (US\$) Border compliance (US\$) Time to import	188 319
	Documentary compliance (hours) Border compliance (hours) Cost to import	172 242
	Documentary compliance (US\$) Border compliance (US\$)	500 669
~	Enforcing contracts (rank) Score for enforcing contracts (0–100)	153 45.51
	Time (days) Cost (% of claim value) Quality of judicial processes index (0–18)	43.31 743 45.7 7.0
	Resolving insolvency (rank)	154
	Score for resolving insolvency (0–100) Time (years)	28.13 4.0
	Cost (% of estate)	60.0
	Recovery rate (cents on the dollar) Strength of insolvency framework index (0–16)	0.0 9.0
	GNI per capita (US\$) Population	13,610 18,054,726
	Trading across borders (rank)	71
	Score for trading across borders (0–100) Time to export	80.56
	Documentary compliance (hours) Border compliance (hours)	24 60
	Cost to export Documentary compliance (US\$) Border compliance (US\$)	50 290
	Time to import Documentary compliance (hours)	36
	Border compliance (hours) Cost to import	54
	Documentary compliance (US\$) Border compliance (US\$)	50 290
~	Enforcing contracts (rank) Score for enforcing contracts (0–100)	49 65.79
	Time (days) Cost (% of claim value) Quality of judicial processes index (0–18)	480 25.6 10.0
	Resolving insolvency (rank) Score for resolving insolvency (0–100)	51 59.90
	Time (years) Cost (% of estate)	2.0 14.5
	Recovery rate (cents on the dollar)	41.6
	Strength of insolvency framework index (0–16)	12.0
	GNI per capita (US\$) Population 1,	8,690 386,395,000
۲	Trading across borders (rank) Score for trading across borders (0–100) Time to export	65 82.59
	Documentary compliance (hours) Border compliance (hours)	8.6 25.9
	Cost to export Documentary compliance (US\$) Border compliance (US\$) Time to import	73.6 314
	Documentary compliance (hours) Border compliance (hours)	24 48
	Cost to import Documentary compliance (US\$) Border compliance (US\$)	122.3 326
	Enforcing contracts (rank)	6
	Score for enforcing contracts (0–100) Time (days)	78.97 496.3
	Cost (% of claim value) Quality of judicial processes index (0–18)	16.2 15.5
	Resolving insolvency (rank) Score for resolving insolvency (0–100)	61 55.82
	Time (years)	1.7 22.0
	Cost (% of estate) Recovery rate (cents on the dollar) Strength of insolvency framework index (0–16)	22.0 36.9 11.5

COLOMBIA Ease of doing business rank (1–190)	65	Latin / Ease of
Starting a business (rank)	100	Gettin
Score for starting a business (0-100)	85.31	Score fo
Procedures (number) Time (days)	8 11	Strength Depth o
Cost (% of income per capita)	14.0	Credit b
Minimum capital (% of income per capita)	0.0	Credit r
Dealing with construction permits (rank)	89	Protec
Score for dealing with construction permits (0–100) Procedures (number)	68.77 13	Score for Extent of
Time (days)	132 7.1	Extent of Ease of
Cost (% of warehouse value) Building quality control index (0—15)	11.0	Ease of Extent (
Getting electricity (rank)	80	Extent of Extent of
Score for getting electricity (0-100)	75.77	
Procedures (number) Time (days)	5 92	Paying Score for
Cost (% of income per capita)	519.0	Paymer
Reliability of supply and transparency of tariffs index (0–8)	6	Time (h Total ta
Registering property (rank)	59	Postfilir
Score for registering property (0–100) Procedures (number)	71.22	
Time (days)	15	
Cost (% of property value) Quality of land administration index (0–30)	2.0 16.5	
COMOROS	10.5	Sub-S
Ease of doing business rank (1–190)	164	Ease of
Starting a business (rank)	164	Gettin
Score for starting a business (0–100) Procedures (number)	72.25	Score for Strengt
Time (days)	16	Depth o
Cost (% of income per capita)	82.5 28.5	Credit I Credit r
Minimum capital (% of income per capita)	20.5	Cledit I
Dealing with construction permits (rank) Score for dealing with construction permits (0–100)	85 69.22	Protect Score for
Procedures (number)	10	Extent
Time (days) Cost (% of warehouse value)	108 1.2	Extent Ease of
Building quality control index (0–15)	4.0	Extent
Getting electricity (rank)	139	Extent (
Score for getting electricity (0–100)	57.72	
Procedures (number) Time (days)	3 120	Paying Score for
Cost (% of income per capita)	2,005.2	Paymer
Reliability of supply and transparency of tariffs index (0–8)	0	Time (h Total ta
Registering property (rank)	114	Postfilir
Score for registering property (0–100) Procedures (number)	57.70 4	
Time (days)	30	
Cost (% of property value) Quality of land administration index (0–30)	8.0 7.0	
CONGO, DEM. REP.		Sub-S
Ease of doing business rank (1–190)	184	Ease of
Starting a business (rank)	62	Gettin
Score for starting a business (0–100) Procedures (number)	90.24 4	Score for Strengt
Time (days)	7	Depth of
Cost (% of income per capita) Minimum capital (% of income per capita)	26.7 6.0	Credit I Credit r
	105	Durates
Dealing with construction permits (rank) Score for dealing with construction permits (0–100)	165 53.67	Protect Score for
Procedures (number)	13 122	Extent
Time (days) Cost (% of warehouse value)	15.8	Extent Ease of
Building quality control index (0–15)	8.0	Extent
Getting electricity (rank)	174	Extent Extent
Score for getting electricity (0–100)	34.67	Davis
Procedures (number)	6 44	Paying Score for
lime (days)	14,195.0	Paymer
Cost (% of income per capita)	^	Time (h
Cost (% of income per capita)	0	Total ta
Cost (% of income per capita) Reliability of supply and transparency of tariffs index (0–8) Registering property (rank)	156	
Cost (% of income per capita) Reliability of supply and transparency of tariffs index (0–8) Registering property (rank) Score for registering property (0–100)		Total ta
Time (days) Cost (% of income per capita) Reliability of supply and transparency of tariffs index (0–8) Registering property (rank) Score for registering property (0–100) Procedures (number) Time (days) Cost (% of property value)	156 47.14	Total ta

Quality of land administration index (0-30)

	✓ Reform making it e	asier to do business
Latin America & Caribbean Ease of doing business score (0–100)	69.24	GNI per capita Population
Getting credit (rank) Score for getting credit (0–100) Strength of legal rights index (0–12) Depth of credit information index (0–8) Credit bureau coverage (% of adults) Credit registry coverage (% of adults)	3 95.00 12 7 78.4 0.0	Trading across Score for trading Time to export Documentary con Border complianc Cost to export
Protecting minority investors (rank) Score for protecting minority investors (0–100) Extent of disclosure index (0–10) Extent of director liability index (0–10) Ease of shareholder suits index (0–10) Extent of shareholder rights index (0–10) Extent of corporate transparency index (0–10)	15 75.00 9 7 8 6 9 9	Documentary con Border complianc Time to import Documentary con Border complianc Cost to import Documentary con Border complianc Enforcing conti
Paying taxes (rank) Score for paying taxes (0–100) Payments (number per year) Time (hours per year) Total tax and contribution rate (% of profit) Postfiling index (0–100)	146 57.85 11 255.5 71.9 48.17	Score for enforcin Time (days) Cost (% of claim Quality of judicial Resolving insol Score for resolvin Time (years) Cost (% of estate
Sub-Saharan Africa		Recovery rate (ce Strength of insolv GNI per capita
Ease of doing business score (0–100)	48.66	Population
Getting credit (rank) Score for getting credit (0–100) Strength of legal rights index (0–12) Depth of credit information index (0–8) Credit bureau coverage (% of adults) Credit registry coverage (% of adults) Protecting minority investors (nank) Score for protecting minority investors (0–100) Extent of disclosure index (0–10) Extent of disclosure index (0–10) Extent of disclosure index (0–10) Extent of shareholder suits index (0–10) Extent of shareholder suits index (0–10) Extent of corporate transparency index (0–10) Paying taxes (nank) Score for paying taxes (0–100) Payments (number per year) Time (hours per year) Total tax and contribution rate (% of profit) Postfiling index (0–100)	124 40.00 6 2 0.0 13.0 149 40.00 7 1 5 4 4 3 4 4 3 4 4 3 4 4 8 6 8 49.86 33 100 219.6 57.33	 Trading across Score for trading Time to export Documentary con Border compliant Cost to export Documentary con Border compliant Cost to import Documentary con Border compliant Cost to import Documentary con Border compliant Enforcing contr Score for enforcin Time (days) Cost (% of claim Quality of judicial Resolving insol Score for resolvin Time (years) Cost (% of estate Recovery rate (ce Strength of insol)
Sub-Saharan Africa Ease of doing business score (0–100)	36.85	GNI per capits Population
Getting credit (rank) Score for getting credit (0–100) Strength of legal rights index (0–12) Depth of credit information index (0–8) Credit bureau coverage (% of adults) Credit registry coverage (% of adults) Protecting minority investors (rank) Score for protecting minority investors (0–100) Extent of disclosure index (0–10) Extent of director liability index (0–10) Extent of shareholder suits index (0–10) Extent of shareholder rights index (0–10) Extent of shareholder rights index (0–10)	144 30.00 6 0 0.0 0.7 165 36.67 7 7 1 3 3 4 3 3	 Trading across Score for trading Time to export Documentary con Border complianc Cost to export Documentary con Border complianc Time to import Documentary con Border complianc Cost to import Documentary con Border complianc Cost to import Documentary con
Extent of ouvership and control made (0-10) Extent of corporate transparency index (0-10) Paying taxes (nark) Score for paying taxes (0-100) Payments (number per year) Time (hours per year) Total tax and contribution rate (% of profit) Postfiling index (0-100)	4 180 39.40 52 346 54.6 27.08	 Enforcing conti Score for enforcin Time (days) Cost (% of claim Quality of judicial Resolving insol Score for resolvin Time (years) Cost (% of estate Berowey rate (res

it easi	er to do business 🛛 🗶 Change making it more diff	icult to do business
4	GNI per capita (US\$) Population	5,830 49,065,615
3	Trading across borders (rank)	133
0	Score for trading across borders (0–100)	61.83
2 7	Time to export Documentary compliance (hours)	60
.4 .0	Border compliance (hours) Cost to export	112
	Documentary compliance (US\$)	90
5	Border compliance (US\$) Time to import	630
9	Documentary compliance (hours)	64
7 8	Border compliance (hours) Cost to import	112
6 9	Documentary compliance (US\$)	50 545
6	Border compliance (US\$)	
6	Enforcing contracts (rank) Score for enforcing contracts (0–100)	177 34.29
5	Time (days)	1,288
1 .5	Cost (% of claim value) Quality of judicial processes index (0–18)	45.8 9.0
.9 7	Resolving insolvency (rank)	40
,	Score for resolving insolvency (0–100)	67.40
	Time (years) Cost (% of estate)	1.7 8.5
	Recovery rate (cents on the dollar)	67.2
	Strength of insolvency framework index (0–16)	10.0
6	GNI per capita (US\$) Population	760 813,912
4	Trading across borders (rank)	118
0 6	Score for trading across borders (0–100) Time to export	66.87
2	Documentary compliance (hours)	50
.0 .0	Border compliance (hours) Cost to export	51
9	Documentary compliance (US\$) Border compliance (US\$)	124 651
0	Time to import	001
7 1	Documentary compliance (hours) Border compliance (hours)	26 70
5 4	Cost to import	93
3	Documentary compliance (US\$) Border compliance (US\$)	765
4	Enforcing contracts (rank)	179
8	Score for enforcing contracts (0–100)	32.97 506
6 3	Time (days) Cost (% of claim value)	89.4
10 .6	Quality of judicial processes index (0–18)	5.5
3	Resolving insolvency (rank)	168
	Score for resolving insolvency (0–100) Time (years)	0.00 no practice
	Cost (% of estate) Recovery rate (cents on the dollar)	no practice 0.0
	Strength of insolvency framework index (0–16)	0.0
F	GNI per capita (US\$)	450
5 4 🖌	Population	81,339,988
0	Score for trading across borders (rank)	3.45
6 0	Time to export Documentary compliance (hours)	192
.0	Border compliance (hours)	296
.7	Cost to export Documentary compliance (US\$)	500
5 7	Border compliance (US\$) Time to import	2,223
7	Documentary compliance (hours)	174
1 3	Border compliance (hours) Cost to import	336
4	Documentary compliance (US\$)	765
3 4	Border compliance (US\$)	3,039
~	Enforcing contracts (rank)	178
	Score for enforcing contracts (0–100) Time (days)	33.28 610
2 6	Cost (% of claim value) Quality of judicial processes index (0–18)	80.6 5.5
.6		
18	Resolving insolvency (rank) Score for resolving insolvency (0–100)	168 0.00
	Time (years)	no practice
	Cost (% of estate) Recovery rate (cents on the dollar)	no practice 0.0
	Strength of insolvency framework index (0–16)	0.0

Strength of insolvency framework index (0-16)

0.0

Note: Most indicator sets refer to a case scenario in the largest business city of an economy, though for 11 economies the data are a population-weighted average for the two largest business cities. For some indicators a result of "no practice" may be recorded for an economy; see the data notes for more details. In starting a business, procedures (number), time (days) and cost (% of income per capita) are calculated as the average of both men and women. For the postfiling index, a result of "no applicable" may be recorded for an economy.

10.0

✓ Reform making it easier to do business
✗ Change making it more difficult to do business

CONGO, REP. Ease of doing business rank (1–190)	180	Sul Eas
Starting a business (rank)	179	Get
Score for starting a business (0-100)	64.10	Sco
Procedures (number) Time (days)	10.5 49.5	Stre Dep
Cost (% of income per capita)	75.5 2.9	Cre
Minimum capital (% of income per capita)		Cre
Dealing with construction permits (rank) Score for dealing with construction permits (0–100)	127 64.04	Pro Scor
Procedures (number)	12	Exte
Time (days) Cost (% of warehouse value)	164 7.9	Exte Ease
Building quality control index (0-15)	9.5	Exte
Getting electricity (rank)	182	Exte Exte
Score for getting electricity (0–100) Procedures (number)	29.00 6	Pay
Time (days)	134	Sco
Cost (% of income per capita) Reliability of supply and transparency of tariffs index (0–8)	6,769.0 0	Payı Tim
		Tota
Registering property (rank) Score for registering property (0–100)	177 37.87	Post
Procedures (number)	6	
Time (days) Cost (% of property value)	55 13.9	
Quality of land administration index (0–30)	3.5	
COSTA RICA	67	Lat
Ease of doing business rank (1–190)	67	Eas
Starting a business (rank) Score for starting a business (0–100)	142 79.92	Get
Procedures (number)	10	Stre
Time (days) Cost (% of income per capita)	23 9.5	Dep Crei
Minimum capital (% of income per capita)	0.0	Cre
Dealing with construction permits (rank)	74	Pro
Score for dealing with construction permits (0–100) Procedures (number)	71.05 17	Scol
Time (days)	135	Exte Exte
Cost (% of warehouse value) Building quality control index (0–15)	1.9 11.0	Ease Exte
		Exte
Getting electricity (rank) Score for getting electricity (0–100)	38 85.10	Exte
Procedures (number)	5	Pay
Time (days) Cost (% of income per capita)	45 164.6	Scor Payr
Reliability of supply and transparency of tariffs index (0-8)	7	Tim
Registering property (rank)	47	Tota Post
Score for registering property (0–100) Procedures (number)	74.36 5	
Time (days)	11	
Cost (% of property value) Quality of land administration index (0–30)	3.4 17.5	
CÔTE D'IVOIRE	-	Sul
Ease of doing business rank (1–190)	122	Eas
Starting a business (rank)	26	V Get
Score for starting a business (0–100) Procedures (number)	93.70 4	Scor Stre
Time (days)	6	Dep
Cost (% of income per capita) Minimum capital (% of income per capita)	2.7 2.7	Cre Cre
Dealing with construction permits (rank)	142	Pro
Score for dealing with construction permits (0–100)	59.37	Sco
Procedures (number) Time (days)	21 162	Exte Exte
Cost (% of warehouse value)	5.2	Ease
Building quality control index (0–15)	10.0	Exte Exte
Getting electricity (rank)	143	Exte
Score for getting electricity (0–100) Procedures (number)	56.23 8	🖌 Pay
Time (days)	53	Scol
Cost (% of income per capita) Reliability of supply and transparency of tariffs index (0–8)	2,147.3 4	Payı Tim
Registering property (rank)	112	Tota Post
Score for registering property (0-100)	58.03	LO2I
Procedures (number) Time (days)	6 30	
Cost (% of property value)	7.1	
Quality of land administration index (0–30)	10.5	

		Reform making it	cus
_	Sub-Saharan Africa Ease of doing business score (0–100)	39.83	
		55.05	
	Getting credit (rank)	134	
	Score for getting credit (0–100)	35.00	
	Strength of legal rights index (0–12) Depth of credit information index (0–8)	6 1	
	Credit bureau coverage (% of adults)	0.0	
	Credit registry coverage (% of adults)	12.4	
	Protecting minority investors (rank)	149	
	Score for protecting minority investors (0–100) Extent of disclosure index (0–10)	40.00 7	
	Extent of director liability index (0–10)	, 1	
	Ease of shareholder suits index (0–10)	5	
	Extent of shareholder rights index (0–10)	4	
	Extent of ownership and control index (0–10)	3	
	Extent of corporate transparency index (0–10)	4	
	Paying taxes (rank)	185	Ĩ
	Score for paying taxes (0-100)	26.79	
	Payments (number per year)	50	
	Time (hours per year) Total tax and contribution rate (% of profit)	602 54.3	
	Postfiling index (0–100)	12.29	
	rostning mack (or roo)	12.25	
	Latin America & Caribbean		
	Ease of doing business score (0–100)	68.89	
	Cotting credit (reply)	12	
	Getting credit (rank) Score for getting credit (0–100)	12 85.00	
	Strength of legal rights index (0–12)	10	
	Depth of credit information index (0-8)	7	
	Credit bureau coverage (% of adults)	87.9	
	Credit registry coverage (% of adults)	34.5	
	Protecting minority invectors (real)	122	
	Protecting minority investors (rank) Score for protecting minority investors (0–100)	48.33	
	Extent of disclosure index (0–10)	5	
	Extent of director liability index (0-10)	5	
	Ease of shareholder suits index (0–10)	8	
	Extent of shareholder rights index (0–10)	4	
	Extent of ownership and control index (0–10)	4	
	Extent of corporate transparency index (0–10)	3	
	Paying taxes (rank)	57	
	Score for paying taxes (0-100)	77.99	
	Payments (number per year)	10	
	Time (hours per year)	151	
	Total tax and contribution rate (% of profit) Postfiling index (0–100)	58.3 87.15	
	rostning index (o 100)	07.15	
	Sub-Saharan Africa		
	Ease of doing business score (0–100)	58.00	
,	Getting credit (rank)	44	
	Score for getting credit (0–100)	70.00	
	Strength of legal rights index (0-12)	6	
	Depth of credit information index (0-8)	8	
	Credit bureau coverage (% of adults)	9.6	
	Credit registry coverage (% of adults)	0.3	
	Protecting minority investors (rank)	149	
	Score for protecting minority investors (0–100)	40.00	
	Extent of disclosure index (0-10)	7	
	Extent of director liability index (0-10)	1	
	Ease of shareholder suits index (0–10) Extent of shareholder rights index (0–10)	5 4	
	Extent of shareholder rights index (0–10) Extent of ownership and control index (0–10)	4 3	
	Extent of corporate transparency index (0–10)	4	
			v
1	Paying taxes (rank)	175	
	Score for paying taxes (0–100)	46.49	
	Payments (number per year) Time (hours per year)	63 205	
	Total tax and contribution rate (% of profit)	50.1	
	Postfiling index (0–100)	44.90	

asie	r to do business X Change making it more difficult	
	GNI per capita (US\$) Population	1,360 5,260,750
	Trading across borders (rank)	184
	Score for trading across borders (0-100)	19.68
	Time to export Documentary compliance (hours)	120
	Border compliance (hours)	276
	Cost to export Documentary compliance (US\$)	165
	Border compliance (US\$) Time to import	1,975
	Documentary compliance (hours)	208
	Border compliance (hours) Cost to import	397
	Documentary compliance (US\$)	310
	Border compliance (US\$)	1,581
•	Enforcing contracts (rank)	155
	Score for enforcing contracts (0–100) Time (days)	43.99 560
	Cost (% of claim value)	53.2
	Quality of judicial processes index (0–18)	5.0
	Resolving insolvency (rank)	122
	Score for resolving insolvency (0–100) Time (years)	37.81 3.3
	Cost (% of estate)	25.0
	Recovery rate (cents on the dollar) Strength of insolvency framework index (0–16)	18.0 9.0
	GNI per capita (US\$)	11,040
	Population	4,905,769
	Trading across borders (rank)	73
	Score for trading across borders (0–100) Time to export	79.32
	Documentary compliance (hours)	24
	Border compliance (hours) Cost to export	20
	Documentary compliance (US\$)	80
	Border compliance (US\$) Time to import	375
	Documentary compliance (hours)	26 80
	Border compliance (hours) Cost to import	
	Documentary compliance (US\$) Border compliance (US\$)	75 420
	Enforcing contracts (rank) Score for enforcing contracts (0–100)	121 53.33
	Time (days)	852
	Cost (% of claim value) Quality of judicial processes index (0–18)	24.3 8.5
	Resolving insolvency (rank) Score for resolving insolvency (0–100)	134 34.53
	Time (years)	3.0
	Cost (% of estate) Recovery rate (cents on the dollar)	14.5 29.3
	Strength of insolvency framework index (0–16)	6.0
	GNI per capita (US\$)	1,540 24 294 750
	Population	24,294,750
	Trading across borders (rank) Score for trading across borders (0–100)	162 52.44
	Time to export	84
	Documentary compliance (hours) Border compliance (hours)	84 239
	Cost to export Documentary compliance (US\$)	136
	Border compliance (US\$)	423
	Time to import Documentary compliance (hours)	89
	Border compliance (hours)	125
	Cost to import Documentary compliance (US\$)	267
	Border compliance (US\$)	456
~	Enforcing contracts (rank)	106
	Score for enforcing contracts (0–100)	55.74
	Time (days) Cost (% of claim value)	525 41.7
	Quality of judicial processes index (0–18)	8.5
	Resolving insolvency (rank)	80
	Score for resolving insolvency (0–100) Time (years)	48.00 2.2
	Cost (% of estate)	18.0
	Recovery rate (cents on the dollar) Strength of insolvency framework index (0–16)	36.9 9.0
		5.0

			Reform making it e
CROATIA	58	Europe & Central Asia Ease of doing business score (0–100)	71.40
Ease of doing business rank (1–190)		3 (),	
Starting a business (rank) Score for starting a business (0–100)	123 82.62	Getting credit (rank) Score for getting credit (0–100)	85 55.00
Procedures (number) Time (davs)	8 22.5	Strength of legal rights index (0–12) Depth of credit information index (0–8)	5 6
Cost (% of income per capita)	6.6	Credit bureau coverage (% of adults)	100.0
Minimum capital (% of income per capita)	11.6	Credit registry coverage (% of adults)	0.0
Dealing with construction permits (rank) Score for dealing with construction permits (0–100)	159 55.70	Protecting minority investors (rank) Score for protecting minority investors (0–100)	38 66.67
Procedures (number)	22	Extent of disclosure index (0-10)	5
Time (days) Cost (% of warehouse value)	146 10.9	Extent of director liability index (0–10) Ease of shareholder suits index (0–10)	6 6
Building quality control index (0–15)	12.0	Extent of shareholder rights index (0-10)	8
Getting electricity (rank)	61	Extent of ownership and control index (0–10) Extent of corporate transparency index (0–10)	8 7
Score for getting electricity (0–100) Procedures (number)	80.50 4	Paying taxes (rank)	89
Time (days)	65	Score for paying taxes (0-100)	72.68
Cost (% of income per capita) Reliability of supply and transparency of tariffs index (0–8)	276.6 5	Payments (number per year) Time (hours per year)	34 206
		Total tax and contribution rate (% of profit)	20.5 66.66
Registering property (rank) Score for registering property (0–100)	51 74.07	Postfiling index (0–100)	00.00
Procedures (number)	5		
Time (days) Cost (% of property value)	47 4.0		
Quality of land administration index (0–30)	23.5		
CYPRUS Ease of doing business rank (1–190)	57	Europe & Central Asia Ease of doing business score (0–100)	71.71
Starting a business (rank)	52	Getting credit (rank)	73
Score for starting a business (0-100)	91.24	Score for getting credit (0-100)	60.00
Procedures (number) Time (davs)	5 6	Strength of legal rights index (0–12) Depth of credit information index (0–8)	7 5
Cost (% of income per capita)	11.9	Credit bureau coverage (% of adults)	73.1
Minimum capital (% of income per capita)	0.0	Credit registry coverage (% of adults)	0.0
Dealing with construction permits (rank) Score for dealing with construction permits (0–100)	126 64.08	 Protecting minority investors (rank) Score for protecting minority investors (0–100) 	38 66.67
Procedures (number)	8	Extent of disclosure index (0-10)	9
Time (days) Cost (% of warehouse value)	507 1.0	Extent of director liability index (0–10) Ease of shareholder suits index (0–10)	4 7
Building quality control index (0–15)	11.0	Extent of shareholder rights index (0-10)	7
Getting electricity (rank)	70	Extent of ownership and control index (0–10) Extent of corporate transparency index (0–10)	6 7
Score for getting electricity (0–100) Procedures (number)	78.35 5	 Paying taxes (rank) 	47
Time (days)	137	Score for paying taxes (0-100)	80.78
Cost (% of income per capita) Reliability of supply and transparency of tariffs index (0–8)	124.2 8	Payments (number per year) Time (hours per year)	27 122.5
Registering property (rank)	94	Total tax and contribution rate (% of profit)	22.2 74.47
Score for registering property (0-100)	63.46	Postfiling index (0–100)	74.47
Procedures (number) Time (days)	7 9		
Cost (% of property value)	10.3		
Quality of land administration index (0–30)	23.0	OECD high income	
CZECH REPUBLIC Ease of doing business rank (1–190)	35	OECD high income Ease of doing business score (0–100)	76.10
Starting a business (rank)	115	Getting credit (rank)	44
Score for starting a business (0–100) Procedures (number)	83.56 8	Score for getting credit (0–100) Strength of legal rights index (0–12)	70.00 7
Time (days)	24.5	Depth of credit information index (0-8)	7
Cost (% of income per capita) Minimum capital (% of income per capita)	1.0 0.0	Credit bureau coverage (% of adults) Credit registry coverage (% of adults)	80.5 7.2
Dealing with construction permits (rank)	156	Protecting minority investors (rank)	72
Score for dealing with construction permits (0-100)	56.20	Score for protecting minority investors (0–100)	58.33
Procedures (number) Time (davs)	21 246	Extent of disclosure index (0–10) Extent of director liability index (0–10)	2
Cost (% of warehouse value)	0.2	Ease of shareholder suits index (0-10)	9
Building quality control index (0–15)	8.0	Extent of shareholder rights index (0–10) Extent of ownership and control index (0–10)	6 7
Getting electricity (rank) Score for getting electricity (0–100)	10 95.36	Extent of corporate transparency index (0-10)	5
Procedures (number)	3	Paying taxes (rank)	45
Time (days) Cost (% of income per capita)	60 24.1	Score for paying taxes (0–100) Payments (number per year)	81.42 8
Reliability of supply and transparency of tariffs index (0–8)	8	Time (hours per year)	230
Registering property (rank)	33	Total tax and contribution rate (% of profit) Postfiling index (0–100)	46.1 90.75
Score for registering property (0–100) Procedures (number)	79.74 4		
Time (days)	27.5		
Cost (% of property value) Quality of land administration index (0–30)	4.0 25.0		

	sier to do business X Change making it more diffi GNI per capita (US\$)	12,430
71.40	Population	4,125,700
85 55.00	Trading across borders (rank) Score for trading across borders (0–100)	1 100.00
5	Time to export Documentary compliance (hours)	100.00
100.0 0.0	Border compliance (hours) Cost to export	0
38	Documentary compliance (US\$) Border compliance (US\$)	0 0
66.67 5 6	Time to import Documentary compliance (hours) Border compliance (hours)	1 0
6 8 8	Cost to import Documentary compliance (US\$) Border compliance (US\$)	0
7 89	Enforcing contracts (rank) Score for enforcing contracts (0–100)	25 70.60
72.68 34 206 20.5	Time (days) Cost (% of claim value) Quality of judicial processes index (0–18)	650 15.2 13.0
66.66	Resolving insolvency (rank) Score for resolving insolvency (0–100)	59 56.20
	Time (years) Cost (% of estate) Recovery rate (cents on the dollar) Strength of insolvency framework index (0–16)	3.1 14.5 34.8 12.0
	GNI per capita (US\$)	23,719
71.71	Population	1,179,551
73 60.00 7	Trading across borders (rank) Score for trading across borders (0–100) Time to export	49 88.44
5 73.1	Documentary compliance (hours) Border compliance (hours)	2 18
0.0 38	Cost to export Documentary compliance (US\$) Border compliance (US\$)	50 300
66.67 9 4	Time to import Documentary compliance (hours)	2 15
7 7	Border compliance (hours) <i>Cost to import</i> Documentary compliance (US\$) Partice compliance (US\$)	50
6 7	Border compliance (US\$) Enforcing contracts (rank)	335
47 80.78	Score for enforcing contracts (0–100) Time (days)	48.59 1,100
27 122.5 22.2	Cost (% of claim value) Quality of judicial processes index (0–18)	16.4 8.0
74.47	Resolving insolvency (rank) Score for resolving insolvency (0–100)	26 75.45
	Time (years) Cost (% of estate)	1.5 14.5
	Recovery rate (cents on the dollar) Strength of insolvency framework index (0–16)	73.4 11.5
76.10	GNI per capita (US\$) Population	18,160 10,591,323
44	Trading across borders (rank)	1
70.00 7	Score for trading across borders (0–100) Time to export	100.00
7 80.5 7.2	Documentary compliance (hours) Border compliance (hours)	1 0
72	<i>Cost to export</i> Documentary compliance (US\$) Border compliance (US\$)	0 0
58.33 2 6	<i>Time to import</i> Documentary compliance (hours) Border compliance (hours)	1 0
9 6 7	Cost to import Documentary compliance (US\$)	0
5	Border compliance (US\$) Enforcing contracts (rank)	99
45 81.42	Score for enforcing contracts (0–100) Time (days)	56.38 678
8 230 46.1	Cost (% of claim value) Quality of judicial processes index (0–18)	33.8 9.5
46.1 90.75	Resolving insolvency (rank) Score for resolving insolvency (0–100)	15 80.05
	Time (years) Cost (% of estate) Recovery rate (cents on the dollar)	2.1 17.0 67.4

✓ Reform making it easier to do business X Change making it more difficult to do business

	DENMARK	2	OECD
	Ease of doing business rank (1–190)	3 42	Ease of Gettin
	Starting a business (rank) Score for starting a business (0–100)	92.52	Score fo
	Procedures (number) Time (days)	5 3.5	Strengtl Depth c
	Cost (% of income per capita) Minimum capital (% of income per capita)	0.2 13.2	Credit b Credit r
	Dealing with construction permits (rank)	4	Protec
	Score for dealing with construction permits (0–100) Procedures (number)	86.94 7	Score for Extent of
	Time (days) Cost (% of warehouse value)	64 1.3	Extent of Ease of
	Building quality control index (0-15)	11.0	Extent o Extent o
	Getting electricity (rank) Score for getting electricity (0–100)	21	Extent o
	Procedures (number) Time (days)	4	Paying Score for
	Cost (% of income per capita) Reliability of supply and transparency of tariffs index (0–8)	103.4 7	Paymen Time (h
	Registering property (rank)	11	Total ta Postfilin
	Score for registering property (0–100) Procedures (number)	89.88 3	
	Time (days) Cost (% of property value)	4 0.6	
	Quality of land administration index (0–30)	24.5	
	DJIBOUTI Ease of doing business rank (1–190)	99	Middl Ease of
•	Starting a business (rank)	96	Gettin
	Score for starting a business (0–100) Procedures (number)	85.73 5	Score for Strengt
	Time (days) Cost (% of income per capita) Minimum capital (% of income per capita)	13 41.9 0.0	Depth o Credit b Credit r
	Dealing with construction permits (rank)	101	Protec
	Score for dealing with construction permits (0–100) Procedures (number)	67.87 17	Score for Extent of
	Time (days) Cost (% of warehouse value)	148 5.1	Extent of Ease of
	Building quality control index (0-15)	12.0	Extent o Extent o
	Getting electricity (rank) Score for getting electricity (0–100)	119 64.23	Extent o
	Procedures (number) Time (days)	4	Paying Score fo
	Cost (% of income per capita) Reliability of supply and transparency of tariffs index (0–8)	941.8 0	Paymen Time (he Total ta
•	Registering property (rank)	110 58.17	Postfilin
	Score for registering property (0–100) Procedures (number)	6	
	Time (days) Cost (% of property value)	24 5.7	
	Quality of land administration index (0–30) DOMINICA	7.0	Latin
	Ease of doing business rank (1–190)	103	Ease of
	Starting a business (rank) Score for starting a business (0–100)	69 89.39	Getting Score fo
	Procedures (number) Time (days)	5 12	Strengtl Depth c
	Cost (% of income per capita) Minimum capital (% of income per capita)	14.7	Credit b Credit r
		0.0	Protec
	Dealing with construction permits (rank) Score for dealing with construction permits (0–100)	82 70.09	Score fo
	Procedures (number) Time (days)	11 191	Extent o Extent o
	Cost (% of warehouse value) Building quality control index (0–15)	0.3 8.0	Ease of Extent o
	Getting electricity (rank)	50	Extent o Extent o
	Score for getting electricity (0–100) Procedures (number)	82.51 5	Paying
	Time (days) Cost (% of income per capita)	61 439.5	Score fo Paymen
		7	Time (h
	Reliability of supply and transparency of tariffs index (0–8)		Total ta
	Registering property (rank)	168 43.42	Total ta Postfilir
	Registering property (rank) Score for registering property (0–100) Procedures (number)	168 43.42 5	
	Registering property (rank) Score for registering property (0–100)	168 43.42	

v

	OECD high income		
	Ease of doing business score (0–100)	84.64	
	Getting credit (rank)	44	
	Score for getting credit (0–100)	70.00	
	Strength of legal rights index (0–12) Depth of credit information index (0–8)	8	
	Credit bureau coverage (% of adults)	7.4	
	Credit registry coverage (% of adults)	0.0	
	Protecting minority investors (rank)	38	
	Score for protecting minority investors (0–100)	66.67	
	Extent of disclosure index (0–10)	7	
	Extent of director liability index (0–10) Ease of shareholder suits index (0–10)	5 8	
	Extent of shareholder rights index (0–10)	6	
	Extent of ownership and control index (0–10)	5	
	Extent of corporate transparency index (0–10)	9	
	Paying taxes (rank)	9	
	Score for paying taxes (0–100)	91.14	
	Payments (number per year) Time (hours per year)	10 132	
	Total tax and contribution rate (% of profit)	23.8	
	Postfiling index (0–100)	89.06	
	Middle East & North Africa		
	Ease of doing business score (0–100)	62.02	
~	Getting credit (rank)	161	
	Score for getting credit (0–100)	25.00	
	Strength of legal rights index (0–12)	5 0	
	Depth of credit information index (0–8) Credit bureau coverage (% of adults)	0.0	
	Credit registry coverage (% of adults)	0.4	
		2	
~	Protecting minority investors (rank) Score for protecting minority investors (0–100)	2 81.67	
	Extent of disclosure index (0–10)	8	
	Extent of director liability index (0–10)	8	
	Ease of shareholder suits index (0–10) Extent of shareholder rights index (0–10)	10 7	
	Extent of ownership and control index (0–10)	9	
	Extent of corporate transparency index (0-10)	7	
	Paying taxes (rank)	108	1
	Score for paying taxes (0–100)	68.91	
	Payments (number per year)	35	
	Time (hours per year) Total tax and contribution rate (% of profit)	76 37.7	
	Postfiling index (0–100)	49.57	•
	Latin America & Caribbean		
	Ease of doing business score (0–100)	61.07	
	Getting credit (rank)	144	
	Score for getting credit (0–100)	30.00	
	Strength of legal rights index (0–12) Depth of credit information index (0–8)	6 0	
	Credit bureau coverage (% of adults)	0.0	
	Credit registry coverage (% of adults)	0.0	
	Protecting minority invectors (real)	99	
	Protecting minority investors (rank) Score for protecting minority investors (0–100)	51.67	
	Extent of disclosure index (0-10)	4	
	Extent of director liability index (0–10)	8	
	Ease of shareholder suits index (0–10) Extent of shareholder rights index (0–10)	8 4	
	Extent of ownership and control index (0-10)	4	
	Extent of corporate transparency index (0-10)	3	
	Paying taxes (rank)	75	
	Score for paying taxes (0–100)	75.65	
	Payments (number per year)	37	
	Time (hours per year) Total tax and contribution rate (% of profit)	117 32.6	
	Postfiling index (0–100)	78.91	

asie	r to do business $ imes$ Change making it more difficult	to do business
	GNI per capita (US\$)	55,220
	Population	5,769,603
	Trading across borders (rank) Score for trading across borders (0–100)	1 100.00
	Time to export	
	Documentary compliance (hours) Border compliance (hours)	1 0
	Cost to export	
	Documentary compliance (US\$) Border compliance (US\$)	0
	Time to import	
	Documentary compliance (hours) Border compliance (hours)	1 0
	Cost to import	
	Documentary compliance (US\$) Border compliance (US\$)	0
~	Enforcing contracts (rank) Score for enforcing contracts (0–100)	14 73.92
	Time (days)	485
	Cost (% of claim value) Quality of judicial processes index (0–18)	23.3 14.0
	Resolving insolvency (rank) Score for resolving insolvency (0–100)	6 85.13
	Time (years)	1.0
	Cost (% of estate)	4.0
	Recovery rate (cents on the dollar) Strength of insolvency framework index (0–16)	88.5 12.0
	GNI per capita (US\$)	1,880
	Population	956,985
	Trading across borders (rank)	145
	Score for trading across borders (0–100) Time to export	59.37
	Documentary compliance (hours)	60
	Border compliance (hours)	72
	Cost to export Documentary compliance (US\$)	95
	Border compliance (US\$)	605
	Time to import Documentary compliance (hours)	50
	Border compliance (hours)	118
	Cost to import Documentary compliance (US\$)	100
	Border compliance (US\$)	1,055
~	Enforcing contracts (rank)	140
	Score for enforcing contracts (0–100)	48.43
	Time (days) Cost (% of claim value)	695 34.0
	Quality of judicial processes index (0-18)	5.5
~	Resolving insolvency (rank)	48
	Score for resolving insolvency (0–100)	60.85
	Time (years) Cost (% of estate)	2.3 11.0
	Recovery rate (cents on the dollar)	37.6
	Strength of insolvency framework index (0–16)	13.0
	GNI per capita (US\$) Population	6,990 73,925
	Trading across borders (rank)	89
	Score for trading across borders (0-100)	74.26
	Time to export Documentary compliance (hours)	12
	Border compliance (hours)	36
	Cost to export Documentary compliance (US\$)	50
	Border compliance (US\$)	625
	Time to import Documentary compliance (hours)	24
	Border compliance (hours)	39
	Cost to import Documentary compliance (US\$)	50
	Border compliance (US\$)	906
		83
	Enforcing contracts (rank) Score for enforcing contracts (0–100)	59.17
	Time (days)	681
	Cost (% of claim value) Quality of judicial processes index (0–18)	36.0 11.5
		104
	Resolving insolvency (rank) Score for resolving insolvency (0–100)	134 34.53
	Time (years)	4.0
	Cost (% of estate) Recovery rate (cents on the dollar)	10.0 29.3
	Strength of insolvency framework index (0–16)	6.0

	DOMINICAN REPUBLIC Ease of doing business rank (1–190)	102		Latin America & Ca Ease of doing busine
	Starting a business (rank)	117		Getting credit (rank)
	Score for starting a business (0–100)	83.44		Score for getting credit
	Procedures (number) Time (days)	7 16.5		Strength of legal rights Depth of credit information
	Cost (% of income per capita) Minimum capital (% of income per capita)	14.1 31.3		Credit bureau coverage Credit registry coverage
	Dealing with construction permits (rank)	80	r	Protecting minority i
	Score for dealing with construction permits (0–100) Procedures (number)	70.42 15		Score for protecting min Extent of disclosure inde
	Time (days)	206 2.6		Extent of director liabilit Ease of shareholder suit
	Cost (% of warehouse value) Building quality control index (0–15)	13.0		Extent of shareholder ri Extent of ownership and
	Getting electricity (rank) Score for getting electricity (0–100)	116 64.65		Extent of corporate tran
	Procedures (number)	7 67		Paying taxes (rank)
	Time (days) Cost (% of income per capita)	276.7		Score for paying taxes (Payments (number per)
	Reliability of supply and transparency of tariffs index (0–8)	4		Time (hours per year) Total tax and contribution
	Registering property (rank)	77		Postfiling index (0-100)
	Score for registering property (0–100) Procedures (number)	65.73 6		
	Time (days)	45		
	Cost (% of property value) Quality of land administration index (0–30)	3.4 14.5		
	ECUADOR			Latin America & Ca
	Ease of doing business rank (1–190)	123		Ease of doing busine
	Score for starting a business (0-100)	168 70.58		Getting credit (rank) Score for getting credit
	Procedures (number)	11		Strength of legal rights
	Time (days) Cost (% of income per capita)	48.5 21.2		Depth of credit informat Credit bureau coverage
	Minimum capital (% of income per capita)	0.0		Credit registry coverage
	Dealing with construction permits (rank) Score for dealing with construction permits (0–100)	113 66.38		Protecting minority i Score for protecting min
	Procedures (number)	17		Extent of disclosure inde
	Time (days) Cost (% of warehouse value)	132 1.9		Extent of director liabilit Ease of shareholder suit
	Building quality control index (0-15)	8.0		Extent of shareholder ri
	Getting electricity (rank)	94		Extent of ownership and Extent of corporate tran
	Score for getting electricity (0-100)	72.22		Extent of corporate tran
			~	
	Score for getting electricity (0–100) Procedures (number) Time (days) Cost (% of income per capita)	72.22 7 74 614.7	~	Extent of corporate tran Paying taxes (rank) Score for paying taxes (Payments (number per)
	Score for getting electricity (0–100) Procedures (number) Time (days) Cost (% of income per capita) Reliability of supply and transparency of tariffs index (0–8)	72.22 7 74 614.7 7	~	Extent of corporate tran Paying taxes (rank) Score for paying taxes (r Payments (number per y Time (hours per year) Total tax and contribution
	Score for getting electricity (0–100) Procedures (number) Time (days) Cost (% of income per capita) Reliability of supply and transparency of tariffs index (0–8) Registering property (rank)	72.22 7 74 614.7	~	Extent of corporate tran Paying taxes (rank) Score for paying taxes (Payments (number per y Time (hours per year)
	Score for getting electricity (0–100) Procedures (number) Time (days) Cost (% of income per capita) Reliability of supply and transparency of tariffs index (0–8) Registering property (rank) Score for registering property (0–100) Procedures (number)	72.22 7 74 614.7 7 75 65.79 8	~	Extent of corporate tran Paying taxes (rank) Score for paying taxes (r Payments (number per y Time (hours per year) Total tax and contribution
	Score for getting electricity (0–100) Procedures (number) Time (days) Cost (% of income per capita) Reliability of supply and transparency of tariffs index (0–8) Registering property (rank) Score for registering property (0–100)	72.22 7 74 614.7 7 75 65.79	v	Extent of corporate tran Paying taxes (rank) Score for paying taxes (r Payments (number per y Time (hours per year) Total tax and contribution
	Score for getting electricity (0–100) Procedures (number) Time (days) Cost (% of income per capita) Reliability of supply and transparency of tariffs index (0–8) Registering property (rank) Score for registering property (0–100) Procedures (number) Time (days) Cost (% of property value) Quality of land administration index (0–30)	72.22 7 74 614.7 7 75 65.79 8 38	V	Extent of corporate tran Paying taxes (rank) Score for paying taxes (Payments (number per yar) Time (hours per year) Total tax and contributi Postfiling index (0–100)
	Score for getting electricity (0–100) Procedures (number) Time (days) Cost (% of income per capita) Reliability of supply and transparency of tariffs index (0–8) Registering property (rank) Score for registering property (0–100) Procedures (number) Time (days) Cost (% of property value)	72.22 7 74 614.7 7 75 65.79 8 38 2.1	~	Extent of corporate tran Paying taxes (rank) Score for paying taxes (r Payments (number per y Time (hours per year) Total tax and contribution
	Score for getting electricity (0–100) Procedures (number) Time (days) Cost (% of income per capita) Reliability of supply and transparency of tariffs index (0–8) Registering property (rank) Score for registering property (0–100) Procedures (number) Time (days) Cost (% of property value) Quality of land administration index (0–30) EGYPT, ARAB REP.	72.22 7 74 614.7 7 5 65.79 8 38 2.1 16.0 120 109	ر د	Extent of corporate tran Paying taxes (rank) Score for paying taxes (Payments (number per y Time (hours per year) Total tax and contributin Postfiling index (0–100) Middle East & Nor Ease of doing busine Getting credit (rank)
	Score for getting electricity (0–100) Procedures (number) Time (days) Cost (% of income per capita) Reliability of supply and transparency of tariffs index (0–8) Registering property (nank) Score for registering property (0–100) Procedures (number) Time (days) Cost (% of property value) Quality of land administration index (0–30) EGYPT, ARAB REP Ease of doing business rank (1–190) Starting a business (nank) Score for starting a business (0–100)	72.22 7 74 614.7 7 75 65.79 8 8 8 8 8 8 8 2.1 16.0 120 109 84.11	с	Extent of corporate tran Paying taxes (rank) Score for paying taxes (Payments (number per y Time (hours per year) Total tax and contributi Postfiling index (0–100) Middle East & Norr Ease of doing busine Getting credit (rank) Score for getting credit
	Score for getting electricity (0–100) Procedures (number) Time (days) Cost (% of income per capita) Reliability of supply and transparency of tariffs index (0–8) Registering property (rank) Score for registering property (0–100) Procedures (number) Time (days) Cost (% of property value) Quality of land administration index (0–30) EGYPT, ARAB REP Ease of doing business rank (1–190) Starting a business (rank) Score for starting a business (0–100) Procedures (number) Time (days)	72.22 7 74 614.7 7 65.79 8 38 8 38 8 2.1 16.0 120 109 84. 61 5 11.5	ر د	Extent of corporate tran Paying taxes (rank) Score for paying taxes (Payments (number per y Total tax and contributin Postfiling index (0–100) Middle East & Nor Ease of doing busine Getting credit (rank) Score for getting credit Strength of legal rights Depth of credit informa
	Score for getting electricity (0–100) Procedures (number) Time (days) Cost (% of income per capita) Reliability of supply and transparency of tariffs index (0–8) Registering property (nank) Score for registering property (0–100) Procedures (number) Time (days) Cost (% of property value) Quality of land administration index (0–30) EGYPT, ARAB REP Ease of doing business rank (1–190) Starting a business (0–100) Procedures (number) Time (days) Cost (% of income per capita)	72.22 7 74 614.7 7 65.79 8 38 2.1 16.0 120 120 84.11 6.5 11.5 40.3	۲ ۲	Extent of corporate tran Paying taxes (rank) Score for paying taxes (Payments (number per y Time (hours per year) Total tax and contribuit Postfiling index (0–100) Middle East & Nor Ease of doing busine Getting credit (rank) Score for getting credit Strength of legal rights Depth of credit informa Depth of credit informa
	Score for getting electricity (0–100) Procedures (number) Time (days) Cost (% of income per capita) Reliability of supply and transparency of tariffs index (0–8) Registering property (rank) Score for registering property (0–100) Procedures (number) Time (days) Cost (% of property value) Quality of land administration index (0–30) EGYPT, ARAB REP. Ease of doing business rank (1–190) Starting a business (rank) Score for starting a business (0–100) Procedures (number) Time (days) Cost (% of income per capita)	72.22 7 74 614.7 7 65.79 8 38 8 2.1 16.0 120 120 120 120 109 84.11 6.5 11.5 40.3 0.0	~	Extent of corporate tran Paying taxes (rank) Score for paying taxes (Payments (number per y Total tax and contributine Postfiling index (0–100) Middle East & Nore Ease of doing busine Getting credit (rank) Score for getting credit Strength of legal rights Strength of legal rights Strength of credit informat Credit bureau coverage Credit registry coverage
	Score for getting electricity (0–100) Procedures (number) Time (days) Cost (% of income per capita) Reliability of supply and transparency of tariffs index (0–8) Registering property (nank) Score for registering property (0–100) Procedures (number) Time (days) Cost (% of property value) Quality of land administration index (0–30) EGYPT, ARAB REP Ease of doing business rank (1–190) Starting a business (0–100) Procedures (number) Time (days) Cost (% of income per capita)	72.22 7 74 614.7 7 65.79 8 38 2.1 16.0 120 120 84.11 6.5 11.5 40.3	י י	Extent of corporate tran Paying taxes (rank) Score for paying taxes (Payments (number per y Total tax and contributine Postfiling index (0–100) Middle East & Nore Ease of doing busine Getting credit (rank) Score for getting credit Strength of legal rights Depth of credit informat Credit bureau coverage Credit pagistry coverage
	Score for getting electricity (0–100) Procedures (number) Time (days) Cost (% of income per capita) Reliability of supply and transparency of tariffs index (0–8) Registering property (rank) Score for registering property (0–100) Procedures (number) Time (days) Cost (% of property value) Quality of land administration index (0–30) EGYPT, ARAB REP. Ease of doing business rank (1–190) Starting a business (rank) Score for starting a business (0–100) Procedures (number) Time (days) Cost (% of income per capita) Minimum capital (% of income per capita) Dealing with construction permits (rank) Score for dealing with construction permits (o–100) Procedures (number)	72.22 7 74 614.7 7 65.79 8 8 8 8 8 8 2.1 16.0 120 120 120 120 120 120 120 120 131 6 .5 11.5 40.3 0.0 0 6 .77 1 1 1 1 1 1 1 1 1 1	ン ン ン	Extent of corporate tran Paying taxes (rank) Score for paying taxes (Payments (number per y Total tax and contributine Postfiling index (0–100) Middle East & Nore Ease of doing busine Getting credit (rank) Score for getting credit Strength of legal rights Depth of credit informat Credit bureau coverage Credit bureau coverage Credit pureau coverage Protecting mini- Score for protecting mini- Score for protecting mini- Score for gotscore ind
	Score for getting electricity (0–100) Procedures (number) Time (days) Cost (% of income per capita) Reliability of supply and transparency of tariffs index (0–8) Registering property (rank) Score for registering property (0–100) Procedures (number) Time (days) Cost (% of property value) Quality of land administration index (0–30) EGYPT, ARAB REP. Ease of doing business rank (1–190) Starting a business (rank) Score for starting a business (0–100) Procedures (number) Time (days) Cost (% of income per capita) Minimum capital (% of income per capita) Dealing with construction permits (o–100)	72.22 7 74 614.7 7 5 65.79 8 8 38 2.1 16.0 109 84.11 6.5 11.5 40.3 0.0 68 71.77	ン ン ン	Extent of corporate tran Paying taxes (rank) Score for paying taxes (Payments (number per y Time (hours per year) Total tax and contribuit Postfiling index (0–100) Middle East & Nore Ease of doing busine Getting credit (rank) Score for getting credit Strength of legal rights Depth of credit informa Credit bureau coverage Credit registry coverage Protecting minority i Score for protecting min
	Score for getting electricity (0–100) Procedures (number) Time (days) Cost (% of income per capita) Reliability of supply and transparency of tariffs index (0–8) Registering property (rank) Score for registering property (0–100) Procedures (number) Time (days) Cost (% of property value) Quality of land administration index (0–30) EGYPT, ARAB REP. Ease of doing business rank (1–190) Starting a business (rank) Score for starting a business (0–100) Procedures (number) Time (days) Cost (% of income per capita) Minimum capital (% of income per capita) Dealing with construction permits (0–100) Procedures (number) Time (days)	72.22 7 74 614.7 7 5 65.79 8 8 8 8 8 8 2.1 16.0 109 84.11 6.5 11.5 11.5 11.5 11.5 11.5 11.5 11	ン ン ン	Extent of corporate tran Paying taxes (rank) Score for paying taxes (Payments (number per y Total tax and contributine Postfiling index (0–100) Middle East & Nore Ease of doing busine Getting credit (rank) Score for getting credit Strength of legal rights Strength of legal rights Strength of legal rights Strength of legal rights Score for protecting mini- Extent of disclosure ind Extent of disclosure ind Extent of disclosure ind Extent of disclosure ind Extent of shareholder suit Extent of Shareholder Shareholder suit Extent of Shareh
	Score for getting electricity (0–100) Procedures (number) Time (days) Cost (% of income per capita) Reliability of supply and transparency of tariffs index (0–8) Registering property (ank) Score for registering property (0–100) Procedures (number) Time (days) Cost (% of property value) Quality of land administration index (0–30) EGYPT, ARAB REP. Ease of doing business (ank) Score for starting a business (0–100) Procedures (number) Time (days) Cost (% of income per capita) Minimum capital (% of income per capita) Dealing with construction permits (0–100) Procedures (number) Time (days) Cost (% of vavehouse value)	72.22 7 74 614.7 7 5 65.79 8 8 38 2.1 16.0 120 84.11 6.5 11.5 40.3 0.0 84.11 6.5 11.5 10.9 84.11 6.5 11.5 10.9 84.11 6.5 11.5 10.0 84.11 6.5 11.5 10.0 84.11 6.5 11.5 10.0 84.11 6.5 11.5 10.0 84.11 6.5 11.5 10.0 84.11 6.5 11.5 10.0 84.11 6.5 11.5 10.0 84.11 6.5 11.5 10.0 84.11 6.5 11.5 10.0 84.11 6.5 11.5 10.0 84.11 6.5 11.5 10.0 84.11 6.5 11.5 10.0 84.11 6.5 11.5 10.0 84.11 6.5 11.5 10.0 84.11 6.5 11.5 10.0 84.11 6.5 11.5 10.0 10.0 10.0 10.0 10.0 10.0 10	ン ン ン	Extent of corporate tran Paying taxes (rank) Score for paying taxes (Payments (number per y Time (hours per year) Total tax and contributi Postfiling index (0–100) Middle East & Norr Ease of doing busine Getting credit (rank) Score for getting credit Strength of legal rights Depth of credit informa Credit bureau coverage Credit registry coverage Protecting minority i Score for protecting min Extent of disclosure ind Extent of disclosure ind Extent of disclosure ind Extent of director liabilit Ease of shareholder suit
	Score for getting electricity (0–100) Procedures (number) Time (days) Cost (% of income per capita) Reliability of supply and transparency of tariffs index (0–8) Registering property (rank) Score for registering property (0–100) Procedures (number) Time (days) Cost (% of property value) Quality of land administration index (0–30) EGYPT, ARAB REP. Ease of doing business (nank) Score for starting a business (0–100) Procedures (number) Time (days) Cost (% of income per capita) Minimum capital (% of income per capita) Dealing with construction permits (n–100) Procedures (number) Time (days) Cost (% of warehouse value) Building quality control index (0–15) Getting electricity (rank) Score for getting electricity (0–100)	72.22 7 74 614.7 7 5 65.79 8 8 8 8 2.1 16.0 120 120 120 120 120 120 120 120 120 120 120 131 15 14.0 17 17 17 17 17 17 17 17		Extent of corporate tran Paying taxes (rank) Score for paying taxes (Payments (number per y Total tax and contributine Postfiling index (0–100) Middle East & Nore Ease of doing busine Getting credit (rank) Score for getting credit Strength of legal rights Depth of credit informat Credit hureau coverage Credit negistry coverage Protecting minority in Score for protecting minime Extent of disclosure inde Extent of disclosure inde Extent of dischosure inde Extent of shareholder rini Extent of corporate tran
	Score for getting electricity (0–100) Procedures (number) Time (days) Cost (% of income per capita) Reliability of supply and transparency of tariffs index (0–8) Registering property (rank) Score for registering property (0–100) Procedures (number) Time (days) Cost (% of property value) Quality of land administration index (0–30) EGYPT, ARAB REP. Ease of doing business (rank) Score for starting a business (nank) Score for income per capita) Minimum capital (% of income per capita) Dealing with construction permits (0–100) Procedures (number) Time (days) Cost (% of income per capita) Minimum capital (% of income per capita) Dealing with construction permits (0–100) Procedures (number) Time (days) Cost (% of warehouse value) Building quality control index (0–15) Getting electricity (rank)	72.22 7 74 614.7 7 5 65.79 8 8 38 2.1 16.0 120 84.11 6.5 11.5 40.3 0.0 84.11 6.5 11.5 10.9 84.11 6.5 11.5 10.9 84.11 6.5 11.5 10.0 84.11 6.5 11.5 10.0 84.11 6.5 11.5 10.0 84.11 6.5 11.5 10.0 84.11 6.5 11.5 10.0 84.11 6.5 11.5 10.0 84.11 6.5 11.5 10.0 84.11 6.5 11.5 10.0 84.11 6.5 11.5 10.0 84.11 6.5 11.5 10.0 84.11 6.5 11.5 10.0 84.11 6.5 11.5 10.0 84.11 6.5 11.5 10.0 84.11 6.5 11.5 10.0 84.11 6.5 11.5 10.0 84.11 6.5 11.5 10.0 10.0 10.0 10.0 10.0 10.0 10	י י י	Extent of corporate tran Paying taxes (rank) Score for paying taxes (Payments (number per y Total tax and contributir Postfiling index (0–100) Middle East & Nor Ease of doing busine Getting credit (rank) Score for getting credit Strength of legal rights Depth of credit informal Credit bureau coverage Credit negistry coverage Protecting mini Extent of disclosure indi Extent of director liabilit Ease of shareholder suit Extent of overship and
	Score for getting electricity (0–100) Procedures (number) Time (days) Cost (% of income per capita) Reliability of supply and transparency of tariffs index (0–8) Registering property (rank) Score for registering property (0–100) Procedures (number) Time (days) Cost (% of property value) Quality of land administration index (0–30) ECPTP, ARAB REP. Ease of doing business rank (1–190) Starting a business (rank) Score for starting a business (rank) Score for starting a business (rank) Score for dealing with construction permits (rank) Score for dealing with construction permits (0–100) Procedures (number) Time (days) Cost (% of income per capita) Minimum capital (% of income per capita) Dealing with construction permits (0–100) Procedures (number) Time (days) Cost (% of warehouse value) Building quality control index (0–15) Getting electricity (rank) Score for getting electricity (0–100) Procedures (number) Time (days) Cost (% of income per capita)	72.22 7 74 614.7 7 5 65.79 8 8 38 2.1 16.0 109 84.11 6.5 11.5 40.3 0.0 84.11 6.5 11.5 40.3 0.0 68 71.77 19 173 1.6 14.0 96 71.41 5 5 3 269.5	ン ン ン ン	Extent of corporate tran Paying taxes (rank) Score for paying taxes (Payments (number per y Total tax and contributine Postfiling index (0–100) Middle East & Nore Ease of doing busine Getting credit (rank) Score for getting credit Strength of legal rights Depth of credit informat Credit hureau coverage Credit negistry coverage Protecting minority in Score for protecting minime Extent of disclosure inde Extent of disclosure inde Extent of disclosure inde Extent of oreroholder rin Extent of corporate tran Paying taxes (rank) Score for paying taxes (Payments (number per y Score for paying taxes (Payments (number per y Score for paying taxes (Payments (number per y Extent of sing taxes (Payments (Extent of sing taxes (Payments (Extent of sing taxes (Payments (Payments (Payments (Payments (Payments (Paying taxes (Payi
	Score for getting electricity (0–100) Procedures (number) Time (days) Cost (% of income per capita) Registering property (rank) Score for registering property (0–100) Procedures (number) Time (days) Cost (% of property value) Quality of land administration index (0–30) EGYPT, ARAB REP. Ease of doing business (rank) Score for starting a business (nank) Score for income per capita) Minimum capital (% of income per capita) Dealing with construction permits (0–100) Procedures (number) Time (days) Cost (% of work (0–5) Building quality control index (0–15) Getting electricity (rank) Score for getting electricity (0–100) Procedures (number) Time (days) Cost (% of of more per capita) Minimum capital (% of income per capita) Building quality control index (0–15) Getting electricity (rank) Score for getting electricity (0–100) Procedures (number) Time (days) Cost (% of org getting electricity (0–100) Procedures (number) Time (days)	72.22 7 74 614.7 7 5 65.79 8 8 38 2.1 16.0 109 84.11 6.5 11.5 10.9 84.11 6.5 11.5 10.9 84.11 6.5 11.5 10.9 84.11 6.5 11.5 10.9 84.11 6.5 11.5 10.9 84.11 6.5 11.5 10.9 84.11 6.5 11.5 10.9 84.11 6.5 11.5 10.9 84.11 6.5 11.5 10.9 84.11 6.5 10.9 84.11 6.5 10.9 84.11 6.5 10.9 84.11 6.5 10.9 84.11 6.5 10.9 84.11 6.5 10.9 84.11 6.5 10.9 84.11 6.5 10.9 84.11 6.5 10.9 84.11 6.5 10.9 84.11 6.5 10.9 84.11 6.5 10.9 84.11 6.5 10.9 84.11 8.5 10.9 8.5 10.9 8.5 10.9 8.5 10.9 8.5 10.9 8.5 10.9 8.5 10.5 10.5 10.9 8.5 10.5 10.5 10.5 10.5 10.5 10.5 10.5 10	ン ン ン ン	Extent of corporate tran Paying taxes (rank) Score for paying taxes (Payments (number per y Time (hours per year) Total tax and contributi Postfiling index (0–100) Middle East & Nor Ease of doing busine Getting credit (rank) Score for getting credit Strength of legal rights Depth of credit informai Credit bureau coverage Credit registry coverage Protecting minority i Score for protecting min Extent of disclosure inde Extent of director liabilit Extent of shareholder suit Extent of corporate tran Extent of corporate tran Paying taxes (rank) Score for paying taxes (Payments (number per ya) Total tax and contributi
	Score for getting electricity (0–100) Procedures (number) Time (days) Cost (% of income per capita) Reliability of supply and transparency of tariffs index (0–8) Registering property (ank) Score for registering property (0–100) Procedures (number) Time (days) Cost (% of property value) Quality of land administration index (0–30) EGYPT, ARAB REP. Ease of doing business rank (1–190) Starting a business (ank) Score for starting a business (0–100) Procedures (number) Time (days) Cost (% of income per capita) Minimum capital (% of income per capita) Dealing with construction permits (0–100) Procedures (number) Time (days) Cost (% of warehouse value) Building quality control index (0–15) Getting electricity (rank) Score for getting electricity (0–100) Procedures (number) Time (days) Cost (% of income per capita) Reliability of supply and transparency of tariffs index (0–8) Registering property (rank)	72.22 7 74 614.7 7 5 65.79 8 8 38 2.1 16.0 109 84.11 6.5 11.5 40.3 0.0 84.11 6.5 11.5 40.3 0.0 84.11 6.5 11.5 40.0 8 71.77 19 173 1.6 14.0 96 71.41 5 5 3 269.5 3 3 125	ン ン ン ン	Extent of corporate tran Paying taxes (rank) Score for paying taxes (Payments (number per y Total tax and contributir Postfiling index (0–100) Middle East & Nor Ease of doing busine Getting credit (rank) Score for getting credit Strength of legal rights Depth of credit informai Credit bureau coverage Credit negistry coverage Protecting minority i Score for protecting min Extent of director liabilit Ease of shareholder suit Extent of director liabilit Ease of shareholder suit Extent of ownership and Extent of corporate tran Paying taxes (rank) Score for paying taxes (Payments (number per y Time (hours per year)
· · · · · · · · · · · · · · · · · · ·	Score for getting electricity (0–100) Procedures (number) Time (days) Cost (% of income per capita) Rejistering property (rank) Score for registering property (0–100) Procedures (number) Time (days) Cost (% of property value) Quality of land administration index (0–30) EGYPT, ARAB REP Ease of doing business rank (1–190) Starting a business (rank) Score for starting a business (0–100) Procedures (number) Time (days) Cost (% of income per capita) Minimum capital (% of income per capita) Dealing with construction permits (0–100) Procedures (number) Time (days) Cost (% of warehouse value) Building quality control index (0–15) Getting electricity (rank) Score for getting electricity (0–100) Procedures (number) Time (days) Cost (% of income per capita) Building quality control index (0–15) Getting electricity (rank) Score for getting electricity (0–100) Procedures (number) Time (days) Cost (% of income per capita) Rejiability of supply and transparency of tariffs index (0–8) Registering property (cank) Score for registering property (0–100) Procedures (number)	72.22 7 74 614.7 7 5 65.79 8 8 38 2.1 16.0 120 120 120 120 120 120 120 120 120 120 120 120 120 120 120 120 120 120 120 120 120 120 120 120 120 120 120 120 120 120 120 120 120 120 120 120 120 120 120 120 120 120 120 120 120 120 120 120 120 120 120 120 120 120 120 120 120 120 120 120 120 120 120 120 120 120 120 120 120 120 120 120 120 120 120 120 120 15 11.5 1.5 1.5 1.5 1.5 1.5 1.5 1.5 1.5 1.5 1.5 1.5 1.5 1.5 1.5 1.5 1.5 1.5 1.5 1.5 1.5 1.6 1.16 1.6 1.17 1.6 1.18 1.6 1.19 1.6 1.19 1.6 1.10 1.6 1.11 1.6 1.12 1.6 1.12 1.6 1.15 1.6 1.5 1.15 1.6 1.5 1.15 1.6 1.5 1.15 1.6 1.5 1.15 1.6 1.5 1.15 1.6 1.5 1.15 1.6 1.5 1.15 1.6 1.5 1.5 1.5 1.5 5.5 3 1.25 5.5 3 1.25 5.5 3 1.25 5.5 5.5 9 9 91	ン ン ン ン ン	Extent of corporate tran Paying taxes (rank) Score for paying taxes (Payments (number per y Time (hours per year) Total tax and contributi Postfiling index (0–100) Middle East & Nor Ease of doing busine Getting credit (rank) Score for getting credit Strength of legal rights Depth of credit informai Credit bureau coverage Credit registry coverage Protecting minority i Score for protecting min Extent of disclosure inde Extent of director liabilit Extent of shareholder suit Extent of corporate tran Extent of corporate tran Paying taxes (rank) Score for paying taxes (Payments (number per ya) Total tax and contributi
· · · · · · · · · · · · · · · · · · ·	Score for getting electricity (0–100) Procedures (number) Time (days) Cost (% of income per capita) Reliability of supply and transparency of tariffs index (0–8) Registering property (ank) Score for registering property (0–100) Procedures (number) Time (days) Cost (% of property value) Quality of land administration index (0–30) EGYPT, ARAB REP. Ease of doing business rank (1–190) Starting a business (ank) Score for starting a business (0–100) Procedures (number) Time (days) Cost (% of income per capita) Minimum capital (% of income per capita) Dealing with construction permits (0–100) Procedures (number) Time (days) Cost (% of warehouse value) Building quality control index (0–15) Getting electricity (rank) Score for getting electricity (0–100) Procedures (number) Time (days) Cost (% of income per capita) Reliability of supply and transparency of tariffs index (0–8) Registering property (0–100) Procedures (number) Time (days) Cost (% of income per capita) Reliability of supply and transparency of tariffs index (0–8) Registering property (0–100) Procedures (number) Time (days)	72.22 7 74 614.7 7 5 65.79 8 8 38 2.1 16.0 109 84.11 6.5 11.5 40.3 0.0 84.11 6.5 11.5 40.3 0.0 84.11 6.5 11.5 40.3 0.0 84.11 6.5 11.5 40.0 84.11 6.5 11.5 40.0 84.11 6.5 11.5 40.0 84.11 6.5 11.5 40.0 84.11 6.5 11.5 40.0 84.11 6.5 11.5 40.0 84.11 6.5 11.5 40.0 84.11 6.5 11.5 40.0 84.11 6.5 11.5 40.0 84.11 6.5 11.5 40.0 84.11 6.5 11.5 11.5 11.5 11.5 11.5 11.5 11	ン ン ン ン	Extent of corporate tran Paying taxes (rank) Score for paying taxes (Payments (number per y Time (hours per year) Total tax and contributi Postfiling index (0–100) Middle East & Nor Ease of doing busine Getting credit (rank) Score for getting credit Strength of legal rights Depth of credit informal Credit bureau coverage Credit registry coverage Protecting minority i Score for protecting min Extent of disclosure inde Extent of director liabilit Extent of shareholder suit Extent of corporate tran Extent of corporate tran Paying taxes (rank) Score for paying taxes (Payments (number per ya) Total tax and contributi
	Score for getting electricity (0–100) Procedures (number) Time (days) Cost (% of income per capita) Rejistering property (rank) Score for registering property (0–100) Procedures (number) Time (days) Cost (% of property value) Quality of land administration index (0–30) EGYPT, ARAB REP Ease of doing business rank (1–190) Starting a business (rank) Score for starting a business (0–100) Procedures (number) Time (days) Cost (% of income per capita) Minimum capital (% of income per capita) Dealing with construction permits (0–100) Procedures (number) Time (days) Cost (% of warehouse value) Building quality control index (0–15) Getting electricity (rank) Score for getting electricity (0–100) Procedures (number) Time (days) Cost (% of income per capita) Building quality control index (0–15) Getting electricity (rank) Score for getting electricity (0–100) Procedures (number) Time (days) Cost (% of income per capita) Rejiability of supply and transparency of tariffs index (0–8) Registering property (cank) Score for registering property (0–100) Procedures (number)	72.22 7 74 614.7 7 5 65.79 8 8 38 2.1 16.0 120 120 120 120 120 120 120 120 120 120 120 120 120 120 120 120 120 120 120 120 120 120 120 120 120 120 120 120 120 120 120 120 120 120 120 120 120 120 120 120 120 120 120 120 120 120 120 120 120 120 120 120 120 120 120 120 120 120 120 120 120 120 120 120 120 120 120 120 120 120 120 120 120 120 120 120 120 15 11.5 1.5 1.5 1.5 1.5 1.5 1.5 1.5 1.5 1.5 1.5 1.5 1.5 1.5 1.5 1.5 1.5 1.5 1.5 1.5 1.5 1.6 1.16 1.6 1.17 1.6 1.18 1.6 1.19 1.6 1.19 1.6 1.10 1.6 1.11 1.6 1.12 1.6 1.12 1.6 1.15 1.6 1.5 1.15 1.6 1.5 1.15 1.6 1.5 1.15 1.6 1.5 1.15 1.6 1.5 1.15 1.6 1.5 1.15 1.6 1.5 1.15 1.6 1.5 1.5 1.5 1.5 5.5 3 1.25 5.5 3 1.25 5.5 3 1.25 5.5 5.5 9 9 91		Extent of corporate tran Paying taxes (rank) Score for paying taxes (Payments (number per y Time (hours per year) Total tax and contributi Postfiling index (0–100) Middle East & Nor Ease of doing busine Getting credit (rank) Score for getting credit Strength of legal rights Depth of credit informal Credit bureau coverage Credit registry coverage Protecting minority i Score for protecting min Extent of disclosure inde Extent of director liabilit Extent of shareholder suit Extent of corporate tran Extent of corporate tran Paying taxes (rank) Score for paying taxes (Payments (number per ya) Total tax and contributi

Caribbean less score (0–100)	61.12	GNI per capita (US\$) Population	6,630 10,766,998
)	112	Trading across borders (rank)	63
it (0–100) s index (0–12)	45.00 1	Score for trading across borders (0–100) Time to export	83.51
ation index (0–8) e (% of adults)	8 100.0	Documentary compliance (hours) Border compliance (hours)	10 16
e (% of adults)	26.3	Cost to export Documentary compliance (US\$)	15
investors (rank)	83 56.67	Border compliance (US\$) Time to import	488
dex (0–10) lity index (0–10)	5	Documentary compliance (hours) Border compliance (hours)	14 24
uits index (0–10)	8	Cost to import	40
rights index (0—10) nd control index (0—10) Insparency index (0—10)	7 5 5	Documentary compliance (US\$) Border compliance (US\$)	579
	148	Enforcing contracts (rank) Score for enforcing contracts (0–100)	149 46.86
(0-100) r year)	57.44 7	Time (days) Cost (% of claim value)	590 40.9
tion rate (% of profit)	317 48.8	Quality of judicial processes index (0-18)	4.5
0)	10.71	Resolving insolvency (rank)	124
		Score for resolving insolvency (0–100) Time (years)	37.54 3.5
		Cost (% of estate) Recovery rate (cents on the dollar)	38.0 8.8
		Strength of insolvency framework index (0–16)	10.5
Caribbean ess score (0–100)	57.94	GNI per capita (US\$) Population	5,890 16,624,858
)	112	Trading across borders (rank)	109
t (0–100) s index (0–12)	45.00 1	Score for trading across borders (0–100) Time to export	68.65
ation index (0–8) e (% of adults)	8 73.3	Documentary compliance (hours) Border compliance (hours)	24 96
e (% of adults)	0.0	Cost to export Documentary compliance (US\$)	140
investors (rank) inority investors (0–100)	125 46.67	Border compliance (US\$) Time to import	560
dex (0–10) lity index (0–10)	2	Documentary compliance (hours) Border compliance (hours)	120 24
its index (0–10)	6	Cost to import	
rights index (0–10) nd control index (0–10) nsparency index (0–10)	9 3 3	Documentary compliance (US\$) Border compliance (US\$)	75 250
	143	Enforcing contracts (rank) Score for enforcing contracts (0–100)	79 59.38
(0-100) year)	59.38 8	Time (days) Cost (% of claim value)	523 27.2
tion rate (% of profit)	664 32.3	Quality of judicial processes index (0–18)	7.5
0)	49.54	Resolving insolvency (rank)	158 25,36
		Score for resolving insolvency (0–100) Time (years)	5.3
		Cost (% of estate) Recovery rate (cents on the dollar)	18.0 18.1
orth Africa		Strength of insolvency framework index (0–16) GNI per capita (US\$)	5.0 3,010
ess score (0–100)	58.56	Population	97,553,151
) t (0–100)	60 65.00	Trading across borders (rank) Score for trading across borders (0–100)	171 42.23
s index (0–12) ation index (0–8)	5 8	Time to export Documentary compliance (hours)	88
e (% of adults) e (% of adults)	27.3 8.4	Border compliance (hours) Cost to export	48
investors (rank)	72	Documentary compliance (US\$)	100 258
inority investors (0–100)	58.33	Border compliance (US\$) Time to import	
dex (0–10) lity index (0–10)	8 3	Documentary compliance (hours) Border compliance (hours)	265 240
its index (0–10) rights index (0–10) nd control index (0–10)	3 5 7	Cost to import Documentary compliance (US\$) Border compliance (US\$)	1,000 554
nsparency index (0–10)	9	Enforcing contracts (rank)	160
(0-100)	159 52.73	Score for enforcing contracts (0–100) Time (days)	42.75 1,010
year)	29	Cost (% of claim value)	26.2
tion rate (% of profit)	392 46.4	Quality of judicial processes index (0–18)	5.5
0)	36.54	 Resolving insolvency (rank) Score for resolving insolvency (0–100) 	101 42.27
		Time (years) Cost (% of estate)	2.5 22.0
		Recovery rate (cents on the dollar) Strength of insolvency framework index (0–16)	23.4 9.5

Strength of insolvency framework index (0-16)

9.5

✓ Reform making it easier to do business
★ Change making it more difficult to do business

EL SALVADOR Ease of doing business rank (1–190)	85	
Starting a business (rank)	85 147	
Score for starting a business (0-100)	78.41	
Procedures (number) Time (days)	16.5	
Cost (% of income per capita) Minimum capital (% of income per capita)	45.1 2.7	
Dealing with construction permits (rank)	173	
Score for dealing with construction permits (0–100) Procedures (number)	51.82 17	
Time (days) Cost (% of warehouse value)	314 5.7	
Building quality control index (0–15)	10.0	
Getting electricity (rank) Score for getting electricity (0–100)	97 71.24	
Procedures (number) Time (days)	7	
Cost (% of income per capita)	553.4	
Reliability of supply and transparency of tariffs index (0–8)	6	
Registering property (rank) Score for registering property (0–100)	73 66.32	
Procedures (number) Time (days)	6 31	
Cost (% of property value) Quality of land administration index (0–30)	3.8 14.0	
EQUATORIAL GUINEA	1110	
Ease of doing business rank (1–190)	177	
Starting a business (rank) Score for starting a business (0–100)	184 55.74	
Procedures (number) Time (days)	16 33	
Cost (% of income per capita) Minimum capital (% of income per capita)	101.2 22.3	
Dealing with construction permits (rank) Score for dealing with construction permits (0–100)	163 55.01	
Procedures (number) Time (days)	13 144	
Cost (% of warehouse value) Building quality control index (0–15)	4.1 1.0	
Getting electricity (rank)	150	
Score for getting electricity (0–100) Procedures (number)	54.41 5	
Time (days) Cost (% of income per capita)	106 872.2	
Reliability of supply and transparency of tariffs index (0–8)	0/212	
Registering property (rank)	164	
Score for registering property (0–100) Procedures (number)	44.45	
Time (days) Cost (% of property value)	23 12.5	
Quality of land administration index (0–30)	4.0	
ERITREA Ease of doing business rank (1–190)	189	
Starting a business (rank) Score for starting a business (0–100)	187 51.91	
Procedures (number)	13	
Time (days) Cost (% of income per capita)	84 23.7	
Minimum capital (% of income per capita)	104.0	
Dealing with construction permits (rank) Score for dealing with construction permits (0–100)	186 0.00	
Procedures (number) Time (days)	no practice no practice	
Cost (% of warehouse value) Building quality control index (0–15)	no practice no practice	
Getting electricity (rank)	187	
Score for getting electricity (0–100) Procedures (number)	0.00	
Time (days)	no practice no practice	
Cost (% of income per capita) Reliability of supply and transparency of tariffs index (0–8)	no practice no practice	
Registering property (rank)	180	
Score for registering property (0–100) Procedures (number)	35.30 11	
Time (days) Cost (% of property value)	78 9.0	
Quality of land administration index (0–30)	6.5	

	 Reform making it ea
Latin America & Caribbean	65.41
Ease of doing business score (0–100)	05.41
Getting credit (rank) Score for getting credit (0–100)	22 80.00
Strength of legal rights index (0–12)	9
Depth of credit information index (0–8) Credit bureau coverage (% of adults)	7 33.6
Credit registry coverage (% of adults)	29.8
Protocting minority invoctors (rank)	161
Protecting minority investors (rank) Score for protecting minority investors (0–100)	
Extent of disclosure index (0–10)	3
Extent of director liability index (0–10) Ease of shareholder suits index (0–10)	0 7
Extent of shareholder rights index (0-10)	6
Extent of ownership and control index (0–10) Extent of corporate transparency index (0–10)	1
Paying taxes (rank) Score for paying taxes (0–100)	62 77.30
Payments (number per year)	7
Time (hours per year) Total tax and contribution rate (% of profit)	180 35.6
Postfiling index (0–100)	49.54
Sub-Saharan Africa Ease of doing business score (0–100)	41.94
5	
Getting credit (rank) Score for getting credit (0–100)	124 40.00
Strength of legal rights index (0–12)	6
Depth of credit information index (0–8) Credit bureau coverage (% of adults)	2
Credit registry coverage (% of adults)	8.7
Protecting minority investors (rank)	149
Score for protecting minority investors (0–100)	
Extent of disclosure index (0–10) Extent of director liability index (0–10)	7 1
Ease of shareholder suits index (0–10)	5
Extent of shareholder rights index (0-10)	4
Extent of ownership and control index (0–10) Extent of corporate transparency index (0–10)	3
Paying taxes (rank) Score for paying taxes (0–100)	179 41.54
Payments (number per year)	46
Time (hours per year)	492
Total tax and contribution rate (% of profit) Postfiling index (0–100)	79.4 93.12
-	
Sub-Saharan Africa Ease of doing business score (0–100)	23.07
Getting credit (rank)	186
Score for getting credit (0–100)	0.00
Strength of legal rights index (0–12)	0
Depth of credit information index (0–8) Credit bureau coverage (% of adults)	0.0
Credit registry coverage (% of adults)	0.0
Protecting minority investors (rank)	174
Score for protecting minority investors (0-100)	
Extent of disclosure index (0–10) Extent of director liability index (0–10)	3
Ease of shareholder suits index (0-10)	5
Extent of shareholder rights index (0–10)	5
Extent of ownership and control index (0–10) Extent of corporate transparency index (0–10)	3
	150
Paying taxes (rank) Score for paying taxes (0–100)	152 55.90
Payments (number per year)	30
Time (hours per year) Total tax and contribution rate (% of profit)	216 83.7
Postfiling index (0–100)	93.12

asie	r to do business 🛛 🗶 Change making it more difficult	to do business
	GNI per capita (US\$)	3,560
	Population	6,377,853
~	Trading across borders (rank) Score for trading across borders (0–100) Time to export	44 89.76
	Documentary compliance (hours) Border compliance (hours) <i>Cost to export</i>	9 24
	Documentary compliance (US\$) Border compliance (US\$) Time to import	50 128
	Documentary compliance (hours) Border compliance (hours) <i>Cost to import</i>	13 36
	Documentary compliance (US\$) Border compliance (US\$)	67 128
	Enforcing contracts (rank)	109 55.30
	Score for enforcing contracts (0–100) Time (days)	816
	Cost (% of claim value) Quality of judicial processes index (0–18)	19.2 8.0
	Resolving insolvency (rank)	89
	Score for resolving insolvency (0–100) Time (years)	45.63 3.5
	Cost (% of estate)	12.0
	Recovery rate (cents on the dollar) Strength of insolvency framework index (0–16)	32.5 9.0
	GNI per capita (US\$)	7,060
	Population	1,267,689
	Trading across borders (rank) Score for trading across borders (0–100) Time to export	175 32.05
	Documentary compliance (hours) Border compliance (hours)	154 132
	Cost to export Documentary compliance (US\$) Border compliance (US\$)	85 760
	Time to import Documentary compliance (hours) Border compliance (hours)	240 240
	Cost to import Documentary compliance (US\$) Border compliance (US\$)	70 985
~	Enforcing contracts (rank) Score for enforcing contracts (0–100)	101 56.17
	Time (days) Cost (% of claim value) Quality of judicial processes index (0–18)	475 19.5 3.5
	Resolving insolvency (rank) Score for resolving insolvency (0–100)	168 0.00
	Time (years)	no practice
	Cost (% of estate) Recovery rate (cents on the dollar)	no practice 0.0
	Strength of insolvency framework index (0–16)	0.0
	GNI per capita (US\$)	937
	Population	5,918,919
	Trading across borders (rank) Score for trading across borders (0–100) Time to export	189 0.00
	Documentary compliance (hours) Border compliance (hours) Cost to export	no practice no practice
	Documentary compliance (US\$) Border compliance (US\$) Time to import	no practice no practice
	Documentary compliance (hours) Border compliance (hours) Cost to import	no practice no practice
	Documentary compliance (US\$) Border compliance (US\$)	no practice no practice
	Enforcing contracts (rank) Score for enforcing contracts (0–100) Time (days)	103 55.93 490
	Cost (% of claim value) Quality of judicial processes index (0–18)	16.6 3.0
	Resolving insolvency (rank)	168
	Score for resolving insolvency (0–100) Time (years)	0.00 no practice
	Cost (% of estate) Recovery rate (cents on the dollar) Strength of insolvency framework index (0–16)	no practice 0.0 0.0
		0.0

	ESTONIA	46	OE
	Ease of doing business rank (1–190)	16	Ease
	Starting a business (rank) Score for starting a business (0–100)	15 95.25	Get Scor
	Procedures (number) Time (days)	3 3.5	Strei Depi
	Cost (% of income per capita)	1.1	Crec
	Minimum capital (% of income per capita)	14.6	Crec
	Dealing with construction permits (rank) Score for dealing with construction permits (0–100)	14 82.53	Prof Scor
	Procedures (number)	10	Exte
	Time (days) Cost (% of warehouse value)	103 0.2	Exte Ease
	Building quality control index (0–15)	11.0	Ease Exte Exte
	Getting electricity (rank) Score for getting electricity (0–100)	46 83.26	Exte
	Procedures (number)	5	Pay
	Time (days) Cost (% of income per capita)	91 154.2	Scor
	Reliability of supply and transparency of tariffs index (0–8)	8	Payn Time
	Registering property (rank)	6	Tota Post
	Score for registering property (0–100) Procedures (number)	91.02 3	
	Time (days)	17.5	
	Cost (% of property value) Quality of land administration index (0–30)	0.5 27.5	
	ESWATINI		Sub
	Ease of doing business rank (1–190)	117	Ease
	Starting a business (rank) Score for starting a business (0–100)	159 74.55	Get Scor
	Procedures (number)	12	Stre
	Time (days) Cost (% of income per capita)	30 14.8	Dept Crec
	Minimum capital (% of income per capita)	0.2	Crec
	Dealing with construction permits (rank) Score for dealing with construction permits (0–100)	107 66.81	Prof Scor
	Procedures (number)	14	Exte
	Time (days) Cost (% of warehouse value)	116 3.5	Exte Ease
	Building quality control index (0–15)	7.0	Exte
	Getting electricity (rank)	163	Exte
	Score for getting electricity (0–100) Procedures (number)	47.44 6	Pay
	Time (days)	137 689.2	Scor
	Cost (% of income per capita) Reliability of supply and transparency of tariffs index (0–8)	009.2	Payr Time Tota
~	Registering property (rank) Score for registering property (0–100)	107 58.65	Post
	Procedures (number)	9	
	Time (days) Cost (% of property value)	21 7.1	
	Quality of land administration index (0–30)	17.5	
_	ETHIOPIA Ease of doing business rank (1–190)	159	Sub Ease
	Starting a business (rank)	167	Get
	Score for starting a business (0-100)	70.79	Scor
	Procedures (number) Time (days)	11 32	Strei Depi
	Cost (% of income per capita)	52.7	Crec
	Minimum capital (% of income per capita)	0.0	Crec
~	Dealing with construction permits (rank) Score for dealing with construction permits (0–100)	168 52.84	Prof Scor
	Procedures (number)	13	Exte
	Time (days) Cost (% of warehouse value)	134 14.4	Exte Ease
	Building quality control index (0–15)	7.0	Exte
	Getting electricity (rank) Score for getting electricity (0–100)	131 59.71	Exte
	Procedures (number)	4	Payi
	Time (days) Cost (% of income per capita)	95 891.8	Scor Payr
	Reliability of supply and transparency of tariffs index (0–8)	0	Time
	Registering property (rank)	144	Post
	Score for registering property (0–100)	51.33	
	Procedures (number)	7	
	Time (days)	52	

	🗸 Reform making it ea
OECD high income	
Ease of doing business score (0–100)	80.50
Getting credit (rank) Score for getting credit (0–100)	44 70.00
Strength of legal rights index (0–12)	7
Depth of credit information index (0–8) Credit bureau coverage (% of adults)	7 26.9
Credit registry coverage (% of adults)	0.0
Protecting minority investors (rank)	83
Score for protecting minority investors (0-100)) 56.67
Extent of disclosure index (0–10) Extent of director liability index (0–10)	8
Ease of shareholder suits index (0-10)	6
Extent of shareholder rights index (0–10) Extent of ownership and control index (0–10)	8
Extent of corporate transparency index (0–10)	6
Paying taxes (rank)	14
Score for paying taxes (0-100)	89.56
Payments (number per year) Time (hours per year)	8 50
Total tax and contribution rate (% of profit)	48.7
Postfiling index (0–100)	99.38
Sub-Saharan Africa	
Ease of doing business score (0–100)	58.95
Getting credit (rank)	85
Score for getting credit (0–100) Strength of legal rights index (0–12)	55.00 4
Depth of credit information index (0–8)	7
Credit bureau coverage (% of adults) Credit registry coverage (% of adults)	43.0 0.0
Protecting minority investors (rank) Score for protecting minority investors (0–100)	140) 41.67
Extent of disclosure index (0-10)	2
Extent of director liability index (0–10) Ease of shareholder suits index (0–10)	5
Extent of shareholder rights index (0-10)	6
Extent of ownership and control index (0–10) Extent of corporate transparency index (0–10)	3
Paying taxes (rank) Score for paying taxes (0–100)	63 77.09
Payments (number per year)	33
Time (hours per year) Total tax and contribution rate (% of profit)	122 35.7
Postfiling index (0–100)	83.15
Sub-Saharan Africa	
Ease of doing business score (0–100)	49.06
Getting credit (rank)	175
Score for getting credit (0–100) Strength of legal rights index (0–12)	15.00 3
Depth of credit information index (0–8)	0
Credit bureau coverage (% of adults) Credit registry coverage (% of adults)	0.0 0.4
Protecting minority investors (rank) Score for protecting minority investors (0–100)	178) 28.33
Extent of disclosure index (0-10)	3
Extent of director liability index (0–10) Ease of shareholder suits index (0–10)	0
Extent of shareholder rights index (0–10)	5
Extent of ownership and control index (0–10) Extent of corporate transparency index (0–10)	3
Paying taxes (rank) Score for paying taxes (0–100)	130 63.26
Payments (number per year)	29
Time (hours per year) Total tax and contribution rate (% of profit)	300 37.7
Postfiling index (0–100)	51.56

t easi	er to do business X Change making it more difficul	t to do business
)	GNI per capita (US\$) Population	18,190 1,315,480
	Trading across borders (rank)	1,515,480
	Score for trading across borders (0–100)	99.92
	Time to export Documentary compliance (hours)	1
	Border compliance (hours) Cost to export	2
	Documentary compliance (US\$) Border compliance (US\$)	0 0
	<i>Time to import</i> Documentary compliance (hours)	1
	Border compliance (hours) Cost to import	0
	Documentary compliance (US\$) Border compliance (US\$)	0 0
	Enforcing contracts (rank)	13
	Score for enforcing contracts (0–100) Time (days)	74.34
	Cost (% of claim value)	21.9
	Quality of judicial processes index (0–18)	13.5
	Resolving insolvency (rank) Score for resolving insolvency (0–100)	47 62.51
	Time (years) Cost (% of estate)	3.0 9.0
	Recovery rate (cents on the dollar) Strength of insolvency framework index (0–16)	40.7 13.0
	GNI per capita (US\$)	2,960
	Population	1,367,254
	Trading across borders (rank) Score for trading across borders (0–100)	32 92.92
	Time to export	2
	Documentary compliance (hours) Border compliance (hours)	2
	Cost to export Documentary compliance (US\$)	76
	Border compliance (US\$) Time to import	134
	Documentary compliance (hours) Border compliance (hours)	4 3
	Cost to import Documentary compliance (US\$)	76
	Border compliance (US\$)	134
	Enforcing contracts (rank)	172
	Score for enforcing contracts (0–100) Time (days)	36.72 956
	Cost (% of claim value) Quality of judicial processes index (0–18)	56.1 7.5
	Resolving insolvency (rank)	119
	Score for resolving insolvency (0–100) Time (years)	38.72 2.0
	Cost (% of estate) Recovery rate (cents on the dollar)	14.5 37.1
	Strength of insolvency framework index (0-16)	6.0
;	GNI per capita (US\$) Population	740 104,957,438
	Trading across borders (rank)	154
	Score for trading across borders (0–100) Time to export	56.00
1	Documentary compliance (hours) Border compliance (hours)	76 51
	Cost to export Documentary compliance (US\$)	175
	Border compliance (US\$) Time to import	172
	Documentary compliance (hours) Border compliance (hours)	194 72
	Cost to import	
	Documentary compliance (US\$) Border compliance (US\$)	750 120
~	Enforcing contracts (rank)	60
	Score for enforcing contracts (0–100) Time (days)	62.77 530
	Cost (% of claim value) Quality of judicial processes index (0–18)	15.2 7.0
		148
	Resolving insolvency (rank) Score for resolving insolvency (0–100)	30.53
	Time (years) Cost (% of estate)	3.0 14.5
	Recovery rate (cents on the dollar) Strength of insolvency framework index (0–16)	27.7 5.0

✓ Reform making it easier to do business X Change making it more difficult to do business

FIJI		East
Ease of doing business rank (1–190)	101	Ease
Score for starting a business (nank)	161 73.39	Gett
Procedures (number)	11	Stren
Time (days) Cost (% of income per capita)	40 15.9	Depti Credi
Minimum capital (% of income per capita)	0.0	Credi
Dealing with construction permits (rank)	102	Prote
Score for dealing with construction permits (0–100) Procedures (number)	67.72 15	Score Exten
Time (days)	141	Exten
Cost (% of warehouse value) Building quality control index (0–15)	0.5 7.0	Ease Exten
Building quality control index (0–15)	7.0	Exten
Getting electricity (rank) Score for getting electricity (0–100)	93 72.45	Exter
Procedures (number)	4	Payir
Time (days) Cost (% of income per capita)	81 1,307.7	Score Paym
Reliability of supply and transparency of tariffs index (0–8)	4	Time
Registering property (rank)	57	Total Postfi
Score for registering property (0–100)	71.86	
Procedures (number) Time (days)	4 69	
Cost (% of property value)	3.0	
Quality of land administration index (0–30)	19.5	
FINLAND Ease of doing business rank (1–190)	17	OEC Ease
Starting a business (rank)	43	Gett
Score for starting a business (0-100)	92.43	Score
Procedures (number) Time (days)	3 17	Stren Depti
Cost (% of income per capita)	0.8	Credi
Minimum capital (% of income per capita)	6.1	Credi
Dealing with construction permits (rank)	34	Prot
Score for dealing with construction permits (0–100) Procedures (number)	75.79 17	Score Exter
Time (days)	65	Exten
Cost (% of warehouse value) Building quality control index (0–15)	0.9 10.0	Ease Exten
	25	Exter
Getting electricity (rank) Score for getting electricity (0–100)	88.98	Exten
Procedures (number)	5 42	Payir
Time (days) Cost (% of income per capita)	25.9	Score Paym
Reliability of supply and transparency of tariffs index (0–8)	8	Time Total
Registering property (rank)	28	Postfi
Score for registering property (0–100) Procedures (number)	80.73	
Time (days)	47	
Cost (% of property value) Quality of land administration index (0–30)	4.0 26.5	
FRANCE	2015	OEC
Ease of doing business rank (1–190)	32	Ease
Starting a business (rank)	30	Gett
Score for starting a business (0–100) Procedures (number)	93.27 5	Score Stren
Time (days)	3.5	Depth
Cost (% of income per capita) Minimum capital (% of income per capita)	0.7 0.0	Credi Credi
Dealing with construction permits (rank) Score for dealing with construction permits (0–100)	19 79.30	Prote Score
Procedures (number)	9	Exten
Time (days) Cost (% of warehouse value)	183 3.0	Exten Ease
Building quality control index (0–15)	14.0	Exten Exten
Getting electricity (rank)	14	Exten
Score for getting electricity (0–100) Procedures (number)	92.01 4	🖌 Payir
Time (days)	53	Score
Cost (% of income per capita) Reliability of supply and transparency of tariffs index (0–8)	5.8 8	Paym Time
		Total
Registering property (rank) Score for registering property (0–100)	96 63.33	Postfi
Procedures (number)	8	
Time (days) Cost (% of property value)	42 7.3	
Quality of land administration index (0–30)	24.0	

	 Reform 	making it e
	East Asia & Pacific	
	Ease of doing business score (0–100)	61.15
	Getting credit (rank)	161
	Score for getting credit (0–100)	25.00
	Strength of legal rights index (0–12) Depth of credit information index (0–8)	5 0
	Credit bureau coverage (% of adults)	0.0
	Credit registry coverage (% of adults)	0.0
	Production of the investment (mode)	00
	Protecting minority investors (rank) Score for protecting minority investors (0–100)	99 51.67
	Extent of disclosure index (0–10)	2
	Extent of director liability index (0-10)	8
	Ease of shareholder suits index (0–10) Extent of shareholder rights index (0–10)	7 5
	Extent of ownership and control index (0–10)	4
	Extent of corporate transparency index (0–10)	5
	Device a formally	00
	Paying taxes (rank) Score for paying taxes (0–100)	98 71.02
	Payments (number per year)	38
	Time (hours per year)	247
	Total tax and contribution rate (% of profit)	32.2 81.62
	Postfiling index (0–100)	01.02
	OECD high income	
	Ease of doing business score (0–100)	80.35
	Getting credit (rank)	60
	Score for getting credit (0–100)	65.00
	Strength of legal rights index (0–12) Depth of credit information index (0–8)	7 6
	Credit bureau coverage (% of adults)	21.4
	Credit registry coverage (% of adults)	0.0
	Protecting minority invectors (real)	72
	Protecting minority investors (rank) Score for protecting minority investors (0–100)	58.33
	Extent of disclosure index (0–10)	6
	Extent of director liability index (0–10)	4
	Ease of shareholder suits index (0–10) Extent of shareholder rights index (0–10)	8 6
	Extent of shareholder rights index (0–10) Extent of ownership and control index (0–10)	2
	Extent of corporate transparency index (0–10)	9
	Paying taxes (rank) Score for paying taxes (0–100)	11 90.64
	Payments (number per year)	8
	Time (hours per year)	90
	Total tax and contribution rate (% of profit)	37.3
	Postfiling index (0–100)	93.09
_	OECD high income	77 20
	Ease of doing business score (0–100)	77.29
	Getting credit (rank)	99
	Score for getting credit (0–100) Strength of legal rights index (0–12)	50.00 4
	Depth of credit information index (0–8)	6
	Credit bureau coverage (% of adults)	0.0
	Credit registry coverage (% of adults)	47.1
	Protecting minority investors (rank)	38
	Score for protecting minority investors (0–100)	66.67
	Extent of disclosure index (0-10)	8
	Extent of director liability index (0–10) Ease of shareholder suits index (0–10)	3 6
	Extent of shareholder rights index (0–10)	5
	Extent of ownership and control index (0-10)	8
	Extent of corporate transparency index (0–10)	10
,	Paying taxes (rank)	55
	Score for paying taxes (0–100)	79.31
	Payments (number per year)	9
	Time (hours per year)	139
	Total tax and contribution rate (% of profit) Postfiling index (0–100)	60.4 92.40

asier to do business X Change making it more diffic GNI per capita (US\$)	4,970
Population	905,502
Trading across borders (rank) Score for trading across borders (0–100)	79 77.57
<i>Time to export</i> Documentary compliance (hours) Border compliance (hours)	56 56
Cost to export Documentary compliance (US\$) Border compliance (US\$)	76 317
Time to import Documentary compliance (hours)	34 42
Border compliance (hours) <i>Cost to import</i> Documentary compliance (US\$) Parder surveilance (US\$)	58
Border compliance (US\$) Enforcing contracts (rank)	320 97
Score for enforcing contracts (0–100)	57.05 397
Time (days) Cost (% of claim value) Quality of judicial processes index (0–18)	42.6 7.5
Resolving insolvency (rank) Score for resolving insolvency (0–100)	96 43.77
Time (years)	1.8
Cost (% of estate) Recovery rate (cents on the dollar) Strength of insolvency framework index (0–16)	10.0 46.5 6.0
GNI per capita (US\$)	44,580
Population	5,511,303
Trading across borders (rank) Score for trading across borders (0–100) Time to export	34 92.44
Documentary compliance (hours) Border compliance (hours) Cost to export	2 36
Documentary compliance (US\$) Border compliance (US\$)	70 213
Time to import Documentary compliance (hours) Border compliance (hours)	1 2
Cost to import Documentary compliance (US\$) Border compliance (US\$)	0 0
Enforcing contracts (rank) Score for enforcing contracts (0–100)	46 66.40
Time (days) Cost (% of claim value) Quality of judicial processes index (0–18)	485 16.2 8.5
Resolving insolvency (rank) Score for resolving insolvency (0–100)	2 92.81
Time (years) Cost (% of estate)	0.9 3.5
Recovery rate (cents on the dollar)	88.3
Strength of insolvency framework index (0–16)	14.5
GNI per capita (US\$) Population	37,970 67,118,648
Trading across borders (rank) Score for trading across borders (0–100)	1 100.00
<i>Time to export</i> Documentary compliance (hours) Border compliance (hours)	1 0
Cost to export Documentary compliance (US\$) Border compliance (US\$)	0 0
<i>Time to import</i> Documentary compliance (hours) Border compliance (hours)	1 0
Cost to import Documentary compliance (US\$) Border compliance (US\$)	0 0
Enforcing contracts (rank) Score for enforcing contracts (0–100)	12 74.89
Time (days) Cost (% of claim value) Quality of judicial processes index (0–18)	395 17.4 12.0
Resolving insolvency (rank) Score for resolving insolvency (0–100)	28 74.08
Time (years) Cost (% of estate)	1.9 9.0
Recovery rate (cents on the dollar) Strength of insolvency framework index (0–16)	73.8 11.0

GABON Ease of doing business rank (1–190)	169	Sub-Saharan Africa Ease of doing business score (0–100)	45.58	GNI per capita (US\$) Population	6,6 2,025,1
j ()					
Score for starting a business (rank)	124 82.59	Getting credit (rank) Score for getting credit (0–100)	124 40.00	Trading across borders (rank) Score for trading across borders (0–100)	43
Procedures (number)	7	Strength of legal rights index (0–12)	6	Time to export	
Time (days)	31	Depth of credit information index (0–8)	2	Documentary compliance (hours)	
Cost (% of income per capita) Minimum capital (% of income per capita)	6.1 2.5	Credit bureau coverage (% of adults) Credit registry coverage (% of adults)	0.0 29.0	Border compliance (hours) Cost to export	
initial capital (70 of income per capita)	2.5	creatingshy coverage (no or adars)	25.0	Documentary compliance (US\$)	:
Dealing with construction permits (rank)	144	Protecting minority investors (rank)	161	Border compliance (US\$)	1,
Score for dealing with construction permits (0–100) Procedures (number)	59.23 14	Score for protecting minority investors (0–100) Extent of disclosure index (0–10)	38.33 7	Time to import Documentary compliance (hours)	
Time (days)	276	Extent of director liability index (0–10)	1	Border compliance (hours)	
Cost (% of warehouse value)	1.0	Ease of shareholder suits index (0–10)	4	Cost to import	
Building quality control index (0–15)	7.5	Extent of shareholder rights index (0–10) Extent of ownership and control index (0–10)	4	Documentary compliance (US\$) Border compliance (US\$)	1,
Getting electricity (rank)	161	Extent of corporate transparency index (0–10)	4	Border compliance (03\$)	1,
Score for getting electricity (0–100)	49.58			 Enforcing contracts (rank) 	
Procedures (number) Fime (days)	7 148	Paying taxes (rank) Score for paying taxes (0–100)	183 35.92	Score for enforcing contracts (0–100) Time (days)	3.
Cost (% of income per capita)	1,294.9	Payments (number per year)	50	Cost (% of claim value)	1,
Reliability of supply and transparency of tariffs index (0-8)	3	Time (hours per year)	632	Quality of judicial processes index (0-18)	
Posistoring property (rank)	178	Total tax and contribution rate (% of profit)	47.1 42.47	Becolving incolvency (reply)	
Registering property (rank) Score for registering property (0–100)	37.09	Postfiling index (0–100)	42.47	Resolving insolvency (rank) Score for resolving insolvency (0–100)	3
Procedures (number)	6			Time (years)	2
Time (days)	102			Cost (% of estate)	
Cost (% of property value)	11.5 4.5			Recovery rate (cents on the dollar) Strength of insolvency framework index (0–16)	
Quality of land administration index (0–30)	4.5			3 7 7	
GAMBIA, THE Ease of doing business rank (1–190)	149	Sub-Saharan Africa Ease of doing business score (0–100)	51.72	GNI per capita (US\$) Population	2,100,
Starting a business (rank)	169	Getting credit (rank)	134	Trading across borders (rank)	
core for starting a business (0–100)	69.91	Score for getting credit (0-100)	35.00	Score for trading across borders (0–100)	6
Procedures (number)	7	Strength of legal rights index (0–12)	7	Time to export	
īime (days) Cost (% of income per capita)	25 120.9	Depth of credit information index (0–8) Credit bureau coverage (% of adults)	0 0.0	Documentary compliance (hours) Border compliance (hours)	
Ainimum capital (% of income per capita)	0.0	Credit bureau coverage (% of adults) Credit registry coverage (% of adults)	0.0	Cost to export	
				Documentary compliance (US\$)	
Dealing with construction permits (rank)	123	Protecting minority investors (rank)	165	Border compliance (US\$)	
core for dealing with construction permits (0–100) Procedures (number)	64.51 12	Score for protecting minority investors (0–100) Extent of disclosure index (0–10)	36.67 2	Time to import Documentary compliance (hours)	
Fime (days)	144	Extent of director liability index (0–10)	5	Border compliance (hours)	
Cost (% of warehouse value)	2.0	Ease of shareholder suits index (0–10)	5	Cost to import	
Building quality control index (0–15)	4.5	Extent of shareholder rights index (0–10)	4	Documentary compliance (US\$)	
Getting electricity (rank)	160	Extent of ownership and control index (0–10) Extent of corporate transparency index (0–10)	1 5	Border compliance (US\$)	
Score for getting electricity (0–100)	50.12	Extent of colporate datispatchey mack (or to)	5	Enforcing contracts (rank)	
Procedures (number)	5	Paying taxes (rank)	169	Score for enforcing contracts (0–100)	5
Fime (days) Cost (% of income per capita)	78 3,248.9	Score for paying taxes (0–100) Payments (number per year)	49.34 49	Time (days) Cost (% of claim value)	
Reliability of supply and transparency of tariffs index (0–8)	0	Time (hours per year)	326	Quality of judicial processes index (0–18)	
		Total tax and contribution rate (% of profit)	51.3		
Registering property (rank) core for registering property (0–100)	132 53.29	Postfiling index (0–100)	53.46	Resolving insolvency (rank) Score for resolving insolvency (0–100)	3
Procedures (number)	55.29			Time (years)	2
ime (days)	66			Cost (% of estate)	
Cost (% of property value)	7.6			Recovery rate (cents on the dollar)	
Quality of land administration index (0–30)	8.5			Strength of insolvency framework index (0–16)	
GEORGIA	6	Europe & Central Asia	83.28	GNI per capita (US\$)	3, 3.717.
ase of doing business rank (1–190)		Ease of doing business score (0–100)		Population	5,/1/,
starting a business (rank) core for starting a business (0–100)	2 99.34	Getting credit (rank) Score for getting credit (0–100)	12 85.00	Trading across borders (rank) Score for trading across borders (0–100)	9
rocedures (number)	1	Strength of legal rights index (0–12)	9	Time to export	
ime (days)	2	Depth of credit information index (0–8)	8	Documentary compliance (hours)	
ost (% of income per capita) Ainimum capital (% of income per capita)	2.2 0.0	Credit bureau coverage (% of adults) Credit registry coverage (% of adults)	100.0 0.0	Border compliance (hours) Cost to export	
minimum capital (// of income per capita)	0.0	Credit registry coverage (// or addits)	0.0	Documentary compliance (US\$)	
Dealing with construction permits (rank)	27	Protecting minority investors (rank)	2	Border compliance (US\$)	
core for dealing with construction permits (0–100)	77.61	Score for protecting minority investors (0–100)	81.67	Time to import	
rocedures (number) ime (davs)	11 63	Extent of disclosure index (0–10) Extent of director liability index (0–10)	9 6	Documentary compliance (hours) Border compliance (hours)	
ost (% of warehouse value)	0.3	Ease of shareholder suits index (0–10)	9	Cost to import	
uilding quality control index (0–15)	7.0	Extent of shareholder rights index (0–10)	7	Documentary compliance (US\$)	
Getting electricity (rank)	39	Extent of ownership and control index (0–10) Extent of corporate transparency index (0–10)	9 9	Border compliance (US\$)	
core for getting electricity (0–100)	84.38	Extent of corporate transparency littles (0-10)	2	 Enforcing contracts (rank) 	
Procedures (number)	3	 Paying taxes (rank) 	16	Score for enforcing contracts (0–100)	7
ime (days)	71	Score for paying taxes (0–100)	89.03	Time (days)	
Cost (% of income per capita) Reliability of supply and transparency of tariffs index (0–8)	157.4 5	Payments (number per year) Time (hours per year)	5 220	Cost (% of claim value) Quality of judicial processes index (0–18)	
	5	Total tax and contribution rate (% of profit)	9.9	County of Judicial processes index (0 10)	
Registering property (rank)	4	Postfiling index (0–100)	85.89	Resolving insolvency (rank)	
core for registering property (0–100) Procedures (number)	92.86			Score for resolving insolvency (0–100)	5
'rocedures (number) Time (days)	1 1			Time (years) Cost (% of estate)	
Cost (% of property value)	0.0			Recovery rate (cents on the dollar)	

✓ Reform making it easier to do business
✗ Change making it more difficult to do business

GERMANY		OE
Ease of doing business rank (1–190)	24	Eas
Starting a business (rank)	114	Ge
Score for starting a business (0–100) Procedures (number)	83.58 9	Sco Stre
Time (days)	8	Dep
Cost (% of income per capita) Minimum capital (% of income per capita)	6.7 31.0	Cre Cre
Dealing with construction permits (rank)	24	Pro
Score for dealing with construction permits (0–100)	78.16	Sco
Procedures (number) Time (days)	9 126	Ext Ext
Cost (% of warehouse value)	1.2	Eas
Building quality control index (0–15)	9.5	Ext Ext
Getting electricity (rank)	5	Ext
Score for getting electricity (0–100) Procedures (number)	98.79 3	Pa
Time (days) Cost (% of income per capita)	28 38.5	Sco Pay
Reliability of supply and transparency of tariffs index (0–8)	8	Tim
Registering property (rank)	78	Tot Pos
Score for registering property (0–100)	65.70	
Procedures (number) Time (days)	6 52	
Cost (% of property value)	6.7	
Quality of land administration index (0–30)	22.0	
GHANA Ease of doing business rank (1–190)	114	Su Eas
Starting a business (rank)	108	Ge
Score for starting a business (0-100)	84.29	Sco
Procedures (number) Time (days)	8 14	Stro Dej
Cost (% of income per capita)	15.5	Cre
Minimum capital (% of income per capita)	1.4	Cre
Dealing with construction permits (rank)	115	Pro
Score for dealing with construction permits (0–100) Procedures (number)	66.16 16	Sco Ext
Time (days) Cost (% of warehouse value)	170 4.6	Ext Eas
Building quality control index (0–15)	11.0	Ext
Getting electricity (rank)	86	Ext Ext
Score for getting electricity (0-100)	74.02	
Procedures (number) Time (days)	4 78	Pa
Cost (% of income per capita)	906.0	Pay
Reliability of supply and transparency of tariffs index (0–8)	4	Tim Tot
Registering property (rank) Score for registering property (0–100)	123 55.54	Pos
Procedures (number)	6	
Time (days) Cost (% of property value)	47 6.1	
Quality of land administration index (0-30)	8.0	
GREECE	70	0
Ease of doing business rank (1–190)	72	Eas
Starting a business (rank) Score for starting a business (0–100)	44 92.39	Ge
Procedures (number)	4 12.5	Stre
Time (days) Cost (% of income per capita)	12.5	Dej Cre
Minimum capital (% of income per capita)	0.0	Cre
Dealing with construction permits (rank)	39	Pro
Score for dealing with construction permits (0–100) Procedures (number)	75.29 17	Sco Ext
Time (days)	123	Ext
Cost (% of warehouse value) Building quality control index (0–15)	1.9 13.0	Eas Ext
Getting electricity (rank)	79	Ext Ext
Score for getting electricity (0-100)	75.97	EXL
Procedures (number) Time (days)	7 55	Pa
Cost (% of income per capita)	69.9	Pay
Reliability of supply and transparency of tariffs index (0-8)	7	Tim Tot
Registering property (rank)	153	Pos
Score for registering property (0–100) Procedures (number)	47.59 11	
Time (days)	20	
Cost (% of property value) Quality of land administration index (0–30)	4.8 4.5	

x

	 Reform making it 	easie
OECD high income	79.00	
Ease of doing business score (0–100)	78.90	
Getting credit (rank) Score for getting credit (0–100)	44	
Strength of legal rights index (0–12)	70.00 6	
Depth of credit information index (0–8)	8	
Credit bureau coverage (% of adults) Credit registry coverage (% of adults)	100.0 2.0	
creat registry coverage (70 of addits)	2.0	
Protecting minority investors (rank)	72	
Score for protecting minority investors (0–100) Extent of disclosure index (0–10)	58.33	
Extent of director liability index (0-10)	5	
Ease of shareholder suits index (0–10) Extent of shareholder rights index (0–10)	5 7	
Extent of ownership and control index (0–10)	6	
Extent of corporate transparency index (0-10)	7	
Paying taxes (rank)	43	
Score for paying taxes (0-100)	82.11	
Payments (number per year)	9 218	
Time (hours per year) Total tax and contribution rate (% of profit)	49.0	
Postfiling index (0–100)	97.67	
Sub-Saharan Africa	59.22	
Ease of doing business score (0–100)		
Getting credit (rank) Score for getting credit (0–100)	73 60.00	~
Strength of legal rights index (0–12)	60.00	
Depth of credit information index (0-8)	6	
Credit bureau coverage (% of adults) Credit registry coverage (% of adults)	22.4	
creatingship coverage (no or addits)	0.0	
Protecting minority investors (rank)	99	
Score for protecting minority investors (0–100) Extent of disclosure index (0–10)	51.67	
Extent of director liability index (0-10)	5	
Ease of shareholder suits index (0–10)	7	
Extent of shareholder rights index (0–10) Extent of ownership and control index (0–10)	3	
Extent of corporate transparency index (0-10)	3	
Paying taxes (rank)	115	
Score for paying taxes (0–100)	66.77	
Payments (number per year) Time (hours per year)	31 224	
Total tax and contribution rate (% of profit)	32.4	
Postfiling index (0–100)	49.54	
OECD high income		
Ease of doing business score (0–100)	68.08	
Getting credit (rank)	99	
Score for getting credit (0–100)	50.00	
Strength of legal rights index (0–12)	3	
Depth of credit information index (0–8) Credit bureau coverage (% of adults)	7 72.5	
Credit registry coverage (% of adults)	0.0	
Protecting minority investors (rank)	51	
Score for protecting minority investors (0–100)		
Extent of disclosure index (0–10)	7	
Extent of director liability index (0–10) Ease of shareholder suits index (0–10)	4	
Extent of shareholder rights index (0–10)	7	
Extent of ownership and control index (0–10) Extent of corporate transparency index (0–10)	7	
extent of corporate transparency index (0-10)	0	
Paying taxes (rank)	65	
Score for paying taxes (0–100) Payments (number per year)	76.89	
Time (hours per year)	193	
Total tax and contribution rate (% of profit) Postfiling index (0–100)	51.9 75.70	
i ostining index (0=100)	75.70	

Control82,695,000Trading across borders (rank)40Score for trading across borders (0-100)91.77Time to export36Documentary compliance (hours)36Border compliance (hours)345Time to import0Documentary compliance (hours)0Cost to export0Documentary compliance (hours)0Cost to export0Documentary compliance (hours)0Documentary compliance (hours)0Documentary compliance (hours)0Documentary compliance (hours)0Documentary compliance (hours)0Documentary compliance (hours)0Score for enforcing contracts (rank)20Score for enforcing contracts (rank)44Score for ensolving insolvency (0-100)90.12Time (qays)1.2Cost (% of estate)8.0Resolving insolvency (rank)4Score for trasolving insolvency (0-100)90.12Toding across borders (rank)15.5Score for trasolving insolvency (ank)16Score for trading across borders (nank)15.5Score for trading across borders (nank)155Score for trading across borders (nank)155Score for trading across borders (nank)155Score for trading across borders (nank)16Score for trading ac	easie	er to do business X Change making it more difficu GNI per capita (US\$)	It to do business 43,490
Score for trading across borders (0–100)91.77Time to export1Border compliance (hours)36Cost to export345Border compliance (USS)345Time to import0Documentary compliance (hours)0Border compliance (hours)0Border compliance (hours)0Documentary compliance (hours)0Border compliance (USS)0Border compliance (USS)0Border compliance (USS)0Border compliance (USS)0Border compliance (USS)0Documentary compliance (USS)0Border compliance (USS)0Sore for resolving insolvency (ank)4Score for resolving insolvency (ank)4Score for resolving insolvency (ank)1.2Cost (% of estate)80.4Resolvery rate (cents on the dollar)80.4Strength of insolvency framework index (0–16)15.0Score for trading across borders (nulls)15Score for trading across borders (nulls)168Cost to export0Documentary compliance (hours)36Border compliance (hours) </th <th></th> <th></th> <th></th>			
Documentary compliance (hours) 1 Border compliance (USS) 36 Cost to export 345 Time to import 0 Documentary compliance (hours) 1 Border compliance (Nous) 0 Cost to import 0 Documentary compliance (USS) 0 Border compliance (USS) 0 Border compliance (USS) 0 Documentary compliance (USS) 0 Documentary compliance (USS) 0 Documentary compliance (USS) 0 Border compliance (USS) 0 Score for resolving insolvency (ank) 4 Quilty of judical processes index (0–18) 10.5 Resolving insolvency framework index (0–16) 15.0 GKI per capita (USS) 14.30 Population 28,833,629 V Trading across borders (rank) 156 Score for trading across borders (rank) 155 Border compliance (hours) 89 Border compliance (hours) 89 Border compliance (hours) 160 Score for enforcing contracts (rank) 155 Border		Score for trading across borders (0-100)	
Documentary compliance (US\$) 345 Border compliance (hours) 1 Border compliance (hours) 1 Border compliance (hours) 0 Documentary compliance (US\$) 0 Border compliance (US\$) 0 Border compliance (US\$) 0 Border compliance (US\$) 0 Border compliance (US\$) 0 Score for enforcing contracts (0–100) 70.39 Time (days) 414 Quality of judicial processes index (0–18) 10.5 Resolving insolvency (rank) 4 Score for trasolving insolvency (0–100) 90.12 Time (vars) 1.2 Cat (% of estate) 8.0 Recovery rate (cents on the dollar) 80.0 Recovery rate (cents on the dollar) 80.4 Score for trading across borders (0–100) 54.84 Time to export 50 Documentary compliance (hours) 89 Border compliance (US\$) 474 Border compliance (US\$) 474 Border compliance (hours) 36 Border compliance (hours) 36 Border compliance (h		Documentary compliance (hours) Border compliance (hours)	
Documentary compliance (hours)1Border compliance (burs)0Cost to import0Documentary compliance (USS)0Border compliance (USS)0Enforcing contracts (rank)26Score for enforcing contracts (0–100)70.33Time (days)499Cost (% of dain value)14.4Quality of judicial processes index (0–18)10.5Resolving insolvency (rank)4Score for resolving insolvency (0–100)90.12Time (years)1.2Cost (% of estate)8.0Recovery rate (cents on the dollar)80.4Strength of insolvency framework index (0–16)15.0Sore for trading across borders (0–100)54.84Time to export0Documentary compliance (hours)89Border compliance (hours)89Border compliance (hours)80Cost to export0Documentary compliance (USS)155Border compliance (hours)80Cost to export0Documentary compliance (USS)474Border compliance (hours)80Cost to import22.0Documentary compliance (USS)474Border compliance (uSS)116Score for enforcing contracts (rank)116Score for enforcing contracts (rank)116Score for enforcing contracts (rank)116Score for ensolving insolvency (0–100)24.94Time (days)1.9Cost (% of dain value)23.0Quality of judici		Documentary compliance (US\$) Border compliance (US\$)	
Cost to import0Documentary compliance (USS)0Border compliance (USS)0Enforcing contracts (rank)26Score for enforcing contracts (0–100)70.39Time (days)499Cost (% of dain value)14.4Quality of judicial processes index (0–18)10.5Resolving insolvency (rank)4Score for resolving insolvency (0–100)90.12Time (vears)1.2Cost (% of estate)8.0Recovery rate (cents on the dollar)80.4Strength of insolvency framework index (0–16)15.0GNI per capita (USS)1.490Population28,833,629✓Trading across borders (rank)156Score for trading across borders (o–100)54.84Time to export0Documentary compliance (hours)89Border compliance (hours)108Cost to export0Documentary compliance (USS)155Border compliance (USS)1420Documentary compliance (USS)553Enforcing contracts (rank)116Score for enforcing contracts (c–100)54.00Time (days)71.00Cost (% of estate)22.0Recovery rate (cents on the dollar)23.0Quality of judicial processes index (0–18)6.5Resolving insolvency (rank)160Score for trading across borders (rank)31Score for trading across borders (rank)31Score for trading across borders (rank)31Score for		Documentary compliance (hours)	
Enforcing contracts (rank)26Score for enforcing contracts (0-100)70.39Time (days)499Cost (% of claim value)14.4Quality of judicial processes index (0-18)10.2Ume (years)1.2Cost (% of estate)80.4Strength of insolvency (rank)4Score for resolving insolvency (ank)14.90Population28,833,629VTrading across borders (rank)15.0GNI per capita (USS)1.490Population28,833,629VTrading across borders (rank)155Score for trading across borders (0-100)54,84Time to export89Documentary compliance (hours)89Border compliance (hours)108Cost to export108Documentary compliance (USS)155Border compliance (hours)36Border compliance (hours)36Border compliance (hours)36Border compliance (hours)36Score for resolving insolvency (ank)116Score for resolving insolvency (ank)116Score for resolving insolvency (ank)10.6Score for resolving insolvency (ank)10Cost (% of daim value)22.0Resolving insolvency (rank)10Cost (% of daim value)22.0Resolving insolvency framework index (0-16)31Score for trading across borders (ank)31Score for trading across borders (ank)31Score for trading across borders (0-100)93.72		Cost to import Documentary compliance (US\$)	
Time (days)499Cost (% of claim value)14.4Quality of judicial processes index (0-18)10.5Resolving insolvency (rank)4Score for resolving insolvency (0-100)90.12Time (years)1.2Cost (% of estate)8.0Recovery rate (cents on the dollar)80.4Strength of insolvency framework index (0-16)15.0GNI per capita (USS)1.490Population28,833,629✓Trading across borders (rank)156Score for trading across borders (0-100)54.84Time to export28Documentary compliance (hours)89Border compliance (hours)108Cost to export108Documentary compliance (hours)36Border compliance (USS)490Time to import100Documentary compliance (USS)474Border compliance (hours)80Cost to import80Documentary compliance (USS)474Border compliance (USS)553Enforcing contracts (rank)116Score for enforcing contracts (c-100)54.00Time (days)110Cost (% of dain value)22.0Recovery rate (cents on the dollar)23.1Store for trading across borders (rank)31Score for resolving insolvency (n-100)24.94Time (vears)1Cost (% of estate)2.0Recovery rate (cents on the dollar)3.1Store for trading across borders (rank)31<			26
Cost (% of claim value)14.4Quality of judicial processes index (0–18)10.5Resolving insolvency (rank)4Score for resolving insolvency (0–100)90.12Time (years)8.0Recovery rate (cents on the dollar)80.4Strength of insolvency framework index (0–16)15.0GNI per capita (USS)1.490Population28,833,629*Trading across borders (rank)156Score for trading across borders (0–100)54.84Time to export108Documentary compliance (hours)89Border compliance (hours)108Cost to export108Documentary compliance (USS)155Border compliance (USS)155Border compliance (USS)36Border compliance (hours)36Border compliance (hours)36Border compliance (hours)36Border compliance (hours)36Border compliance (hours)36Border compliance (USS)710Cost (% of daim value)23.0Quality of judicial processes index (0–18)6.5Resolving insolvency (rank)160Score for resolving insolvency (rank)160Score for trading across borders (rank)31Score for		Score for enforcing contracts (0–100)	
Score for resolving insolvency (0–100)90.12Time (years)1.2Cost (% of estate)8.0Recovery rate (cents on the dollar)80.4Strength of insolvency framework index (0–16)15.0GN1 per capita (USS)1.490Population28,833,629✓Trading across borders (rank)156Score for trading across borders (0–100)54.84Time to export0Documentary compliance (hours)89Border compliance (hours)108Cost to export0Documentary compliance (USS)155Border compliance (hours)36Border compliance (hours)36Border compliance (hours)36Cost to import0Documentary compliance (USS)474Border compliance (USS)710Cost (% of claim value)23.0Quality of judicial processes index (0–18)6.5Resolving insolvency (rank)160Score for resolving insolvency (o–100)24.94Time (years)1.9Cost (% of estate)22.0Recovery rate (cents on the dollar)23.1Strength of insolvency framk10,760,421Trading across borders (nank)31Score for trading across borders (0–100)93.72Time to export0Documentary compliance (hours)1Border compliance (hours)1Border compliance (hours)1Border compliance (hours)1Border compliance (hours)1 <td< td=""><td></td><td>Cost (% of claim value)</td><td>14.4</td></td<>		Cost (% of claim value)	14.4
Time (years)1.2Cost (% of estate)8.0Recovery rate (cents on the dollar)80.0Strength of insolvency framework index (0–16)15.0GNI per capita (USS)1.490Population28,833,629✓Trading across borders (rank)156Score for trading across borders (0–100)54,84Time to export0Documentary compliance (hours)89Border compliance (hours)108Cost to export0Documentary compliance (USS)155Border compliance (hours)36Border compliance (hours)36Border compliance (hours)80Cost to import0Documentary compliance (hours)36Border compliance (hours)36Border compliance (hours)36Border compliance (hours)36Border compliance (USS)474Border compliance (USS)474Border compliance (USS)553Enforcing contracts (rank)116Score for enforcing contracts (0–100)54,90Time (days)710Time (days)10Cost (% of estate)2.0Recovery rate (cents on the dollar)2.3.1Strength of insolvency framework index (0–16)4.0GNI per capita (USS)30Border compliance (hours)1Border compliance (hours)1Border compliance (hours)1Border compliance (hours)1Border compliance (hours)1			
Recovery rate (cents on the dollar) 80.4 Strength of insolvency framework index (0–16) 15.0 GNI per capita (USS) 1.490 Population 28,833,629 ✓ Trading across borders (rank) 156 Score for trading across borders (0–100) 54.84 Time to export 0 Documentary compliance (hours) 89 Border compliance (nours) 108 Cast to export 0 Documentary compliance (hours) 36 Border compliance (hours) 36 Border compliance (hours) 36 Border compliance (bours) 36 Score for enforcing contracts (rank) 116 Score for enforcing contracts ((rank) 116 Score for enforcing contracts (0–100) 54.00 Time (ays) 710 Cost (% of claim value) 23.0 Quality of judicial processes index (0–18) 6.5 Resolving insolvency (rank) 160 Score for resolving insolvency (rank) 160 Score for trading across borders (rank) 31 Score for trading across borders (rank) 31 Sc			
Strength of insolvency framework index (0–16)15.0GNI per capita (USS)1.490Population28,833,629✓Trading across borders (rank)156Score for trading across borders (0–100)54,84Time te export00Documentary compliance (hours)89Border compliance (nours)108Cost to export00Documentary compliance (USS)155Border compliance (USS)490Time to import00Documentary compliance (hours)36Border compliance (hours)36Border compliance (hours)36Border compliance (hours)36Border compliance (hours)36Border compliance (hours)36Documentary compliance (louss)474Border compliance (USS)474Border compliance (USS)474Border compliance (USS)553Enforcing contracts (rank)116Score for enforcing contracts (0–100)54,00Cost (% of claim value)23.0Quality of judicial processes index (0–18)160Score for resolving insolvency (rank)160Score for trading across borders (rank)31Score for trading across borders (rank)30Border compliance (hours)1Border compliance (hours)1Border compliance (hours)1 <tr< td=""><td></td><td></td><td></td></tr<>			
Population28,833,629✓Trading across borders (rank)156Score for trading across borders (0–100)54.84Time to export0Documentary compliance (hours)108Cost to export108Documentary compliance (US\$)155Border compliance (US\$)490Time to import36Documentary compliance (hours)80Cost to import36Documentary compliance (hours)80Cost to import0Documentary compliance (US\$)553Enforcing contracts (rank)116Score for enforcing contracts (0–100)54.00Time (days)710Cost (% of claim value)23.0Quality of judicial processes index (0–18)6.55Resolving insolvency (rank)160Score for resolving insolvency (0–100)24.94Time (years)1.9Cost (% of estate)22.0Recovery rate (cents on the dollar)23.1Storen for trading across borders (0–100)93.72Time to export0Documentary compliance (hours)1Border compliance (hours)1			
 ✓ Trading across borders (rank) Score for trading across borders (0-100) 54.84 <i>Time to export</i> Documentary compliance (hours) Border compliance (hours) Cost to export Documentary compliance (US\$) 155 Border compliance (US\$) 155 Border compliance (US\$) Cost to import Documentary compliance (US\$) Time to import Documentary compliance (hours) Border compliance (hours) Cost to export Documentary compliance (US\$) Cost to import Documentary compliance (US\$) Time (days) Cost (for enforcing contracts (ank) Cost of ene forcing contracts (0-100) Score for enforcing insolvency (rank) Cost (% of claim value) Quality of judicial processes index (0-18) Cost (% of estate) Cost (% of estate) Cost (% of estate) Cost (% of estate) Cost (across borders (rank) Store for trading across borders (0-100) Score for trading across borders (0-100) 	_		
Score for trading across borders (0–100)54.84Time to export9Documentary compliance (hours)108Cost to export108Documentary compliance (USS)155Border compliance (USS)155Border compliance (USS)490Time to import90Documentary compliance (hours)80Cost to import90Documentary compliance (hours)80Cost to import90Documentary compliance (USS)553Enforcing contracts (rank)116Score for enforcing contracts (0–100)54.00Time (days)710Cost (% of claim value)23.0Quality of judicial processes index (0–18)6.5Resolving insolvency (rank)160Score for resolving insolvency (nank)10,760,421Trading across borders (rank)31Score for trading across borders (0–100)93.72Time to export24Documentary compliance (hours)1Border compliance (hours)1	~		
Border compliance (hours)108Cost to export100Documentary compliance (US\$)155Border compliance (hours)36Border compliance (hours)36Documentary compliance (hours)36Cost to import10Documentary compliance (hours)36Border compliance (hours)36Cost to import10Documentary compliance (US\$)474Border compliance (US\$)553Enforcing contracts (rank)116Score for enforcing contracts (0–100)54.00Time (days)710Cost (% of claim value)23.0Quality of judicial processes index (0–18)6.5Resolving insolvency (rank)160Score for resolving insolvency (0–100)24.94Time (years)1.9Cost (% of estate)22.0Recovery rate (cents on the dollar)23.1Recovery rate (cents on the dollar)23.1Strength of insolvency framework index (0–16)4.0GNI per capita (US\$)18.090Population10,760,421Trading across borders (rank)31Score for trading across borders (0–100)93.72Time to export24Documentary compliance (hours)1Border compliance (hours)1Border compliance (hours)1Border compliance (hours)1Border compliance (hours)1Documentary compliance (hours)1Documentary compliance (hours)1Documentary complian		Score for trading across borders (0–100) Time to export	54.84
Border compliance (US\$)490Time to import36Documentary compliance (hours)36Border compliance (hours)80Cost to import553Documentary compliance (US\$)474Border compliance (US\$)553Enforcing contracts (rank)116Score for enforcing contracts (0–100)54.00Time (days)710Cost (% of claim value)23.0Quality of judicial processes index (0–18)6.5Resolving insolvency (rank)160Score for resolving insolvency (0–100)24.94Time (years)1.9Cost (% of estate)22.0Recovery rate (cents on the dollar)23.1Strength of insolvency framework index (0–16)4.0GNI per capita (US\$)18.090Population10,760,421Trading across borders (rank)31Score for trading across borders (0–100)93.72Time to export24Documentary compliance (hours)1Border compliance (hours)1Border compliance (hours)1Border compliance (bours)1Documentary compliance (hours)1Documentary compliance (hours)1Documentary compliance (US\$)0Border compliance (hours)1Documentary compliance (hours)1Border compliance (hours)1Documentary compliance (hours)1Border compliance (hours)1Cost to import0Documentary compliance (hours)<		Border compliance (hours) Cost to export	108
Border compliance (hours) 80 Cost to import Documentary compliance (US\$) 474 Border compliance (US\$) 553 Enforcing contracts (rank) 116 Score for enforcing contracts (0–100) 54.00 Time (days) 710 Cost (% of claim value) 23.0 Quality of judicial processes index (0–18) 6.5 Resolving insolvency (rank) 160 Score for resolving insolvency (0–100) 24.94 Time (years) 1.9 Cost (% of estate) 22.0 Recovery rate (cents on the dollar) 23.1 Strength of insolvency framework index (0–16) 4.0 GNI per capita (US\$) 18,090 Population 10,760,421 Trading across borders (rank) 31 Score for trading across borders (0–100) 93.72 Time to export 24 Documentary compliance (hours) 1 Border compliance (hours) 1 Border compliance (bours) 1 Border compliance (hours) 1 Border compliance (hours) 1 Border compliance (hours) 1		Border compliance (US\$)	
Documentary compliance (US\$)474Border compliance (US\$)553Enforcing contracts (rank)116Score for enforcing contracts (0-100)54,00Time (days)710Cost (% of claim value)23.0Quality of judicial processes index (0-18)6.5Resolving insolvency (rank)160Score for resolving insolvency (0-100)24.94Time (vears)1.9Cost (% of estate)22.0Recovery rate (cents on the dollar)23.1Strength of insolvency framework index (0-16)4.0GNI per capita (USS)18,090Population10,760,421Trading across borders (rank)31Score for trading across borders (0-100)93.72Time to export24Documentary compliance (hours)1Border compliance (hours)1Border compliance (hours)1Documentary compliance (hours)1Border compliance (hours)1Documentary compliance (hours)1Cost to import0Documentary compliance (hours)1Documentary compliance (hours)1		Border compliance (hours)	
Score for enforcing contracts (0–100)54.00Time (days)710Cost (% of claim value)23.0Quality of judicial processes index (0–18)6.5Resolving insolvency (rank)160Score for resolving insolvency (0–100)24.94Time (years)1.9Cost (% of estate)22.0Recovery rate (cents on the dollar)23.1Strength of insolvency framework index (0–16)4.0GNI per capita (USS)18,090Population10,760,421Trading across borders (rank)31Score for trading across borders (o–100)93.72Time to export24Documentary compliance (hours)1Border compliance (hours)24Cost to import24Documentary compliance (hours)1Border compliance (bours)1Border compliance (bours)1Dorder compliance (bours)1Documentary compliance (hours)1Dorder compliance (bours)1Dorder compliance (bours)1Dorder compliance (bours)1Dorder compliance (bours)1Dorder compliance (bours)1Documentary compliance (bours)1Documentary compliance (bours)1Documentary compliance (bours)0Border compliance (bours)0Documentary compliance (bours)1Documentary compliance (bours)1Documentary compliance (bours)0Score for enforcing contracts (0–100)50.19<		Documentary compliance (US\$)	
Cost (% of claim value)23.0Quality of judicial processes index (0–18)6.5Resolving insolvency (rank)160Score for resolving insolvency (0–100)24.94Time (years)1.9Cost (% of estate)22.0Recovery rate (cents on the dollar)23.1Strength of insolvency framework index (0–16)4.0GNI per capita (USS)18,090Population10,760,421Trading across borders (rank)31Score for trading across borders (0–100)93.72Time to export24Documentary compliance (hours)1Border compliance (hours)1Border compliance (hours)300Time to import300Documentary compliance (hours)1Border compliance (hours)1Border compliance (hours)1Documentary compliance (hours)1Border compliance (hours) <td></td> <td>Score for enforcing contracts (0–100)</td> <td>54.00</td>		Score for enforcing contracts (0–100)	54.00
Score for resolving insolvency (0–100) 24.94 Time (years) 1.9 Cost (% of estate) 22.0 Recovery rate (cents on the dollar) 23.1 Strength of insolvency framework index (0–16) 4.0 GNI per capita (USS) 18,090 Population 10,760,421 Trading across borders (rank) 31 Score for trading across borders (0–100) 93.72 Time to export 0 Documentary compliance (hours) 1 Border compliance (hours) 24 Cost to export 300 Documentary compliance (US\$) 30 Border compliance (US\$) 30 Border compliance (hours) 1 Documentary compliance (hours) 1 Documentary compliance (hours) 1 Dorder compliance (hours) 1 Dorder compliance (hours) 1 Dorder compliance (hours) 1 Dorder compliance (hours) 1 Documentary compliance (US\$) 0 Border compliance (US\$) 0 Border compliance (US\$) 0 Border of enforcing contracts (0–100)		Cost (% of claim value)	23.0
Cost (% of estate)22.0Recovery rate (cents on the dollar)23.1Strength of insolvency framework index (0–16)4.0GNI per capita (USS)18,090Population10,760,421Trading across borders (rank)31Score for trading across borders (0–100)93.72Time to export0Documentary compliance (hours)1Border compliance (hours)24Cost to export300Documentary compliance (luss)300Time to import300Documentary compliance (hours)1Border compliance (hours)1Border compliance (hours)1Documentary compliance (luss)300Time to import0Documentary compliance (hours)1Border compliance (hours)1Border compliance (hours)1Documentary compliance (luss)0Border compliance (luss)0Border compliance (USS)0Border compliance (USS)0Border compliance (USS)0Border compliance (USS)1,580Cost (% of daim value)14.4Quality of judicial processes index (0–18)12.0Resolving insolvency (rank)62Score for resolving insolvency (o–100)55.38Time (years)3.5Cost (% of estate)9.0Recovery rate (cents on the dollar)33.2		Score for resolving insolvency (0–100)	24.94
Strength of insolvency framework index (0–16) 4.0 GNI per capita (US\$) 18,090 Population 10,760,421 Trading across borders (rank) 31 Score for trading across borders (0–100) 93,72 Time to export 0 Documentary compliance (hours) 1 Border compliance (hours) 24 Cost to export 300 Documentary compliance (US\$) 300 Time to export 3000 Documentary compliance (hours) 1 Border compliance (hours) 1 Dorder compliance (hours) 1 Border compliance (hours) 1 Documentary compliance (hours) 1 Dorder compliance (hours) 1 Dorder compliance (hours) 1 Dorder compliance (hours) 0 Border compliance (US\$) 0 Border compliance (US\$) 0 Border compliance (US\$) 0 Border compliance (US\$) 0 Border conduct (rank) 132 Score for enforcing contracts (0–100) 50,19 Time (days) 1,580			
GNI per capita (USS) 18,090 Population 10,760,421 Trading across borders (rank) 31 Score for trading across borders (0–100) 93.72 Time to export 0 Documentary compliance (hours) 1 Border compliance (hours) 24 Cost to export 0 Documentary compliance (US\$) 300 Time to import 0 Documentary compliance (hours) 1 Border compliance (hours) 1 Documentary compliance (hours) 1 Documentary compliance (lUS\$) 0 Border compliance (US\$) 0 Cost (% of claim va			
Trading across borders (rank) 31 Score for trading across borders (0–100) 93.72 Time to export 93.72 Documentary compliance (hours) 1 Border compliance (hours) 24 Cost to export 24 Documentary compliance (US\$) 300 Border compliance (US\$) 300 Border compliance (hours) 1 Documentary compliance (hours) 1 Documentary compliance (hours) 1 Documentary compliance (hours) 1 Cost to import 0 Documentary compliance (hours) 0 Border compliance (hours) 0 Border compliance (US\$) 0 Border compliance (US\$) 0 Border compliance (US\$) 0 Enforcing contracts (rank) 132 Score for enforcing contracts (0–100) 50.19 Time (days) 1,580 Cost (% of claim value) 14.4 Quality of judicial processes index (0–18) 12.0 Resolving insolvency (rank) 62 Score for resolving insolvency (0–100) 55.39 Time (years)			
Score for trading across borders (0–100) 93.72 Time to export 7 Documentary compliance (hours) 1 Border compliance (hours) 24 Cost to export 24 Documentary compliance (lours) 24 Documentary compliance (US\$) 300 Time to import 000 Documentary compliance (hours) 1 Border compliance (hours) 1 Documentary compliance (hours) 1 Documentary compliance (hours) 1 Documentary compliance (hours) 0 Border compliance (hours) 0 Border compliance (US\$) 0 Border compliance (US\$) 0 Border compliance (US\$) 0 Border compliance (US\$) 0 Score for enforcing contracts (0–100) 50.19 Time (days) 1,580 Cost (% of daim value) 14.4 Quality of judicial processes index (0–18) 12.0 Resolving insolvency (rank) 62 Score for resolving insolvency (0–100) 55.39 Time (years) <th></th> <th></th> <th></th>			
Border compliance (hours) 24 Cost to export Documentary compliance (US\$) 30 Border compliance (US\$) 300 Time to import Documentary compliance (hours) 1 Border compliance (hours) 1 Doct to import Documentary compliance (hours) 1 Doct to import Documentary compliance (US\$) 0 Border compliance (US\$) 0 Border compliance (US\$) Documentary compliance (US\$) 0 Enforcing contracts (rank) 132 Score for enforcing contracts (0–100) 50.19 Time (days) 1,580 Cost (% of claim value) 14.4 Quality of judicial processes index (0–18) 12.0 Resolving insolvency (rank) 62 Score for resolving insolvency (0–100) 55.39 Time (years) 3.5 Cost (% of estate) 9.0 Recovery rate (cents on the dollar) 33.2		Score for trading across borders (0–100) Time to export	
Border compliance (US\$) 300 Time to import 1 Documentary compliance (hours) 1 Border compliance (hours) 1 Cost to import 1 Documentary compliance (US\$) 0 Border compliance (US\$) 0 Border compliance (US\$) 0 Border compliance (US\$) 0 Enforcing contracts (rank) 132 Score for enforcing contracts (0–100) 50.19 Time (days) 1,580 Cost (% of claim value) 14.4 Quality of judicial processes index (0–18) 12.0 Resolving insolvency (rank) 62 Score for resolving insolvency (0–100) 55.39 Time (years) 3.5 Cost (% of estate) 9.0 Recovery rate (cents on the dollar) 33.2		Border compliance (hours)	
Documentary compliance (hours) 1 Border compliance (hours) 1 Cost to import 1 Documentary compliance (US\$) 0 Border compliance (US\$) 0 Enforcing contracts (rank) 132 Score for enforcing contracts (0–100) 50.19 Time (days) 1,580 Cost (% of claim value) 14.4 Quality of judicial processes index (0–18) 12.0 Resolving insolvency (rank) 62 Score for resolving insolvency (0–100) 55.39 Time (years) 3.5 Cost (% of estate) 9.0 Recovery rate (cents on the dollar) 33.2		Border compliance (US\$)	
Documentary compliance (US\$) 0 Border compliance (US\$) 0 Enforcing contracts (rank) 132 Score for enforcing contracts (0–100) 50.19 Time (days) 1,580 Cost (% of claim value) 14.4 Quality of judicial processes index (0–18) 12.0 Resolving insolvency (rank) 62 Score for resolving insolvency (0–100) 55.39 Time (years) 3.5 Cost (% of estate) 9.0 Recovery rate (cents on the dollar) 33.2		Documentary compliance (hours) Border compliance (hours)	
Score for enforcing contracts (0–100) 50,19 Time (days) 1,580 Cost (% of claim value) 14.4 Quality of judicial processes index (0–18) 12.0 Resolving insolvency (rank) 62 Score for resolving insolvency (0–100) 55.39 Time (years) 3.5 Cost (% of estate) 9.0 Recovery rate (cents on the dollar) 33.2		Documentary compliance (US\$)	
Time (days) 1,580 Cost (% of claim value) 14.4 Quality of judicial processes index (0–18) 12.0 Resolving insolvency (rank) 62 Score for resolving insolvency (0–100) 55.39 Time (years) 3.5 Cost (% of estate) 9.0 Recovery rate (cents on the dollar) 33.2			
Quality of judicial processes index (0–18) 12.0 Resolving insolvency (rank) 62 Score for resolving insolvency (0–100) 55.39 Time (years) 3.5 Cost (% of estate) 9.0 Recovery rate (cents on the dollar) 33.2		Time (days)	1,580
Score for resolving insolvency (0–100) 55.39 Time (years) 3.5 Cost (% of estate) 9.0 Recovery rate (cents on the dollar) 33.2		Quality of judicial processes index (0–18)	12.0
Cost (% of estate)9.0Recovery rate (cents on the dollar)33.2		Score for resolving insolvency (0-100)	55.39
		Cost (% of estate)	9.0

GRENADA		Latin America & Caribbean	50	GNI per capita (US\$)	9,650
Ease of doing business rank (1–190)	147	Ease of doing business score (0–100)	52.71	Population	107,825
Starting a business (rank)		 Getting credit (rank) 	144	Trading across borders (rank)	135
Score for starting a business (0–100) Procedures (number)	87.26 6	Score for getting credit (0–100) Strength of legal rights index (0–12)	30.00 6	Score for trading across borders (0–100) Time to export	61.52
Time (days)	15	Depth of credit information index (0–12)	0	Documentary compliance (hours)	13
Cost (% of income per capita)	14.0	Credit bureau coverage (% of adults)	0.0	Border compliance (hours)	101
Minimum capital (% of income per capita)	0.0	Credit registry coverage (% of adults)	0.0	Cost to export	10
Dealing with construction permits (rank)	130	Protecting minority investors (rank)	132	Documentary compliance (US\$) Border compliance (US\$)	40 1,034
Score for dealing with construction permits (0–100)	62.53	Score for protecting minority investors (0–100)	43.33	Time to import	1,054
Procedures (number)	15	Extent of disclosure index (0–10)	4	Documentary compliance (hours)	24
Time (days) Cost (% of warehouse value)	146 1.7	Extent of director liability index (0–10) Ease of shareholder suits index (0–10)	8 8	Border compliance (hours) Cost to import	37
Building quality control index (0–15)	5.0	Extent of shareholder rights index (0–10)	3	Documentary compliance (US\$)	50
		Extent of ownership and control index (0-10)	2	Border compliance (US\$)	1,256
Getting electricity (rank) Score for getting electricity (0–100)	89 73.34	Extent of corporate transparency index (0–10)	1	Enforcing contracts (rank)	80
Procedures (number)	5	Paying taxes (rank)	142	Score for enforcing contracts (0–100)	59.33
Time (days)	38	Score for paying taxes (0-100)	59.62	Time (days)	688
Cost (% of income per capita)	169.4	Payments (number per year)	42 140	Cost (% of claim value)	32.6
Reliability of supply and transparency of tariffs index (0-8)	3	Time (hours per year) Total tax and contribution rate (% of profit)	47.8	Quality of judicial processes index (0–18)	11.0
Registering property (rank)	146	Postfiling index (0–100)	48.85	Resolving insolvency (rank)	168
Score for registering property (0-100)	50.14			Score for resolving insolvency (0-100)	0.00
Procedures (number)	8			Time (years)	no practice
Time (days) Cost (% of property value)	32 7.4			Cost (% of estate) Recovery rate (cents on the dollar)	no practice 0.0
Quality of land administration index (0–30)	7.4			Strength of insolvency framework index (0–16)	0.0
GUATEMALA		Latin America & Caribbean		GNI per capita (US\$)	4,060
Ease of doing business rank (1–190)	98	Ease of doing business score (0–100)	62.17	Population	16,913,503
Starting a business (rank)	89	Getting credit (rank)	22	Trading across borders (rank)	83
Score for starting a business (0-100)	86.71	Score for getting credit (0-100)	80.00	Score for trading across borders (0-100)	77.15
Procedures (number)	6	Strength of legal rights index (0–12)	9	Time to export	10
Time (days) Cost (% of income per capita)	15 18.1	Depth of credit information index (0–8) Credit bureau coverage (% of adults)	7 7.0	Documentary compliance (hours) Border compliance (hours)	48 36
Minimum capital (% of income per capita)	0.6	Credit registry coverage (% of adults)	24.2	Cost to export	50
				Documentary compliance (US\$)	105
Dealing with construction permits (rank)	122	Protecting minority investors (rank)	174	Border compliance (US\$)	310
Score for dealing with construction permits (0–100) Procedures (number)	64.72 11	Score for protecting minority investors (0–100) Extent of disclosure index (0–10)	31.67 3	Time to import Documentary compliance (hours)	32
Time (days)	230	Extent of director liability index (0–10)	2	Border compliance (hours)	72
Cost (% of warehouse value)	6.3	Ease of shareholder suits index (0–10)	5	Cost to import	
Building quality control index (0–15)	11.0	Extent of shareholder rights index (0–10)	5	Documentary compliance (US\$)	37
Getting electricity (rank)	44	Extent of ownership and control index (0–10) Extent of corporate transparency index (0–10)	1 3	Border compliance (US\$)	405
Score for getting electricity (0–100)	84.12	Extent of corporate dansparency mack (or roy	5	Enforcing contracts (rank)	176
Procedures (number)	5	Paying taxes (rank)	102	Score for enforcing contracts (0–100)	34.55
Time (days) Cost (% of income per capita)	44 515.4	Score for paying taxes (0–100) Payments (number per year)	70.30 8	Time (days) Cost (% of claim value)	1,402 26.5
Reliability of supply and transparency of tariffs index (0–8)	7	Time (hours per year)	248	Quality of judicial processes index (0–18)	6.0
		Total tax and contribution rate (% of profit)	35.2		
Registering property (rank)	86	Postfiling index (0–100)	33.04	Resolving insolvency (rank)	156
Score for registering property (0–100) Procedures (number)	64.90 7			Score for resolving insolvency (0–100) Time (years)	27.59 3.0
Time (days)	24			Cost (% of estate)	14.5
Cost (% of property value)	3.7			Recovery rate (cents on the dollar)	28.0
Quality of land administration index (0–30)	13.5			Strength of insolvency framework index (0–16)	4.0
GUINEA		Sub-Saharan Africa		GNI per capita (US\$)	820
Ease of doing business rank (1–190)	152	Ease of doing business score (0–100)	51.51	Population	12,717,176
Starting a business (rank)	111	Getting credit (rank)	144	 Trading across borders (rank) 	167
Score for starting a business (0–100) Procedures (number)	83.90 6	Score for getting credit (0–100) Strength of legal rights index (0–12)	30.00 6	Score for trading across borders (0–100) Time to export	47.82
Time (days)	15	Depth of credit information index (0–12)	0	Documentary compliance (hours)	139
Cost (% of income per capita)	38.2	Credit bureau coverage (% of adults)	0.0	Border compliance (hours)	72
Minimum capital (% of income per capita)	5.4	Credit registry coverage (% of adults)	0.0	Cost to export	
Dealing with construction permits (rank)	50	Protecting minority investors (rank)	149	Documentary compliance (US\$) Border compliance (US\$)	128 778
Score for dealing with construction permits (0–100)	74.04	Score for protecting minority investors (ank)	40.00	Time to import	//0
Procedures (number)	15	Extent of disclosure index (0–10)	7	Documentary compliance (hours)	156
Time (days)	151	Extent of director liability index (0–10)	1	Border compliance (hours)	79
Cost (% of warehouse value) Building quality control index (0–15)	1.6 12.0	Ease of shareholder suits index (0–10) Extent of shareholder rights index (0–10)	5 4	Cost to import Documentary compliance (US\$)	180
building quality control index (o 15)	12.0	Extent of sinalenoider rights index (0 - 10) Extent of ownership and control index (0-10)	3	Border compliance (US\$)	809
	146	Extent of corporate transparency index (0-10)	4		
Getting electricity (rank)	55.54	Paying taxes (rank)	101	 Enforcing contracts (rank) Score for enforcing contracts (0–100) 	52.97
Score for getting electricity (0-100)			181	Time (days)	53.87 311
	4 69		38.93	Tittle (udys)	
Score for getting electricity (0–100) Procedures (number) Time (days) Cost (% of income per capita)	4 69 3,160.3	Score for paying taxes (0–100) Payments (number per year)	33	Cost (% of claim value)	45.0
Score for getting electricity (0–100) Procedures (number) Time (days)	4 69	Score for paying taxes (0–100) Payments (number per year) Time (hours per year)	33 400		45.0 5.0
Score for getting electricity (0–100) Procedures (number) Time (days) Cost (% of income per capita) Reliability of supply and transparency of tariffs index (0–8)	4 69 3,160.3 0	Score for paying taxes (0–100) Payments (number per year) Time (hours per year) Total tax and contribution rate (% of profit)	33 400 61.4	Cost (% of claim value) Quality of judicial processes index (0–18)	5.0
Score for getting electricity (0–100) Procedures (number) Time (days) Cost (% of income per capita)	4 69 3,160.3	Score for paying taxes (0–100) Payments (number per year) Time (hours per year)	33 400	Cost (% of claim value)	
Score for getting electricity (0–100) Procedures (number) Time (days) Cost (% of income per capita) Reliability of supply and transparency of tariffs index (0–8) Registering property (rank) Score for registering property (0–100) Procedures (number)	4 69 3,160.3 0 138 51.92 6	Score for paying taxes (0–100) Payments (number per year) Time (hours per year) Total tax and contribution rate (% of profit)	33 400 61.4	Cost (% of claim value) Quality of judicial processes index (0–18) Resolving insolvency (rank) Score for resolving insolvency (0–100) Time (years)	5.0 116 <u>39.10</u> 3.8
Score for getting electricity (0–100) Procedures (number) Time (days) Cost (% of income per capita) Reliability of supply and transparency of tariffs index (0–8) Registering property (rank) Score for registering property (0–100)	4 69 3,160.3 0 138 51.92	Score for paying taxes (0–100) Payments (number per year) Time (hours per year) Total tax and contribution rate (% of profit)	33 400 61.4	Cost (% of claim value) Quality of judicial processes index (0–18) Resolving insolvency (rank) Score for resolving insolvency (0–100)	5.0 116 <u>39.10</u>

 Reform making it easier to do business X Change making it more difficult to do business

GUINEA-BISSAU		Sub-Sal
Ease of doing business rank (1–190)	175	Ease of o
Starting a business (rank) Score for starting a business (0–100)	158 75.22	Getting Score for
Procedures (number)	8.5	Strength
Time (days) Cost (% of income per capita)	8.5 91.0	Depth of Credit bu
Minimum capital (% of income per capita)	6.0	Credit reg
Dealing with construction permits (rank)	178	Protecti
Score for dealing with construction permits (0–100) Procedures (number)	44.40 13	Score for Extent of
Time (days)	143	Extent of Fase of st
Cost (% of warehouse value) Building quality control index (0–15)	24.6 6.5	Ease of sr Extent of
Getting electricity (rank)	180	Extent of Extent of
Score for getting electricity (0-100)	29.57	
Procedures (number) Time (days)	7 257	Paying t Score for
Cost (% of income per capita) Reliability of supply and transparency of tariffs index (0–8)	1,219.8 0	Payments Time (hou
		Total tax
Registering property (rank) Score for registering property (0–100)	128 54.50	Postfiling
Procedures (number)	5	
Time (days) Cost (% of property value)	48 5.4	
Quality of land administration index (0–30)	3.0	
GUYANA Ease of doing business rank (1–190)	134	Latin A Ease of o
	97	
Starting a business (rank) Score for starting a business (0–100)	85.61	Getting Score for
Procedures (number) Time (days)	7 18	Strength Depth of
Cost (% of income per capita)	9.4	Credit bu
Minimum capital (% of income per capita)	0.0	Credit reg
Dealing with construction permits (rank)	164 54.75	Protection Score for
Score for dealing with construction permits (0–100) Procedures (number)	17	Extent of
Time (days) Cost (% of warehouse value)	208 1.4	Extent of Ease of sh
Building quality control index (0–15)	4.0	Extent of
Getting electricity (rank)	165	Extent of Extent of
Score for getting electricity (0-100)	45.91 8	Douing t
Procedures (number) Time (days)	82	Paying to Score for
Cost (% of income per capita) Reliability of supply and transparency of tariffs index (0–8)	421.0 0	Payments Time (hou
		Total tax
Registering property (rank)	117	Postfiling
Score for registering property (0–100)	57.48	
Score for registering property (0–100) Procedures (number)	6	
Score for registering property (0–100) Procedures (number) Time (days) Cost (% of property value)	6 45 4.6	
Score for registering property (0–100) Procedures (number) Time (days) Cost (% of property value) Quality of land administration index (0–30)	6 45	
Score for registering property (0–100) Procedures (number) Time (days) Cost (% of property value) Quality of land administration index (0–30) HAITI	6 45 4.6	Latin A
Score for registering property (0–100) Procedures (number) Time (days) Cost (% of property value) Quality of land administration index (0–30) HAITI Ease of doing business rank (1–190)	6 45 4.6 7.0 182	Ease of o
Score for registering property (0–100) Procedures (number) Time (days) Cost (% of property value) Quality of land administration index (0–30) HAITI Ease of doing business rank (1–190) Starting a business (rank) Score for starting a business (0–100)	6 45 4.6 7.0 182 189 33.80	Ease of o Getting Score for
Score for registering property (0–100) Procedures (number) Time (days) Cost (% of property value) Quality of land administration index (0–30) HAITI Ease of doing business rank (1–190) Starting a business (rank)	6 45 4.6 7.0 182 189	Ease of a
Score for registering property (0–100) Procedures (number) Time (days) Cost (% of property value) Quality of land administration index (0–30) HAITI Ease of doing business rank (1–190) Starting a business (rank) Score for starting a business (0–100) Procedures (number) Time (days) Cost (% of income per capita)	6 45 4.6 7.0 182 189 <u>33.80</u> 12 97 200.3	Ease of of Getting Score for Strength Depth of Credit but
Score for registering property (0–100) Procedures (number) Time (days) Cost (% of property value) Quality of land administration index (0–30) HAITI Ease of doing business rank (1–190) Starting a business (rank) Score for starting a business (0–100) Procedures (number) Time (days) Cost (% of income per capita) Minimum capital (% of income per capita)	6 45 4.6 7.0 182 189 33.80 12 97 200.3 12.4	Ease of a Getting Score for Strength Depth of Credit bui Credit reg
Score for registering property (0-100) Procedures (number) Time (days) Cost (% of property value) Quality of land administration index (0-30) HAITI Ease of doing business rank (1-190) Starting a business (rank) Score for starting a business (0-100) Procedures (number) Time (days) Cost (% of income per capita) Minimum capital (% of income per capita) Dealing with construction permits (rank)	6 45 4.6 7.0 182 189 <u>33.80</u> 12 97 200.3	Ease of of Getting Score for Strength Depth of Credit but
Score for registering property (0–100) Procedures (number) Time (days) Cost (% of property value) Quality of land administration index (0–30) HAITI Ease of doing business rank (1–190) Starting a business (rank) Score for starting a business (0–100) Procedures (number) Time (days) Cost (% of income per capita) Minimum capital (% of income per capita) Dealing with construction permits (rank) Score for dealing with construction permits (0–100) Procedures (number)	6 45 4.6 7.0 182 189 33.80 12 97 200.3 12.4 180 44.15 14	Ease of of Score for Strength Depth of Credit bu Credit reg Protectin Score for Extent of
Score for registering property (0–100) Procedures (number) Time (days) Cost (% of property value) Quality of land administration index (0–30) HAITI Ease of doing business rank (1–190) Starting a business (rank) Score for starting a business (0–100) Procedures (number) Time (days) Cost (% of income per capita) Minimum capital (% of income per capita) Dealing with construction permits (rank) Score for dealing with construction permits (0–100) Procedures (number) Time (days) Cost (% of warehouse value)	6 45 4.6 7.0 182 189 33.80 97 200.3 12.4 180 44.15	Ease of of Getting Score for Strength i Depth of Credit bui Credit bui Credit reg Protectin Score for Extent of Extent of Ease of sh
Score for registering property (0–100) Procedures (number) Time (days) Cost (% of property value) Quality of land administration index (0–30) HAITI Ease of doing business rank (1–190) Starting a business (rank) Score for starting a business (0–100) Procedures (number) Time (days) Cost (% of income per capita) Minimum capital (% of income per capita) Dealing with construction permits (rank) Score for dealing with construction permits (0–100) Procedures (number) Time (days)	6 45 7.0 182 189 33.80 12 97 200.3 12.4 180 44.15 14 98	Ease of of Getting Score for Strength Depth of Credit buy Credit reg Protectin Score for Extent of Ease of sl Extent of
Score for registering property (0–100) Procedures (number) Time (days) Cost (% of property value) Quality of land administration index (0–30) HATTI Ease of doing business rank (1–190) Starting a business (rank) Score for starting a business (0–100) Procedures (number) Time (days) Cost (% of income per capita) Minimum capital (% of income per capita) Dealing with construction permits (rank) Score for dealing with construction permits (0–100) Procedures (number) Time (days) Cost (% of warehouse value) Building quality control index (0–15) Getting electricity (rank)	6 45 7.0 182 189 33.80 12 97 200.3 12.4 180 44.15 14 98 20.9 5.0	Ease of of Getting Score for Strength i Depth of Credit bui Credit bui Credit reg Protectin Score for Extent of Extent of Ease of sh
Score for registering property (0–100) Procedures (number) Time (days) Quality of land administration index (0–30) HAITI Ease of doing business rank (1–190) Starting a business (rank) Score for starting a business (0–100) Procedures (number) Time (days) Cost (% of income per capita) Minimum capital (% of income per capita) Dealing with construction permits (rank) Score for dealing with construction permits (o–100) Procedures (number) Time (days) Cost (% of warehouse value) Building quality control index (0–15)	6 45 7.0 182 33.80 12 97 200.3 12.4 180 44.15 98 20.9 5.0	Ease of c Getting Score for Strength Depth of Credit bu Credit rec Protectin Score for Extent of Extent of Extent of Extent of Extent of Extent of Extent of
Score for registering property (0–100) Procedures (number) Time (days) Cost (% of property value) Quality of land administration index (0–30) HAITI Ease of doing business rank (1–190) Starting a business (rank) Score for starting a business (0–100) Procedures (number) Time (days) Cost (% of income per capita) Minimum capital (% of income per capita) Dealing with construction permits (rank) Score for dealing with construction permits (0–100) Procedures (number) Time (days) Cost (% of warehouse value) Building quality control index (0–15) Getting electricity (rank) Score for getting electricity (0–100) Procedures (number) Time (days)	6 45 7.0 182 189 33.80 12 97 200.3 12.4 180 44.15 14 98 20.9 5.0 142 5.0 142 56.26 4 60	Ease of a Getting Score for Strength Depth of Credit bu Credit two Credit two Credit rec Protectii Score for Extent of Extent of E
Score for registering property (0–100) Procedures (number) Time (days) Cost (% of property value) Quality of land administration index (0–30) HAITI Ease of doing business rank (1–190) Starting a business (rank) Score for starting a business (0–100) Procedures (number) Time (days) Cost (% of income per capita) Minimum capital (% of income per capita) Dealing with construction permits (rank) Score for dealing with construction permits (rank) Score for dealing with construction permits (rank) Procedures (number) Time (days) Cost (% of warehouse value) Building quality control index (0–15) Getting electricity (rank) Score for getting electricity (0–100) Procedures (number)	6 45 7,0 182 189 33.80 12 97 200.3 12.4 180 44.15 14 98 20.9 5.0 5.0 142 56.26 4	Ease of a Getting Score for Strength Depth of Credit bu Credit two Credit reg Protectit Score for Extent of Extent of Ex
Score for registering property (0–100) Procedures (number) Time (days) Cost (% of property value) Quality of land administration index (0–30) HAITI Ease of doing business rank (1–190) Starting a business (rank) Score for starting a business (0–100) Procedures (number) Time (days) Cost (% of income per capita) Minimum capital (% of income per capita) Dealing with construction permits (rank) Score for dealing with construction permits (0–100) Procedures (number) Time (days) Cost (% of warehouse value) Building quality control index (0–15) Getting electricity (rank) Score for getting electricity (0–100) Procedures (number) Time (days) Cost (% of income per capita) Reliability of supply and transparency of tariffs index (0–8)	6 45 46 7.0 182 189 33.80 12 97 200.3 12.4 180 44.15 14 98 20.9 5.0 142 56.26 4 60 3,242.8 0	Ease of a Getting Score for Strength Depth of Credit buy Credit two Credit two Cre
Score for registering property (0–100) Procedures (number) Time (days) Cost (% of property value) Quality of land administration index (0–30) HAITI Ease of doing business rank (1–190) Starting a business (rank) Score for starting a business (0–100) Procedures (number) Time (days) Cost (% of income per capita) Minimum capital (% of income per capita) Dealing with construction permits (rank) Score for dealing with construction permits (0–100) Procedures (number) Time (days) Cost (% of warehouse value) Building quality control index (0–15) Getting electricity (rank) Score for getting electricity (0–100) Procedures (number) Time (days) Cost (% of income per capita) Reliability of supply and transparency of tariffs index (0–8) Registering property (rank) Score for registering property (0–100)	6 45 7.0 182 33.80 97 200.3 12.4 180 44.15 14 98 20.9 56.26 4 60 3,242.8 0 181 32.34	Ease of a Getting Score for Strength Depth of Credit bu Credit two Credit reg Protectit Score for Extent of Extent of Ex
Score for registering property (0–100) Procedures (number) Time (days) Cost (% of property value) Quality of land administration index (0–30) HATTI Ease of doing business rank (1–190) Starting a business (rank) Score for starting a business (0–100) Procedures (number) Time (days) Cost (% of income per capita) Minimum capital (% of income per capita) Dealing with construction permits (rank) Score for dealing with construction permits (0–100) Procedures (number) Time (days) Cost (% of warehouse value) Building quality control index (0–15) Getting electricity (rank) Score for getting electricity (0–100) Procedures (number) Time (days) Cost (% of income per capita) Reliability of supply and transparency of tariffs index (0–8) Registering property (rank)	6 45 46 7.0 182 189 33.80 97 200.3 12.4 180 44.15 14 98 20.9 5.0 142 56.26 40 3,242.8 0 181	Ease of a Getting Score for Strength Depth of Credit buy Credit two Credit two Cre
Score for registering property (0–100) Procedures (number) Time (days) Cost (% of property value) Quality of land administration index (0–30) HAITI Ease of doing business rank (1–190) Starting a business (rank) Score for starting a business (0–100) Procedures (number) Time (days) Cost (% of income per capita) Dealing with construction permits (rank) Score for dealing with construction permits (0–100) Procedures (number) Time (days) Cost (% of warehouse value) Building quality control index (0–15) Getting electricity (rank) Score for getting electricity (0–100) Procedures (number) Time (days) Cost (% of income per capita) Registering property (rank) Score for registering property (0–100) Procedures (number)	6 45 46 7.0 182 189 33.80 12 97 200.3 12.4 180 44.15 14 98 20.9 5.0 142 5.0 142 5.0 142 5.0 142 5.0 142 5.0 181 3,242,8 5	Ease of a Getting Score for Strength Depth of Credit buy Credit two Credit two Cre

•	·····	cus
Sub-Saharan Africa Ease of doing business score (0–100)	42.85	
Getting credit (rank)	144	
Score for getting credit (0–100) Strength of legal rights index (0–12)	30.00	
Depth of credit information index (0–12)	0	
Credit bureau coverage (% of adults)	0.5	
Credit registry coverage (% of adults)	0.2	
Protocting minority invoctors (rank)	140	
Protecting minority investors (rank) Score for protecting minority investors (0–100)	41.67	
Extent of disclosure index (0-10)	7	
Extent of director liability index (0-10)	1	
Ease of shareholder suits index (0–10)	6	
Extent of shareholder rights index (0–10) Extent of ownership and control index (0–10)	4	
Extent of corporate transparency index (0–10)	4	
		v
Paying taxes (rank)	154	
Score for paying taxes (0–100) Payments (number per year)	54.93 46	
Time (hours per year)	218	
Total tax and contribution rate (% of profit)	45.5	
Postfiling index (0–100)	45.34	
Latin America & Caribbean		
Ease of doing business score (0–100)	55.57	
Getting credit (rank)	85	
Score for getting credit (0–100)	55.00	
Strength of legal rights index (0–12)	3	
Depth of credit information index (0–8) Credit bureau coverage (% of adults)	8 60.5	
Credit registry coverage (% of adults)	0.0	
,		
Protecting minority investors (rank)	99	
Score for protecting minority investors (0–100)	51.67	
Extent of disclosure index (0–10) Extent of director liability index (0–10)	5	
Ease of shareholder suits index (0–10)	8	
Extent of shareholder rights index (0–10)	6	
Extent of ownership and control index (0–10)	2	
Extent of corporate transparency index (0–10)	5	
Devine towar (reals)	119	
Paying taxes (rank) Score for paying taxes (0–100)	65.67	
Payments (number per year)	35	
Time (hours per year)	256	
Total tax and contribution rate (% of profit)	30.6	
Postfiling index (0–100)	54.24	
Latin America & Caribbean		
Ease of doing business score (0–100)	38.52	
Cotting gradit (rank)	178	
Getting credit (rank) Score for getting credit (0–100)	10.00	
Strength of legal rights index (0–12)	2	
Depth of credit information index (0-8)	0	
Credit bureau coverage (% of adults)	0.0	
Credit registry coverage (% of adults)	3.5	
Protecting minority investors (rank)	188	
Score for protecting minority investors (0–100)	21.67	
Extent of disclosure index (0–10)	2	
Extent of director liability index (0-10)	3	
Ease of shareholder suits index (0–10)	4	
Extent of shareholder rights index (0–10)	3	
Extent of ownership and control index (0–10) Extent of corporate transparency index (0–10)	0	
in corporate transparency index (0 10)	0	
Paying taxes (rank)	147	
Score for paying taxes (0–100)	57.58	
Payments (number per year)	47	
Time (hours per year) Total tax and contribution rate (% of profit)	184 42.7	
Postfiling index (0–100)	48.17	
J		

ISIE	er to do business X Change making it more difficul	660
	GNI per capita (US\$) Population	1,861,283
	Trading across borders (rank) Score for trading across borders (0–100)	144 59.60
	Time to export Documentary compliance (hours) Border compliance (hours)	60 118
	Cost to export Documentary compliance (US\$) Border compliance (US\$)	160 585
	Time to import Documentary compliance (hours) Border compliance (hours)	36 84
	Cost to import Documentary compliance (US\$) Border compliance (US\$)	205 550
~	Enforcing contracts (rank)	169
	Score for enforcing contracts (0–100) Time (days)	38.61 1,785
	Cost (% of claim value) Quality of judicial processes index (0–18)	28.0 8.5
	Resolving insolvency (rank)	168
	Score for resolving insolvency (0–100) Time (years)	0.00 no practice
	Cost (% of estate)	no practice
	Recovery rate (cents on the dollar) Strength of insolvency framework index (0–16)	0.0 0.0
	GNI per capita (US\$)	4,460
	Population	777,859
	Trading across borders (rank) Score for trading across borders (0–100) Time to export	146 59.33
	Documentary compliance (hours) Border compliance (hours) <i>Cost to export</i>	200 72
	Documentary compliance (US\$) Border compliance (US\$) <i>Time to import</i>	78 378
	Documentary compliance (hours) Border compliance (hours) <i>Cost to import</i>	156 84
	Documentary compliance (US\$) Border compliance (US\$)	63 265
	Enforcing contracts (rank) Score for enforcing contracts (0–100) Time (days)	93 57.87 581
	Cost (% of claim value) Quality of judicial processes index (0–18)	27.0 7.5
	Resolving insolvency (rank) Score for resolving insolvency (0–100)	162 22.38
	Time (years) Cost (% of estate)	3.0 28.5
	Recovery rate (cents on the dollar)	18.4
	Strength of insolvency framework index (0–16)	4.0 760
	GNI per capita (US\$) Population	10,981,229
	Trading across borders (rank) Score for trading across borders (0–100) Time to export	86 76.90
	Documentary compliance (hours) Border compliance (hours) Cost to export	22 28
	Documentary compliance (US\$) Border compliance (US\$) Time to import	48 368
	Documentary compliance (hours) Border compliance (hours) <i>Cost to import</i>	28 83
	Documentary compliance (US\$) Border compliance (US\$)	150 563
	Enforcing contracts (rank) Score for enforcing contracts (0–100) Time (days)	124 52.49 530
	Cost (% of claim value) Quality of judicial processes index (0–18)	42.6 7.0
	Resolving insolvency (rank) Score for resolving insolvency (0–100)	168 0.00
	Time (years) Cost (% of estate)	no practice no practice
	Recovery rate (cents on the dollar) Strength of insolvency framework index (0–16)	0.0 0.0

HONDURAS Ease of doing business rank (1–190)	121	
Starting a business (rank) Score for starting a business (0–100)	154 77.06	(
Procedures (number)	11	9
Time (days) Cost (% of income per capita)	13 40.7	[
Minimum capital (% of income per capita)	0.0	(
Dealing with construction permits (rank)	116	1
Score for dealing with construction permits (0–100) Procedures (number)	66.10 17	6
Time (days)	94	E
Cost (% of warehouse value) Building quality control index (0–15)	6.9 10.0	6
Building quality control index (0–15)		E
Getting electricity (rank) Score for getting electricity (0–100)	153 53.78	E
Procedures (number)	7	
Time (days) Cost (% of income per capita)	39 735.0	e F
Reliability of supply and transparency of tariffs index (0–8)	0	1
Registering property (rank)	95	l
Score for registering property (0–100)	63.43	
Procedures (number) Fime (days)	6 29	
Cost (% of property value)	5.7	
Quality of land administration index (0–30)	14.0	
HONG KONG SAR, CHINA Ease of doing business rank (1–190)	4	l
Starting a business (rank)	5	(
Score for starting a business (0-100)	98.15	
Procedures (number) Time (days)	2 1.5	2
Cost (% of income per capita)	1.1	(
Minimum capital (% of income per capita)	0.0	(
Dealing with construction permits (rank)	1 88.24	
Score for dealing with construction permits (0–100) Procedures (number)	11	E
Time (days)	72	E
Cost (% of warehouse value) Building quality control index (0—15)	0.6 14.0	E
Getting electricity (rank)	3	E
Score for getting electricity (0–100)	99.34	
Procedures (number) Time (days)	3 24	-
Cost (% of income per capita)	1.3	F
eliability of supply and transparency of tariffs index (0–8)	8	1
Registering property (rank)	53	F
Score for registering property (0–100) Procedures (number)	73.55	
Time (days)	27.5	
Cost (% of property value)	7.7 27.5	
Quality of land administration index (0–30)	27.5	
Quality of land administration index (0–30) HUNGARY	53	
Quality of land administration index (0–30) HUNGARY Ease of doing business rank (1–190) Starting a business (rank)	53 82	(
Quality of land administration index (0–30) HUNGARY Ease of doing business rank (1–190) Starting a business (rank) Score for starting a business (0–100)	53	
Quality of land administration index (0–30) HUNGARY Ease of doing business rank (1–190) Starting a business (rank) Score for starting a business (0–100) Procedures (number) Time (days)	53 82 87.89 6 7	
Quality of land administration index (0–30) HUNGARY Ease of doing business rank (1–190) Starting a business (rank) score for starting a business (0–100) 'rocedures (number) 'ime (days) Cost (% of income per capita)	53 82 87.89 6 7 4.9	
Quality of land administration index (0–30) HUNGARY Ease of doing business rank (1–190) Starting a business (rank) Score for starting a business (0–100) 'rocedures (number) Time (days) Cost (% of income per capita) Winimum capital (% of income per capita)	53 82 87.89 6 7 4.9 40.1	
Quality of land administration index (0–30) HUNGARY Ease of doing business rank (1–190) Extraing a business (rank) Exercised or starting a business (0–100) Procedures (number) Time (days) Eost (% of income per capita) Minimum capital (% of income per capita) Dealing with construction permits (rank)	53 82 87.89 6 7 4.9 40.1 110	
Quality of land administration index (0–30) HUNGARY Ease of doing business rank (1–190) Starting a business (rank) Score for starting a business (0–100) Procedures (number) Time (days) Cost (% of income per capita) Winimum capital (% of income per capita) Dealing with construction permits (rank) Score for dealing with construction permits (0–100) Procedures (number)	53 82 87.89 6 7 4.9 40.1 110 66.71 22	
Quality of land administration index (0–30) HUNGARY Ease of doing business rank (1–190) Starting a business (rank) Score for starting a business (0–100) Procedures (number) Time (days) Cost (% of income per capita) Minimum capital (% of income per capita) Dealing with construction permits (rank) Score for dealing with construction permits (0–100) Procedures (number) Time (days)	53 82 87.89 6 7 4.9 40.1 110 66.71 22 192.5	
Quality of land administration index (0–30) HUNGARY Ease of doing business rank (1–190) Starting a business (rank) Score for starting a business (0–100) Procedures (number) Time (days) Cost (% of income per capita) Winimum capital (% of income per capita) Dealing with construction permits (rank) Score for dealing with construction permits (0–100) Procedures (number) Time (days) Cost (% of warehouse value)	53 82 87.89 6 7 4.9 40.1 110 66.71 22	
Quality of land administration index (0–30) HUNIGARY Ease of doing business rank (1–190) Starting a business (rank) Score for starting a business (0–100) Procedures (number) Time (days) Cost (% of income per capita) Minimum capital (% of income per capita) Dealing with construction permits (0–100) Procedures (number) Time (days) Cost (% of warehouse value) Building quality control index (0–15)	53 82 87.89 6 7 4.9 40.1 110 66.71 22 192.5 0.8	
Quality of land administration index (0–30) HUNGARY Ease of doing business rank (1–190) Starting a business (rank) Score for starting a business (0–100) Procedures (number) Time (days) Cost (% of income per capita) Dealing with construction permits (rank) Score for dealing with construction permits (0–100) Procedures (number) Time (days) Cost (% of warehouse value) Building quality control index (0–15) Getting electricity (rank) Score for getting electricity (0–100)	53 87.89 6 7 4.9 40.1 110 66.71 22 192.5 0.8 13.0 122 63.29	
Quality of land administration index (0–30) HUNIGARY Ease of doing business rank (1–190) Starting a business (rank) Score for starting a business (0–100) Procedures (number) Time (days) Cost (% of income per capita) Minimum capital (% of income per capita) Dealing with construction permits (rank) Score for dealing with construction permits (0–100) Procedures (number) Time (days) Cost (% of warehouse value) Building quality control index (0–15) Getting electricity (rank) Score for getting electricity (0–100) Procedures (number)	53 82 87.89 6 7 4.9 40.1 110 66.71 22 192.5 0.8 13.0 122 63.29 5	
Quality of land administration index (0–30) HUNCGARY Ease of doing business rank (1–190) Starting a business (rank) Score for starting a business (0–100) Procedures (number) Time (days) Cost (% of income per capita) Dealing with construction permits (rank) Score for dealing with construction permits (0–100) Procedures (number) Time (days) Cost (% of warehouse value) Building quality control index (0–15) Getting electricity (rank) Score for getting electricity (0–100) Procedures (number) Time (days) Cost (% of income per capita)	53 82 87.89 6 7 4.9 40.1 110 66.71 22 192.5 0.8 13.0 122 63.29 5 5 5257 82.6	
Quality of land administration index (0–30) HUNCGARY Ease of doing business rank (1–190) Starting a business (rank) Score for starting a business (0–100) Procedures (number) Time (days) Cost (% of income per capita) Dealing with construction permits (rank) Score for dealing with construction permits (0–100) Procedures (number) Time (days) Cost (% of warehouse value) Building quality control index (0–15) Getting electricity (rank) Score for getting electricity (0–100) Procedures (number) Time (days) Cost (% of income per capita)	53 82 87.89 6 7 4.9 40.1 110 66.71 22 192.5 0.8 13.0 122 63.29 5 257	
Quality of land administration index (0–30) HUNIGARY Ease of doing business rank (1–190) Starting a business (rank) Score for starting a business (0–100) Procedures (number) Time (days) Cost (% of income per capita) Dealing with construction permits (rank) Score for dealing with construction permits (0–100) Procedures (number) Time (days) Cost (% of warehouse value) Building quality control index (0–15) Getting electricity (rank) Score for getting electricity (0–100) Procedures (number) Time (days) Cost (% of income per capita)	53 82 87.89 6 7 4.9 40.1 110 66.71 22 192.5 0.8 13.0 122 63.29 5 5 82.6 7 82.6 7 30	
Quality of land administration index (0–30) HUNCGARY Ease of doing business rank (1–190) Starting a business (rank) Score for starting a business (0–100) Procedures (number) Time (days) Cost (% of income per capita) Minimum capital (% of income per capita) Dealing with construction permits (rank) Score for dealing with construction permits (0–100) Procedures (number) Time (days) Cost (% of warehouse value) Building quality control index (0–15) Getting electricity (rank) Score for income per capita) Reliability of supply and transparency of tariffs index (0–8) Registering property (rank) Score for registering property (0–100)	53 82 87.89 6 7 4.9 40.1 110 66.71 22 192.5 0.8 13.0 122 63.29 5 257 82.6 7	
Quality of land administration index (0–30) HUNIGARY Ease of doing business rank (1–190) Starting a business (rank) Score for starting a business (0–100) Procedures (number) Time (days) Cost (% of income per capita) Minimum capital (% of income per capita) Dealing with construction permits (rank) Score for dealing with construction permits (0–100) Procedures (number) Time (days) Cost (% of warehouse value) Building quality control index (0–15) Getting electricity (rank) Score for getting electricity (0–100) Procedures (number) Time (days) Cost (% of income per capita) Reliability of supply and transparency of tariffs index (0–8) Registering property (rank) Score for registering property (0–100) Procedures (number) Time (days)	53 82 87.89 6 7 4.9 40.1 110 66.71 22 192.5 0.8 13.0 122 63.29 5 5 5 5 82.6 7 82.6 7 80.0 80.09 4 17.5	
Quality of land administration index (0–30) HUNCGARY Ease of doing business rank (1–190) Starting a business (rank) Score for starting a business (0–100) Procedures (number) Time (days) Cost (% of income per capita) Minimum capital (% of income per capita) Dealing with construction permits (rank) Score for dealing with construction permits (0–100) Procedures (number) Time (days) Cost (% of warehouse value) Building quality control index (0–15) Getting electricity (rank) Score for getting electricity (0–100) Procedures (number) Time (days) Cost (% of income per capita) Reliability of supply and transparency of tariffs index (0–8) Registering property (0–100) Procedures (number)	53 82 87.89 6 7 4.9 40.1 110 66.71 22 192.5 0.8 13.0 122 63.29 5 257 82.6 7 7 80.09 4	

	✓ Reform making it e
Latin America & Caribbean Ease of doing business score (0–100)	58.22
Getting credit (rank) Score for getting credit (0–100) Strength of legal rights index (0–12) Depth of credit information index (0–8) Credit bureau coverage (% of adults) Credit registry coverage (% of adults)	12 85.00 9 8 47.4 21.2
Protecting minority investors (rank) Score for protecting minority investors (0–100) Extent of disclosure index (0–10) Extent of director liability index (0–10) Extent of shareholder suits index (0–10) Extent of shareholder rights index (0–10) Extent of ownership and control index (0–10) Extent of corporate transparency index (0–10)	140 41.67 3 8 6 5 1 2
Paying taxes (rank) Score for paying taxes (0–100) Payments (number per year) Time (hours per year) Total tax and contribution rate (% of profit) Postfiling index (0–100)	164 51.74 48 224 44.4 35.14
East Asia & Pacific Ease of doing business score (0–100)	84.22
Getting credit (rank) Score for getting credit (0–100) Strength of legal rights index (0–12) Depth of credit information index (0–8) Credit bureau coverage (% of adults) Credit presence (% of adults) Protecting minority investors (rank) Score for protecting minority investors (0–100) Extent of disclosure index (0–10) Extent of disclosure index (0–10) Extent of director liability index (0–10) Extent of director liability index (0–10) Extent of shareholder suits index (0–10) Extent of oroporate transparency index (0–10) Extent of corporate transparency index (0–10) Paying taxes (rank) Score for paying taxes (0–100) Payments (number per year) Time (hours per year) Total tax and contribution rate (% of profit) Postfiling index (0–100)	32 75.00 8 7 100.0 0.0 11 78.33 10 8 9 7 7 5 8 8 9 7 7 5 8 8 1 99.71 3 34.5 22.9 98.85
OECD high income	77 70
Ease of doing business score (0–100) Getting credit (rank) Score for getting credit (0–100) Strength of legal rights index (0–12) Depth of credit information index (0–8) Credit bureau coverage (% of adults) Credit registry coverage (% of adults)	72.28 32 75.00 9 6 91.2 0.0
Protecting minority investors (rank) Score for protecting minority investors (0–100) Extent of disclosure index (0–10) Extent of director liability index (0–10) Ease of shareholder suits index (0–10) Extent of ownership and control index (0–10) Extent of ovnership and control index (0–10) Extent of oroprote transparency index (0–10)	110 50.00 2 4 6 6 5 7
Paying taxes (rank) Score for paying taxes (0–100) Payments (number per year) Time (hours per year) Total tax and contribution rate (% of profit) Postfiling index (0–100)	86 73.81 11 277 40.3 63.94

GNI per capita (US\$)	2,250
Population	9,265,067
Trading across borders (rank) Score for trading across borders (0–100)	123 65.85
Time to export	00.00
Documentary compliance (hours)	48
Border compliance (hours)	88
Cost to export Documentary compliance (US\$)	80
Border compliance (US\$)	601
Time to import	72
Documentary compliance (hours) Border compliance (hours)	96
Cost to import	
Documentary compliance (US\$)	70 483
Border compliance (US\$)	405
Enforcing contracts (rank)	152
Score for enforcing contracts (0–100) Time (days)	45.54 920
Cost (% of claim value)	35.2
Quality of judicial processes index (0–18)	7.5
Resolving insolvency (rank)	143
Score for resolving insolvency (0-100)	32.09
Time (years)	3.8
Cost (% of estate) Recovery rate (cents on the dollar)	14.5 19.0
Strength of insolvency framework index (0–16)	7.0
GNI per capita (US\$)	46,310
Population	7,391,700
Trading across borders (rank)	27
Score for trading across borders (0–100) Time to export	95.04
Documentary compliance (hours)	1
Border compliance (hours)	1
Cost to export Documentary compliance (US\$)	12
Border compliance (US\$)	0
Time to import	
Documentary compliance (hours) Border compliance (hours)	1 19
Cost to import	
Documentary compliance (US\$)	57
Border compliance (US\$)	266
Enforcing contracts (rank)	30
Score for enforcing contracts (0–100) Time (days)	69.13 385
Cost (% of claim value)	23.6
Quality of judicial processes index (0–18)	10.0
Resolving insolvency (rank)	44
Score for resolving insolvency (0-100)	65.69
Time (years)	0.8
Cost (% of estate) Recovery rate (cents on the dollar)	5.0 87.2
Strength of insolvency framework index (0–16)	6.0
GNI per capita (US\$)	12,870
Population	9,781,127
Trading across borders (rank)	1
Score for trading across borders (0–100) Time to export	100.00
Documentary compliance (hours)	1
Border compliance (hours)	0
Cost to export Documentary compliance (US\$)	0
Border compliance (US\$)	0
Time to import	4
Documentary compliance (hours) Border compliance (hours)	1 0
Cost to import	
Documentary compliance (US\$) Border compliance (US\$)	0
Border compilance (054)	0
Enforcing contracts (rank)	22
Score for enforcing contracts (0–100) Time (days)	70.98 605
Cost (% of claim value)	15.0
Quality of judicial processes index (0–18)	12.5
Resolving insolvency (rank)	65
Score for resolving insolvency (0–100)	55.03
Time (years)	2.0
	1 / -
Cost (% of estate) Recovery rate (cents on the dollar)	14.5 44.2

Note: Most indicator sets refer to a case scenario in the largest business city of an economy, though for 11 economies the data are a population-weighted average for the two largest business cities. For some indicators a result of "no practice" may be recorded for an economy; see the data notes for more details. In starting a business, procedures (number), time (days) and cost (% of income per capita) are calculated as the average of both men and women. For the postfiling index, a result of "no applicable" may be recorded for an economy.

✓ Reform making it ea

	ICELAND Fase of doing business rank (1–190)	21		OECD hi Ease of d
	Ease of doing business rank (1–190)			
	Score for starting a business (0–100)	59 90.72		Getting of Score for g
	Procedures (number)	5		Strength o
	Time (days) Cost (% of income per capita)	11.5 1.7		Depth of c Credit bure
	Minimum capital (% of income per capita)	6.7		Credit regi
	Dealing with construction permits (rank)	71		Protectin
	Score for dealing with construction permits (0–100) Procedures (number)	71.64 17		Score for p Extent of c
	Time (days)	84		Extent of c
	Cost (% of warehouse value) Building quality control index (0–15)	0.4 8.0		Ease of sha Extent of s Extent of c
	Getting electricity (rank) Score for getting electricity (0–100)	13 92.24		Extent of c
	Procedures (number)	4		Paying ta
	Time (days) Cost (% of income per capita)	22 9.3		Score for p Payments
	Reliability of supply and transparency of tariffs index (0–8)	7		Time (hour Total tax a
	Registering property (rank)	15		Postfiling i
	Score for registering property (0–100) Procedures (number)	86.61 3		
	Time (days)	3.5		
	Cost (% of property value) Quality of land administration index (0–30)	3.6 26.5		
	INDIA			South A
	Ease of doing business rank (1–190) Starting a business (rank)	77 137		Ease of d
	Score for starting a business (0–100)	80.96		Score for g
	Procedures (number)	10		Strength o
	Time (days) Cost (% of income per capita)	16.5 14.4		Depth of c Credit bure
	Minimum capital (% of income per capita)	0.0		Credit regi
	Dealing with construction permits (rank)	52 73.81		Protectin Score for p
	Score for dealing with construction permits (0–100) Procedures (number)	17.9		Extent of c
	Time (days)	94.8 5.4		Extent of c Ease of sha
	Cost (% of warehouse value) Building quality control index (0–15)	14.0		Extent of s
	Getting electricity (rank)	24		Extent of c Extent of c
	Score for getting electricity (0–100) Procedures (number)	89.15 3.5		Paying ta
	Time (days)	55	Ť.	Score for p
	Cost (% of income per capita) Reliability of supply and transparency of tariffs index (0–8)	29.5 6.5		Payments (Time (hour Total tax a
	Registering property (rank)	166 43.55		Postfiling i
	Score for registering property (0–100) Procedures (number)	43.55		
	Time (days)	69.1		
	Cost (% of property value) Quality of land administration index (0–30)	8.3 8.7		
	INDONESIA			East Asia
	Ease of doing business rank (1–190)	73		Ease of d
				Getting o
	Starting a business (rank) Score for starting a business (0–100)	134	~	Score for o
	Score for starting a business (0–100) Procedures (number)	81.22 10	~	Score for g Strength o
	Score for starting a business (0-100) Procedures (number) Time (days)	81.22 10 19.6	~	Strength o Depth of c
•	Score for starting a business (0–100) Procedures (number)	81.22 10	~	Strength o
	Score for starting a business (0–100) Procedures (number) Time (days) Cost (% of income per capita) Minimum capital (% of income per capita) Dealing with construction permits (rank)	81.22 10 19.6 6.1 0.0 112	~	Strength o Depth of c Credit bure Credit regi Protectin
	Score for starting a business (0–100) Procedures (number) Time (days) Cost (% of income per capita) Minimum capital (% of income per capita)	81.22 10 19.6 6.1 0.0	~	Strength o Depth of c Credit bure Credit regi
	Score for starting a business (0–100) Procedures (number) Time (days) Cost (% of income per capita) Minimum capital (% of income per capita) Dealing with construction permits (rank) Score for dealing with construction permits (0–100) Procedures (number) Time (days)	81.22 10 19.6 6.1 0.0 112 66.57 17 200.1	v	Strength o Depth of c Credit bure Credit regi Protectin Score for p Extent of c Extent of c
	Score for starting a business (0–100) Procedures (number) Time (days) Cost (% of income per capita) Minimum capital (% of income per capita) Dealing with construction permits (rank) Score for dealing with construction permits (0–100) Procedures (number) Time (days) Cost (% of warehouse value)	81.22 10 19.6 6.1 0.0 112 66.57 17 200.1 4.4	<i>·</i>	Strength o Depth of c Credit burg Credit regi Protectin Score for p Extent of c Extent of c Ease of sha
	Score for starting a business (0–100) Procedures (number) Time (days) Cost (% of income per capita) Minimum capital (% of income per capita) Dealing with construction permits (rank) Score for dealing with construction permits (0–100) Procedures (number) Time (days) Cost (% of warehouse value) Building quality control index (0–15)	81.22 10 19.6 6.1 0.0 112 66.57 17 200.1 4.4 13.0	· ·	Strength o Depth of c Credit bure Credit regi Protectin Score for p Extent of c Extent of c Extent of s Extent of c
•	Score for starting a business (0–100) Procedures (number) Time (days) Cost (% of income per capita) Minimum capital (% of income per capita) Dealing with construction permits (rank) Score for dealing with construction permits (0–100) Procedures (number) Time (days) Cost (% of warehouse value) Building quality control index (0–15) Getting electricity (rank) Score for getting electricity (0–100)	81.22 10 19.6 6.1 0.0 112 66.57 17 200.1 4.4 13.0 33 86.38		Strength o Depth of c Credit burg Credit regi Protectin Score for p Extent of c Extent of c Extent of s Extent of c Extent of c
	Score for starting a business (0–100) Procedures (number) Time (days) Cost (% of income per capita) Minimum capital (% of income per capita) Dealing with construction permits (rank) Score for dealing with construction permits (0–100) Procedures (number) Time (days) Cost (% of warehouse value) Building quality control index (0–15) Getting electricity (rank) Score for getting electricity (0–100) Procedures (number)	81.22 10 19.6 6.1 0.0 112 66.57 17 200.1 4.4 13.0 33 86.38 4		Strength o Depth of c Credit burk Credit regi Protectin Score for p Extent of c Extent of c Extent of c Extent of c Extent of c Extent of c Extent of c
	Score for starting a business (0–100) Procedures (number) Time (days) Cost (% of income per capita) Minimum capital (% of income per capita) Dealing with construction permits (nank) Score for dealing with construction permits (0–100) Procedures (number) Time (days) Cost (% of warehouse value) Building quality control index (0–15) Getting electricity (nank) Score for getting electricity (0–100) Procedures (number) Time (days) Cost (% of income per capita)	81.22 10 19.6 6.1 0.0 112 66.57 17 200.1 4.4 13.0 33 86.38		Strength o Depth of c Credit burg Credit regi Protectin Score for p Extent of c Extent of c Extent of s Extent of c Extent of c
	Score for starting a business (0–100) Procedures (number) Time (days) Cost (% of income per capita) Minimum capital (% of income per capita) Dealing with construction permits (rank) Score for dealing with construction permits (0–100) Procedures (number) Time (days) Cost (% of warehouse value) Building quality control index (0–15) Getting electricity (rank) Score for getting electricity (0–100) Procedures (number) Time (days)	81.22 10 19.6 6.1 0.0 112 66.57 17 200.1 4.4 13.0 33 86.38 4 34		Strength o Depth of c Credit burk Credit regi Protectin Score for p Extent of c Extent of c
•	Score for starting a business (0–100) Procedures (number) Time (days) Cost (% of income per capita) Minimum capital (% of income per capita) Dealing with construction permits (rank) Score for dealing with construction permits (0–100) Procedures (number) Time (days) Cost (% of warehouse value) Building quality control index (0–15) Getting electricity (rank) Score for getting electricity (0–100) Procedures (number) Time (days) Cost (% of income per capita) Reliability of supply and transparency of tariffs index (0–8) Registering property (rank)	81.22 10 19.6 6.1 0.0 112 66.57 17 200.1 4.4 13.0 33 86.38 4 4 34 252.8 5.8 100		Strength o Depth of c Credit burk Credit regi Protectin Score for p Extent of c Extent of c
	Score for starting a business (0–100) Procedures (number) Time (days) Cost (% of income per capita) Minimum capital (% of income per capita) Dealing with construction permits (rank) Score for dealing with construction permits (0–100) Procedures (number) Time (days) Cost (% of warehouse value) Building quality control index (0–15) Getting electricity (rank) Score for getting electricity (0–100) Procedures (number) Time (days) Cost (% of income per capita) Reliability of supply and transparency of tariffs index (0–8) Registering property (rank) Score for registering property (0–100) Procedures (number)	81.22 10 19.6 6.1 0.0 112 66.57 17 200.1 4.4 13.0 33 86.38 4 34 252.8 5.8 100 61.67 5		Strength o Depth of c Credit bury Credit tregit Protectin Score for p Extent of c Extent o
	Score for starting a business (0–100) Procedures (number) Time (days) Cost (% of income per capita) Minimum capital (% of income per capita) Dealing with construction permits (rank) Score for dealing with construction permits (0–100) Procedures (number) Time (days) Cost (% of warehouse value) Building quality control index (0–15) Getting electricity (rank) Score for getting electricity (0–100) Procedures (number) Time (days) Cost (% of income per capita) Reliability of supply and transparency of tariffs index (0–8) Registering property (rank) Score for registering property (0–100)	81.22 10 19.6 6.1 0.0 112 66.57 17 200.1 4.4 13.0 33 86.38 4 34 252.8 5.8 100 61.67		Strength o Depth of c Credit bury Credit tregit Protectin Score for p Extent of c Extent o

		Reform making it	easie
	OECD high income Ease of doing business score (0–100)	79.35	
	Getting credit (rank)	73	
	Score for getting credit (0–100)	60.00	
	Strength of legal rights index (0–12) Depth of credit information index (0–8)	5 7	
	Credit bureau coverage (% of adults)	100.0	
	Credit registry coverage (% of adults)	0.0	
	Protecting minority investors (rank)	30	
	Score for protecting minority investors (0–100) Extent of disclosure index (0–10)	70.00 7	
	Extent of director liability index (0-10)	5	
	Ease of shareholder suits index (0–10) Extent of shareholder rights index (0–10)	8	
	Extent of ownership and control index (0-10)	7	
	Extent of corporate transparency index (0–10)	9	
	Paying taxes (rank)	33	
	Score for paying taxes (0–100) Payments (number per year)	84.64 21	
	Time (hours per year)	140	
	Total tax and contribution rate (% of profit) Postfiling index (0–100)	29.4 87.20	
		07.20	
	South Asia	67.00	
	Ease of doing business score (0–100)	67.23	
~	Getting credit (rank) Score for getting credit (0–100)	22 80.00	~
	Strength of legal rights index (0-12)	9	
	Depth of credit information index (0–8) Credit bureau coverage (% of adults)	7 55.9	
	Credit registry coverage (% of adults)	0.0	
	Protecting minority investors (rank)	7	
	Score for protecting minority investors (0–100)	80.00	
	Extent of disclosure index (0–10) Extent of director liability index (0–10)	8 7	
	Ease of shareholder suits index (0-10)	7	
	Extent of shareholder rights index (0–10) Extent of ownership and control index (0–10)	10 8	
	Extent of corporate transparency index (0–10)	8	
~	Paying taxes (rank)	121	
	Score for paying taxes (0-100)	65.36	
	Payments (number per year) Time (hours per year)	11.9 275.4	
	Total tax and contribution rate (% of profit)	52.1	
	Postfiling index (0–100)	49.31	
_	East Asia & Pacific	67.96	
	Ease of doing business score (U-100)	67.96	
~	Getting credit (rank) Score for getting credit (0–100)	70.00	
	Strength of legal rights index (0–12) Depth of credit information index (0–8)	6 8	
	Credit bureau coverage (% of adults)	8 38.1	
	Credit registry coverage (% of adults)	58.2	
	Protecting minority investors (rank)	51	
	Score for protecting minority investors (0–100) Extent of disclosure index (0–10)	63.33 10	
	Extent of director liability index (0–10)	5	
	Ease of shareholder suits index (0–10)	2	
	Extent of shareholder rights index (0–10) Extent of ownership and control index (0–10)	7 7	
	Extent of corporate transparency index (0-10)	7	
	Paying taxes (rank)	112	
	Score for paying taxes (0–100) Payments (number per year)	68.03 43	
	Payments (number per year) Time (hours per year)	207.5	
	Total tax and contribution rate (% of profit) Postfiling index (0–100)	30.1 68.82	
		00.82	

easie	r to do business X Change making it more diffic	
	GNI per capita (US\$) Population	60,830 341,284
	Trading across borders (rank) Score for trading across borders (0–100)	53 86.71
	Time to export Documentary compliance (hours) Border compliance (hours)	2
	Cost to export Documentary compliance (US\$) Border compliance (US\$)	40 365
	Time to import Documentary compliance (hours) Border compliance (hours)	305 3 24
	Cost to import Documentary compliance (US\$) Border compliance (US\$)	0 365
	Enforcing contracts (rank)	31
	Score for enforcing contracts (0–100) Time (days) Cost (% of claim value) Quality of judicial processes index (0–18)	69.10 417 9.0 7.5
	Resolving insolvency (rank) Score for resolving insolvency (0–100)	12 81.85
	Time (years) Cost (% of estate) Recovery rate (cents on the dollar)	1.0 3.5 85.3
	Strength of insolvency framework index (0–16) GNI per capita (US\$)	11.5 1,820
	Population	1,339,180,127
~	Trading across borders (rank) Score for trading across borders (0–100) Time to export	80 77.46
	Documentary compliance (hours) Border compliance (hours) <i>Cost to export</i>	14.5 66.2
	Documentary compliance (US\$) Border compliance (US\$) <i>Time to import</i>	77.7 251.6
	Documentary compliance (hours) Border compliance (hours) <i>Cost to import</i>	29.7 96.7
	Documentary compliance (US\$) Border compliance (US\$)	100 331
	Enforcing contracts (rank) Score for enforcing contracts (0–100)	163 41.19
	Cost (% of claim value) Quality of judicial processes index (0–18)	1,445 31.0 10.5
	Resolving insolvency (rank)	108
	Score for resolving insolvency (0–100) Time (years)	40.84 4.3
	Cost (% of estate) Recovery rate (cents on the dollar)	9.0 26.5
	Strength of insolvency framework index (0–16)	8.5
	GNI per capita (US\$) Population	3,540 263,991,379
	Trading across borders (rank) Score for trading across borders (0–100)	116 67.27
	Time to export Documentary compliance (hours) Border compliance (hours)	61.3 53.3
	Cost to export Documentary compliance (US\$) Border compliance (US\$)	138.8 253.7
	Time to import Documentary compliance (hours) Border compliance (hours)	106.2 99.4
	Cost to import Documentary compliance (US\$) Border compliance (US\$)	164.4 382.6
	Enforcing contracts (rank)	146
	Score for enforcing contracts (0–100) Time (days)	47.23 403.2
	Cost (% of claim value) Quality of judicial processes index (0–18)	70.3 7.9
	Resolving insolvency (rank) Score for resolving insolvency (0–100)	36 67.89
	Time (years) Cost (% of estate)	1.1 21.6
	Recovery rate (cents on the dollar) Strength of insolvency framework index (0–16)	65.2 10.5

IRAN, ISLAMIC REP. Ease of doing business rank (1–190)	128	Middle Eas Ease of doin
-		
Starting a business (rank) Score for starting a business (0–100)	173 67.79	Getting cred Score for getti
Procedures (number)	10.5	Strength of leg
Time (days) Cost (% of income per capita)	72.5 1.2	Depth of credi Credit bureau
Minimum capital (% of income per capita)	0.0	Credit registry
Dealing with construction permits (rank)	86	Protecting m
Score for dealing with construction permits (0–100) Procedures (number)	69.11 16	Score for prote Extent of discl
Time (days)	130	Extent of direc
Cost (% of warehouse value) Building quality control index (0–15)	6.6 12.5	Ease of shareh Extent of share
		Extent of own
Getting electricity (rank) Score for getting electricity (0–100)	108 68.86	Extent of corp
Procedures (number)	6	Paying taxes
Time (days) Cost (% of income per capita)	77 923.1	Score for payir Payments (nur
Reliability of supply and transparency of tariffs index (0–8)	5	Time (hours pe
Registering property (rank)	90	Total tax and Postfiling inde
Score for registering property (0–100)	63.98	J
Procedures (number) Time (days)	6 31	
Cost (% of property value)	5.7	
Quality of land administration index (0–30)	15.0	
IRAQ Ease of doing business rank (1–190)	171	Middle Eas Ease of doin
Starting a business (rank)	155	Getting cred
Score for starting a business (0–100)	76.55	Score for getti
Procedures (number) Time (days)	8.5 26.5	Strength of leg Depth of credi
Cost (% of income per capita)	38.8	Credit bureau
Minimum capital (% of income per capita)	16.6	Credit registry
Dealing with construction permits (rank)	103	Protecting m
Score for dealing with construction permits (0–100) Procedures (number)	67.64 11	Score for prote Extent of discl
Time (days)	167	Extent of direc
Cost (% of warehouse value) Building quality control index (0–15)	0.3 5.5	Ease of shareh Extent of share
	5.5	Extent of own
Getting electricity (rank)		
	126 61 73	Extent of corp
Score for getting electricity (0–100) Procedures (number)	61.73 5	Paying taxes
Score for getting electricity (0–100) Procedures (number) Time (days)	61.73	Paying taxes Score for paying
Score for getting electricity (0–100) Procedures (number)	61.73 5 51	Paying taxes Score for payin Payments (nur Time (hours pe
Score for getting electricity (0–100) Procedures (number) Time (days) Cost (% of income per capita) Reliability of supply and transparency of tariffs index (0–8)	61.73 5 51 436.8	Paying taxes Score for payin Payments (nur
Score for getting electricity (0–100) Procedures (number) Time (days) Cost (% of income per capita) Reliability of supply and transparency of tariffs index (0–8) Registering property (rank) Score for registering property (0–100)	61.73 5 51 436.8 0 113 57.74	Paying taxes Score for payin Payments (nur Time (hours pu Total tax and
Score for getting electricity (0–100) Procedures (number) Time (days) Cost (% of income per capita) Reliability of supply and transparency of tariffs index (0–8) Registering property (rank)	61.73 5 51 436.8 0 113	Paying taxes Score for payin Payments (nur Time (hours per Total tax and
Score for getting electricity (0–100) Procedures (number) Time (days) Cost (% of income per capita) Reliability of supply and transparency of tariffs index (0–8) Registering property (rank) Score for registering property (0–100) Procedures (number) Time (days) Cost (% of property value)	61.73 5 51 436.8 0 113 57.74 5 51 7.0	Paying taxes Score for payin Payments (nur Time (hours per Total tax and
Score for getting electricity (0–100) Procedures (number) Time (days) Cost (% of income per capita) Reliability of supply and transparency of tariffs index (0–8) Registering property (rank) Score for registering property (0–100) Procedures (number) Time (days) Cost (% of property value) Quality of land administration index (0–30)	61.73 5 51 436.8 0 113 57.74 5 51	Paying taxes Score for payin Payments (nur Time (hours pe Total tax and o Postfiling inde
Score for getting electricity (0–100) Procedures (number) Time (days) Cost (% of income per capita) Reliability of supply and transparency of tariffs index (0–8) Registering property (rank) Score for registering property (0–100) Procedures (number) Time (days) Cost (% of property value)	61.73 5 51 436.8 0 113 57.74 5 51 7.0	Paying taxes Score for payin Payments (nur Time (hours per Total tax and
Score for getting electricity (0–100) Procedures (number) Time (days) Cost (% of income per capita) Reliability of supply and transparency of tariffs index (0–8) Registering property (rank) Score for registering property (0–100) Procedures (number) Time (days) Cost (% of property value) Quality of land administration index (0–30) IRELAND	61.73 5 51 436.8 0 113 57.74 5 51 7.0 10.5	Paying taxes Score for payin Payments (nur Time (hours pr Total tax and or Postfiling inde
Score for getting electricity (0–100) Procedures (number) Time (days) Cost (% of income per capita) Reliability of supply and transparency of tariffs index (0–8) Registering property (rank) Score for registering property (0–100) Procedures (number) Time (days) Cost (% of property value) Quality of land administration index (0–30) IRELAND Ease of doing business rank (1–190) Starting a business (rank) Score for starting a business (0–100)	61.73 5 51 436.8 0 113 57.74 5 51 7.0 10.5 23 10 95.91	Paying taxes Score for payin Payments (nur Time (hours pe Total tax and Postfiling inde OECD high Ease of doin Getting cred Score for getti
Score for getting electricity (0–100) Procedures (number) Time (days) Cost (% of income per capita) Reliability of supply and transparency of tariffs index (0–8) Registering property (rank) Score for registering property (0–100) Procedures (number) Time (days) Cost (% of property value) Quality of land administration index (0–30) IRELAND Ease of doing business rank (1–190) Starting a business (rank)	61.73 5 51 436.8 0 113 57.74 5 51 7.0 10.5 23 10	Paying taxes Score for payin Payments (nur Time (hours pr Total tax and e Postfiling inde OECD high Ease of doin
Score for getting electricity (0–100) Procedures (number) Time (days) Cost (% of income per capita) Reliability of supply and transparency of tariffs index (0–8) Registering property (rank) Score for registering property (0–100) Procedures (number) Time (days) Cost (% of property value) Quality of land administration index (0–30) IRELAND Ease of doing business rank (1–190) Starting a business (rank) Score for starting a business (0–100) Procedures (number) Time (days) Cost (% of income per capita)	61.73 5 51 436.8 0 113 57.74 5 51 7.0 10.5 23 10 95.91 3 5 0.1	Paying taxes Score for payin Payments (nur Time (hours per Total tax and Postfiling inde Postfiling inde OECD hight Ease of doin Getting cred Score for getti Strength of leg Depth of credi Credit bureau
Score for getting electricity (0–100) Procedures (number) Time (days) Cost (% of income per capita) Reliability of supply and transparency of tariffs index (0–8) Registering property (rank) Score for registering property (0–100) Procedures (number) Time (days) Cost (% of property value) Quality of land administration index (0–30) IRELAND Ease of doing business rank (1–190) Starting a business (rank) Score for starting a business (0–100) Procedures (number) Time (days)	61.73 5 51 436.8 0 113 57.74 5 51 7.0 10.5 23 10 95.91 3 5	Paying taxes Score for payin Payments (nur Time (hours pr Total tax and or Postfiling inde OECD high Ease of doin Getting cred Score for getti Strength of leg Depth of credi
Score for getting electricity (0–100) Procedures (number) Time (days) Cost (% of income per capita) Reliability of supply and transparency of tariffs index (0–8) Registering property (rank) Score for registering property (0–100) Procedures (number) Time (days) Cost (% of property value) Quality of land administration index (0–30) IRELAND Ease of doing business rank (1–190) Starting a business (rank) Score for starting a business (0–100) Procedures (number) Time (days) Cost (% of income per capita) Minimum capital (% of income per capita) Dealing with construction permits (rank)	61.73 5 51 436.8 0 113 57.74 5 51 7.0 10.5 23 10 95.91 3 5 0.1 0.0 28	Paying taxes Score for payin Payments (nur Time (hours pr Total tax and Postfiling inde OECD high Ease of doin Getting cred Score for getti Strength of lee Depth of cred Credit bureau Credit tregistry Protecting m
Score for getting electricity (0–100) Procedures (number) Time (days) Cost (% of income per capita) Reliability of supply and transparency of tariffs index (0–8) Registering property (rank) Score for registering property (0–100) Procedures (number) Time (days) Cost (% of property value) Quality of land administration index (0–30) IRELAND Ease of doing business rank (1–190) Storing a business (rank) Score for starting a business (0–100) Procedures (number) Time (days) Cost (% of income per capita) Minimum capital (% of income per capita)	61.73 5 5 1 436.8 0 113 57.74 5 5 1 7.0 10.5 23 10 95.91 3 5 0.1 0.0	Paying taxes Score for payin Payments (nur Time (hours pe Total tax and of Postfiling inde OECD high Ease of doine Cetting cred Score for getti Strength of leg Depth of credi Credit bureau Credit registry
Score for getting electricity (0–100) Procedures (number) Time (days) Cost (% of income per capita) Reliability of supply and transparency of tariffs index (0–8) Registering property (rank) Score for registering property (0–100) Procedures (number) Time (days) Cost (% of property value) Quality of land administration index (0–30) IRELAND Ease of doing business rank (1–190) Starting a business (rank) Score for starting a business (0–100) Procedures (number) Time (days) Cost (% of income per capita) Minimum capital (% of income per capita) Dealing with construction permits (0–100) Procedures (number) Time (days) Score for dealing with construction permits (0–100) Procedures (number)	61.73 5 5 1 436.8 0 113 57.74 5 5 1 7.0 10.5 23 10 95.91 3 5 0.1 0.0 28 77.49 21 0 10.5	Paying taxes Score for payin Payments (nur Time (hours per Total tax and Postfiling inde Postfiling inde OECD high Ease of doin Getting cred Score for getti Strength of leed Credit bureau Credit tureau Credit registry Protecting m Score for protect Extent of direc
Score for getting electricity (0–100) Procedures (number) Time (days) Cost (% of income per capita) Reliability of supply and transparency of tariffs index (0–8) Registering property (rank) Score for registering property (0–100) Procedures (number) Time (days) Cost (% of property value) Quality of land administration index (0–30) IRELAND Ease of doing business rank (1–190) Starting a business (rank) Score for starting a business (0–100) Procedures (number) Time (days) Cost (% of income per capita) Minimum capital (% of income per capita) Dealing with construction permits (rank) Score for dealing with construction permits (value) Store for dealing with construction permits (value) Score for	61.73 5 51 436.8 0 113 57.74 5 51 7.0 10.5 23 10 95.91 3 5 0.1 0.0 28 77.49 10	Paying taxes Score for payin Payments (nur Time (hours pe Total tax and of Postfiling inde Destfiling inde Cector paying Score for getti Strength of leg Depth of credi Credit bureau Credit registry Protecting m Score for prote Extent of disc
Score for getting electricity (0–100) Procedures (number) Time (days) Cost (% of income per capita) Reliability of supply and transparency of tariffs index (0–8) Registering property (rank) Score for registering property (0–100) Procedures (number) Time (days) Cost (% of property value) Quality of land administration index (0–30) IRELAND Ease of doing business rank (1–190) Starting a business (rank) Score for starting a business (0–100) Procedures (number) Time (days) Cost (% of income per capita) Minimum capital (% of income per capita) Dealing with construction permits (nank) Score for dealing with construction permits (0–100) Procedures (number) Time (days) Cost (% of warehouse value) Building quality control index (0–15)	61.73 5 5 1 436.8 0 113 57.74 5 5 1 7.0 10.5 23 10 95.91 3 5 0.1 0.0 28 77.49 5 0.1 0.0 28 77.49 5 5 1 10 95.91 3 5 5 1 10 95.91 10 10 95.91 10 95.91 10 10 95.91 10 95.91 10 10 95.91 10 10 95.91 10 10 10 10 10 10 10 10 10 10 10 10 10	Paying taxes Score for payin Payments (nur Time (hours pr Total tax and Postfiling inde OECD high Ease of doin Getting cred Score for getti Strength of lee Depth of credi Credit bureau Credit tureau Credit registry Protecting m Score for prote Extent of disc Extent of disc Extent of share Extent of share Extent of share
Score for getting electricity (0–100) Procedures (number) Time (days) Cost (% of income per capita) Reliability of supply and transparency of tariffs index (0–8) Registering property (rank) Score for registering property (0–100) Procedures (number) Time (days) Cost (% of property value) Quality of land administration index (0–30) IRELAND Ease of doing business rank (1–190) Starting a business (0–100) Procedures (number) Time (days) Cost (% of income per capita) Minimum capital (% of income per capita) Dealing with construction permits (rank) Score for dealing with construction permits (0–100) Procedures (number) Time (days) Cost (% of income per capita)	61.73 5 5 1 436.8 0 113 57.74 5 5 1 7.0 10.5 23 10 95.91 3 5 0.1 0.0 28 77.49 10 149.5 2 4.2	Paying taxes Score for payin Payments (nur Time (hours pe Total tax and of Postfiling inde Destfiling inde Destfiling inde Score for getti Strength of leg Depth of credi Credit bureau Credit registry Protecting m Score for prote Extent of disc Extent of disc Extent of disc Extent of disc Extent of disc Extent of disc
Score for getting electricity (0–100) Procedures (number) Time (days) Cost (% of income per capita) Reliability of supply and transparency of tariffs index (0–8) Registering property (rank) Score for registering property (0–100) Procedures (number) Time (days) Cost (% of property value) Quality of land administration index (0–30) IRELAND Ease of doing business rank (1–190) Starting a business (rank) Score for starting a business (0–100) Procedures (number) Time (days) Cost (% of income per capita) Minimum capital (% of income per capita) Dealing with construction permits (rank) Score for dealing with construction permits (0–100) Procedures (number) Time (days) Cost (% of warehouse value) Building quality control index (0–15) Getting electricity (0–100) Procedures (number)	61.73 5 5 1 436.8 0 113 57.74 5 5 1 7.0 10.5 23 10 95.91 3 5 0.1 0.0 95.91 3 5 0.1 0.0 28 77.49 5.0 10 95.91 3 5 0.1 0.0 95.91 3 5 5 1 7.0 10.5 9 5 9 1 7.0 10.5 9 10 95.91 10 10 95.91 10 10 95.91 10 10 95.91 10 10 95.91 10 10 95.91 10 10 95.91 10 10 10 10 10 10 10 10 10 10 10 10 10	Paying taxes Score for payin Payments (nur Time (hours pay Total tax and Postfiling inde Postfiling inde CECD high Ease of doin Getting cred Score for getti Strength of lee Depth of credi Credit bureau Credit registry Protecting m Score for prote Extent of disc Extent of disc Extent of shar Extent of shar Extent of shar Extent of som
Score for getting electricity (0–100) Procedures (number) Time (days) Cost (% of income per capita) Reliability of supply and transparency of tariffs index (0–8) Registering property (rank) Score for registering property (0–100) Procedures (number) Time (days) Cost (% of property value) Quality of land administration index (0–30) IRELAND Ease of doing business rank (1–190) Starting a business (0–100) Procedures (number) Time (days) Cost (% of income per capita) Minimum capital (% of income per capita) Minimum capital (% of income per capita) Dealing with construction permits (0–100) Procedures (number) Time (days) Cost (% of warehouse value) Building quality control index (0–15) Setting electricity (rank) Score for getting electricity (0–100)	61.73 5 5 1 436.8 0 113 57.74 5 5 1 7.0 10.5 23 0 10 95.91 3 5 0.1 0.0 28 77.49 10 149.5 4.2 13.0 43	Paying taxes Score for payin Payments (nur Time (hours pe Total tax and i Postfiling inde Destfiling inde Cecche for getti Strength of leg Depth of credi Credit bureau Credit registry Protecting m Score for prott Extent of disc Extent of disc Extent of share Extent of share Extent of share Extent of share Extent of corp
Score for getting electricity (0–100) Procedures (number) Time (days) Cost (% of income per capita) Reliability of supply and transparency of tariffs index (0–8) Registering property (rank) Score for registering property (0–100) Procedures (number) Time (days) Cost (% of property value) Quality of land administration index (0–30) IRELAND Ease of doing business rank (1–190) Starting a business (rank) Score for starting a business (0–100) Procedures (number) Time (days) Cost (% of income per capita) Minimum capital (% of income per capita) Dealing with construction permits (rank) Score for dealing with construction permits (0–100) Procedures (number) Time (days) Cost (% of warehouse value) Building quality control index (0–15) Getting electricity (rank) Score for getting electricity (0–100) Procedures (number) Time (days)	61.73 5 5 1 436.8 0 113 57.74 5 5 5 1 7.0 10.5 23 23 23 23 23 23 23 23	Paying taxes Score for payin Payments (nur Time (hours pay Total tax and Postfiling inde Postfiling inde CECD high Ease of doin Getting cred Score for getti Strength of lee Depth of credi Credit bureau Credit registry Protecting m Score for prote Extent of disc Extent of disc Extent of shar Extent of shar Extent of shar Extent of shar Extent of shar Extent of corp Paying taxes Score for payin Payments (nur Time (hours pa
Score for getting electricity (0–100) Procedures (number) Time (days) Cost (% of income per capita) Reliability of supply and transparency of tariffs index (0–8) Registering property (rank) Score for registering property (0–100) Procedures (number) Time (days) Cost (% of property value) Quality of land administration index (0–30) IRELAND Ease of doing business rank (1–190) Starting a business (rank) Score for starting a business (0–100) Procedures (number) Time (days) Cost (% of income per capita) Minimum capital (% of income per capita) Dealing with construction permits (0–100) Procedures (number) Time (days) Cost (% of warehouse value) Building quality control index (0–15) Setting electricity (rank) Score for getting electricity (0–100) Procedures (number) Time (days) Cost (% of wincome per capita)	61.73 5 5 1 436.8 0 113 57.74 5 5 1 7.0 10.5 23 10 95.91 3 5 0.1 0.0 28 77.49 10 149.5 4.2 13.0 28 77.49 10 149.5 8 5 4.2 13.0 43 84.24 5 5 5 5 5 1 43 6 8 5 1 1 7.7 4 5 5 1 7.0 10.5 7.7 4 8 7.7 4 8 7.7 4 7.0 10.5 7.7 4 8 7.7 4 8 7.7 4 7.0 10.5 7.7 4 8 7.7 4 7.0 10.5 7.7 4 7.0 10.5 7.7 4 7.0 10.5 7.7 4 7.0 10.5 7.7 4 7.0 10.5 7.7 4 7.0 10.5 7.7 4 7.0 10.5 7.7 10 7.0 10.5 7.7 7.0 10.5 7.7 10 7.0 10.5 7.7 7.0 10.5 7.7 7.0 10.5 7.7 7.0 10.5 7.7 7.0 10.5 7.0 7.0 10.5 7.7 7.0 10.5 7.0 10.5 7.7 7.0 10.5 7.7 7.0 10.5 7.7 7.0 10.5 7.0 10.5 7.0 10.5 7.0 10.5 7.0 7.0 10.5 7.0 10.5 7.0 7.0 10.5 7.0 10.5 7.0 10.5 7.0 7.0 7.0 10.5 7.0 7.0 10.5 7.0 7.0 7.0 7.0 7.0 7.0 7.0 7.0 7.0 7.0	Paying taxes Score for payin Payments (nur Time (hours per Total tax and Postfiling inde Postfiling inde COECD high Ease of doin Getting cred Score for getti Strength of leg Depth of credi Credit bureau Credit registry Protecting m Score for prote Extent of disc Extent of disc Extent of disc Extent of disc Extent of share Extent of cown Extent of cown Extent of company Payments (nur
Score for getting electricity (0–100) Procedures (number) Time (days) Cost (% of income per capita) Registering property (rank) Score for registering property (0–100) Procedures (number) Time (days) Cost (% of property value) Quality of land administration index (0–30) IRELAND Ease of doing business rank (1–190) Starting a business (rank) Score for starting a business (0–100) Procedures (number) Time (days) Cost (% of income per capita) Minimum capital (% of income per capita) Dealing with construction permits (rank) Score for dealing with construction permits (0–100) Procedures (number) Time (days) Cost (% of warehouse value) Building quality control index (0–15) Getting electricity (n=10) Procedures (number) Time (days) Cost (% of income per capita) Registering property (rank) Score for getting electricity (0–100) Procedures (number) Time (days) Cost (% of income per capita) Registering property (rank) Score for getting electricity (0–100) Procedures (number) Time (days) Cost (% of income per capita) Registering property (rank) Score for centing electricity (n=100) Procedures (number) Time (days) Cost (% of income per capita) Reliability of supply and transparency of tariffs index (0–8) Registering property (rank) Score for registering property (0–100)	61.73 5 5 1 436.8 0 113 57.74 5 5 1 7.0 10.5 23 23 23 10 95.91 3 5 0.1 0.0 28 77.49 5 .01 0.0 28 77.49 5 .01 10 95.91 3 5 0.1 0.0 95.91 3 5 0.1 0.0 95.91 3 5 0.1 0.0 95.91 3 5 0.1 0 95.91 3 5 0.1 0.0 95.91 3 5 0.1 0.0 95.91 3 5 0.1 0.0 95.91 3 5 0.1 0.0 95.91 3 5 0.1 0.0 95.91 3 5 0.1 0.0 95.91 3 5 0.1 0.0 95.91 3 5 0.1 0.0 95.91 3 5 0.1 0.0 95.91 3 5 0.1 0.0 95.91 3 5 0.1 0.0 95.91 3 5 0.1 0.0 95.91 3 5 0.1 0.0 113 5 .0 10 5 .0 110 5 .0 10 .5 10 5 .0 10 .5 10 5 .0 110 5 .0 1 .0 10 .0 	Paying taxes Score for payin Payments (nur Time (hours pay Total tax and Postfiling inde OECD highh Ease of doin Getting cred Score for getti Strength of leg Depth of credi Credit bureau Credit registry Protecting m Score for prote Extent of disc Extent of disc Extent of disc Extent of disc Extent of own Extent of own Exte
Score for getting electricity (0–100) Procedures (number) Time (days) Cost (% of income per capita) Reliability of supply and transparency of tariffs index (0–8) Registering property (rank) Score for registering property (0–100) Procedures (number) Time (days) Cost (% of property value) Quality of land administration index (0–30) IRELAND Ease of doing business rank (1–190) Starting a business (nank) Score for starting a business (0–100) Procedures (number) Time (days) Cost (% of income per capita) Minimum capital (% of income per capita) Dealing with construction permits (rank) Score for dealing with construction permits (nank) Score for getting electricity (0–100) Procedures (number) Time (days) Cost (% of income per capita) Reliability of supply and transparency of tariffs index (0–8) Registering property (rank) Score for registering property (0–100) Procedures (number) Time (days)	61.73 5 51 436.8 0 113 57.74 5 51 7.0 10.5 23 10 95.91 3 5 0.1 0.0 28 77.49 10 149.5 0.1 0.0 28 77.49 10 105 4.2 13.0 43 84.24 55 48.3 8 64 69.63 5 31.5	Paying taxes Score for payin Payments (nur Time (hours pay Total tax and Postfiling inde OECD highh Ease of doin Getting cred Score for getti Strength of leg Depth of credi Credit bureau Credit registry Protecting m Score for prote Extent of disc Extent of disc Extent of disc Extent of disc Extent of own Extent of own Exte
Score for getting electricity (0–100) Procedures (number) Time (days) Cost (% of income per capita) Registering property (rank) Score for registering property (0–100) Procedures (number) Time (days) Cost (% of property value) Quality of land administration index (0–30) IRELAND Ease of doing business rank (1–190) Starting a business (rank) Score for starting a business (0–100) Procedures (number) Time (days) Cost (% of income per capita) Minimum capital (% of income per capita) Dealing with construction permits (rank) Score for dealing with construction permits (0–100) Procedures (number) Time (days) Cost (% of income per capita) Minimum capital (% of income per capita) Dealing with construction permits (rank) Score for dealing with construction permits (0–100) Procedures (number) Time (days) Cost (% of warehouse value) Building quality control index (0–15) Getting electricity (rank) Score for getting electricity (0–100) Procedures (number) Time (days) Cost (% of income per capita) Registering property (rank) Score for registering property (0–100) Procedures (number)	61.73 5 51 436.8 0 113 57.74 5 51 7.0 10.5 23 10 95.91 3 5 0.1 0.0 28 77.49 10 0.0 28 77.49 10 149.5 4.2 13.0 149.5 4.2 13.0 149.5 4.2 13.0 149.5 4.2 13.0 149.5 4.2 13.0 149.5 4.2 13.0 149.5 4.2 13.0 149.5 15.5 10.5	Paying taxes Score for paying Payments (nur Time (hours paying Postfiling inder Postfiling inder OECD hight Ease of doin Getting creet Score for getti Strength of leed Depth of creed Credit bureau Credit registry Protecting n Score for prote Extent of direc Extent of direc Extent of sharef Extent of sharef Extent of sharef Extent of som Extent of corp Paying taxes Score for paying Payments (nur Time (hours paying taxes)

x

•	Reform making it ease	ier to do business
East & North Africa loing business score (0–100)	56.98	GNI per capita (U Population
credit (rank)	99 🖌	 Trading across bord
getting credit (0–100)	50.00	Score for trading acros
of legal rights index (0–12) credit information index (0–8)	2	Time to export Documentary complia
eau coverage (% of adults)	58.3	Border compliance (ho
istry coverage (% of adults)	57.5	Cost to export
ig minority investors (rank)	173	Documentary complian Border compliance (US
protecting minority investors (0–100)	33.33	Time to import
disclosure index (0—10) director liability index (0—10)	7	Documentary complian Border compliance (ho
areholder suits index (0–10)	1	Cost to import
shareholder rights index (0–10) ownership and control index (0–10)	3	Documentary complian Border compliance (US
corporate transparency index (0–10)	2	bolder compliance (o.
axes (rank)	149	Enforcing contracts Score for enforcing contracts
paying taxes (0–100)	56.78	Time (days)
(number per year)	20	Cost (% of claim value
rs per year) and contribution rate (% of profit)	216 44.7	Quality of judicial proc
index (0–100)	7.96	Resolving insolven
		Score for resolving ins
		Time (years) Cost (% of estate)
		Recovery rate (cents o
		Strength of insolvency
East & North Africa loing business score (0–100)	44.72	GNI per capita (U Population
credit (rank)	186	Trading across bord
getting credit (0–100)	0.00	Score for trading acros
of legal rights index (0–12) credit information index (0–8)	0	Time to export Documentary complia
eau coverage (% of adults)	0.0	Border compliance (ho
istry coverage (% of adults)	1.1	Cost to export
ig minority investors (rank)	125	Documentary complian Border compliance (US
protecting minority investors (0–100)	46.67	Time to import
disclosure index (0—10) director liability index (0—10)	4	Documentary complian Border compliance (ho
areholder suits index (0–10)	5	Cost to import
shareholder rights index (0–10)	8 3	Documentary complian Border compliance (US
ownership and control index (0–10) corporate transparency index (0–10)	3	bolder compliance (o.
axes (rank)	129	Enforcing contracts
Daying taxes (0–100)	63.55	Score for enforcing co Time (days)
(number per year)	15	Cost (% of claim value
rs per year) and contribution rate (% of profit)	312 30.8	Quality of judicial proc
index (0–100)	21.43	Resolving insolven
		Score for resolving ins Time (years)
		Cost (% of estate)
		Recovery rate (cents o Strength of insolvency
igh income		GNI per capita (U
loing business score (0–100)	78.91	Population
credit (rank)	44	Trading across bord
getting credit (0–100) of legal rights index (0–12)	70.00 7	Score for trading acros Time to export
redit information index (0–8)	7	Documentary complia
eau coverage (% of adults)	100.0	Border compliance (ho
istry coverage (% of adults)	90.3	Cost to export Documentary complia
ig minority investors (rank)	15	Border compliance (US
protecting minority investors (0–100) disclosure index (0–10)	75.00	Time to import Documentary complia
director liability index (0–10)	8	Border compliance (ho
areholder suits index (0—10) shareholder rights index (0—10)	9 7	Cost to import Documentary complia
ownership and control index (0–10)	4	Border compliance (US
corporate transparency index (0–10)	8	
axes (rank)	4	 Enforcing contracts Score for enforcing contracts
paying taxes (0-100)	94.46	Time (days)
(number per year) rs per year)	9 82	Cost (% of claim value Quality of judicial proc
and contribution rate (% of profit)	26.0	
index (0–100)	92.93	Resolving insolvene Score for resolving ins
		Time (years)
		Cost (% of estate)
		Recovery rate (cents o

t easie	er to do business X Change making it more diffic	
	GNI per capita (US\$) Population	5,400 81,162,788
~	Trading across borders (rank) Score for trading across borders (0–100) Time to export	121 66.20
	Documentary compliance (hours) Border compliance (hours) Cost to export	33 101
	Documentary compliance (US\$) Border compliance (US\$) <i>Time to import</i>	60 415
	Documentary compliance (hours) Border compliance (hours) Cost to import	40 141
	Documentary compliance (US\$) Border compliance (US\$)	90 660
	Enforcing contracts (rank) Score for enforcing contracts (0–100)	89 58.21
	Time (days) Cost (% of claim value) Quality of judicial processes index (0–18)	505 19.3 5.0
	Resolving insolvency (rank) Score for resolving insolvency (0–100)	131 35.57
	Time (years) Cost (% of estate) Recovery rate (cents on the dollar) Strength of incolumna, framework index (0, 16)	1.5 15.0 37.1 5.0
	Strength of insolvency framework index (0–16) GNI per capita (US\$)	4,770
	Population	38,274,618
	Trading across borders (rank) Score for trading across borders (0–100) Time to export Documentary compliance (hours)	25.33
	Border compliance (hours) Cost to export Documentary compliance (US\$)	85
	Border compliance (US\$) Time to import Documentary compliance (hours)	1,118
	Cost to import Documentary compliance (US\$)	131
	Border compliance (US\$) Enforcing contracts (rank)	644
	Score for enforcing contracts (0–100) Time (days)	48.02
	Cost (% of claim value) Quality of judicial processes index (0–18)	28.1 1.5
	Resolving insolvency (rank) Score for resolving insolvency (0–100)	168 0.00
	Time (years) Cost (% of estate)	no practice no practice
	Recovery rate (cents on the dollar) Strength of insolvency framework index (0–16)	0.0 0.0
	GNI per capita (US\$) Population	55,290 4,813,608
	Trading across borders (rank)	52
	Score for trading across borders (0–100) <i>Time to export</i> Documentary compliance (hours)	87.25
	Border compliance (hours) <i>Cost to export</i> Documentary compliance (US\$)	24 75
	Border compliance (US\$) <i>Time to import</i> Documentary compliance (hours)	305 1
	Border compliance (hours) <i>Cost to import</i> Documentary compliance (US\$) Border compliance (US\$)	24 75 253
~	Enforcing contracts (rank) Score for enforcing contracts (0–100)	102 56.03
	Cost (% of claim value) Quality of judicial processes index (0–18)	650 26.9 7.5
	Resolving insolvency (rank) Score for resolving insolvency (0–100)	18 79.12
	Time (years) Cost (% of estate)	0.4 9.0
	Recovery rate (cents on the dollar) Strength of insolvency framework index (0–16)	86.0 10.5

Reform making it easier to do business X Change making it more difficult to do business

ISRAEL		OECD
Ease of doing business rank (1–190)	49	Ease of
Starting a business (rank) Score for starting a business (0–100)	45 92.35	Getting Score for
Procedures (number)	4	Strength
Time (days) Cost (% of income per capita)	12 2.8	Depth of Credit bu
Minimum capital (% of income per capita)	0.0	Credit re
Dealing with construction permits (rank)	41	Protect
Score for dealing with construction permits (0–100) Procedures (number)	75.10 13	Score for Extent of
Time (days)	207	Extent of
Cost (% of warehouse value) Building quality control index (0–15)	1.8 14.0	Ease of s Extent of Extent of
Getting electricity (rank) Score for getting electricity (0–100)	78 76,24	Extent of
Procedures (number)	5	Paying
Time (days) Cost (% of income per capita)	102 13.9	Score for Payment
Reliability of supply and transparency of tariffs index (0-8)	6	Time (ho Total tax
Registering property (rank)	89	Postfiling
Score for registering property (0–100) Procedures (number)	64.19 6	
Time (days)	37	
Cost (% of property value) Quality of land administration index (0–30)	7.2 19.0	
ITALY Ease of doing business rank (1–190)	51	OECD Ease of
Starting a business (rank)	67	Getting
Score for starting a business (0-100)	89.50	Score for
Procedures (number) Time (days)	6 6	Strength Depth of
Cost (% of income per capita)	14.1	Credit bu
Minimum capital (% of income per capita)	0.0	Credit re
Dealing with construction permits (rank)	104 67.39	Protect Score for
Score for dealing with construction permits (0–100) Procedures (number)	12	Extent of
Time (days) Cost (% of warehouse value)	227.5 3.5	Extent of Ease of s
Building quality control index (0–15)	11.0	Extent of
	1110	Enderse al
Getting electricity (rank)	37	Extent of Extent of
Score for getting electricity (0–100)	37 85.28	Extent of
Score for getting electricity (0–100) Procedures (number) Time (days)	37 85.28 4 82	
Score for getting electricity (0–100) Procedures (number)	37 85.28 4	Extent of X Paying Score for Payment Time (ho
Score for getting electricity (0–100) Procedures (number) Time (days) Cost (% of income per capita)	37 85.28 4 82 151.8	Extent of Paying Score for Payment
Score for getting electricity (0–100) Procedures (number) Time (days) Cost (% of income per capita) Reliability of supply and transparency of tariffs index (0–8) Registering property (rank) Score for registering property (0–100)	37 85.28 4 82 151.8 7 23 81.72	Extent of X Paying Score for Payment Time (ho Total tax
Score for getting electricity (0–100) Procedures (number) Time (days) Cost (% of income per capita) Reliability of supply and transparency of tariffs index (0–8) Registering property (rank)	37 85.28 4 82 151.8 7 23	Extent of X Paying Score for Payment Time (ho Total tax
Score for getting electricity (0–100) Procedures (number) Time (days) Cost (% of income per capita) Reliability of supply and transparency of tariffs index (0–8) Registering property (rank) Score for registering property (0–100) Procedures (number) Time (days) Cost (% of property value)	37 85.28 4 82 151.8 7 23 81.72 4 16 4.4	Extent of X Paying Score for Payment Time (ho Total tax
Score for getting electricity (0–100) Procedures (number) Time (days) Cost (% of income per capita) Reliability of supply and transparency of tariffs index (0–8) Registering property (rank) Score for registering property (0–100) Procedures (number) Time (days) Cost (% of property value) Quality of land administration index (0–30)	37 85.28 4 82 151.8 7 23 81.72 4 16	Extent of Y Paying the second seco
Score for getting electricity (0–100) Procedures (number) Time (days) Cost (% of income per capita) Reliability of supply and transparency of tariffs index (0–8) Registering property (rank) Score for registering property (0–100) Procedures (number) Time (days) Cost (% of property value)	37 85.28 4 82 151.8 7 23 81.72 4 16 4.4	Extent of X Paying Score for Payment Time (ho Total tax
Score for getting electricity (0–100) Procedures (number) Time (days) Cost (% of income per capita) Reliability of supply and transparency of tariffs index (0–8) Registering property (rank) Score for registering property (0–100) Procedures (number) Time (days) Cost (% of property value) Quality of land administration index (0–30) JAMAICA Ease of doing business rank (1–190) Starting a business (rank)	37 85.28 4 82 151.8 7 23 81.72 4 16 4.4 26.5 75 6	Extent of Y Paying Score for Payment Time (ho Total tax Postfiling Latin A Ease of Y Getting
Score for getting electricity (0–100) Procedures (number) Time (days) Cost (% of income per capita) Reliability of supply and transparency of tariffs index (0–8) Registering property (rank) Score for registering property (0–100) Procedures (number) Time (days) Cost (% of property value) Quality of land administration index (0–30) JAMAICA Ease of doing business rank (1–190)	37 85.28 4 82 151.8 7 23 81.72 4 16 4.4 26.5 75	Extent of Paying Score for Payment Time (ho Total tax Postfiling Latin A Ease of
Score for getting electricity (0–100) Procedures (number) Time (days) Cost (% of income per capita) Reliability of supply and transparency of tariffs index (0–8) Registering property (rank) Score for registering property (0–100) Procedures (number) Time (days) Cost (% of property value) Quality of land administration index (0–30) JAMAICA Ease of doing business rank (1–190) Starting a business (rank) Score for starting a business (0–100) Procedures (number) Time (days)	37 85.28 4 82 151.8 7 23 81.72 4 4 16 4.4 26.5 75 6 97.35 2 3	Extent of X Paying : Score for Paryment Time (horizontal tax Postfiling Latin A Ease of V Getting Score for Strength Depth of
Score for getting electricity (0–100) Procedures (number) Time (days) Cost (% of income per capita) Reliability of supply and transparency of tariffs index (0–8) Registering property (rank) Score for registering property (0–100) Procedures (number) Time (days) Cost (% of property value) Quality of land administration index (0–30) JAMAICA Ease of doing business rank (1–190) Starting a business (nank) Score for starting a business (0–100) Procedures (number)	37 85.28 4 82 151.8 7 23 81.72 4 16 4.4 26.5 75 6 97.35 2	Extent of Y Paying ' Score for Payment Time (ho Total tax Postfiling Latin A Ease of Y Getting Score for Strength
Score for getting electricity (0–100) Procedures (number) Time (days) Cost (% of income per capita) Registering property (rank) Score for registering property (0–100) Procedures (number) Time (days) Cost (% of property value) Quality of land administration index (0–30) JAMAICA Ease of doing business rank (1–190) Starting a business (rank) Score for starting a business (0–100) Procedures (number) Time (days) Cost (% of income per capita) Minimum capital (% of income per capita) Dealing with construction permits (rank)	37 85.28 4 82 151.8 7 23 81.72 4 16 4.4 26.5 75 6 97.35 2 3 4.4 0.0 76	Extent of Y Paying : Score for Payment Time (ho Total tax Postfiling V Getting Score for Srength Depth of Credit bu Credit bu Credit te
Score for getting electricity (0–100) Procedures (number) Time (days) Cost (% of income per capita) Reliability of supply and transparency of tariffs index (0–8) Registering property (rank) Score for registering property (0–100) Procedures (number) Time (days) Cost (% of property value) Quality of land administration index (0–30) JANUAICA Ease of doing business rank (1–190) Starting a business (0–100) Procedures (number) Time (days) Cost (% of income per capita) Minimum capital (% of income per capita) Dealing with construction permits (n–100)	37 85.28 4 21518 7 23 81.72 4 4 16 6 4.4 26.5 75 6 97.35 2 3 4.4 0.0 76 70.71	Extent of Y Paying ' Score for Payment Time (ho Total tax Postfiling V Getting Score for Strength Depth of Credit bu Credit ve Protect
Score for getting electricity (0–100) Procedures (number) Time (days) Cost (% of income per capita) Reliability of supply and transparency of tariffs index (0–8) Registering property (rank) Score for registering property (0–100) Procedures (number) Time (days) Cost (% of property value) Quality of land administration index (0–30) JAMAICA Ease of doing business rank (1–190) Starting a business (rank) Score for starting a business (0–100) Procedures (number) Time (days) Cost (% of income per capita) Minimum capital (% of income per capita) Dealing with construction permits (vank) Score for dealing with construction permits (0–100) Procedures (number) Time (days)	37 85.28 4 82 151.8 7 23 81.72 4 16 4.4 26.5 75 6 97.35 2 3 4.4 0.0 76	Extent of Y Paying : Score for Payment Time (ho Total tax Postfiling V Getting Score for Strength Depth of Credit bu Credit bu Credit to Credit to Cre
Score for getting electricity (0–100) Procedures (number) Time (days) Cost (% of income per capita) Reliability of supply and transparency of tariffs index (0–8) Registering property (rank) Score for registering property (0–100) Procedures (number) Time (days) Cost (% of property value) Quality of land administration index (0–30) JAMVAICA Ease of doing business rank (1–190) Starting a business (rank) Score for starting a business (0–100) Procedures (number) Time (days) Cost (% of income per capita) Minimum capital (% of income per capita) Dealing with construction permits (rank) Score for dealing with construction permits (0–100) Procedures (number)	37 85.28 4 82 151.8 7 7 23 81.72 4 16 4.4 26.5 75 6 97.35 2 3 4.4 0.0 76 70.71 19	Extent of X Paying : Score for Payment Time (hoho Total tax Postfiling V Getting Score for Strength Depth of Credit bi Credit the Credit
Score for getting electricity (0–100) Procedures (number) Time (days) Cost (% of income per capita) Reliability of supply and transparency of tariffs index (0–8) Registering property (rank) Score for registering property (0–100) Procedures (number) Time (days) Cost (% of property value) Quality of land administration index (0–30) JAMAICA Ease of doing business rank (1–190) Starting a business (rank) Score for starting a business (0–100) Procedures (number) Time (days) Cost (% of income per capita) Minimum capital (% of income per capita) Dealing with construction permits (0–100) Procedures (number) Time (days) Cost (% of income per capita) Minimum capital (% of income per capita) Dealing with construction permits (0–100) Procedures (number) Time (days) Cost (% of of warehouse value) Building quality control index (0–15) Getting electricity (rank)	37 85.28 4 82 151.8 7 23 81.72 4 4 4 26.5 75 6 97.35 2 3 4.4 0.0 76 70.71 19 141.5 1.6 12.0 115	Extent of X Paying 1 Score for Payment Time (ho Total tax Postfiling V Ease of V Getting Score for Strength Depth of Credit bu Credit to Score for Extent of Extent of Ease of S
Score for getting electricity (0–100) Procedures (number) Time (days) Cost (% of income per capita) Reliability of supply and transparency of tariffs index (0–8) Registering property (rank) Score for registering property (0–100) Procedures (number) Time (days) Cost (% of property value) Quality of land administration index (0–30) JAMAICA Ease of doing business rank (1–190) Starting a business (rank) Score for starting a business (0–100) Procedures (number) Time (days) Cost (% of income per capita) Minimum capital (% of income per capita) Dealing with construction permits (0–100) Procedures (number) Time (days) Cost (% of warehouse value) Building quality control index (0–15) Getting electricity (rank) Score for getting electricity (0–100)	37 85.28 4 82 151.8 7 81.72 4 6 4.4 26.5 75 75 6 97.35 2 3 4.4 0.0 76 7.00 7.6 7.01 9 141.5 1.6 12.0	Extent of X Paying : Score for Payment Time (hoho Total tax Postfiling V Getting Score for Strength Depth of Credit bi Credit the Credit
Score for getting electricity (0–100) Procedures (number) Time (days) Cost (% of income per capita) Registering property (rank) Score for registering property (0–100) Procedures (number) Time (days) Cost (% of property value) Quality of land administration index (0–30) JAMAICA Ease of doing business rank (1–190) Starting a business (rank) Score for starting a business (0–100) Procedures (number) Time (days) Cost (% of income per capita) Minimum capital (% of income per capita) Dealing with construction permits (0–100) Procedures (number) Time (days) Cost (% of income per capita) Minimum capital (% of income per capita) Dealing with construction permits (0–100) Procedures (number) Time (days) Cost (% of warehouse value) Building quality control index (0–15) Getting electricity (rank) Score for getting electricity (0–100) Procedures (number) Time (days)	37 85.28 4 21518 7 23 81.72 4 4 6 6 97.35 2 3 4.4 4 0.0 7 6 70.71 19 141.5 1.6 6 2,3 3 4.4 0.0 7 6 70.71 19 115 64.96 7 95	Extent of Y Paying : Score for Payment Time (ho Total tax Postfiling V Getting Score for Strength Depth of Credit bu Credit bu Credit to Extent of Extent of Ext
Score for getting electricity (0–100) Procedures (number) Time (days) Cost (% of income per capita) Reliability of supply and transparency of tariffs index (0–8) Registering property (rank) Score for registering property (0–100) Procedures (number) Time (days) Cost (% of property value) Quality of land administration index (0–30) JANAICA Ease of doing business rank (1–190) Starting a business (rank) Score for starting a business (0–100) Procedures (number) Time (days) Cost (% of income per capita) Minimum capital (% of income per capita) Dealing with construction permits (rank) Score for dealing with construction permits (value) Procedures (number) Time (days) Cost (% of warehouse value) Building quality control index (0–15) Getting electricity (0–100) Procedures (number)	37 85.28 4 82 151.8 7 3 81.72 4 6 4.4 26.5 7 5 97.35 2 3 4.4 0.0 6 97.35 2 3 4.4 0.0 7 0.71 19 141.5 1.6 12.0 115 64.96 7 7	Extent of Y Paying : Score for Payment Time (ho Total tax Postfiling V Getting Score for Strength Depth of Credit bu Credit bu Credit to Credit to Credit of Extent of Extent of Extent of Extent of Extent of Extent of Payment
Score for getting electricity (0–100) Procedures (number) Time (days) Cost (% of income per capita) Registering property (rank) Score for registering property (0–100) Procedures (number) Time (days) Cost (% of property value) Quality of land administration index (0–30) JAMAICA Ease of doing business rank (1–190) Starting a business (rank) Score for starting a business (0–100) Procedures (number) Time (days) Cost (% of income per capita) Minimum capital (% of income per capita) Dealing with construction permits (0–100) Procedures (number) Time (days) Cost (% of income per capita) Dealing with construction permits (0–100) Procedures (number) Time (days) Cost (% of warehouse value) Building quality control index (0–15) Getting electricity (rank) Score for getting electricity (0–100) Procedures (number) Time (days) Cost (% of income per capita) Building quality control index (0–15) Getting electricity (rank) Score for getting electricity (0–100) Procedures (number) Time (days) Cost (% of income per capita) Reliability of supply and transparency of tariffs index (0–8)	37 85.28 4 82 151.8 7 23 81.72 4 4 6 6 4.4 26.5 7 5 97.35 2 3 4.4 0.0 76 70.71 19 141.5 1.6 12.0 115 64.96 7 95 203.9 5	Extent of Y Paying : Score for Payment Time (ho Total tax Postfiling V Getting Score for Strength Destroid Credit bu Credit bu Credit to Credit of Extent of Ext
Score for getting electricity (0–100) Procedures (number) Time (days) Cost (% of income per capita) Reliability of supply and transparency of tariffs index (0–8) Registering property (rank) Score for registering property (0–100) Procedures (number) Time (days) Cost (% of property value) Quality of land administration index (0–30) JAMAICA Ease of doing business rank (1–190) Starting a business (rank) Score for starting a business (0–100) Procedures (number) Time (days) Cost (% of income per capita) Minimum capital (% of income per capita) Dealing with construction permits (rank) Score for dealing with construction permits (0–100) Procedures (number) Time (days) Cost (% of warehouse value) Building quality control index (0–15) Getting electricity (nank) Score for getting electricity (0–100) Procedures (number) Time (days) Cost (% of income per capita) Reliability of supply and transparency of tariffs index (0–8) Registering property (rank) Score for registering property (0–100)	37 85.28 4 82 151.8 7 7 81.72 4 4 6 4.4 26.5 75 6 97.35 2 3 4.4 0.00 70.71 19 141.5 1.6 12.0 75 64.96 7,95 203.9 5 5 131 53.61	Extent of X Paying : Score for Payment Time (ho Total tax Postfiling X Care for Score for Score for Score for Extent of Extent of
Score for getting electricity (0–100) Procedures (number) Time (days) Cost (% of income per capita) Registering property (rank) Score for registering property (0–100) Procedures (number) Time (days) Cost (% of property value) Quality of land administration index (0–30) JAMAICA Ease of doing business rank (1–190) Starting a business (rank) Score for starting a business (0–100) Procedures (number) Time (days) Cost (% of income per capita) Minimum capital (% of income per capita) Dealing with construction permits (0–100) Procedures (number) Time (days) Cost (% of warehouse value) Building quality control index (0–15) Getting electricity (rank) Score for getting electricity (0–100) Procedures (number) Time (days) Cost (% of income per capita) Registering property (rank) Score for getting electricity (ank) Score for getting electricity (rank) Score for guesting and transparency of tariffs index (0–8) Registering property (rank) Score for registering property (nalk) Score for registering property (nalk)	37 85.28 4 82 151.8 7 23 81.72 4 6 4.4 26.5 75 6 97.35 2 3 4.4 0.0 76 70.71 19 141.5 1.6 6 12.0 115 64.96 7 95 203.9 5	Extent of X Paying : Score for Payment Time (ho Total tax Postfiling V Getting Score for Strength Depth of Credit bu Credit bu Credit to Credit of Extent of Ext
Score for getting electricity (0–100) Procedures (number) Time (days) Cost (% of income per capita) Reliability of supply and transparency of tariffs index (0–8) Registering property (rank) Score for registering property (0–100) Procedures (number) Time (days) Cost (% of property value) Quality of land administration index (0–30) JAMAICA Ease of doing business rank (1–190) Starting a business (rank) Score for starting a business (0–100) Procedures (number) Time (days) Cost (% of income per capita) Minimum capital (% of income per capita) Dealing with construction permits (rank) Score for dealing with construction permits (0–100) Procedures (number) Time (days) Cost (% of warehouse value) Building quality control index (0–15) Getting electricity (nank) Score for getting electricity (0–100) Procedures (number) Time (days) Cost (% of income per capita) Reliability of supply and transparency of tariffs index (0–8) Registering property (rank) Score for registering property (0–100)	37 85.28 4 82 151.8 7 23 81.72 4 4 16 6 4.4 26.5 7 5 97.35 2 3 4.4 0.0 76 70.71 19 141.5 1.6 12.0 7 5 1.6 12.0 115 64.96 7 5 203.9 5 5 131 1 53.61 8	Extent of X Paying : Score for Payment Time (ho Total tax Postfiling V Getting Score for Strength Depth of Credit bu Credit bu Credit to Credit of Extent of Ext

		 Reform making it ea 	12
	OECD high income Ease of doing business score (0–100)	73.23	
	Getting credit (rank)	60	
	Score for getting credit (0–100)	65.00	
	Strength of legal rights index (0–12) Depth of credit information index (0–8)	6 7	
	Credit bureau coverage (% of adults) Credit registry coverage (% of adults)	70.3 0.0	
	Protecting minority investors (rank) Score for protecting minority investors (0–100)	23 73.33	
	Extent of disclosure index (0–10) Extent of director liability index (0–10)	7 9	
	Ease of shareholder suits index (0–10)	9	
	Extent of shareholder rights index (0–10) Extent of ownership and control index (0–10)	7	
	Extent of corporate transparency index (0-10)	9	
	Paying taxes (rank)	90	
	Score for paying taxes (0–100) Payments (number per year)	72.56	
	Time (hours per year) Total tax and contribution rate (% of profit)	239 26.2	
	Postfiling index (0–100)	61.36	
	OECD high income		
	Ease of doing business score (0–100)	72.56	
	Getting credit (rank) Score for getting credit (0–100)	112 45.00	
	Strength of legal rights index (0-12)	2	
	Depth of credit information index (0–8) Credit bureau coverage (% of adults)	7 100.0	
	Credit registry coverage (% of adults)	30.5	
	Protecting minority investors (rank)	72	
	Score for protecting minority investors (0–100) Extent of disclosure index (0–10)	58.33 7	
	Extent of director liability index (0–10) Ease of shareholder suits index (0–10)	4	
	Extent of shareholder rights index (0–10)	6	
	Extent of ownership and control index (0–10) Extent of corporate transparency index (0–10)	4	
٢	Paying taxes (rank)	118	
•	Score for paying taxes (0–100)	66.32	
	Payments (number per year) Time (hours per year)	14 238	
	Total tax and contribution rate (% of profit) Postfiling index (0–100)	53.1 52.39	
	rostning index (or roo)	52.55	
	Latin America & Caribbean		
	Ease of doing business score (0–100)	67.47	
/	Getting credit (rank)	12	
	Score for getting credit (0–100) Strength of legal rights index (0–12)	85.00 9	
	Depth of credit information index (0–8) Credit bureau coverage (% of adults)	8 27.7	
	Credit registry coverage (% of adults)	0.0	
	Protecting minority investors (rank)	89	
	Score for protecting minority investors (0–100) Extent of disclosure index (0–10)	55.00	
	Extent of director liability index (0-10)	8	
	Ease of shareholder suits index (0–10) Extent of shareholder rights index (0–10)	5 6	
	Extent of ownership and control index (0–10) Extent of corporate transparency index (0–10)	4 6	
	Paying taxes (rank) Score for paying taxes (0–100)	123 64.79	
	Payments (number per year)	11 272	
	Time (hours per year) Total tax and contribution rate (% of profit)	35.1	
	Postfiling index (0–100)	19.68	

asie	to do business X Change making it more diffic	ult to do business
	GNI per capita (US\$)	37,270 8,712,400
	Population	
	Trading across borders (rank) Score for trading across borders (0–100)	64 82.85
	Time to export	
	Documentary compliance (hours) Border compliance (hours)	13 36
	Cost to export	
	Documentary compliance (US\$) Border compliance (US\$)	73 150
	Time to import	
	Documentary compliance (hours) Border compliance (hours)	44 64
	Cost to import	
	Documentary compliance (US\$) Border compliance (US\$)	70 307
	Enforcing contracts (rank) Score for enforcing contracts (0–100)	90 57.93
	Time (days)	975
	Cost (% of claim value) Quality of judicial processes index (0–18)	25.3 13.0
	Resolving insolvency (rank) Score for resolving insolvency (0–100)	29 72.73
	Time (years)	2.0
	Cost (% of estate)	23.0
	Recovery rate (cents on the dollar) Strength of insolvency framework index (0–16)	62.5 12.5
	GNI per capita (US\$)	31,020
	Population	60,551,416
	Trading across borders (rank)	1
	Score for trading across borders (0–100)	100.00
	Time to export Documentary compliance (hours)	1
	Border compliance (hours)	0
	Cost to export Documentary compliance (US\$)	0
	Border compliance (US\$)	0
	Time to import Documentary compliance (hours)	1
	Border compliance (hours)	0
	Cost to import Documentary compliance (US\$)	0
	Border compliance (US\$)	Ő
	Enforcing contracts (rank)	111
	Score for enforcing contracts (0–100)	54.79
	Time (days) Cost (% of claim value)	1,120 23.1
	Quality of judicial processes index (0–18)	13.0
	Resolving insolvency (rank)	22
	Score for resolving insolvency (0-100)	77.28
	Time (years) Cost (% of estate)	1.8 22.0
	Recovery rate (cents on the dollar)	65.2
	Strength of insolvency framework index (0–16)	13.5
	GNI per capita (US\$)	4,750
	Population	2,890,299
	Trading across borders (rank) Score for trading across borders (0–100)	134 61.54
	Time to export	
	Documentary compliance (hours) Border compliance (hours)	47 58
	Cost to export	50
	Documentary compliance (US\$) Border compliance (US\$)	90 876
	Time to import	070
	Documentary compliance (hours) Border compliance (hours)	56 80
	Cost to import	00
	Documentary compliance (US\$)	90
	Border compliance (US\$)	906
	Enforcing contracts (rank)	127
	Score for enforcing contracts (0–100) Time (days)	51.87 550
	Cost (% of claim value)	50.2
	Quality of judicial processes index (0–18)	8.5
	Resolving insolvency (rank)	33
	Score for resolving insolvency (0–100) Time (years)	69.83 1.1
	Cost (% of estate)	18.0
	Recovery rate (cents on the dollar) Strength of insolvency framework index (0–16)	65.9 11.0
	stanger of insolvency numework index (U=10)	11.0

.

JAPAN			OECD high income	-	GNI per capita
	ısiness rank (1–190)	39	Ease of doing business score (0–100)	75.65	Population
Starting a busing	ess (rank)	93	Getting credit (rank)	85	Trading across b
Score for starting a	a business (0–100)	86.10	Score for getting credit (0–100)	55.00	Score for trading a
Procedures (numbe Time (days)	er)	8 11.2	Strength of legal rights index (0–12) Depth of credit information index (0–8)	5 6	Time to export Documentary com
Cost (% of income	per capita)	7.5	Credit bureau coverage (% of adults)	100.0	Border compliance
Minimum capital (% of income per capita)	0.0	Credit registry coverage (% of adults)	0.0	Cost to export
Dealing with cor	nstruction permits (rank)	44	Protecting minority investors (rank)	64	Documentary com Border compliance
Score for dealing w	ith construction permits (0-100)	74.95	Score for protecting minority investors (0-100)	60.00	Time to import
Procedures (numbe Time (days)	er)	12 175	Extent of disclosure index (0–10) Extent of director liability index (0–10)	7	Documentary com Border compliance
Cost (% of wareho	ouse value)	0.5	Ease of shareholder suits index (0–10)	8	Cost to import
Building quality co	ntrol index (0–15)	11.0	Extent of shareholder rights index $(0-10)$	6	Documentary com
Getting electrici	tv (rank)	22	Extent of ownership and control index (0–10) Extent of corporate transparency index (0–10)	3 6	Border compliance
Score for getting el	lectricity (0–100)	89.88			Enforcing contra
Procedures (numbe Time (days)	er)	3.4 97.7	Paying taxes (rank) Score for paying taxes (0–100)	97 71.14	Score for enforcing Time (days)
Cost (% of income	per capita)	0.0	Payments (number per year)	30	Cost (% of claim v
	and transparency of tariffs index (0–8)	8	Time (hours per year)	129.5	Quality of judicial
Registering prop	erty (rank)	48	Total tax and contribution rate (% of profit) Postfiling index (0–100)	46.7 71.69	Resolving insolv
	g property (0–100)	74.21	rostning mack (o ros)	71.05	Score for resolving
Procedures (numbe		6			Time (years)
Time (days) Cost (% of propert	av valuo)	13 5.8			Cost (% of estate) Recovery rate (cen
	ninistration index (0—30)	24.8			Strength of insolve
JORDAN			Middle East & North Africa		GNI per capita
Ease of doing bu	ısiness rank (1–190)	104	Ease of doing business score (0–100)	60.98	Population
Starting a busine		106	 Getting credit (rank) 	134	Trading across b
Score for starting a Procedures (numbe		84.43 7.5	Score for getting credit (0–100) Strength of legal rights index (0–12)	35.00 0	Score for trading a Time to export
Time (days)	=1/	12.5	Depth of credit information index (0–12)	7	Documentary com
Cost (% of income		23.9	Credit bureau coverage (% of adults)	19.9	Border compliance
Minimum capital (% of income per capita)	0.1	Credit registry coverage (% of adults)	4.8	Cost to export Documentary com
	nstruction permits (rank)	139	 Protecting minority investors (rank) 	125	Border compliance
Score for dealing w Procedures (numbe	rith construction permits (0–100)	60.47 20	Score for protecting minority investors (0–100) Extent of disclosure index (0–10)	46.67 4	Time to import Documentary com
Time (days)	=1/	66	Extent of director liability index (0–10)	4	Border compliance
Cost (% of wareho		12.0	Ease of shareholder suits index (0–10)	3	Cost to import
Building quality co	ntrol index (0–15)	11.0	Extent of shareholder rights index (0–10) Extent of ownership and control index (0–10)	3 6	Documentary com Border compliance
Getting electrici	ity (rank)	62	Extent of corporate transparency index (0–10)	8	
Score for getting el	lectricity (0–100)	80.49	Extent of corporate transparency index (0–10)	8	 Enforcing contra
Score for getting el Procedures (numbe	lectricity (0–100)	80.49 5	Extent of corporate transparency index (0–10) V Paying taxes (rank)	8 95	 Enforcing contra Score for enforcing
Score for getting el Procedures (numbe Time (days) Cost (% of income	l <mark>ectricity (0–100)</mark> er) per capita)	80.49 5 55 293.6	Extent of corporate transparency index (0–10) Paying taxes (rank) Score for paying taxes (0–100) Payments (number per year)	8 95 71.48 23	 Enforcing contra Score for enforcing Time (days) Cost (% of claim v
Score for getting el Procedures (numbe Time (days) Cost (% of income	lectricity (0–100) er)	80.49 5 55	Extent of corporate transparency index (0–10) Paying taxes (rank) Score for paying taxes (0–100) Payments (number per year) Time (hours per year)	8 95 71.48 23 126.8	 Enforcing contra Score for enforcing Time (days)
Score for getting el Procedures (numbe Time (days) Cost (% of income Reliability of supply	lectricity (0–100) er) per capita) and transparency of tariffs index (0–8)	80.49 5 55 293.6	Extent of corporate transparency index (0–10) Paying taxes (rank) Score for paying taxes (0–100) Payments (number per year) Time (hours per year) Total tax and contribution rate (% of profit)	8 95 71.48 23	 Enforcing contra Score for enforcing Time (days) Cost (% of claim v
Score for getting el Procedures (numbe Time (days) Cost (% of income Reliability of supply Registering prop Score for registerin	ectricity (0–100) er) per capita) and transparency of tariffs index (0–8) perty (rank) ig property (0–100)	80.49 5 55 293.6 6 72 66.40	Extent of corporate transparency index (0–10) Paying taxes (rank) Score for paying taxes (0–100) Payments (number per year) Time (hours per year)	8 95 71.48 23 126.8 28.6	 Enforcing contra Score for enforcing Time (days) Cost (% of claim v Quality of judicial Resolving insolv Score for resolving
Score for getting el Procedures (numbe Time (days) Cost (% of income Reliability of supply Registering prop Score for registerin Procedures (numbe	ectricity (0–100) er) per capita) and transparency of tariffs index (0–8) perty (rank) ig property (0–100)	80.49 5 55 293.6 6 72 66.40 6	Extent of corporate transparency index (0–10) Paying taxes (rank) Score for paying taxes (0–100) Payments (number per year) Time (hours per year) Total tax and contribution rate (% of profit)	8 95 71.48 23 126.8 28.6	 Enforcing contrr. Score for enforcing Time (days) Cost (% of claim v Quality of judicial Resolving insolv Score for resolving Time (years)
Score for getting el Procedures (numbe Time (days) Cost (% of income Reliability of supply Registering prop Score for registerin	lectricity (0–100) per capita) and transparency of tariffs index (0–8) verty (rank) Ig property (0–100) er)	80.49 5 55 293.6 6 72 66.40	Extent of corporate transparency index (0–10) Paying taxes (rank) Score for paying taxes (0–100) Payments (number per year) Time (hours per year) Total tax and contribution rate (% of profit)	8 95 71.48 23 126.8 28.6	 Enforcing contra Score for enforcing Time (days) Cost (% of claim v Quality of judicial Resolving insolv Score for resolving
Score for getting el Procedures (numbe Time (days) Cost (% of income Reliability of supply Registering prop Score for registerin Procedures (numbe Time (days) Cost (% of propert	lectricity (0–100) per capita) and transparency of tariffs index (0–8) verty (rank) Ig property (0–100) er)	80.49 5 55 293.6 6 72 66.40 6 17	Extent of corporate transparency index (0–10) Paying taxes (rank) Score for paying taxes (0–100) Payments (number per year) Time (hours per year) Total tax and contribution rate (% of profit)	8 95 71.48 23 126.8 28.6	 Enforcing contra Score for enforcing Time (days) Cost (% of claim \u00e9 Quality of judicial Resolving insolut Score for resolving Time (years) Cost (% of estate)
Score for getting el Procedures (numbe Time (days) Cost (% of income Reliability of supply Registering prop Score for registerin Procedures (numbe Time (days) Cost (% of propert Quality of land adr KAZAKIHSTA	lectricity (0-100) err capita) and transparency of tariffs index (0-8) erty (rank) to property (0-100) err) y value) ministration index (0-30) AN	80.49 5 293.6 6 72 66.40 6 17 9.0 22.5	Extent of corporate transparency index (0–10) Paying taxes (rank) Score for paying taxes (0–100) Payments (number per year) Time (hours per year) Total tax and contribution rate (% of profit) Postfiling index (0–100) Europe & Central Asia	8 95 71.48 23 126.8 28.6 34.69	Enforcing contra Score for enforcing Time (days) Cost (% of claim v Quality of judicial Resolving insolv Score for resolving Time (years) Cost (% of estate) Recovery rate (cen Strength of insolve GNI per capita
Score for getting el Procedures (numbe Time (days) Cost (% of income Reliability of supply Registering prop Score for registerin Procedures (nurg) Cost (% of propert Quality of land adr KAZAKHST/ Ease of doing bu	lectricity (0–100) err) and transparency of tariffs index (0–8) erty (rank) ig property (0–100) err) sy value) ministration index (0–30) AN Isiness rank (1–190)	80.49 5 555 293.6 6 72 66.40 6 17 9.0 22.5 28	Extent of corporate transparency index (0–10) Paying taxes (rank) Score for paying taxes (0–100) Payments (number per year) Time (hours per year) Total tax and contribution rate (% of profit) Postfiling index (0–100) Europe & Central Asia Ease of doing business score (0–100)	8 95 71.48 23 126.8 28.6 34.69 77.89	 Enforcing contra Score for enforcing Time (days) Cost (% of claim x Quality of judicial Resolving insolv Score for resolving Time (years) Cost (% of estate) Recovery rate (cen Strength of insolve GNI per capita Population
Score for getting el Procedures (numbe Time (days) Cost (% of income Reliability of supply Registering prop Score for registerin Procedures (numbe Time (days) Cost (% of propert Quality of land adr KAZAKHSTA Ease of doing bu Starting a businn	lectricity (0-100) err) err capita) and transparency of tariffs index (0-8) erty (rank) to g property (0-100) err) y value) ministration index (0-30) AN Isiness rank (1-190) ess (rank)	80.49 5 555 293.6 6 72 66.40 6 17 9.0 22.5 28 36	Extent of corporate transparency index (0–10) Paying taxes (rank) Score for paying taxes (0–100) Payments (number per year) Time (hours per year) Total tax and contribution rate (% of profit) Postfiling index (0–100) Europe & Central Asia Ease of doing business score (0–100) Getting credit (rank)	8 95 71.48 23 126.8 28.6 34.69 77.89 60	 Enforcing contra Score for enforcing Time (days) Cost (% of claim v Quality of judicial Resolving insolv Score for resolving Time (years) Cost (% of estate) Recovery rate (covery rate (covery rate (cover) Strength of insolv GNI per capita Population Trading across b
Score for getting el Procedures (numbe Time (days) Cost (% of income Reliability of supply Registering prop Score for registerin Procedures (nurg) Cost (% of propert Quality of land adr KAZAKHST/ Ease of doing bu	lectricity (0-100) err) per capita) and transparency of tariffs index (0-8) verty (rank) g property (0-100) err) y value) ministration index (0-30) AN issiness rank (1-190) ess (rank) b business (0-100)	80.49 5 555 293.6 6 72 66.40 6 17 9.0 22.5 28	Extent of corporate transparency index (0–10) Paying taxes (rank) Score for paying taxes (0–100) Payments (number per year) Time (hours per year) Total tax and contribution rate (% of profit) Postfiling index (0–100) Europe & Central Asia Ease of doing business score (0–100)	8 95 71.48 23 126.8 28.6 34.69 77.89	 Enforcing contra Score for enforcing Time (days) Cost (% of claim x Quality of judicial Resolving insolv Score for resolving Time (years) Cost (% of estate) Recovery rate (cen Strength of insolve GNI per capita Population
Score for getting el Procedures (numbe Time (days) Cost (% of income Reliability of supply Registering prop Score for registerin Procedures (numbe Time (days) Cost (% of propert Quality of land adr KAZAKHST/ Ease of doing bu Score for starting a Procedures (numbe Time (days)	lectricity (0-100) err) and transparency of tariffs index (0-8) erty (rank) ig property (0-100) err) ry value) ministration index (0-30) AN isiness rank (1-190) ess (rank) b business (0-100) er)	80.49 5 555 293.6 6 72 66.40 6 17 9.0 22.5 28 36 92.96 5 5	Extent of corporate transparency index (0–10) Paying taxes (rank) Score for paying taxes (0–100) Payments (number per year) Time (hours per year) Total tax and contribution rate (% of profit) Postfiling index (0–100) Europe & Central Asia Ease of doing business score (0–100) Getting credit (rank) Score for getting credit (0–100) Strength of legal rights index (0–12) Depth of credit information index (0–8)	8 95 71.48 23 126.8 28.6 34.69 77.89 60 65.00 6 7	 Enforcing contra Score for enforcing Time (days) Cost (% of claim v Quality of judicial Resolving insolv Score for resolving Time (years) Cost (% of estate) Recovery rate (or resolving Time (years) Cost (% of estate) Recovery rate (contrasting) GNI per capita Population Trading across the Score for trading a Time to export Documentary com
Score for getting el Procedures (numbe Time (days) Cost (% of income Reliability of supply Registering prop Score for registerin Procedures (numbe Time (days) Cost (% of propert Cost (% of propert Cost (% of propert Cost (% of propert Cost (% of propert Score for starting a Procedures (numbe Time (days) Cost (% of income	lectricity (0–100) err) per capita) and transparency of tariffs index (0–8) merty (rank) g property (0–100) er) y value) ministration index (0–30) AN sistness rank (1–190) ess (rank) a business (0–100) er) per capita)	80.49 5 555 293.6 6 72 66.40 6 17 9.0 22.5 28 36 92.96 5 5 0.3	Extent of corporate transparency index (0–10)	8 95 71.48 23 126.8 28.6 34.69 77.89 60 65.00 6 6 65.00 6 7 759.3	 Enforcing contra Score for enforcing Time (days) Cost (% of claim v Quality of judicial Resolving insolvh Score for resolving Time (vears) Cost (% of estate) Recovery rate (cen Strength of insolve GNI per capita Population Trading across t Score for trading a Time to export Documentary com Border compliance
Score for getting el Procedures (numbe Time (days) Cost (% of income Reliability of supply Registering prop Score for registerin Procedures (numbe Time (days) Cost (% of propert Quality of land adr KAZAKHST/ Ease of doing bu Score for starting a Procedures (numbe Time (days) Cost (% of income Minimum capital (%	lectricity (0-100) err) and transparency of tariffs index (0-8) erty (rank) ig property (0-100) err) ery value) ministration index (0-30) AN siness rank (1-190) ess (rank) a business (0-100) er) er capita) % of income per capita)	80.49 5 555 293.6 6 72 66.40 6 17 7 9.0 22.5 28 36 92.96 5 5 5 0.3 0.0	Extent of corporate transparency index (0–10)	8 95 71.48 23 126.8 28.6 34.69 77.89 60 65.00 6 5.00 6 7 7 59.3 0.0	 Enforcing contra Score for enforcing Time (days) Cost (% of claim v Quality of judicial Resolving insolv Score for resolving Time (years) Cost (% of estate) Recovery rate (wears) Cost (% of estate) Recovery rate (or esolving Time to export Documentary com Border compliance Cost to export Documentary com
Score for getting el Procedures (numbe Time (days) Cost (% of income Reliability of supply Registering prop Score for registerin Procedures (numbe Time (days) Cost (% of proper Cost (% of proper KAZAKHST/ Ease of doing bu Score for starting a Procedures (numbe Time (days) Cost (% of income Minimum capital (% Dealing with cor	lectricity (0-100) err) and transparency of tariffs index (0-8) erty (rank) g property (0-100) er) y value) ministration index (0-30) AN sisiness rank (1-190) ess (rank) a business (0-100) er) per capita) % of income per capita) mstruction permits (rank)	80.49 5 555 293.6 6 72 66.40 6 6 17 9.0 22.5 28 36 92.96 5 5 0.3 0.0	Extent of corporate transparency index (0–10)	8 95 71.48 23 126.8 28.6 34.69 77.89 60 65.00 6 6 6 59.3 0.0	 Enforcing contra Score for enforcing Time (days) Cost (% of claim v Quality of judicial Resolving insolving Time (vears) Cost (% of estate) Recovery rate (cen Strength of insolve GNI per capita Population Trading across t Score for trading a Time to export Documentary com Border compliance Cost to export Documentary com Border compliance
Score for getting el Procedures (numbe Time (days) Cost (% of income Reliability of supply Registering prop Score for registerin Procedures (numbe Time (days) Cost (% of proper Cost (% of proper KAZAKHST/ Ease of doing bu Score for starting a Procedures (numbe Time (days) Cost (% of income Minimum capital (% Dealing with cor	lectricity (0–100) err) err capita) and transparency of tariffs index (0–8) erty (rank) ig property (0–100) er) y value) ministration index (0–30) AN ess (rank) business rank (1–190) ess (rank) business (0–100) er) per capita) % of income per capita) mstruction permits (rank) ith construction permits (0–100)	80.49 5 555 293.6 6 72 66.40 6 17 7 9.0 22.5 28 36 92.96 5 5 5 0.3 0.0	Extent of corporate transparency index (0–10)	8 95 71.48 23 126.8 28.6 34.69 77.89 60 65.00 6 5.00 6 7 7 59.3 0.0	 Enforcing contra Score for enforcing Time (days) Cost (% of claim v Quality of judicial Resolving insoluto Score for resolving Time (years) Cost (% of estate) Recovery rate (cen Strength of insolving GNI per capita Population Trading across & Score for trading a Time to export Documentary com Border compliance Cost to export Documentary com Border compliance Time to import
Score for getting el Procedures (numbe Time (days) Cost (% of income Reliability of supply Registering prop Score for registerin Procedures (numbe Time (days) Cost (% of proper Cost (% of proper Cost (% of proper KAZAKHST/ Ease of doing bu Score for starting a Procedures (numbe Time (days) Cost (% of income Minimum capital (Dealing with cor Score for dealing w Procedures (numbe Time (days)	lectricity (0–100) er; per capita) and transparency of tariffs index (0–8) merty (rank) g property (0–100) er) y value) ministration index (0–30) AN Sisiness rank (1–190) ess (rank) a business (0–100) er) per capita) % of income per capita) mstruction permits (rank) tith construction permits (0–100) er)	80.49 5 555 293.6 6 72 66.40 6 6 17 9.0 22.5 28 36 92.96 5 5 0.3 0.0 35 75.77 18	Extent of corporate transparency index (0–10)	8 95 71.48 23 126.8 28.6 34.69 7 77.89 60 65.00 6 6 7 59.3 0.0 1 85.00 9 6	 Enforcing contra Score for enforcing Time (days) Cost (% of claim v Quality of judicial Resolving insolving Time (vears) Cost (% of estate) Recovery rate (cem Strength of insolve GNI per capita Population Trading across to Score for trading a Time to export Documentary com Border compliance Cost to export Documentary com Border compliance Time to import Documentary com Border compliance
Score for getting el Procedures (numbe Time (days) Cost (% of income Reliability of supply Registering prop Score for registerin Procedures (numbe Time (days) Cost (% of propert Quality of land adt KAZAK(HST/ Ease of doing bu Score for starting a Procedures (numbe Time (days) Cost (% of income Minimum capital (Dealing with cor Score for dealing w Procedures (numbe Time (days) Cost (% of wareho	lectricity (0–100) err) err capita) and transparency of tariffs index (0–8) erty (rank) ig property (0–100) er) y value) ministration index (0–30) AN ess (rank) business rank (1–190) ess (rank) business (0–100) er) er capita) % of income per capita) mstruction permits (rank) erth construction permits (0–100) er) buse value)	80.49 5 555 293.6 6 72 66.40 6 72 72 66.40 6 72 72 6.3 36 92.96 5 5 5 0.3 30.0 75.77 18 101.5 2.0	Extent of corporate transparency index (0–10)	8 95 71.48 23 126.8 28.6 34.69 7 77.89 60 65.00 6 6 6 6 6 6 59.3 0.0 1 85.00 9 6 9	 Enforcing contra Score for enforcing Time (days) Cost (% of claim v Quality of judicial Resolving insolvh Score for resolving Time (years) Cost (% of estate) Recovery rate (cen Storegit of trading across to Score for trading acr
 Score for getting el Procedures (numbe Time (days) Cost (% of income Reliability of supply Registering prop Score for registerin Procedures (numbe Time (days) Cost (% of proper Cost (% of proper Cost (% of proper KAZAKHST/ Ease of doing bu Starting a busin Score for starting a Procedures (numbe Time (days) Cost (% of income Minimum capital (% Dealing with cor Score for dealing w Procedures (numbe Time (days) Cost (% of wareho Building quality con 	lectricity (0–100) err) per capita) and transparency of tariffs index (0–8) merty (rank) g property (0–100) er) y value) ministration index (0–30) AN Sistness rank (1–190) ess (rank) a business (0–100) er) per capita) % of income per capita) mstruction permits (rank) (th construction permits (0–100) er) puse value) mtrol index (0–15)	80.49 5 555 293.6 6 17 9.0 22.5 28 36 92.96 5 5 0.3 0.0 35 75.77 18 101.5 2.0 13.0	Extent of corporate transparency index (0–10)	8 95 71.48 23 126.8 28.6 34.69 77.89 60 65.00 6 6 59.3 0.0 1 85.00 9 9 6 9 9 10 8	 Enforcing contra Score for enforcing Time (days) Cost (% of claim v Quality of judicial Resolving insolving Time (vears) Cost (% of estate) Recovery rate (cem Strength of insolve GNI per capita Population Trading across to Score for trading a Time to export Documentary com Border compliance Cost to export Documentary com Border compliance Time to import Documentary com Border compliance
Score for getting el Procedures (numbe Time (days) Cost (% of income Reliability of supply Registering prop Score for registerin Procedures (numbe Time (days) Cost (% of propert Quality of land adr KAZAK(HST/ Ease of doing bu Starting a busin Score for starting a Procedures (numbe Time (days) Cost (% of income Minimum capital (Dealing with cor Score for dealing w Procedures (numbe Time (days) Cost (% of income Minimum capital (Dealing with cor Score for dealing w Procedures (numbe Time (days) Cost (% of wareho Building quality cor	lectricity (0–100) err) err capita) and transparency of tariffs index (0–8) erty (rank) g property (0–100) er) y value) ministration index (0–30) AN ess (rank) ess (rank) business (0–100) er) er capita) % of income per capita) mstruction permits (rank) erd (nank) mstruction permits (0–100) er) public construction permits (0–100) er) buse value) ntrol index (0–15) ety (rank)	80.49 5 555 293.6 6 72 66.40 6 17 9.0 22.5 28 92.96 5 5 5 0.3 0.0 35 75.77 18 101.5 2.0 13.0	Extent of corporate transparency index (0–10)	8 95 71.48 23 126.8 28.6 34.69 77.89 60 65.00 6 5.00 6 7 59.3 0.0 1 85.00 9 6 9 9 10	 Enforcing contra Score for enforcing Time (days) Cost (% of claim v Quality of judicial Resolving insolvh Score for resolving Time (years) Cost (% of estate) Recovery rate (cene Strength of insolva GNI per capita Population Trading across t Score for trading a Time to export Documentary com Border compliance Cost to export Documentary com Border compliance Cost to import Documentary com Border compliance
 Score for getting el Procedures (numbe Time (days) Cost (% of income Reliability of supply Registering prop Score for registerin Procedures (numbe Time (days) Cost (% of proper Cost (% of proper Cost (% of proper KAZAKHST/ Ease of doing bu Starting a busin Score for starting a Procedures (numbe Time (days) Cost (% of income Minimum capital (% Dealing with cor Score for dealing w Procedures (numbe Time (days) Cost (% of wareho Building quality con 	lectricity (0–100) err) err capita) and transparency of tariffs index (0–8) erty (rank) ig property (0–100) err) y value) ministration index (0–30) AN ess (rank) business rank (1–190) ess (rank) business (0–100) er) eper capita) % of income per capita) mstruction permits (rank) tith construction permits (0–100) er) use value) mtrol index (0–15) ty (rank) lectricity (0–100)	80.49 5 555 293.6 6 17 9.0 22.5 28 36 92.96 5 5 0.3 0.0 35 75.77 18 101.5 2.0 13.0	Extent of corporate transparency index (0–10)	8 95 71.48 23 126.8 28.6 34.69 77.89 60 65.00 6 6 59.3 0.0 1 85.00 9 9 6 9 9 10 8	 Enforcing contra Score for enforcing Time (days) Cost (% of claim v Quality of judicial Resolving insolv Score for resolving Time (years) Cost (% of estate) Recovery rate (cen Strength of insolve GNI per capita Population Trading across I Score for trading a Time to export Documentary com Border compliance Cost to export Documentary com Border compliance Cost to import Documentary com Border compliance Store for trading a Stroger for trading a Time to export Documentary com Border compliance To to import Documentary com Border compliance Enforcing contra
Score for getting el Procedures (numbe Time (days) Cost (% of income Reliability of supply Registering prop Score for registerin Procedures (numbe Time (days) Cost (% of propert Quality of land adr KAZAKCHST/ Ease of doing bu Score for starting a Procedures (numbe Time (days) Cost (% of income Minimum capital (Dealing with cor Score for dealing w Procedures (numbe Time (days) Cost (% of income Minimum capital (Dealing with cor Score for dealing w Procedures (numbe Time (days) Cost (% of wareho Building quality co Building quality co Freedures (numbe Time (days)	lectricity (0–100) err) err capita) and transparency of tariffs index (0–8) erty (rank) g property (0–100) err) y value) ministration index (0–30) AN sistness rank (1–190) ess (rank) b business (0–100) err) er capita) % of income per capita) mstruction permits (rank) erth construction permits (0–100) er) puse value) ntrol index (0–15) ty (rank) lectricity (0–100) er)	80.49 5 555 293.6 6 72 66.40 6 17 9.0 22.5 28 92.96 5 5 5 5 5 5 5 5 3 0.0 35 75.77 18 101.5 2.0 13.0 76 76.79 77	Extent of corporate transparency index (0–10)	8 95 71.48 23 126.8 28.6 34.69 7 759.3 0.0 6 6 6 6 7 7 59.3 0.0 1 85.00 9 6 9 6 9 9 10 0 8 9 9 10 8 8 9	 Enforcing contra Score for enforcing Time (days) Cost (% of claim v Quality of judicial Resolving insolvh Score for resolving Time (vears) Cost (% of estate) Recovery rate (cen Strength of insolve GNI per capita Population Trading across t Score for trading a Time to export Documentary com Border compliance Cost to export Documentary com Border compliance Cost to import Documentary com Border compliance Cost to import Documentary com Border compliance Fnforcing contra Score for enforcing Time (days)
Score for getting el Procedures (numbe Time (days) Cost (% of income Reliability of supply Registering prop Score for registerin Procedures (numbe Time (days) Cost (% of propert Quality of land adr KAZAKHSTY Ease of doing bus Score for starting a Procedures (numbe Time (days) Cost (% of income Minimum capital (' Dealing with cor Score for dealing w Procedures (numbe Time (days) Cost (% of wareho Building quality coi Score for getting el Procedures (numbe Time (days) Cost (% of income	lectricity (0–100) err) err capita) and transparency of tariffs index (0–8) erty (rank) ig property (0–100) er) y value) ministration index (0–30) AN ess (rank) business rank (1–190) ess (rank) business (0–100) er) er capita) % of income per capita) mstruction permits (rank) erd (not permits (0–100) er) puse value) mtrol index (0–15) ty (rank) lectricity (0–100) er) er capita)	80.49 5 555 293.6 6 72 66.40 6 17 7 9.0 22.5 28 36 92.96 5 5 0.3 0.0 0 35 75.77 18 101.5 2.0 13.0 76 76.79 7 77 77	Extent of corporate transparency index (0–10)	8 95 71.48 23 126.8 28.6 34.69 77.89 60 65.00 6 7 7 59.3 0.0 1 85.00 9 6 9 6 9 9 10 8 9 6 9 9 10 8 9 9 6 7 72.89	 Enforcing contra Score for enforcing Time (days) Cost (% of claim \ Quality of judicial Resolving insolv Score for resolving Time (years) Cost (% of estate) Recovery rate (cen Strength of insolve GNI per capita Population Trading across E Score for trading a Time to export Documentary com Border compliance Cost to export Documentary com Border compliance Cost to export Documentary com Border compliance Cost to import Documentary com Border compliance Enforcing contra Score for enforcing Time (days) Cost (% of claim \
Score for getting el Procedures (numbe Time (days) Cost (% of income Reliability of supply Registering prop Score for registerin Procedures (numbe Time (days) Cost (% of propert Quality of land adr KAZAKHSTY Ease of doing bus Score for starting a Procedures (numbe Time (days) Cost (% of income Minimum capital (' Dealing with cor Score for dealing w Procedures (numbe Time (days) Cost (% of wareho Building quality coi Score for getting el Procedures (numbe Time (days) Cost (% of income	lectricity (0–100) err) err capita) and transparency of tariffs index (0–8) erty (rank) g property (0–100) err) y value) ministration index (0–30) AN sistness rank (1–190) ess (rank) b business (0–100) err) er capita) % of income per capita) mstruction permits (rank) erth construction permits (0–100) er) puse value) ntrol index (0–15) ty (rank) lectricity (0–100) er)	80.49 5 555 293.6 6 17 9.0 22.5 28 36 92.96 5 5 5 5 5 0.3 0.0 35 75.77 18 101.5 2.0 13.0 75 77 77 77	Extent of corporate transparency index (0–10)	8 95 71.48 23 126.8 28.6 34.69 7 759.3 0.0 6 6 6 6 7 7 59.3 0.0 1 85.00 9 6 9 6 9 9 10 0 8 9 9 10 8 8 9	 Enforcing contra Score for enforcing Time (days) Cost (% of claim v Quality of judicial Resolving insolvh Score for resolving Time (vears) Cost (% of estate) Recovery rate (cen Strength of insolve GNI per capita Population Trading across t Score for trading a Time to export Documentary com Border compliance Cost to export Documentary com Border compliance Cost to import Documentary com Border compliance Cost to import Documentary com Border compliance Fnforcing contra Score for enforcing Time (days)
Score for getting el Procedures (numbe Time (days) Cost (% of income Reliability of supply Registering prop Score for registerin Procedures (numbe Time (days) Cost (% of propert Quality of land adt KAZAK(HST) Ease of doing busin Score for starting a Procedures (numbe Time (days) Cost (% of income Minimum capital (% Dealing with cor Score for dealing w Procedures (numbe Time (days) Cost (% of income Minimum capital (% Dealing with cor Score for dealing w Procedures (numbe Time (days) Cost (% of wareho Building quality coi Getting electrici Score for getting el Procedures (numbe Time (days) Cost (% of income Reliability of supply Registering prop	lectricity (0–100) err) err capita) and transparency of tariffs index (0–8) erry (ank) (g property (0–100) er) y value) ministration index (0–30) AN AN ess (rank) (1–190) ess (rank) (1–190) ess (rank) (1–190) ess (rank) (1–190) ess (rank) (1–190) er) ess (rank) (1–190) (1–190) er) ess (rank) (1–190) (1–190) er) ess (rank) (1–190) (1–190) er) (1–190) (1–190) er) (1–190) (1–190) (1–190) er) (1–190) (80.49 5 555 293.6 6 72 66.40 6 17 7 9.0 22.5 28 36 92.96 5 5 0.3 0.0 0 35 75.77 18 101.5 2.0 13.0 76 76.79 7 77 77 43.2 8	Extent of corporate transparency index (0–10)	8 95 71.48 23 126.8 28.6 34.69 77.89 60 65.00 6 7 59.3 0.0 1 85.00 9 6 9 9 6 9 9 10 85.00 9 6 9 9 10 85.00 10 8 9 9 6 77.89	 Enforcing contra Score for enforcing Time (days) Cost (% of claim \ Quality of judicial Resolving insolv Score for resolving Time (years) Cost (% of estate) Recovery rate (cen Strength of insolv GNI per capita Population Trading across E Score for trading a Time to export Documentary com Border compliance Cost to export Documentary com Border compliance Cost to import Documentary com Border compliance Enforcing contra Score for enforcing Time (days) Cost (% of claim \ Quality of judicial Resolving insolv
Score for getting el Procedures (numbe Time (days) Cost (% of income Reliability of supply Registering prop Score for registerin Procedures (numbe Time (days) Cost (% of propert Quality of land ard Quality of land ard Quality of land ard Quality of land ard Cost (% of propert KAZAKHST/ Ease of doing bu Score for starting a Procedures (numbe Time (days) Cost (% of income Minimum capital (% Dealing with cor Score for dealing w Procedures (numbe Time (days) Cost (% of wareho Building quality cor Getting electrici Score for getting el Procedures (numbe Time (days) Cost (% of income Reliability of supply Registering prop Score for registerin	lectricity (0–100) r) per capita) and transparency of tariffs index (0–8) verty (rank) g property (0–100) er) y value) ministration index (0–30) AN siness rank (1–190) ess (rank) a business (0–100) er) per capita) % of income per capita) mstruction permits (rank) eth construction permits (0–100) er) puse value) ntrol index (0–15) ty (rank) lectricity (0–100) er) per capita) and transparency of tariffs index (0–8) merty (rank) g property (0–100)	80.49 5 555 293.6 6 17 9.0 22.5 28 36 92.96 5 5 5 5 5 0.3 0.0 35 75.77 18 101.5 2.0 13.0 75 77 77 77	Extent of corporate transparency index (0–10)	8 95 71.48 23 126.8 34.69 77.89 60 65.00 6 6 7 59.3 0.0 1 85.00 9 6 9 9 6 9 9 10 8 9 9 10 8 9 9 56 79.28 7 182 29.4	 Enforcing contra Score for enforcing Time (days) Cost (% of claim v Quality of judicial Resolving insolv Score for resolving Time (years) Cost (% of estate) Recovery rate (or resolving Time (years) Cost (% of estate) Recovery rate (or resolving Time (years) Cost (% of estate) Recovery rate (or resolving Time (years) Cost (% of estate) Recovery rate (or resolving Time (years) Cost (% of estate) Score for trading a Time to export Documentary com Border compliance Cost to export Documentary com Border compliance Enforcing contra Score for enforcing Time (days) Cost (% of claim x Quality of judicial Resolving insolv Score for resolving
Score for getting el Procedures (numbe Time (days) Cost (% of income Reliability of supply Registering prop Score for registerin Procedures (numbe Time (days) Cost (% of propert Quality of land adt KAZAK(HST/ Ease of doing the Score for starting a Procedures (numbe Time (days) Cost (% of income Minimum capital (° Dealing with cor Score for dealing w Procedures (numbe Time (days) Cost (% of income Minimum capital (° Dealing with cor Score for dealing w Procedures (numbe Time (days) Cost (% of income Reliability of supply Registering prop Score for registerin Procedures (numbe	lectricity (0–100) err, err capita) and transparency of tariffs index (0–8) erry (rank) ig property (0–100) err) ery value) ministration index (0–30) AN Sisness rank (1–190) ess (rank) business (0–100) err) er capita) % of income per capita) mstruction permits (rank) erth construction permits (0–100) er) puse value) ntrol index (0–15) ty (rank) lectricity (0–100) er) er capita) and transparency of tariffs index (0–8) merty (rank) ig property (0–100) er)	80.49 5 555 293.6 6 72 66.40 6 77 79.0 22.5 28 92.96 5 5 5 0.3 3 0.0 35 75.77 18 101.5 2.0 13.0 76 76.79 7 77 77 43.2 8 84.62 3.5	Extent of corporate transparency index (0–10)	8 95 71.48 23 126.8 34.69 77.89 60 65.00 6 6 7 59.3 0.0 1 85.00 9 6 9 9 6 9 9 10 8 9 9 10 8 9 9 56 79.28 7 182 29.4	 Enforcing contra Score for enforcing Time (days) Cost (% of claim \ Quality of judicial Resolving insolut Score for resolving Time (years) Cost (% of estate) Recovery rate (cen Strength of insolve GNI per capita Population Trading across It Score for trading a Time to export Documentary com Border compliance Cost to export Documentary com Border compliance Cost to export Documentary com Border compliance Cost to import Documentary com Border compliance Enforcing contra Score for enforcing Time (days) Cost (% of claim \ Quality of judicial Resolving insolut Score for resolving Time (years) Cost (% of estate)
Score for getting el Procedures (numbe Time (days) Cost (% of income Reliability of supply Registering prop Score for registerin Procedures (numbe Time (days) Cost (% of propert KAZAKHST/ Ease of doing bu Score for starting a Procedures (numbe Time (days) Cost (% of income Minimum capital (% Dealing with cor Score for dealing w Procedures (numbe Time (days) Cost (% of income Building quality cor Score for dealing w Procedures (numbe Time (days) Cost (% of income Reliability of supply Registering prop Score for registerin Procedures (numbe Time (days) Cost (% of propert	lectricity (0–100) err, err capita) and transparency of tariffs index (0–8) erry (rank) ig property (0–100) err) ery value) ministration index (0–30) AN Sisness rank (1–190) ess (rank) business (0–100) err) er capita) % of income per capita) mstruction permits (rank) erth construction permits (0–100) er) puse value) ntrol index (0–15) ty (rank) lectricity (0–100) er) er capita) and transparency of tariffs index (0–8) merty (rank) ig property (0–100) er)	80.49 5 555 293.6 6 17 9.0 22.5 28 36 92.96 5 5 5 5 5 0.3 0.0 35 75.77 18 101.5 2.0 13.0 75.77 18 101.5 2.0 13.0 75 77 43.2 8 8 84.62 3 3	Extent of corporate transparency index (0–10)	8 95 71.48 23 126.8 34.69 77.89 60 65.00 6 6 7 59.3 0.0 1 85.00 9 6 9 9 6 9 9 10 8 9 9 10 8 9 9 56 79.28 7 182 29.4	 Enforcing contra Score for enforcing Time (days) Cost (% of claim v Quality of judicial Resolving insolving Time (vears) Cost (% of estate) Recovery rate (cen Strength of insolve GNI per capita Population Trading across t Score for trading a Time to export Documentary com Border compliance Cost to export Documentary com Border compliance Cost to import Documentary com Border compliance Tenforcing contra Score for enforcing Time (days) Cost (% of claim v Quality of judicial Resolving insolve Score for resolving Time (vears)

75.65	GNI per capita (US\$) Population	38,550 126,785,797
85 55.00	Trading across borders (rank) Score for trading across borders (0–100)	56 86.51
5	Time to export	
6 100.0	Documentary compliance (hours) Border compliance (hours)	2.4 22.6
0.0	Cost to export	54
64	Documentary compliance (US\$) Border compliance (US\$)	264.9
60.00 7	Time to import Documentary compliance (hours)	3.4
6	Border compliance (hours)	39.6
8 6	Cost to import Documentary compliance (US\$)	107
3	Border compliance (US\$)	299.2
6	Enforcing contracts (rank)	52
97 71.14	Score for enforcing contracts (0–100) Time (days)	65.26 360
30	Cost (% of claim value)	23.4
129.5 46.7	Quality of judicial processes index (0–18)	7.5
71.69	Resolving insolvency (rank)	1
	Score for resolving insolvency (0–100) Time (years)	93.45 0.6
	Cost (% of estate)	4.2
	Recovery rate (cents on the dollar) Strength of insolvency framework index (0–16)	92.4 14.0
	GNI per capita (US\$)	3,980
50.98	Population	9,702,353
134	Trading across borders (rank)	74
35.00	Score for trading across borders (0–100)	79.03
0 7	Time to export Documentary compliance (hours)	6
19.9 4.8	Border compliance (hours) Cost to export	53
4.0	Documentary compliance (US\$)	100
125 46.67	Border compliance (US\$) Time to import	131
4	Documentary compliance (hours)	55
4	Border compliance (hours) Cost to import	79
3	Documentary compliance (US\$)	190
6 8	Border compliance (US\$)	206
95	 Enforcing contracts (rank) Score for enforcing contracts (0, 100) 	108 55.56
95 71.48	Score for enforcing contracts (0–100) Time (days)	642
23 126.8	Cost (% of claim value)	31.2 8.0
28.6	Quality of judicial processes index (0–18)	
34.69	Resolving insolvency (rank) Score for resolving insolvency (0–100)	150 30.31
	Time (years)	3.0
	Cost (% of estate) Recovery rate (cents on the dollar)	20.0 27.3
	Strength of insolvency framework index (0–16)	5.0
	GNI per capita (US\$)	7,890
7.89	Роршатіон	18,037,646
60 55.00	 Trading across borders (rank) Score for trading across borders (0–100) 	102 70.36
6	Time to export	120
7 59.3	Documentary compliance (hours) Border compliance (hours)	128 105
0.0	Cost to export	200
1	Documentary compliance (US\$) Border compliance (US\$)	470
85.00 9	Time to import Documentary compliance (hours)	6
6	Border compliance (hours)	2
9 10	Cost to import Documentary compliance (US\$)	0
8	Border compliance (US\$)	0
9	 Enforcing contracts (rank) 	4
56	Score for enforcing contracts (0–100)	81.25
79.28 7	Time (days) Cost (% of claim value)	370 22.0
182 29.4	Quality of judicial processes index (0–18)	16.0
	Resolving insolvency (rank)	37
48.85	Score for resolving insolvency (0–100)	67.83
48.85		1 ⊑
48.85	Time (years) Cost (% of estate)	1.5 15.0

X Change making it more difficult to do business

✓ Reform making it easier to do business
✗ Change making it more difficult to do business

	KENYA Ease of doing business rank (1–190)	61		Sub-Sahara Ease of doin
	Starting a business (rank) Score for starting a business (0–100)	126 82.41	~	Getting cred Score for getti
	Procedures (number) Time (days)	7 23		Strength of leg Depth of credi
	Cost (% of income per capita) Minimum capital (% of income per capita)	24.9 0.0		Credit bureau Credit registry
	Dealing with construction permits (rank)	128	r	Protecting m
	Score for dealing with construction permits (0–100) Procedures (number)	63.49 16		Score for prote Extent of discl
	Time (days) Cost (% of warehouse value)	159 4.7		Extent of direct Ease of shareh
	Building quality control index (0–15)	9.0		Extent of shar Extent of own
	Getting electricity (rank) Score for getting electricity (0–100)	75 76.80		Extent of corp
	Procedures (number) Time (days)	3 97	~	Paying taxes Score for payir
	Cost (% of income per capita) Reliability of supply and transparency of tariffs index (0–8)	685.9 4		Payments (nur Time (hours pe Total tax and
,	Registering property (rank)	122		Postfiling inde
	Score for registering property (0–100) Procedures (number)	55.97 9		
	Time (days)	49		
	Cost (% of property value) Quality of land administration index (0–30)	6.0 16.0		
	KIRIBATI Ease of doing business rank (1–190)	158		East Asia & Ease of doin
	Starting a business (rank)	149		Getting cred
	Score for starting a business (0–100) Procedures (number)	78.20 7		Score for getti Strength of lea
	Time (days)	31		Depth of credi
	Cost (% of income per capita) Minimum capital (% of income per capita)	36.1 12.9		Credit bureau Credit registry
	Dealing with construction permits (rank) Score for dealing with construction permits (0–100)	117 65.73		Protecting n Score for prote
	Procedures (number)	15		Extent of discl
	Time (days) Cost (% of warehouse value)	150 0.3		Extent of direct Ease of shareh
	Building quality control index (0–15)	6.0		Extent of share
	Getting electricity (rank)	170		Extent of own Extent of corp
	Score for getting electricity (0–100) Procedures (number)	44.05 6		Paying taxes
	Time (days)	97		Score for paying
	Cost (% of income per capita) Reliability of supply and transparency of tariffs index (0–8)	3,196.1 0		Payments (nur Time (hours pe Total tax and
	Registering property (rank) Score for registering property (0–100)	149 49.13		Postfiling inde
	Procedures (number)	5		
	Time (days) Cost (% of property value)	513 0.0		
	Quality of land administration index (0–30)	9.0		
	KOREA, REP. Ease of doing business rank (1–190)	5		OECD high Ease of doin
	Starting a business (rank)	11		Getting cred
	Score for starting a business (0–100) Procedures (number)	95.83 2		Score for getti Strength of lea
	Time (days)	4		Depth of credi
	Cost (% of income per capita) Minimum capital (% of income per capita)	14.6 0.0		Credit bureau Credit registry
	Dealing with construction permits (rank)	10		Protecting m
	Score for dealing with construction permits (0–100) Procedures (number)	84.43 10		Score for prote Extent of discl
	Time (days)	27.5 4.4		Extent of direc
	Cost (% of warehouse value) Building quality control index (0–15)	12.0		Ease of shareh Extent of share Extent of own
	Getting electricity (rank) Score for getting electricity (0–100)	2 99.89		Extent of corp
	Procedures (number)	3		Paying taxes
	Time (days) Cost (% of income per capita)	13 35.2		Score for payir Payments (nur
	Reliability of supply and transparency of tariffs index (0–8)	8 40		Time (hours per Total tax and
	Registering property (rank) Score for registering property (0–100)	76.34 7		Postfiling inde
	Procedures (number) Time (days)	5.5		
	Cost (% of property value) Quality of land administration index (0–30)	5.1 27.5		
		27.5		

		Reform making it ea
	Sub-Saharan Africa Ease of doing business score (0–100)	70.31
	Ease of doing busiliess score (0–100)	70.31
~	Getting credit (rank)	8
	Score for getting credit (0–100) Strength of legal rights index (0–12)	90.00 10
	Depth of credit information index (0–8)	8
	Credit bureau coverage (% of adults)	29.9
	Credit registry coverage (% of adults)	0.0
V	Protecting minority investors (rank)	11
	Score for protecting minority investors (0–100)	78.33
	Extent of disclosure index (0–10) Extent of director liability index (0–10)	10 10
	Ease of shareholder suits index (0–10)	9
	Extent of shareholder rights index (0–10)	7
	Extent of ownership and control index (0–10) Extent of corporate transparency index (0–10)	6 5
	Extent of colporate autisparency mack (o To)	5
~	Paying taxes (rank)	91
	Score for paying taxes (0–100) Payments (number per year)	72.37
	Time (hours per year)	179.5
	Total tax and contribution rate (% of profit)	37.2
	Postfiling index (0–100)	62.03
	East Asia & Pacific Ease of doing business score (0–100)	49.07
	- · · ·	
	Getting credit (rank) Score for getting credit (0–100)	172 20.00
	Strength of legal rights index (0–12)	4
	Depth of credit information index (0-8)	0
	Credit bureau coverage (% of adults)	0.0 0.0
	Credit registry coverage (% of adults)	0.0
	Protecting minority investors (rank)	125
	Score for protecting minority investors (0–100) Extent of disclosure index (0–10)	46.67
	Extent of director liability index (0–10)	5
	Ease of shareholder suits index (0–10)	8
	Extent of shareholder rights index (0–10)	5
	Extent of ownership and control index (0–10) Extent of corporate transparency index (0–10)	2
	Extent of corporate transparency index (o 10)	2
	Paying taxes (rank)	96
	Score for paying taxes (0–100) Payments (number per year)	71.42
	Time (hours per year)	168
	Total tax and contribution rate (% of profit)	32.7
	Postfiling index (0–100)	26.68
	OECD high income	
	Ease of doing business score (0–100)	84.14
	Getting credit (rank)	60
	Score for getting credit (0–100) Strength of legal rights index (0–12)	65.00 5
	Depth of credit information index (0–12)	8
	Credit bureau coverage (% of adults)	100.0
	Credit registry coverage (% of adults)	65.7
	Protecting minority investors (rank)	23
	Score for protecting minority investors (0–100)	73.33
	Extent of disclosure index (0–10) Extent of director liability index (0–10)	8
	Ease of shareholder suits index (0–10)	8
	Extent of shareholder rights index (0–10)	7
	Extent of ownership and control index (0–10) Extent of corporate transparency index (0–10)	6 9
	execution corporate transparency index (0-10)	9
	Paying taxes (rank)	24
	Score for paying taxes (0–100) Payments (number per year)	86.91 12
	Time (hours per year)	188
	Total tax and contribution rate (% of profit)	33.1
	Postfiling index (0–100)	93.93

sie	er to do business $ imes$ Change making it more di	fficult to do business
	GNI per capita (US\$) Population	1,440 49,699,862
	Trading across borders (rank) Score for trading across borders (0–100) Time to export	112 68.06
	Documentary compliance (hours) Border compliance (hours) Cost to export	19 16
	Documentary compliance (US\$) Border compliance (US\$) <i>Time to import</i>	191 143
	Documentary compliance (hours) Border compliance (hours) Cost to import	60 180
	Documentary compliance (US\$) Border compliance (US\$)	115 833
	Enforcing contracts (rank)	88 58.27
	Score for enforcing contracts (0–100) Time (days)	465
	Cost (% of claim value) Quality of judicial processes index (0–18)	41.8 9.0
/	Resolving insolvency (rank) Score for resolving insolvency (0–100)	57 57.41
	Time (years) Cost (% of estate)	4.5
	Recovery rate (cents on the dollar) Strength of insolvency framework index (0–16)	22.0 31.2 13.0
	GNI per capita (US\$)	2,780
	Population	116,398
	Trading across borders (rank) Score for trading across borders (0–100)	131 62.08
	Time to export Documentary compliance (hours) Border compliance (hours) Cost to export	24 72
	Documentary compliance (US\$) Border compliance (US\$) <i>Time to import</i>	310 420
	Documentary compliance (hours) Border compliance (hours)	48 96
	Cost to import Documentary compliance (US\$) Border compliance (US\$)	120 685
	Enforcing contracts (rank) Score for enforcing contracts (0–100)	120 53.39
	Time (days)	660
	Cost (% of claim value) Quality of judicial processes index (0–18)	25.8 6.0
	Resolving insolvency (rank)	168
	Score for resolving insolvency (0–100) Time (years)	0.00 no practice
	Cost (% of estate)	no practice
	Recovery rate (cents on the dollar) Strength of insolvency framework index (0–16)	0.0 0.0
	GNI per capita (US\$)	28,380
	Population	51,466,201
	Trading across borders (rank) Score for trading across borders (0–100) Time to export	33 92.52
	Documentary compliance (hours) Border compliance (hours) Cost to export	1 13
	Documentary compliance (US\$) Border compliance (US\$)	11 185
	Time to import Documentary compliance (hours) Border compliance (hours)	1 6
	Cost to import Documentary compliance (US\$) Border compliance (US\$)	27 315
	Enforcing contracts (rank)	2
	Score for enforcing contracts (0–100) Time (days)	84.15 290
	Cost (% of claim value) Quality of judicial processes index (0–18)	12.7 14.5
	Resolving insolvency (rank)	11
	Score for resolving insolvency (0–100) Time (years)	83.01 1.5
	Cost (% of estate)	3.5
	Recovery rate (cents on the dollar) Strength of insolvency framework index (0–16)	84.6 12.0

Strength of insolvency framework index (0-16)

12.0

KOSOVO Ease of doing business rank (1–190)	44	Europe & Central Asia Ease of doing business score (0–100)	74.15	GNI per capita (US\$) Population	3,89 1,830,70
· · · ·					
tarting a business (rank) core for starting a business (0–100)	13 95.68	Getting credit (rank) Score for getting credit (0–100)	12 85.00	 Trading across borders (rank) Score for trading across borders (0–100) 	87.4
rocedures (number)	35.08	Strength of legal rights index (0–12)	11	Time to export	07.
ime (days)	5.5	Depth of credit information index (0–8)	6	Documentary compliance (hours)	
Cost (% of income per capita)	1.0	Credit bureau coverage (% of adults)	0.0	Border compliance (hours)	
Ainimum capital (% of income per capita)	0.0	Credit registry coverage (% of adults)	41.3	Cost to export Documentary compliance (US\$)	12
ealing with construction permits (rank)	100	Protecting minority investors (rank)	95	Border compliance (US\$)	1
core for dealing with construction permits (0-100)	67.92	Score for protecting minority investors (0-100)	53.33	Time to import	
rocedures (number)	12	Extent of disclosure index (0–10)	6	Documentary compliance (hours)	
ime (days)	150	Extent of director liability index (0–10) Ease of shareholder suits index (0–10)	6 4	Border compliance (hours)	
cost (% of warehouse value) uilding quality control index (0–15)	4.9 9.0	Ease of shareholder suits index (0–10) Extent of shareholder rights index (0–10)	4 9	Cost to import Documentary compliance (US\$)	
anding quality control index (o 15)	5.0	Extent of sinderiolder rights index (0 10) Extent of ownership and control index (0–10)	2	Border compliance (US\$)	1
ietting electricity (rank)	113	Extent of corporate transparency index (0–10)	5	1 1 1	
core for getting electricity (0–100)	66.16	(Device a formal)	4.4	Enforcing contracts (rank)	65
rocedures (number) ime (days)	6 36	 Paying taxes (rank) Score for paying taxes (0–100) 	44 81.92	Score for enforcing contracts (0–100) Time (days)	65. 3
ost (% of income per capita)	206.0	Payments (number per year)	10	Cost (% of claim value)	34
eliability of supply and transparency of tariffs index (0–8)	200.0	Time (hours per year)	153.5	Quality of judicial processes index (0–18)	9
		Total tax and contribution rate (% of profit)	15.2		
egistering property (rank)	37	Postfiling index (0–100)	55.50	Resolving insolvency (rank)	
core for registering property (0–100)	78.13			Score for resolving insolvency (0–100)	60.
rocedures (number) me (days)	6 27			Time (years) Cost (% of estate)	1
ost (% of property value)	0.3			Recovery rate (cents on the dollar)	3
uality of land administration index (0–30)	20.5			Strength of insolvency framework index (0–16)	1.
UWAIT		Middle East & North Africa		GNI per capita (US\$)	31.4
ase of doing business rank (1–190)	97	Ease of doing business score (0–100)	62.20	Population	4,136,5
tarting a business (rank)	133	Getting credit (rank)	134	Trading across borders (rank)	1
ore for starting a business (0–100)	81.40	Score for getting credit (0–100)	35.00	Score for trading across borders (0–100)	54
rocedures (number)	7.5	Strength of legal rights index (0–12)	1	Time to export	
me (days)	35.5	Depth of credit information index (0–8)	6	Documentary compliance (hours)	
ost (% of income per capita) linimum capital (% of income per capita)	2.0 0.0	Credit bureau coverage (% of adults) Credit registry coverage (% of adults)	30.7 15.5	Border compliance (hours) Cost to export	
minian capital (70 of meone per capita)	0.0	cicula registry coverage (78 of addits)	15.5	Documentary compliance (US\$)	1
ealing with construction permits (rank)	131	 Protecting minority investors (rank) 	72	Border compliance (US\$)	6
core for dealing with construction permits (0–100)	62.35	Score for protecting minority investors (0–100)	58.33	Time to import	
rocedures (number) me (days)	23 231	Extent of disclosure index (0–10) Extent of director liability index (0–10)	5 9	Documentary compliance (hours) Border compliance (hours)	
ost (% of warehouse value)	1.2	Ease of shareholder suits index (0–10)	9 4	Cost to import	
uilding quality control index (0–15)	13.0	Extent of shareholder rights index (0–10)	3	Documentary compliance (US\$)	3
		Extent of ownership and control index (0-10)	6	Border compliance (US\$)	4
etting electricity (rank)	95	Extent of corporate transparency index (0–10)	8		
core for getting electricity (0–100) rocedures (number)	71.78 7	Paying taxes (rank)	7	Enforcing contracts (rank) Score for enforcing contracts (0–100)	59
ime (days)	65	Score for paying taxes (0–100)	92.48	Time (days)	55
ost (% of income per capita)	63.8	Payments (number per year)	12	Cost (% of claim value)	1
eliability of supply and transparency of tariffs index (0–8)	6	Time (hours per year)	98	Quality of judicial processes index (0–18)	
	69	Total tax and contribution rate (% of profit)	13.0	Desching incohongy (contr)	1
egistering property (rank) core for registering property (0–100)	67.54	Postfiling index (0–100)	not applicable	Resolving insolvency (rank) Score for resolving insolvency (0–100)	39
rocedures (number)	9			Time (years)	55
ime (days)	35			Cost (% of estate)	1
ost (% of property value)	0.5			Recovery rate (cents on the dollar)	3
uality of land administration index (0–30)	17.0			Strength of insolvency framework index (0–16)	
YRGYZ REPUBLIC		Europe & Central Asia		GNI per capita (US\$)	1,1
ase of doing business rank (1–190)	70	Ease of doing business score (0–100)	68.33	Population	6,201,5
tarting a business (rank)	35	Getting credit (rank)	32	 Trading across borders (rank) 	
ore for starting a business (0–100)	92.97	Score for getting credit (0–100)	75.00	Score for trading across borders (0–100)	80
rocedures (number)	4 10	Strength of legal rights index (0–12)	9	Time to export	
me (days) ost (% of income per capita)	1.9	Depth of credit information index (0–8) Credit bureau coverage (% of adults)	6 37.9	Documentary compliance (hours) Border compliance (hours)	
inimum capital (% of income per capita)	0.0	Credit registry coverage (% of adults)	0.0	Cost to export	
initialiti capital (70 of income per capita)	0.0	creatings ay contrage (10 of addits)	0.0	Documentary compliance (US\$)	1
ealing with construction permits (rank)	29	 Protecting minority investors (rank) 	38	Border compliance (US\$)	
core for dealing with construction permits (0–100)	77.10	Score for protecting minority investors (0–100)	66.67	Time to import	
ocedures (number) ne (days)	11 142	Extent of disclosure index (0–10) Extent of director liability index (0–10)	7 5	Documentary compliance (hours) Border compliance (hours)	
ost (% of warehouse value)	142	Ease of shareholder suits index (0–10)	8	Cost to import	
uilding quality control index (0–15)	11.0	Extent of shareholder rights index (0–10)	5	Documentary compliance (US\$)	2
		Extent of ownership and control index (0-10)	8	Border compliance (US\$)	1
etting electricity (rank)	164	Extent of corporate transparency index (0–10)	7		
core for getting electricity (0–100) ocedures (number)	46.01 7	Paying taxes (rank)	150	 Enforcing contracts (rank) Score for enforcing contracts (0–100) 	50
rocedures (number) me (days)	111	Score for paying taxes (0–100)	56.55	Time (days)	50
ost (% of income per capita)	717.7	Payments (number per year)	51	Cost (% of claim value)	4
eliability of supply and transparency of tariffs index (0–8)	0	Time (hours per year)	225	Quality of judicial processes index (0–18)	
		Total tax and contribution rate (% of profit)	29.0		
egistering property (rank)	8	Postfiling index (0–100)	37.38	Resolving insolvency (rank)	17
core for registering property (0–100) rocedures (number)	90.27 3			Score for resolving insolvency (0–100) Time (years)	47
				Cost (% of estate)	1
	3.5				
ime (days) Cost (% of property value)	3.5 0.2			Recovery rate (cents on the dollar)	31

✓ Reform making it easier to do business
✗ Change making it more difficult to do business

LAO PDREase of doing business rank (1-190)154Ease of doing business rank (1-190)154Score for starting a business (cn(k)180Score for starting a business (cn(k)10Cost (% of income per capita)6.6Cost (% of income per capita)0.0Dealing with construction permits (cn(k)99Procedures (number)174Drocedures (number)6.7.94Score for dealing with construction permits (cn(k))99Procedures (number)7.9Frocedures (number)1.5Editing quality control index (0-15)6.5Editing quality control index (0-15)6.5Editing quality control index (0-15)6.5Frocedures (number)763.4Procedures (number)763.4Procedures (number)763.4Procedures (number)763.4Procedures (number)6Time (days)28Score for registering property (ank)85Procedures (number)6Trane (days)28Score for registering property (ank)24Cost (% of income per capita)763Reliability of supply and transparency of tariffs index (0-8)21Procedures (number)4Score for starting a business (ank)24Cost (% of income per capita)10.5Ease of doing business (ank)24Score for starting a business (ank)55Dealing with construction permits (cank)56Procedures (number)14Time (days)5			
Score for starting a business (0–100) 60.93 S Procedures (number) 10 10 Cost (% of income per capita) 0.0 0 Minimum capital (% of income per capita) 0.0 0 Dealing with construction permits (ank) 99 Procedures (number) 12 Time (days) 92 E E Cost (% of warehouse value) 4.9 E Building quality control index (0–15) 6.5 E Score for dealing with construction permits (ank) 99 E Score for dealing with construction permits (ank) 91 E Building quality control index (0–15) 6.5 E Score for getting electricity (ank) 5 E Cost (% of income per capita) 763.4 P Registering property (mak) 85 E E Core for registering property (mak) 85 E E Core for registering property (mak) 64 S E Procedures (number) 10.0 10 E Core for starting a business ra		154	E
cost (% of income per capita) 6.6 C Minimum capital (% of income per capita) 0.0 C Dealing with construction permits (0–100) 67.94 S Score for dealing with construction permits (0–100) 67.94 S Time (days) 92 E Cost (% of warehouse value) 4.9 E Building quality control index (0–15) 6.5 E Score for geting electricity (ank) 156 E Score for geting electricity (ank) 85 P Cost (% of income per capita) 76.14 P Registering property (ank) 85 Score for registering property (0–100) 64.93 Procedures (number) 6 T T Procedures (number) 6 C C Score for registering property (0–100) 94.13 S S Procedures (number) 4 S S Cost (% of income per capita) 16 C S Time (days) 5.5 D C S Cost (% of income per capita)	Starting a business (rank) Score for starting a business (0–100) Procedures (number)	60.93 10	S
Score for dealing with construction permits (0-100) 67.94 S Procedures (number) 12 E Time (days) 92 E Cost (% of warehouse value) 4.9 E Building quality control index (0-15) 6.5 E Cost (% of income per capita) 763.4 F Procedures (number) 7 F Time (days) 05 S Score for getiting property (ank) 85 S Procedures (number) 763.4 F Procedures (number) 6 763.4 Procedures (number) 6 763.4 Procedures (number) 8 5 Score for registering property (0-100) 64.93 7 Quality of land administration index (0-30) 10.5 1 LATVIA 2 4 5 Score for stating a business (ank) 24 5 Score for dating abusiness (ank) 5.6 5 Score for dealing with construction permits (ank) 56 5 Score for dealing with co	Cost (% of income per capita)	6.6	C
Building quality control index (0-15) 6.5 E Getting electricity (rank) 156 Score for getting electricity (0-100) 52.77 Procedures (number) 7 Time (days) 105 Score for registering property (ank) 85 Score for registering property (0-100) 64.33 Procedures (number) 6 Time (days) 28 Cost (% of property value) 3.1 Quality of land administration index (0-30) 10.5 EATVIA C Ease of doing business rank (1-190) 19 Starting a business (rank) 24 Score for starting a business (rank) 24 Score for dealing with construction permits (rank) 56 Score for dealing with construction permits (rank) 56 Score for dealing with construction permits (rank) 56 Score for getting electricity (rank) 53 Score for dealing with construction permits (rank) 56 Score for dealing with construction permits (rank) 56 Score for dealing with construction permits (rank) 50 <td< td=""><th>Score for dealing with construction permits (0–100) Procedures (number)</th><td>67.94 12</td><td>S</td></td<>	Score for dealing with construction permits (0–100) Procedures (number)	67.94 12	S
Score for getting electricity (0-100) 52.77 Procedures (number) 7 Time (days) 105 Cost (% of income per capita) 763.4 Registering property (ank) 85 Score for registering property (0-100) 64.93 Procedures (number) 6 Time (days) 28 Cost (% of property value) 3.1 Quality of land administration index (0-30) 10.5 LATVIA C Ease of doing business rank (1-190) 9 Starting a business (cank) 24 Score for starting a business (cank) 24 Score for starting a business (cank) 24 Cost (% of income per capita) 1.6 Minimum capital (% of income per capita) 0.0 Dealing with construction permits (nank) 56 Score for dealing with construction permits (nank) 56 Score for dealing with construction permits (nank) 58 Score for dealing with construction permits (nank) 53 Score for dealing with construction permits (nank) 53 Score for dealing with construction permits (nank)<	Building quality control index (0–15)	6.5	E
Reliability of supply and transparency of tariffs index (0-8) 2 T Registering property (rank) 85 Score for registering property (0-100) 64.93 Procedures (number) 6 Time (days) 28 Cost (% of property value) 3.1 Quality of land administration index (0-30) 10.5 LATVIA 24 Ease of doing business (rank) 24 Score for starting a business (rank) 24 Score for starting a business (rank) 24 Score for dealing with construction permits (rank) 55 Cost (% of income per capita) 1.6 Minimum capital (% of income per capita) 0.0 Poscedures (number) 14 Time (days) 192 Cost (% of warehouse value) 0.5 Building quality control index (0-15) 12.0 Edetting property (rank) 25 Score for registering property (on-100) 82.24 Procedures (number) 4 Time (days) 107 Score for registering property (rank) 25 Score for registering property (on-100) 82.24	Score for getting electricity (0–100) Procedures (number)	52.77 7	P
Score for registering property (0–100) 64.93 Procedures (number) 6 Time (days) 28 Cost (% of property value) 3.1 Quality of land administration index (0–30) 10.5 LATVIA Cost Ease of doing business rank (1–190) 19 Starting a business (rank) 24 Score for starting a busines (0–100) 94.13 Procedures (number) 4 Time (days) 5.5 Cost (% of income per capita) 1.6 Minimum capital (% of income per capita) 0.0 Procedures (number) 14 Forcedures (number) 14 Time (days) 192 Cost (% of warehouse value) 0.5 Building quality control index (0–15) 12.0 Building quality control index (0–15) 12.0 E Score for getting property (rank) 53 Score for getting property (rank) 53 Score for getting property (rank) 25 Score for registering property (rank) 25 Score for for dealing with construction permits (r	Reliability of supply and transparency of tariffs index (0-8)	2	T T
Cost (% of property value) Quality of land administration index (0-30)3.1 10.5LATVIAC Ease of doing business rank (1-190)19Ease of doing business rank (1-190)919Starting a business (0-100)94.13S S Procedures (number)4Time (days)5.5D Score for strating a business (0-100)73.46Cost (% of income per capita)16C Score for dealing with construction permits (0-100)73.46Procedures (number)1414Editing quality control index (0-15)12.0EGetting electricity (rank)53SScore for getting electricity (o-100)82.24Procedures (number)4Time (days)107Cost (% of income per capita)107Getting electricity (rank)53Score for getting electricity (o-100)82.24Procedures (number)4Time (days)107Cost (% of income per capita)258.9PPRegistering property (rank)25Score for registering property (0-100)81.45Procedures (number)4Time (days)16.5Cost (% of property value)2.0Quality of land administration index (0-30)21.5LEBANON146Ease of doing business (rank)146Score for starting a business (rank)140Cost (% of income per capita)40.0Minimum capital (% of income per capita)150Discore for starting a business (0-100)	Score for registering property (0–100) Procedures (number)	64.93 6	٢
Ease of doing business rank (1-190) 19 E Store for starting a business (0-100) 94.13 S Procedures (number) 4 S Cost (% of income per capita) 1.6 C Minimum capital (% of income per capita) 0.0 C Dealing with construction permits (0-100) 73.46 S Procedures (number) 14 S Time (days) 192 E Cost (% of warehouse value) 0.5 E Building quality control index (0-15) 12.0 E Getting electricity (rank) 53 S Score for getting electricity (0-100) 82.24 P Procedures (number) 4 P Cost (% of varehouse value) 0.5 E Score for getting electricity (10-100) 82.24 P Procedures (number) 4 P Time (days) 107 S Cost (% of income per capita) 258.9 P Registering property (ank) 20 Quality of land administration index (0-30) 21.5	Cost (% of property value) Quality of land administration index (0–30)	3.1	6
Score for starting a business (0–100) 94.13 S Procedures (number) 4 S Time (days) 5.5 D Cost (% of income per capita) 1.6 C Minimum capital (% of income per capita) 0.0 C Dealing with construction permits (rank) 56 P Score for dealing with construction permits (0–100) 73.46 S Procedures (number) 1.4 E S Time (days) 192 E E Cost (% of warehouse value) 0.5 E Building quality control index (0–15) 12.0 E Building quality control index (0–15) 12.0 E E E Getting electricity (rank) 53 S Score for getting electricity (apply and transparency of tariffs index (0–8) T T Procedures (number) 4 P T T T Registering property (rank) 25 S S S S S S S S Procedures (number) 4 16.5		19	
Cost (% of income per capita)1.6CostMinimum capital (% of income per capita)0.00.0Dealing with construction permits (0-100)73.4655Score for dealing with construction permits (0-100)73.4655Time (days)192192Cost (% of warehouse value)0.555Building quality control index (0-15)12.055Getting electricity (rank)5353Score for getting electricity (0-100)82.2474Procedures (number)444Time (days)10752Cost (% of income per capita)2525Registering property (rank)2525Score for getting property (0-100)81.4574Procedures (number)47Time (days)16.555Cost (% of property value)2020Quality of land administration index (0-30)21.521.5LEBANON1428Starting a business (rank)14650Score for starting a business (0-100)78.6350Procedures (number)850Time (days)1550Cost (% of income per capita)40.060Minimum capital (% of income per capita)38.960Dealing with construction permits (rank)17070Score for dealing with construction permits (0-100)52.6950Procedures (number)13.060Store for dealing with construction permits (0-100)52.69	Score for starting a business (0–100) Procedures (number)	94.13 4	S
Score for dealing with construction permits (0-100)73.46SProcedures (number)14Ime (days)192Cost (% of warehouse value)0.5Building quality control index (0-15)12.0Getting electricity (rank)53Score for getting electricity (rank)53Score for getting electricity (rank)53Procedures (number)4Procedures (number)4Procedures (number)4Procedures (number)107Score for registering property (rank)25Score for registering property (nank)25Score for registering property (nank)25Cost (% of property value)2.0Quality of land administration index (0-30)21.5LEBANONMEase of doing business rank (1-190)142Score for starting a business (nank)146Score for starting a business (nank)146Score for starting a business (nank)107Score for dealing with construction permits (nank)170Score for dealing with construction permits (nank)170Score for dealing with construction permits (0-100)52.69Procedures (number)13.0Ime (days)277EEGetting electricity (rank)124EScore for dealing with construction permits (0-100)Score for dealing with construction permits (0-100)52.69Procedures (number)13.0EEGetting electricity (rank)124E <t< td=""><th>Cost (% of income per capita)</th><td>1.6</td><td>C</td></t<>	Cost (% of income per capita)	1.6	C
Cost (% of warehouse value)0.5EBuilding quality control index (0–15)12.0EGetting electricity (rank)53EScore for getting electricity (0–100)82.24Procedures (number)4PTime (days)107SReliability of supply and transparency of tariffs index (0–8)7Registering property (rank)25Score for registering property (nank)25Cost (% of property value)2.0Quality of land administration index (0–30)21.5LEBANONMEase of doing business rank (1–190)142Starting a business (rank)146Score for starting a business (nank)146Score for starting a business (nank)146Score for starting a business (nank)15Dealing with construction permits (rank)170Score for dealing with construction permits (0–100)22.2Procedures (number)8Score for dealing with construction permits (nank)170Score for dealing with construction permits (0–100)22.2EEGetting electricity (nank)124EEGetting electricity (rank)124EEGetting electricity (rank)194P194Pincedures (number)4Time (days)13.0EEGetting electricity (rank)124EEGetting property (rank)105Score for registering property (rank)	Score for dealing with construction permits (0–100) Procedures (number)	73.46 14	S
Getting electricity (rank)53EScore for getting electricity (0-100)82.24Procedures (number)4Time (days)107Cost (% of income per capita)258.9Reliability of supply and transparency of tariffs index (0-8)7Registering property (rank)25Score for registering property (0-100)81.45Procedures (number)4Time (days)16.5Cost (% of property value)2.0Quality of land administration index (0-30)21.5LEBANONMEase of doing business rank (1-190)142Starting a business (rank)146Score for starting a business (0-100)78.63Score for starting a business (rank)146Cost (% of income per capita)40.0Cost (% of income per capita)38.9Cost (% of income per capita)38.9Cost (% of workhouse value)7.1Beiliding with construction permits (rank)170Score for dealing with construction permits (0-100)52.69Procedures (number)12.2Time (days)277EEGetting electricity (rank)124EScore for income per capita)Building quality control index (0-15)13.0EEGetting electricity (rank)124FFCost (% of income per capita)89Score for registering property (rank)105Procedures (number)4Time (days)7Cost	Cost (% of warehouse value)	0.5	E
Cost (% of income per capita)258.9PReliability of supply and transparency of tariffs index (0–8)7TRegistering property (rank)257Score for registering property (0–100)81.45Procedures (number)4Time (days)16.5Cost (% of property value)2.0Quality of land administration index (0–30)21.5LEBANONMEase of doing business rank (1–190)142Starting a business (rank)146Score for starting a business (0–100)78.63Procedures (number)8Time (days)15Cost (% of income per capita)40.0Cost (% of income per capita)40.0Minimum capital (% of income per capita)38.9Dealing with construction permits (0–100)52.69Procedures (number)22Time (days)77Edidy (additionation (0–15)13.0Editing quality control index (0–15)13.0Editing quality control index (0–15)13.0Editing quality control index (0–15)14.4Score for getting electricity (rank)124Score for getting property (rank)105Procedures (number)4Registering property (rank)105Score for registering property (rank)105Score for registering property (rank)105Score for registering property (rank)77Cost (% of income per capita)119.4Reliability of supply and transparency of tariffs index (0–8)15 <t< td=""><th>Score for getting electricity (0–100) Procedures (number)</th><td>82.24 4</td><td>E</td></t<>	Score for getting electricity (0–100) Procedures (number)	82.24 4	E
Score for registering property (0–100) 81.45 Procedures (number) 4 Time (days) 16.5 Cost (% of property value) 2.0 Quality of land administration index (0–30) 21.5 LEBANION N Ease of doing business rank (1–190) 142 Starting a business (rank) 146 Score for starting a business (0–100) 78.63 Procedures (number) 8 Time (days) 15 Cost (% of income per capita) 40.0 Minimum capital (% of income per capita) 38.9 Dealing with construction permits (rank) 170 Procedures (number) 22 Forcedures (number) 22 Forcedures (number) 22 Ediding with construction permits (rank) 170 Procedures (number) 22 Ediding quality control index (0–15) 13.0 Euiding quality control index (0–15) 13.0 Euiding quality control index (0–15) 14.0 Cost (% of income per capita) 119.4 Reliability of supply and transparency of tariffs index (0–8) 0 Time (days)	Cost (% of income per capita)	258.9	P T
Cost (% of property value) 2.0 Quality of land administration index (0-30) 21.5 LEBANON M Ease of doing business rank (1-190) 142 Starting a business (rank) 146 Score for starting a business (0-100) 78.63 Procedures (number) 8 Time (days) 15 Cost (% of income per capita) 40.0 Minimum capital (% of income per capita) 38.9 Dealing with construction permits (rank) 170 Score for starting a business (0-100) 52.69 Score for dealing with construction permits (0-100) 52.69 Procedures (number) 22 Time (days) 277 Getting electricity (rank) 124 Score for dealing with construction permits (0-100) 52.69 Score for getting electricity (rank) 124 Score for getting electricity (-0100) 62.75 Procedures (number) 4 P Time (days) 89 S Cost (% of income per capita) 119.4 P Reliability of supply and transparency of tariffs index (0-8) 0 T	Score for registering property (0–100) Procedures (number)	81.45 4	
Ease of doing business rank (1–190)142Ease of doing business (rank)146CStarting a business (rank)146CScore for starting a business (0–100)78.63SProcedures (number)8STime (days)15DCost (% of income per capita)40.0CMinimum capital (% of income per capita)38.9CDealing with construction permits (rank)170PScore for dealing with construction permits (0–100)52.69SProcedures (number)22EScore for dealing with construction permits (0–100)52.69SBuilding quality control index (0–15)13.0EBuilding quality control index (0–15)13.0ECost (% of income per capita)124ECost (% of income per capita)119.4PReliability of supply and transparency of tariffs index (0–8)0TRegistering property (rank)105PScore for registering property (nank)105PScore for registering property (nank)105PScore for registering property (nank)105PScore for registering property (nank)37Cost (% of property value)6.0	Cost (% of property value) Quality of land administration index (0–30)	2.0	
Score for starting a business (0–100)78.63SProcedures (number)85Dealing with construction per capita)40.06Minimum capital (% of income per capita)38.96Dealing with construction permits (rank)170PScore for dealing with construction permits (0–100)52.69SProcedures (number)22ETime (days)7.1EBuilding quality control index (0–15)13.0EGetting electricity (rank)124ECost (% of income per capita)89SCost (% of income per capita)119.4PReliability of supply and transparency of tariffs index (0–8)0TRegistering property (rank)105PScore for registering property (rank)105PScore for registering property (rank)37CCost (% of property value)6.07		142	
Time (days)15DCost (% of income per capita)40.0CostMinimum capital (% of income per capita)38.9CostDealing with construction permits (rank)170PScore for dealing with construction permits (o-100)52.69SProcedures (number)22ETime (days)277EScore for dealing with construction permits (o-100)71.1EBuilding quality control index (0-15)13.0EScore for getting electricity (rank)124EScore for getting electricity (o-100)62.75FProcedures (number)4PTime (days)89SCost (% of income per capita)119.4PReliability of supply and transparency of tariffs index (0-8)0TRegistering property (rank)105FScore for registering property (o-100)59.44PProcedures (number)88Time (days)37Cost (% of property value)6.0	Score for starting a business (0-100)	78.63	S
Score for dealing with construction permits (0–100)52.69SProcedures (number)2222Cost (% of warehouse value)7.1EBuilding quality control index (0–15)13.0EGetting electricity (rank)124EScore for getting electricity (o–100)62.75Procedures (number)4PTime (days)89SCost (% of income per capita)119.4Reliability of supply and transparency of tariffs index (0–8)TRegistering property (rank)105Score for registering property (0–100)59.44Procedures (number)8Time (days)37Cost (% of property value)6.0	Cost (% of income per capita)	40.0	C
Cost (% of warehouse value) 7.1 E Building quality control index (0–15) 13.0 E Getting electricity (rank) 124 E Score for getting electricity (0–100) 62.75 F Procedures (number) 4 P Imme (days) 89 S Cost (% of income per capita) 119.4 P Reliability of supply and transparency of tariffs index (0–8) 0 T Registering property (rank) 105 P Score for registering property (0–100) 59.44 P Procedures (number) 8 7 Time (days) 37 Cost (% of property value) 6.0	Score for dealing with construction permits (0–100) Procedures (number)	52.69 22	S
Getting electricity (rank) 124 E Score for getting electricity (0–100) 62.75 Procedures (number) 4 P Time (days) 89 S Cost (% of income per capita) 119.4 P Reliability of supply and transparency of tariffs index (0–8) 0 T Registering property (rank) 105 P Score for registering property (0–100) 59.44 Procedures (number) Time (days) 37 Cost (% of property value)	Cost (% of warehouse value)	7.1	E
Time (days) 89 5 Cost (% of income per capita) 119.4 P Reliability of supply and transparency of tariffs index (0–8) 0 T Registering property (rank) 105 P Score for registering property (0–100) 59.44 Procedures (number) 8 Time (days) 37 Cost (% of property value) 6.0	Score for getting electricity (0-100)	62.75	E
Registering property (rank) 105 P Score for registering property (0–100) 59.44 P Procedures (number) 8 8 Time (days) 37 Cost (% of property value) 6.0	Time (days) Cost (% of income per capita)	119.4	P T
Cost (% of property value) 6.0	Score for registering property (0–100) Procedures (number)	59.44 8	
	Cost (% of property value)	6.0	

x

	✔ Reform making it ea
East Asia & Pacific Ease of doing business score (0–1	00) 51.26
Getting credit (rank)	73
Score for getting credit (0–100) Strength of legal rights index (0–12)	60.00 6
Depth of credit information index (0–12)	
Credit bureau coverage (% of adults) Credit registry coverage (% of adults)	0.0 14.5
Protecting minority investors (ran Score for protecting minority investors	
Extent of disclosure index (0–10)	6
Extent of director liability index (0–10) Ease of shareholder suits index (0–10)	
Extent of shareholder rights index (0-	10) 4
Extent of ownership and control index Extent of corporate transparency index	
	. ,
Paying taxes (rank) Score for paying taxes (0–100)	155 54.22
Payments (number per year)	35
Time (hours per year) Total tax and contribution rate (% of p	orofit) 362 24.1
Postfiling index (0–100)	18.57
OECD high income Ease of doing business score (0–1	00) 79.59
Getting credit (rank)	12
Score for getting credit (0–100)	85.00
Strength of legal rights index (0–12) Depth of credit information index (0–8	3) 9 8
Credit bureau coverage (% of adults)	44.6
Credit registry coverage (% of adults)	93.3
Protecting minority investors (ran	
Score for protecting minority investors Extent of disclosure index (0–10)	(0-100) 5
Extent of director liability index (0–10) Ease of shareholder suits index (0–10)	
Extent of shareholder rights index (0–10)	
Extent of ownership and control index Extent of corporate transparency index	
Paying taxes (rank) Score for paying taxes (0–100)	13 89.74
Payments (number per year)	7
Time (hours per year) Total tax and contribution rate (% of p	orofit) 168.5 36.0
Postfiling index (0–100)	98.11
Middle East & North Africa	
Ease of doing business score (0–1	00) 54.04
Getting credit (rank)	124
Score for getting credit (0–100) Strength of legal rights index (0–12)	40.00 2
Depth of credit information index (0–8 Credit bureau coverage (% of adults)	3) 6 0.0
Credit registry coverage (% of adults)	23.6
Protecting minority investors (ran	k) 140
Score for protecting minority investors Extent of disclosure index (0–10)	(0–100) 41.67 9
Extent of director liability index (0–10)) 1
Ease of shareholder suits index (0–10) Extent of shareholder rights index (0–	
Extent of ownership and control index	(0-10) 1
Extent of corporate transparency index	x (0–10) 5
Paying taxes (rank) Score for paying taxes (0–100)	113 67.94
Payments (number per year)	20
Time (hours per year) Total tax and contribution rate (% of p	181 profit) 31.1
Postfiling index (0–100)	27.48

asie	r to do business X Change making it more difficu	
	GNI per capita (US\$) Population	2,270 6,858,160
~	Trading across borders (rank)	76
	Score for trading across borders (0–100) Time to export	78.12
	Documentary compliance (hours) Border compliance (hours)	60 9
	Cost to export	235
	Documentary compliance (US\$) Border compliance (US\$)	140
	Time to import Documentary compliance (hours)	60
	Border compliance (hours) Cost to import	11
	Documentary compliance (US\$) Border compliance (US\$)	115 224
	Enforcing contracts (rank)	162
	Score for enforcing contracts (0–100) Time (days)	41.99 828
	Cost (% of claim value) Quality of judicial processes index (0–18)	31.6 3.5
	Resolving insolvency (rank)	168
	Score for resolving insolvency (0–100) Time (years)	0.00 no practice
	Cost (% of estate) Recovery rate (cents on the dollar)	no practice 0.0
	Strength of insolvency framework index (0–16)	0.0
	GNI per capita (US\$) Population	14,740 1,940,740
	Trading across borders (rank)	26
	Score for trading across borders (0–100) Time to export	95.26
	Documentary compliance (hours) Border compliance (hours)	2 24
	Cost to export	35
	Documentary compliance (US\$) Border compliance (US\$)	150
	Time to import Documentary compliance (hours)	1
	Border compliance (hours) Cost to import	0
	Documentary compliance (US\$) Border compliance (US\$)	0 0
	Enforcing contracts (rank) Score for enforcing contracts (0–100)	20 71.66
	Time (days) Cost (% of claim value)	469 23.1
	Quality of judicial processes index (0–18)	12.5
	Resolving insolvency (rank)	54 59.60
	Score for resolving insolvency (0–100) Time (years)	1.5
	Cost (% of estate) Recovery rate (cents on the dollar)	10.0 41.1
	Strength of insolvency framework index (0–16)	12.0
	GNI per capita (US\$) Population	8,310 6,082,357
	Trading across borders (rank) Score for trading across borders (0–100)	150 57.90
	Time to export Documentary compliance (hours)	48
	Border compliance (hours) Cost to export	96
	Documentary compliance (US\$) Border compliance (US\$)	100 480
	Time to import Documentary compliance (hours)	72
	Border compliance (hours) Cost to import	180
	Documentary compliance (US\$) Border compliance (US\$)	135 790
	Enforcing contracts (rank)	135
	Score for enforcing contracts (0–100) Time (days)	49.85 721
	Cost (% of claim value) Quality of judicial processes index (0–18)	30.8 6.0
	Resolving insolvency (rank)	151
	Score for resolving insolvency (0–100) Time (years)	29.55 3.0
	Cost (% of estate) Recovery rate (cents on the dollar)	15.0 31.7
	Strength of insolvency framework index (0–16)	4.0

LESOTHO		Sub-S
Ease of doing business rank (1–190)	106	Ease o
Starting a business (rank)	119	Gettin
Score for starting a business (0–100) Procedures (number)	83.13 7	Score for Strengt
Time (days)	29	Depth o
Cost (% of income per capita) Minimum capital (% of income per capita)	7.1 0.0	Credit Credit
Dealing with construction permits (rank)	171	Protec
Score for dealing with construction permits (0-100)	52.36 10	Score for
Procedures (number) Time (days)	183	Extent Extent
Cost (% of warehouse value) Building quality control index (0–15)	11.7 5.0	Ease of Extent
	157	Extent
Getting electricity (rank) Score for getting electricity (0–100)	52.38	Extent
Procedures (number) Time (days)	5 114	Paying Score for
Cost (% of income per capita)	1,247.1	Paymer
Reliability of supply and transparency of tariffs index (0–8)	Ŭ	Time (h Total ta
Registering property (rank) Score for registering property (0–100)	108 58.25	Postfilir
Procedures (number)	4	
Time (days) Cost (% of property value)	43 8.0	
Quality of land administration index (0–30)	9.5	
LIBERIA Ease of doing business rank (1–190)	174	Sub-S Ease o
Starting a business (rank)	80	Gettin
Score for starting a business (0–100) Procedures (number)	88.14 5	Score f Strengt
Time (days)	18	Depth o
Cost (% of income per capita) Minimum capital (% of income per capita)	12.6 0.0	Credit Credit
Dealing with construction permits (rank)	185	Protec
Score for dealing with construction permits (0–100) Procedures (number)	28.94 25	Score f
Time (days)	87	Extent
Cost (% of warehouse value) Building quality control index (0–15)	38.1 2.0	Ease of Extent
Getting electricity (rank)	172	Extent Extent
Score for getting electricity (0-100)	35.06	
Procedures (number) Time (days)	4 482	Paying Score for
Cost (% of income per capita) Reliability of supply and transparency of tariffs index (0–8)	3,491.7 0	Paymer Time (h
		Total ta Postfilir
Registering property (rank) Score for registering property (0–100)	182 31.09	POSUIIII
Procedures (number) Time (days)	10 44	
Cost (% of property value)	13.8	
Quality of land administration index (0–30) LIBYA	3.5	Midd
Ease of doing business rank (1–190)	186	Ease o
Starting a business (rank) Score for starting a business (0–100)	160 73.56	Gettin Score fo
Procedures (number)	10	Strengt
Time (days) Cost (% of income per capita)	35 23.0	Depth o Credit I
Minimum capital (% of income per capita)	26.6	Credit r
Dealing with construction permits (rank)	186	Protec
Score for dealing with construction permits (0–100) Procedures (number)	0.00 no practice	Score for Extent
Time (days) Cost (% of warehouse value)	no practice no practice	Extent Ease of
Building quality control index (0–15)	no practice	Extent
Getting electricity (rank)	136	Extent Extent
Score for getting electricity (0–100) Procedures (number)	59.13 4	Paying
Time (days)	118 270.8	Score f
Cost (% of income per capita) Reliability of supply and transparency of tariffs index (0–8)	270.8	Paymer Time (h
Registering property (rank)	187	Total ta Postfilir
Score for registering property (0–100) Procedures (number)	0.00 no practice	
Time (days)	no practice	
Cost (% of property value) Quality of land administration index (0–30)	no practice no practice	

	✓ Reform making it ea
Sub-Saharan Africa Ease of doing business score (0–100)	60.60
Getting credit (rank)	85
Score for getting credit (0–100)	55.00
Strength of legal rights index (0–12) Depth of credit information index (0–8)	5
Credit bureau coverage (% of adults)	11.3
Credit registry coverage (% of adults)	0.0
Protecting minority investors (rank) Score for protecting minority investors (0–100)	110 50.00
Extent of disclosure index (0-10)	3
Extent of director liability index (0–10) Ease of shareholder suits index (0–10)	4
Extent of shareholder rights index (0–10)	6
Extent of ownership and control index (0–10) Extent of corporate transparency index (0–10)	3 5
Paying taxes (rank)	108
Score for paying taxes (0-100)	68.91
Payments (number per year) Time (hours per year)	32 327
Total tax and contribution rate (% of profit)	13.6
Postfiling index (0–100)	66.94
Sub-Saharan Africa Ease of doing business score (0–100)	43.51
Getting credit (rank)	112
Score for getting credit (0–100)	45.00
Strength of legal rights index (0–12) Depth of credit information index (0–8)	9 0
Credit bureau coverage (% of adults)	0.0
Credit registry coverage (% of adults)	1.8
Protecting minority investors (rank)	180
Score for protecting minority investors (0–100) Extent of disclosure index (0–10)	26.67 4
Extent of director liability index (0–10) Ease of shareholder suits index (0–10)	1
Extent of shareholder rights index (0–10)	3
Extent of ownership and control index (0–10) Extent of corporate transparency index (0–10)	1
Paying taxes (rank) Score for paying taxes (0–100)	67 76.70
Payments (number per year)	33 139.5
Time (hours per year) Total tax and contribution rate (% of profit)	45.5
Postfiling index (0–100)	98.62
Middle East & North Africa Ease of doing business score (0–100)	33.44
Getting credit (rank)	186
Score for getting credit (0-100)	0.00
Strength of legal rights index (0–12) Depth of credit information index (0–8)	0
Credit bureau coverage (% of adults)	0.0
Credit registry coverage (% of adults)	0.6
Protecting minority investors (rank) Score for protecting minority investors (0–100)	185 25.00
Extent of disclosure index (0-10)	4
Extent of director liability index (0–10) Ease of shareholder suits index (0–10)	1 4
Extent of shareholder rights index (0–10)	4 1
Extent of ownership and control index (0–10) Extent of corporate transparency index (0–10)	1
Paying taxes (rank)	128
Score for paying taxes (0-100)	63.61
Payments (number per year) Time (hours per year)	19 889
Total tax and contribution rate (% of profit)	32.6
Postfiling index (0–100)	90.16

easie	er to do business X Change making it more diffic	
	GNI per capita (US\$) Population	1,280 2,233,339
V	Trading across borders (rank) Score for trading across borders (0–100)	38 91.86
	Time to export Documentary compliance (hours) Border compliance (hours)	1
	Cost to export Documentary compliance (US\$) Border compliance (US\$)	90 150
	Time to import Documentary compliance (hours) Border compliance (hours)	1 5
	Cost to import Documentary compliance (US\$) Border compliance (US\$)	90 150
	Enforcing contracts (rank) Score for enforcing contracts (0–100)	95 57.18
	Time (days) Cost (% of claim value) Quality of judicial processes index (0–18)	615 31.3 8.5
	Resolving insolvency (rank) Score for resolving insolvency (0–100)	126 36.91
	Time (years) Cost (% of estate) Recovery rate (cents on the dollar) Strength of incolumna, framework index (0, 16)	2.6 20.0 27.9 7.0
	Strength of insolvency framework index (0–16) GNI per capita (US\$)	380
	Population Trading across borders (rank)	4,731,906 179
	Score for trading across borders (0–100) Time to export Documentary compliance (hours)	27.77
	Border compliance (hours) Cost to export Documentary compliance (US\$)	193
	Border compliance (US\$) Time to import	1,113
	Documentary compliance (hours) Border compliance (hours) Cost to import	217
	Documentary compliance (US\$) Border compliance (US\$)	230 1,013
	Enforcing contracts (rank) Score for enforcing contracts (0–100)	175 35.23
	Time (days) Cost (% of claim value) Quality of judicial processes index (0–18)	1,300 35.0 7.5
	Resolving insolvency (rank) Score for resolving insolvency (0–100)	111 40.50
	Time (years) Cost (% of estate)	3.0 30.0
	Recovery rate (cents on the dollar) Strength of insolvency framework index (0–16)	17.2 10.0
	GNI per capita (US\$) Population	6,540 6,374,616
	Trading across borders (rank) Score for trading across borders (0–100)	128 64.66
	Time to export Documentary compliance (hours) Border compliance (hours)	72 72
	Cost to export	50
	Border compliance (US\$) <i>Time to import</i> Documentary compliance (hours)	575 96
	Border compliance (hours) Cost to import Documentary compliance (US\$) Border compliance (US\$)	79 60 637
	Enforcing contracts (rank)	141
	Score for enforcing contracts (0–100) Time (days) Cost (% of claim value) Quality of judicial processes index (0–18)	48.41 690 27.0 4.0
	Resolving insolvency (rank)	4.0
	Score for resolving insolvency (0–100) Time (years)	0.00 no practice
	Cost (% of estate) Recovery rate (cents on the dollar) Strength of insolvency framework index (0–16)	no practice 0.0 0.0

LITHUAVIA OSCO high income Ease of doing business core (0-100) Starting a business (or-10) 921 Score for starting a business (or-10) 921 Score for starting a business (or-10) Immun capital (% of income per capita) 0.5 Credit participant (% of adults) Dealing with construction permits (ank) Score for approxemas (% of adults) Score for approxemas (% of adults) Dealing with construction permits (ank) Score for approxemas (% of adults) Score for approxemas (% of adults) Dealing with construction permits (ank) Score for approxemas (% of adults) Score for approxemas (% of adults) Dealing with construction permits (ank) Score for approxemas (% of adults) Score for approxemas (% of adults) Certify approxemas (% of adults) Protecting minority investors (ank) Score for approxemas (% of adults) Score for approxemas (% of adults) Protecting minority investors (ank) Score for approxemas (% of adults) Procedures (number) 33 Score for approxemas (% of adults) Resisteing property (ank) 33 Score for approxemas (% of adults) Resisteing property (ank) 73 Score for approxemas (% of adults) Procedures (numbe) 33					
Starting a busines (ank) 31 Scene for starting a busines (0-100) 92.18 Procedures (number) 5.5 Depth of ceels information index (0-3) Desting with construction permits (ank) 5.5 Desting with construction permits (ank) 5.6 Desting with construction permits (ank) 5.7 Procedures (number) 74 Desting with construction permits (ank) 5.00 Scene for applicing and incomp			14		
Score for starting a business (b-100) 93.18 Score for getting recetts (b-100) Procedures (number) 45 Score for getting recetts (b-100) Dealing with construction permits (ank) 57 Credit registry coverage (% of adults) Dealing with construction permits (ank) 74 Proceeding mininority investors (ank) Cost (% of income per capita) 74 Proceeding mininority investors (ank) Cost (% of weak excitation permits (ank) 74 Proceeding mininority investors (ank) Cost (% of weak excitation permits (ank) 74 Proceeding mininority investors (ank) Cost (% of weak excitation permits (ank) 74 Proceeding mininority investors (ank) Cost (% of mome per capita) 74 Proceeding mininority investors (ank) Time (days) 75 Proceeding (ank) 75 Registering property (ank) 73 Score for paying taxes (b-100) 73 Score for registing abusiness: (ank) 73 Score for paying taxes (ank) 74 74 74 74 74 74 74 74 74 74 74 74 74 74 74 74					
Proceedures (number) 4 Strength of legal rights index (0-12) Cost (% of income per capita) 0.5 Credit buresa coverage (% of adults) Minimum capital (% of income per capita) 0.5 Credit buresa coverage (% of adults) Dealing with construction permits (and) 84.88 Scree for protecting minority investors (and) Scree for patient per capita) 0.3 Scree for patient per capita) Scree for patient per capita) Getting dectricity (mak) 0.3 Scree for patient per capita) Scree for patient per capita) Getting dectricity (mak) 26 Scree for patient per capita) Scree for patient per capita) Receiver, (number) 84.84 Protecting monority intex (0-10) Extent of convention target capita) Receiver, (number) 35 Scree for patient per capita) Scree for patient per capita) Receiver, (number) 35 Scree for patient per capita) Scree for patient per capita) Receiver, (number) 35 Scree for patient per capita) Scree for patient per capita) Receiver, (number) 35 Scree for patient per capita) Scree for patient per capita) Receiver, (number) 35					
Cod (% of income per capita) 0.5 Credit bureau coverage (% of adults) Dealing with construction permits (n-100) 84.86 Procedures (number) 11 Time (day) 12 Cost (% of watchous value) 13 Building quality control index (0-10) Easter 1 disclosur index (0-10) Extring electricity (rank) 25 Score for potecting minority investors (ank) 25 Score for potecting minority investors (ank) 26 Score for potecting minority investors (ank) 26 Score for potecting minority (metal (0-10) Easter 1 disclosur index (0-10) Extring electricity (ank) 38 Time (day) 33 Score for potecting minority investors 26 Procedures (number) 32 Time (day) 35 Cost (% of poperty (ank) 38 Score for apptication score (0-100) 82.36 Extring a business (ank) 73 Cost (% of poperty value) 0.8 Cost (% of poperty value) 13 Dealing with construction per capita) 17 Tree (day) Cost (% of poperty value) Cost (% of p		Procedures (number)	4		Strength of legal rights index (0-12)
Minimum capital (% of income per capita) 17.5 Credit registry coverage (% of adults) Dealing with construction permits (n=h) 7 Protecting minority investors (nank) Score for dealing with construction permits (n=h) 13 Extent of disclosure index (0-h) Time (days) 74 Extent of disclosure index (0-h) Cost (% of warehouse value) 0.3 Extent of disclosure index (0-h) Bailding quilty control index (0-h) 8.84 Procedues (number) 8.84 Time (days) 5 Score for gating descnicity (0-h00) 92.96 Procedues (number) 8.84 Procedues (number) 8.9 Fegistrein grometry (n=h) 0.8 Score for registreing property (n=h) 92.96 Score for registreing property (n=h) 0.8 Score for registreing property (n=h) 92.96 Score for registreing property (n=h) 0.8 Score for registreing property (n=h) 92.96 Score for registreing property (n=h) 9.8 9.8 Score for registreing property (n=h) 9.8 Score for registreing property (n=h) 12 Score for registreing property (n=h) 9.8 Score for registreing property (n=h) 15 Score for registreing non-nue (% of pro					
Score for detailing with construction permits (0-100) 84.86 Score for prioretures (number) 61.10 Time (day) 74 Score for prioretures (number) 13 Extent of disclosure index (0-10) Building quality control index (0-10) Extent of disclosure index (0-10) Extent of disclosure index (0-10) Getting electricity (rank) 26 Extent of shareholder sink index (0-10) Time (day) 74 Score for paring taxes (nark) Time (day) 74 Score for paring taxes (0-100) Registering property (rank) 33 Score for paring taxes (0-100) Registering property (rank) 33 Score for paring taxes (0-100) Score for registering property (rank) 33 Score for paring taxes (0-100) Score for registering property (rank) 33 Score for paring taxes (0-100) Starting a business (n-100) 82.3 Score for paring taxes (0-100) Starting a business (n-100) 82.3 Score for paring taxes (0-100) Score for registering property (ank) 73 Score for paring taxes (0-100) Score for registering property (ank) 73 Score for registering anopany (0-100) 82.3					
Procedures (number) 13 Extent of disclosure index (0-10) Cost (% of warehouse value) 0.3 Extent of disclosure index (0-10) Building quality control index (0-15) 130 Extent of disclosure index (0-10) Cost (% of more progenty (ank) 26 Extent of operating matching index (0-10) Registring property (ank) 33 Score for opping taxes (0-100) Score for opping taxes (0-100) 9.36 Score for opping taxes (0-100) Registring property (ank) 33 Score for opping taxes (0-100) Score for opping taxes (0-100) 9.36 Score for opping taxes (0-100) Procedures (number) 33 Score for opping taxes (0-100) Score for opping taxes (0-100) Score for opping natures (0-100) 88.73 Score for opping natures (0-100) Score for opping regenty (0-100) Score for starting a basiness (ank) 73 Getting credit (0-100) Score for opping regenty (0-100) Score for starting a basiness (0-100) 88.73 Score for opping regenty (0-100) Score for opping regenty (0-100) Minimum capital (% of income per capita) 1.7 Credit registry coreange (% of adults) Dealing with constructinp permis (0-1				V	
Time (day) 74 Extent of director liability index (0-10) Building quality control index (0-15) 13.0 26 Score for getting electricity (rank) 26 Score for registrang property (rank) 88.43 Procedures (number) 4 Time (day) 38 Cost (% of income per capita) 88.03 Registering property (rank) 38 Score for registrang score (1 - 10) 92.06 Registering property (rank) 38 Score for registrang score (1 - 100) 92.06 Cost (% of property value) 38 Cost (% of income per capita) 73 Score for registrang property (-100) 88.73 Procedures (number) 75 Score for registrange abusiness (-100) 88.73 Procedures (number) 75 Score for registrange abusiness (-100) 88.73 Procedures (number) 75 Score for registrange abusiness (-100) 88.73 Procedures (number) 75 Score for registrange abusiness (-100) 88.73 Score for registrange abusines (-10					
building quality control index (0–15) 13.0 Extent of Anaeholder rights index (0–10) Getting electricity (ank) 26 Score for graping asses (0–100) 88.43 Procedures (number) 4 Time (day) 35 Cost (% of income per capita) 88.00 Registering property (ank) 33 Score for registering property (ank) 35 Score for registering property (ank) 75 Score for registering property (ank) 75 Score for registering property (ank) 17 Cored (balang with construction per capita) 18 Score for registered (balang with construction per capita) <td></td> <td>Time (days)</td> <td></td> <td></td> <td></td>		Time (days)			
Getting electricity (rank) 26 Score for getting electricity (lo-100) 88.43 Procedures (number) 4 Time (day) 35 Cost (% of income per capita) 850 Registering property (ank) 33 Score for orginizing property (ank) 33 Time (day) 35 Cost (% of income per capita) 860 Rubity of supply and transparency of tariffs index (0-30) 22.65 VEXENEDORICE OECD high income Ease of doing business rank (1-190) 66 Ease of doing business rank (1-190) 66 Ease of doing business rank (1-190) 66 Cost (% of income per capita) 1.7 Time (day) 1.7 Cost (% of income per capita) 1.7 Time (day) 1.5 Cost (% of income per capita) 1.7 Cost (% of income per capita) 1.8					
Score for getting electricity (0=100) B8.83 Paying taxes (0=100) Procedures (number) 4 Paying taxes (0=100) Registering property (ank) 30 Registering property (ank) 33 Score for registering property (ank) 33 Time (day) 25 Force for segustering property (ank) 33 Starting a basiness (ank) 73 Score for registering property (ank) 35 Score for segustering property (ank) 75 Score for segustering end property (ank) 75 Score for dealing cell (b=100) 76 Face of doing business cank (1-190) 66 Score for dealing cell (b=100) 77 Time (day) 77 Time (day) 78 Score for dealing cell (b=100) 77 Time (day) 77 Score for dealing cell (b=100) 78 Score for dealing cell (b=100) 78 Forcedures (number) 71 Time (day) 77 Cost (% of income per capita) 77 Registering property (ank)					Extent of ownership and control index (0-10)
Time (day) 65 Score for paying taxes (0-100) Reliability of supply and transparency of tariffs index (0-8) 80 Registering property (ank) 33 Score for registering property (ank) 33 Time (day) 3.5 Cost (% of property (auk) 3.5 Versetures (number) 3 Time (day) 3.5 Cost (% of property (auk) 3.5 Score for regittor (arg data and contribution rate (% of proft)) Procedures (number) 3 Time (day) 66 Ease of doing business cank (1-190) 66 Score for regittor (arg data) 7.7 Score for dealing careful (0-100) 50 Time (day) 15.5 Dealing with construction perts (ank) 52 Score for dealing careful (0-100) 82.71 Forectures (number) 17.5 Time (day) 16.5 Dealing with construction perts (ank) 52 Score for dealing careful (0-100) 82.71 Score for registor (arg data) 17.5 Cost (% of income per capita) 17.5 Score for registor (arg data) 17.5 Forectures (number) 17 Time (day) 16.5 Score for registor (arg data) 17 <td></td> <td>Score for getting electricity (0-100)</td> <td></td> <td></td> <td></td>		Score for getting electricity (0-100)			
cost (% of income per capita) 38.0 Payments (number per year) Reliability of supply and transparency traffis index (0-8) 8 Time (horus per year) Total tax and contribution rate (% of profit) 92.96 Procedures (number) 3 Time (dary) 3.5 Cost (% of property value) 0.8 Quality of land daministration index (0-30) 28.5 Exect of doing business (rank) 73 Score for stating a business (rank) 73 Score for stating a business (rank) 73 Score for stating a business (rank) 73 Procedures (number) 5.5 Time (days) 16.5 Cost (% of income per capita) 17.7 Minimum capital (% of income per capita) 17.7 Cost (% of oragetting electricity (ank) 11 Score for preding minority investors (ank) 52.7 Score for preding indivint construction permits (mank) 12 Cost (% of mome per capita) 157 Extent of discrobar indipity inde				~	
Registering property (ank) 3 Postfiling index (0-100) Store for registering property (ank) 3 Time (days) 3.5 Cost (% of property value) 0.8 Quality of land administration index (0-30) 28.5 Ease of doing business rank (1-190) 66 Ease of doing business (ank) 73 Score for stating a business (0-100) 88.73 Score for stating a business (0-100) 88.73 Score for stating a business (0-100) 88.73 Procedures (number) 15 Cost (% of income per capita) 17.7 Minimum capital (% of income per capita) 18.5 Procedures (number) 11 Exerct of diaclosure index (0-10) Exerct of diaclosure index (0-10) Exerct of diaclosure index (0-10) 83.71 Score for getting electricity (ank) 411 Score for getting electricity (ank) 411 Score for getting electricity (ank) 52 Freedeures (number) 7 Registering property (ank) 52 Score for getting electricity (ank) 52 Score for registering property (ank) 52 <td< td=""><td></td><td>Cost (% of income per capita)</td><td>38.0</td><td></td><td>Payments (number per year) Time (hours per year)</td></td<>		Cost (% of income per capita)	38.0		Payments (number per year) Time (hours per year)
Score for registering property (0-100) 92.96 Precedures (number) 3.5 Cast (6 of property value) 0.8 Quality of land administration index (0-30) 0.8 Exter of doing business (rank) 73 Score for starting a business (rank) 73 Score for starting a business (rank) 73 Score for starting a business (rank) 73 Procedures (number) 5.5 Time (days) 73 Cost (% of income per capita) 17.5 Credit bread (rank) 73 Score for dealing with construction permits (nank) 12 Score for dealing with construction permits (nank) 12 Score for getting electricity (rank) 82.31 Score for getting electricity (rank) 82.33 Procedures (number) 50 Getting electricity (rank) 92 Score for getting electricity (rank) 92 Score for getting electricity (rank)		Registering property (rank)	3		
Time (days) 3.5 Cort (% of property value) 0.8 Quality of land administration index (0-30) 28.5 LUXE/NISOURC OECD high income Ease of doing business (rank) 73 Score for starting a business (rank) 73 Cest (% of income per capita) 17.5 Credit registry coverage (% of daths) 74 Protectures (number) 71 Time (days) 15.5 Cost (% of marchouse value) 0.7 Building quality control index (0-15) 15.0 Extent of discloadber suits index (0-10) 84.30 Procedures (number) 71 Time (days) 55 Cost (% of income per capita) 35.3 Procedures (number) 74 Time (days) 56 Cost (% of income per capita) 75 Registering property (rank) 92 Score for regita peletrinity (notk) 92 <td></td> <td></td> <td></td> <td></td> <td></td>					
Cost (% of property value) 0.8 Quality of land administration index (0–30) 28.5 LUXE/INBOURG OECD high income Ease of doing business rank (1–190) 66 Ease of doing business score (0–100) Store for starting a business (0–100) 88.73 Getting credit (rank) Score for starting a business (0–100) 88.73 Score for starting business (0–100) Minimum capital (% of income per capita) 1.7 Credit information index (0–8) Cost (% of income per capita) 1.7 Credit information index (0–8) Score for dealing with construction permits (0–100) 83.71 Protecting minority investors (cank) Score for dealing with construction permits (0–100) 83.71 Protecting minority investors (cank) Score for dealing with construction permits (0–100) 84.30 Protecting minority investors (cank) Score for periting detecticity (rank) 11 Extent of disclosure index (0–10) Building quality control index (0–15) 15.0 Extent of abenhedier rights index (0–10) Score for periting detacticity (rank) 52 Score for paying taxes (for point) Procedures (number) 7 7 Time (days) Cost (% of income per capita) 5.5					
Quality of land administration index (0-30) 28.5 LUXE/IBOURG OECD high income Ease of doing business scank (1-190) 6 Starting a business (rank) 73 Score for starting a business (rank) 73 Score for starting a business (rank) 73 Score for dealing business (rank) 5 Decodures (number) 15. Dealing with construction permits (rank) 12 Score for gritemid pelectricity (rank) 41 Extent of draneholder suits index (0-10) Extent of compersity (rank) Score for gright games (rank) 52 Forectures (number) 73 Registering property (rank) 52 Core (% of incore per capita) 53 <t< td=""><td></td><td></td><td></td><td></td><td></td></t<>					
Ease of doing business rank (1-190) 66 Ease of doing business score (0-100) Scare for starting a business (n=100) 88.73 Score for starting a usiness (0-100) Procedures (number) 5 Score for starting a usiness (0-100) Score for starting a usiness (0-100) Dealing with construction permits (n=nk) 15. Depth of credit information index (0-8) Cost (% of income per capita) 15. Credit business (n=0) 15. Procedures (number) 11 Score for dealing with construction permits (0-100) Base of shareholder suits index (0-10) Escent of disclosure index (0-10) Escent of disclosure index (0-10) Escent of shareholder suits index (0-10) Building quality control index (0-15) 15.0 Extent of convership and control index (0-10) Score for getting electricity (rank) 41 Extent of convership and control index (0-10) Score for getting electricity (rank) 92 Score for getting electricity (rank) 92 Score for getting electricity (rank) 92 Score for getting usiness rank (1-190) Score for getting usiness rank (1-190) Score for getting poperty (n=00) 63.8 Procedures (number) 73 Time (days) <			28.5		
Starting a business (rank) 73 Score for starting a business (rank) 73 Score for starting a business (rank) 55 Time (days) 16.5 Dealing with construction permits (rank) 12 Score for dealing with construction permits (rank) 12 Dealing with construction permits (rank) 12 Score for dealing with construction permits (rank) 12 Procedures (number) 13.7 Credit tregstry coverage (% of adults) Credit registry coverage (% of adults) Procedures (number) 157 Extent of director liability index (0-10) Extent of director liability index (0-10) Building quality control index (0-15) 15.0 Extent of starting a business (rank) 25 Forecdures (number) 55 Time (days) 56 Cost (% of income per capita) 53.25 Registering property (ank) 92 Score for registering property (ank) 92 Score for starting a business (rank) 57 Time (days) 62.5 Cost (% of income per capita) 52.5 MACEDONIA, FYR Europe & Central Asia <t< th=""><th></th><th></th><th></th><th></th><th></th></t<>					
Score for getting a business (0-100) 88.73 Procedures (number) 5 Time (days) 1.5 Cast (% of income per capita) 1.7 Minimum capital (% of income per capita) 1.8 Dealing with construction permits (rank) 12 Score for dealing with construction permits (rank) 12 Extent of disclosure index (0-10) Extent of disclosure index (0-10) Extent of warehouse value) 0.7 Building quality control index (0-15) 15.0 Getting electricity (rank) 41 Score for registering property (rank) 55 Maccellos (rank) 52 Score for registering property (rank) 52 Score for registering property (rank) 52 Score for gea					y ()
Procedures (number) 5 Time (days) 15.5 Dealing with construction per capita) 17.5 Minimum capital (% of income per capita) 18.5 Dealing with construction permits (ank) 12 Score for dealing with construction permits (0-10) 83.71 Freedures (number) 11 Time (days) 15 Cost (% of warehouse value) 0.7 Building quality control index (0-15) 15.0 Extent of disclosure index (0-10) Extent of disclosure index (0-10) Extent of shareholder sitis index (0-10) Extent of shareholder sitis index (0-10) Extent of or getting electricity (rank) 84.30 Freedures (number) 5 Time (days) 5 Cost (% of income per capita) 35.3 Reliability of supply and transparency of tariffs index (0-8) 7 Time (days) 26.5 Cost (% of property (ank) 22 Score for registering property (ank) 22.5 MACEDONIA, FYR Europe & Central Asia Ease of doing business (ank) 7 Score for registering property (ank) 20 Score for paping taxes					
Cost (% of income per capita)1.7Credit bureau coverage (% of adults)Minimum capital (% of income per capita)1.8Credit registry coverage (% of adults)Dealing with construction permits (0=100)83.71Score for protecting minority investors (0=100)Procedures (number)11Extent of disctorus individ (vectorus)Protecting minority investors (0=100)Cost (% of warehouse value)0.7Extent of disctorus individ (vectorus)Protecting minority investors (0=100)Building quality control index (0=10)Extent of shareholder rights index (0=10)Extent of shareholder rights index (0=10)Getting electricity (rank)84.10Paying taxes (rank)Score for paying taxes (0=100)Cost (% of income per capita)85.3Paying taxes (rank)Paying taxes (rank)Registering property (rank)92Score for paying taxes (0=100)Cost (% of property (ank)92Score for grapita taxes (0=100)63.85Paying taxes (rank)Paying taxes (rank)Cost (% of property value)10.1Eutrope & Central AsiaEase of doing business rank (1=190)10Ease of doing business score (0=100)Score for starting a business (rank)92Score for getting credit (0=100)Procedures (number)77Time (days)139Cost (% of income per capita)13Ocat (% of income per capita)13Dealing with construction permits (rank)92Score for starting a business rank (1=190)10Ease of doing business rank (1=190)10Deal					
Minimum capital (% of income per capita) 18.5 Credit registry coverage (% of adults) Dealing with construction permits (ank) 12 Score for dealing with construction permits (0–100) 83.71 Procedures (number) 11 Time (days) 157 Cost (% of warehouse value) 0.7 Building quality control index (0–15) 15.0 Extent of snatholder rights index (0–10) Extent of snatholder rights index (0–10) Extent of snatholder rights index (0–10) Extent of snatholder rights index (0–10) Forcedures (number) 5 Time (days) 55 Cost (% of income per capita) 35.3 Registering property (rank) 92 Score for paring taxes (0–100) Paying taxes (0–100) Registering property (rank) 92 Score for registring property (rank) 92 Score for starting a business (number) 7 Time (days) 26.5 Cost (% of income per capita) 10 Ease of doing business rank (1-190) 10 Ease of doing business rank (1-190) 10 Ease of doing business (rank) 57 Score for starting a business					
Dealing with construction permits (rank) Score for dealing with construction permits (0-100)Protecting minority investors (rank) Score for protecting minority investors (rank) Score for protecting minority investors (rank) 					
Score for gelating with construction permits (0–100) 83.71 Procedures (number) 11 Time (days) 157 Cost (% of warehouse value) 0.7 Building quality control index (0–15) 150 Extent of director lability index (0–10) Extent of shareholder rights index (0–10) Getting electricity (rank) 411 Score for grating electricity (rank) 411 Score for grating electricity (rank) 53.3 Procedures (number) 55 Time (days) 56 Cost (% of income per capita) 35.3 Reliability of supply and transparency of tariffs index (0–8) 7 Time (days) 26.5 Cost (% of property (ank) 92 Score for grating abusiness (rank) 7 Time (days) 26.5 MACCEDONIA, FYR Europe & Central Asia Ease of doing business rank (1–190) 10 Score for grating abusiness (rank) 47 Time (days) 6 Cost (% of income per capita) 0.9 Minimum capital (% of income per capita) 0.9 Cost (% of income per capita) 0.9			17		
Procedures (number)11Extent of director liability index (0-10)Time (days)157Extent of director liability index (0-10)Getting quality control index (0-15)15.0Extent of shareholder suits index (0-10)Getting electricity (rank)41Score for getting electricity (0-100)84.30Procedures (number)5Time (days)56Cost (% of income per capita)35.3Reliability of supply and transparency of tariffs index (0-8)7Time (days)26.5Cost (% of property (ank)92Score for registering property (ank)92Score for registering property (ank)26.5Cost (% of income per capita)7Time (days)26.5Cost (% of income per capita)10Ease of doing business rank (1-190)10Ease of doing business (ank)47Score for registering property (ank)92Procedures (number)4Strengt of income per capita)0.0Cost (% of income per capita)0.0Score for starting a business (ank)47Score for dealing with construction permits (ank)13Score for dealing w					
Cost (% of warehouse value) 0.7 Ease of shareholder suffix index (0-10) Building quality control index (0-15) 15.0 Ease of shareholder suffix index (0-10) Getting electricity (rank) 41 Score for getting electricity (0-100) 84.30 Procedures (number) 5 Time (days) 56 Cost (% of income per capita) 35.3 Reliability of supply and transparency of tariffs index (0-8) 7 Time (days) 26.5 Cost (% of property value) 10.1 Quality of land administration index (0-30) 25.5 Ease of doing business rank (1-190) 10 Ease of doing business rank (1-190) 10 Score for registing property value) 10.1 Quality of land administration index (0-30) 25.5 Ease of doing business rank (1-190) 10 Ease of doing business rank (1-190) 10 Score for paring regits (rank) 20 Cost (% of income per capita) 0.0 Procedures (number) 4 Score for dig business (rank) 13 Score for starting a business (rank) 13 Score for starting abusiness (rank)					
Building quality control index (0–15) 15.0 Extent of shareholder rights index (0–10) Getting electricity (rank) 41 Score for getting electricity (0–100) 84.30 Procedures (number) 5 Ime (days) 56 Cost (% of income per capita) 35.3 Reliability of supply and transparency of tariffs index (0–8) 7 Time (days) 63.85 Procedures (number) 7 Time (days) 26.5 Cost (% of property (ank) 92 Score for starting a business (rank) 10.1 Quality of land administration index (0–30) 25.5 MACCEDONIA, FYR Europe & Central Asia Ease of doing business (rank) 47 Score for starting a business (rank) 47 Score for starting a business (0–100) 92.08 Yoed with construction permits (nak) 92 Cost (% of income per capita) 0.0 Credit registry investors (namber) 1 Time (days) 14 Cost (% of income per capita) 0.0 Minimum capital (% of income per capita) 0.0 Credit registry investors (ank)					
Getting electricity (rank) 41 Score for getting electricity (0-100) 84.30 Procedures (number) 5 Time (days) 56 Cost (% of income per capita) 35.3 Registering property (rank) 92 Score for fregistering property (0-100) 63.85 Procedures (number) 7 Time (days) 26.5 Cost (% of property value) 10.1 Quality of land administration index (0-30) 25.5 MACEDONIA, FYR Europe & Central Asia Ease of doing business rank (1-190) 10 Ease of doing business (nank) 47 Score for starting a business (0-100) 92.08 Score for starting a business (0-100) 92.08 Procedures (number) 4 Time (days) 14 Cost (% of income per capita) 0.0 Verdeture (ask) 13 Procedures (number) 4 Time (days) 14					Extent of shareholder rights index (0-10)
Score for getting electricity (0–100) 84.30 Procedures (number) 5 Cost (% of income per capita) 35.3 Reliability of supply and transparency of tariffs index (0–8) 7 Registering property (rank) 92 Score for registering property (nank) 92 Score for registering property (nank) 92 Score for registering property (0–100) 63.85 Procedures (number) 7 Time (days) 26.5 Cost (% of property value) 10.1 Quality of land administration index (0–30) 25.5 Functing a business rank (1–190) 10 Ease of doing business score (0–100) Starting a business (rank) 47 Score for getting credit (nank) Score for starting a business (0–100) 92.08 Score for getting credit (nank) Score for starting a business (0–100) 92.08 Score for getting credit (nank) Score for income per capita) 0.9 Credit information index (0–3) Cost (% of income per capita) 0.9 Credit information index (0–3) Minimum capital (% of income per capita) 0.9 Credit information index (0–10) Score for dealing with construction permits		Getting electricity (rank)	41		
Time (days)56 Cost (% of income per capita)Score for paying taxes (0–100)Reliability of supply and transparency of tariffs index (0–8)7Time (hours per year) Total tax and contribution rate (% of profit) Postfiling index (0–100)Registering property (rank)92 Score for registering property (ank)92 Cost (% of property value)10Yuality of land administration index (0–30)25.5Europe & Central Asia Ease of doing business rank (1–190)Starting a business (rank)47 Score for starting a business (ank)47 Score for getting credit (ank) Score for getting credit (ank) Score for starting a business (0–100)Starting a business (rank)47 Score for starting a business (ank)47 Score for starting a business (ank)Minimum capital (% of income per capita)0.9 Credit bureau coverage (% of adults)Vincedures (number)4 Depth of legal rights index (0–12) Strength of legal rights index (0–10)Store for dealing with construction permits (rank)13 Score for dealing with construction permits (rank)Score for dealing with construction permits (rank)37 Ease of shareholder suits index (0–10)Cost (% of income per capita)91 Extent of disclosure index (0–10)Cost (% of income per capita)91 Extent of disclosure index (0–10)Cost (% of income per capita)91 Extent of disclosure index (0–10)Cost (% of income per capita)91 Extent of disclosure index (0–10)Cost (% of income per capita)97 Extent of disclosure index (0–10)Reliability of supply and transparency of tariffs index (0–8)77 Extent of		Score for getting electricity (0-100)	84.30		
Cost (% of income per capita)35.3Payments (number per year)Reliability of supply and transparency of tariffs index (0–8)7Registering property (rank)92Score for registering property (0–100)63.85Procedures (number)7Time (days)26.5Cost (% of property value)10.1Quality of land administration index (0–30)25.5Europe & Central AsiaEase of doing business rank (1–190)10Ease of doing business (rank)47Score for starting a business (o–100)92.08Procedures (number)4Strength of legal rights index (0–12)Time (days)14Cost (% of income per capita)0.9Credit bureau coverage (% of adults)Minimum capital (% of income per capita)0.9Credit generating with construction permits (rank)13Score for dealing with construction permits (rank)14Score for dealing with construction permits (rank)15Score for genting electricity (rank)57Score for genting electricity (rank)57Score for genting electricity (rank)57Score for genting electrici					
Registering property (rank) 92 Score for registering property (0-100) 63.85 Procedures (number) 7 Time (days) 26.5 Quality of land administration index (0-30) 25.5 MACEDONIA, FYR Europe & Central Asia Ease of doing business rank (1-190) 10 Starting a business (rank) 47 Score for starting a business (rank) 47 Score for starting a business (rank) 47 Score for income per capita) 0.9 Procedures (number) 4 Time (days) 14 Cost (% of income per capita) 0.9 Kinimum capital (% of income per capita) 0.9 Procedures (number) 3.7 Ease of diag with construction permits (rank) 13 Score for dealing with construction permits (0-100) 83.38 Procedures (number) 91 Extent of disclosure index (0-10) Extent of disclosure index (0-10) Ease of shareholder suits index (0-10) Extent of disclosure index (0-10) Extent of disclosure index (0-10) 81.43 Procedures (number) 37 Ease of shareholder suits index		Cost (% of income per capita)	35.3		Payments (number per year)
Registering property (rank) 92 Score for registering property (0-100) 63.85 Procedures (number) 7 Time (days) 26.5 Cost (% of property value) 10.1 Quality of land administration index (0-30) 25.5 MACEDONIA, FYR Europe & Central Asia Ease of doing business rank (1-190) 10 Ease of doing business core (0-100) 92.08 Score for starting a business (0-100) 92.08 Procedures (number) 4 Time (days) 14 Cost (% of income per capita) 0.9 Credit period for disclosure index (0-10) 83.38 Procedures (number) 13 Credit registry coverage (% of adults) 14 Depth of legal rights index (0-10) 83.38 Score for dealing with construction permits (rank) 13 Score for values (number) 9 Time (days) 91 Extent of disclosure index (0-10) Procedures (number) 13.0 Extent of disclosure index (0-10) Desti of shareholder rights index (0-10) Extent of disclosure index (0-10) De		Reliability of supply and transparency of tariffs index (0–8)	7		
Procedures (number) 7 Time (days) 26.5 Cost (% of property value) 10.1 Quality of land administration index (0–30) 25.5 MACEEDONIA, FYR Europe & Central Asia Ease of doing business rank (1–190) 10 Starting a business (rank) 47 Score for starting a business (rank) 47 Procedures (number) 4 Time (days) 14 Cost (% of income per capita) 0.9 Kinimum capital (% of income per capita) 0.0 Score for dealing with construction permits (rank) 13 Score for dealing with construction permits (0–100) 83.38 Score for getting electricity (rank) 57 Score for getting electricity (rank) 57 Score for getting electricity (rank) 57 Score for paying taxes (0–100) 81.43 Procedures (number) 3 Time (days) 97 Cost (% of income per cap					
Time (days) 26.5 Cost (% of property value) 10.1 Quality of land administration index (0–30) 25.5 MACEDONIA, FYR Europe & Central Asia Ease of doing business rank (1–190) 10 Starting a business (rank) 47 Score for starting a business (conto) 92.08 Procedures (number) 4 Time (days) 14 Cost (% of income per capita) 0.9 Minimum capital (% of income per capita) 0.9 Credit bureau coverage (% of adults) Procedures (number) 13 Score for dealing with construction permits (rank) 13 Score for dealing with construction permits (0–100) 83.38 Procedures (number) 9 Time (days) 91 Extent of disclosure index (0–10) Extent of disclosure index (0–10) Ease of shareholder rights index (0–10) Extent of shareholder rights index (0–10) Extent of corporate transparency index (0–10) Extent of shareholder rights index (0–10) Extent of shareholder rights index (0–10) Extent of shareholder rights index (0–10) Extent of shareholder rights index (0–10) Extent of shareholder rights index (0–10)					
Quality of land administration index (0-30) 25.5 MACEDONIA, FYR Europe & Central Asia Ease of doing business rank (1-190) 10 Ease of doing business score (0-100) Starting a business (rank) 47 Getting credit (rank) Score for starting a business (0-100) 92.08 Score for getting credit (rank) Procedures (number) 4 Depth of credit information index (0-8) Cost (% of income per capita) 0.0 Dealing with construction permits (rank) 13 Protecting minority investors (rank) Score for dealing with construction permits (0-100) 83.38 Score for protecting minority investors (0-10) Fracedures (number) 91 Extent of disclosure index (0-10) Extent of disclosure index (0-10) Cost (% of warehouse value) 3.7 Ease of shareholder suits index (0-10) Extent of shareholder suits index (0-10) Building quality control index (0-15) 13.0 Extent of corporate transparency index (0-10) Getting electricity (rank) 57 57 Score for paying taxes (nank) Reliability of supply and transparency of tariffs index (0-8) 51 Paying taxes (rank) Gott (days) 97 57 Forectures (number) 74			'		
MACEDONIA, FYR Europe & Central Asia Ease of doing business rank (1–190) 10 Ease of doing business score (0–100) Starting a business (rank) 47 Score for starting a business (cank) 47 Procedures (number) 4 Time (days) 10 Dealing with construction permits (rank) 13 Score for dealing with construction permits (rank) 13 Procedures (number) 9 Time (days) 91 Extent of disclosure index (0–10) Extent of disclosure index (0–10) Ease of shareholder rights index (0–10) Extent of shareholder rights index (0–10) Building quality control index (0–15) 13.0 Extent of corporate transparency index (0–10) Extent of corporate transparency index (0–10) Getting electricity (rank) 57 Score for praying taxes (0–100) 81.43 Procedures (number) 31 Time (days) 97 Cost (% of income per capita) 196.1 Reliability of supply and transparency of tariffs index (0–8)					
Ease of doing business rank (1–190)10Ease of doing business score (0–100)Starting a business (rank)47Getting credit (rank)Score for starting a business (0–100)92.08Score for getting credit (0–100)Procedures (number)4Strength of legal rights index (0–12)Time (days)14Depth of credit information index (0–2)Cost (% of income per capita)0.0Credit bureau coverage (% of adults)Nimimum capital (% of income per capita)0.0Credit registry coverage (% of adults)Score for dealing with construction permits (rank)13Protecting minority investors (rank)Score for dealing with construction permits (0–100)83.38Score for protecting minority investors (0–100)Procedures (number)9Extent of disclosure index (0–10)Cost (% of warehouse value)3.7Ease of shareholder suits index (0–10)Building quality control index (0–15)13.0Extent of corporate transparency index (0–10)Getting electricity (rank)57Score for paying taxes (0–100)Score for getting electricity (0–100)81.43Procedures (number)I'me (days)97Score for paying taxes (0–100)Reliability of supply and transparency of tariffs index (0–8)5Registering property (rank)46Score for registering property (rank)46Score for pregistering property (rank)47Score for registering property (uak)30Cost (% of property value)3.2Paying tax and contribution rate (% of profit)Postiling ind			23.5		Function & Company A sin
Score for starting a business (0–100)92.08Score for getting credit (0–100)Procedures (number)4Strength of legal rights index (0–12)Time (days)14Depth of credit information index (0–8)Cost (% of income per capita)0.9Credit information index (0–8)Minimum capital (% of income per capita)0.0Credit information index (0–8)Dealing with construction permits (rank)13Protecting minority investors (rank)Score for dealing with construction permits (0–100)83.38Score for protecting minority investors (0–10)Procedures (number)9Extent of disclosure index (0–10)Building quality control index (0–15)13.0Extent of shareholder rights index (0–10)Building quality control index (0–15)13.0Extent of shareholder rights index (0–10)Getting electricity (rank)57Score for paying taxes (0–100)Score for paying taxes (number)3Paying taxes (rank)Time (days)97Score for paying taxes (0–100)Reliability of supply and transparency of tariffs index (0–8)5Registering property (rank)46Score for pregistering property (rank)46Score for pregistering property (ank)7Time (days)30Cost (% of property value)3.2		Ease of doing business rank (1–190)	10		
Score for starting a business (0–100)92.08Score for getting credit (0–100)Procedures (number)4Strength of legal rights index (0–12)Time (days)14Depth of credit information index (0–8)Cost (% of income per capita)0.9Credit information index (0–8)Minimum capital (% of income per capita)0.0Credit information index (0–8)Dealing with construction permits (rank)13Protecting minority investors (rank)Score for dealing with construction permits (0–100)83.38Score for protecting minority investors (0–10)Procedures (number)9Extent of disclosure index (0–10)Building quality control index (0–15)13.0Extent of shareholder rights index (0–10)Building quality control index (0–15)13.0Extent of shareholder rights index (0–10)Getting electricity (rank)57Score for paying taxes (0–100)Score for paying taxes (number)3Paying taxes (rank)Time (days)97Score for paying taxes (0–100)Reliability of supply and transparency of tariffs index (0–8)5Registering property (rank)46Score for pregistering property (rank)46Score for pregistering property (ank)7Time (days)30Cost (% of property value)3.2		Starting a business (rank)	47		Getting credit (rank)
Time (days)14 Cost (% of income per capita)Depth of credit information index (0–8) Credit bureau coverage (% of adults)Dealing with construction permits (rank)13 Protecting minority investors (rank)Score for dealing with construction permits (0–100)83.38 Score for dealing with construction permits (0–100)Procedures (number)91 Extent of director liability index (0–10)Cost (% of warehouse value)3.7 Ease of shareholder suits index (0–10)Building quality control index (0–15)13.0Getting electricity (rank)57 Score for getting electricity (0–100)Score for dealing with construction permits index (0–8)Cost (% of income per capita)91Procedures (number)57Score for getting electricity (0–100)81.43Procedures (number)3Time (days)97Score for paying taxes (0–100)Reliability of supply and transparency of tariffs index (0–8)Registering property (rank)46Score for pregistering property (rank)46Score for pregistering property (rank)46Score for pregistering property (rank)46Score for pregistering property (value)32.2		Score for starting a business (0-100)			Score for getting credit (0-100)
Cost (% of income per capita) 0.9 Credit bureau coverage (% of adults) Minimum capital (% of income per capita) 0.0 Credit registry coverage (% of adults) Dealing with construction permits (rank) 13 Protecting minority investors (rank) Score for dealing with construction permits (0-100) 83.38 Procedures (number) 9 Extent of disclosure index (0-10) Extent of disclosure index (0-10) 13.0 Extent of shareholder rights index (0-10) Building quality control index (0-15) 13.0 Extent of shareholder rights index (0-10) Getting electricity (rank) 57 Extent of corporate transparency index (0-10) Score for praging taxes (number) 3 Paying taxes (nank) Score for praying taxes (number) 3 Score for praying taxes (0-100) Getting electricity (rank) 57 Score for praying taxes (0-100) Score for praying taxes (0-100) 81.43 Paying taxes (0-100) Procedures (number) 3 Paying taxes (0-100) Paying taxes (0-100) Reliability of supply and transparency of tariffs index (0-8) 5 Time (hours per year) Total tax and contribution rate (% of profit) Postiling index (0-100) Postiling index (0-100)					
Dealing with construction permits (rank) 13 Score for dealing with construction permits (0–100) 83.38 Procedures (number) 9 Time (days) 91 Extent of director liability index (0–10) 83.78 Building quality control index (0–15) 13.0 Extent of shareholder rights index (0–10) Extent of shareholder suits index (0–10) Extent of corporate transparency index (0–10) Extent of corporate transparency index (0–10) Extent of director liability index (0–10) 81.43 Procedures (number) 37 Score for getting electricity (0–100) 81.43 Procedures (number) 37 Score for paying taxes (0–100) 5 Reliability of supply and transparency of tariffs index (0–8) 5 Registering property (rank) 46 Score for registering property (rank) 46 Score for registering property (rank) 46 Score for property (rank) 7 Time (days) 30 Cost (% of property value) 3.2		Cost (% of income per capita)	0.9		Credit bureau coverage (% of adults)
Score for dealing with construction permits (0–100) 83.38 Score for protecting minority investors (0–100) Procedures (number) 9 Extent of disclosure index (0–10) Time (days) 91 Extent of disclosure index (0–10) Cost (% of warehouse value) 3.7 Ease of shareholder rights index (0–10) Building quality control index (0–15) 13.0 Extent of shareholder suits index (0–10) Getting electricity (rank) 57 Extent of shareholder rights index (0–10) Score for getting electricity (0–100) 81.43 Procedures (number) Time (days) 97 Score for paying taxes (0–100) Reliability of supply and transparency of tariffs index (0–8) 5 Time (hours per year) Registering property (rank) 46 Score for registering property (rank) 46 Score for registering property (value) 30 Cost (% of property value) 32.2		Minimum capital (% of income per capita)	0.0		Credit registry coverage (% of adults)
Procedures (number) 9 Extent of disclosure index (0-10) Time (days) 91 Extent of director liability index (0-10) Cost (% of warehouse value) 3.7 Ease of shareholder suits index (0-10) Building quality control index (0-15) 13.0 Extent of shareholder suits index (0-10) Getting electricity (rank) 57 Score for getting electricity (0-100) 81.43 Procedures (number) 3 Time (days) 97 Cost (% of income per capita) 196.1 Reliability of supply and transparency of tariffs index (0-8) 5 Registering property (rank) 46 Score for registering property (rank) 46 Score for registering property (rank) 7 Time (days) 30 Cost (% of property value) 3.2	/				
Time (days) 91 Extent of director liability index (0-10) Cost (% of warehouse value) 3.7 Ease of shareholder rights index (0-10) Building quality control index (0-15) 13.0 Extent of shareholder rights index (0-10) Getting electricity (rank) 57 Extent of shareholder rights index (0-10) Score for getting electricity (0-100) 81.43 Procedures (number) 3 Time (days) 97 Score for getting electricity (rank) 97 Score for getting electricity (o-100) 81.43 Procedures (number) 3 Reliability of supply and transparency of tariffs index (0-8) 5 Registering property (rank) 46 Score for registering property (cnl00) 74.50 Procedures (number) 7 Time (days) 30 Cost (% of property value) 3.2					
Building quality control index (0–15) 13.0 Extent of shareholder rights index (0–10) Getting electricity (rank) 57 Score for getting electricity (0–100) 81.43 Procedures (number) 3 Time (days) 97 Cost (% of income per capita) 196.1 Reliability of supply and transparency of tariffs index (0–8) 5 Registering property (rank) 46 Score for registering property (rank) 46 Score for pregistering property (rank) 7 Time (days) 30 Cost (% of property value) 3.2		Time (days)			
Getting electricity (rank) 57 Score for getting electricity (0-100) 81.43 Procedures (number) 3 Time (days) 97 Reliability of supply and transparency of tariffs index (0-8) 57 Registering property (rank) 46 Score for registering property (rank) 46 Score for registering property (rank) 7 Time (days) 30 Cost (% of property value) 3.2					
Getting electricity (rank) 57 Score for getting electricity (0–100) 81.43 Procedures (number) 3 Time (days) 97 Cost (% of income per capita) 196.1 Reliability of supply and transparency of tariffs index (0–8) 5 Registering property (rank) 46 Score for registering property (rank) 46 Score for registering property (0–100) 74.50 Procedures (number) 7 Time (days) 30 Cost (% of property value) 3.2		Building quality control index (0–15)	15.0		
Procedures (number) 3 Paying taxes (rank) Time (days) 97 Score for paying taxes (0-100) Cost (% of income per capita) 196.1 Payments (number per year) Reliability of supply and transparency of tariffs index (0-8) 5 Time (hours per year) Registering property (rank) 46 Score for registering property (rank) 46 Score for registering property (ank) 7 Time (hours per year) Procedures (number) 7 7 Time (days) 30 Cost (% of property value)					
Time (days) 97 Score for paying taxes (0-100) Cost (% of income per capita) 196.1 Payments (number per year) Reliability of supply and transparency of tariffs index (0-8) 5 Time (hours per year) Registering property (rank) 46 Postfiling index (0-100) Score for registering property (0-100) 74,50 Procedures (number) 7 Time (days) 30 Cost (% of property value) 3.2					Paying taxes (rank)
Reliability of supply and transparency of tariffs index (0–8) 5 Time (hours per year) Total tax and contribution rate (% of profit) Registering property (rank) 46 Score for registering property (0–100) 74,50 Procedures (number) 7 Time (days) 30 Cost (% of property value) 3.2		Time (days)	97		Score for paying taxes (0-100)
Registering property (rank) 46 Score for registering property (0–100) 74.50 Procedures (number) 7 Time (days) 30 Cost (% of property value) 3.2					
Score for registering property (0–100) 74,50 Procedures (number) 7 Time (days) 30 Cost (% of property value) 3.2					Total tax and contribution rate (% of profit)
Procedures (number) 7 Time (days) 30 Cost (% of property value) 3.2					Postfiling index (0–100)
Cost (% of property value) 3.2		Procedures (number)	7		

v	Reform making it ease	sier to do business $ imes$ Change making it more diffi	cult to do business
income business score (0–100)	80.83	GNI per capita (US\$) Population	15,200 2,827,721
t (rank)	44	Trading across borders (rank)	19
ig credit (0–100) al rights index (0–12)	70.00 6	Score for trading across borders (0–100) Time to export	97.83
information index (0–8)	8	Documentary compliance (hours)	3
coverage (% of adults)	96.8 51.6	Border compliance (hours)	7
coverage (% of adults)	0.10	Cost to export Documentary compliance (US\$)	28
inority investors (rank)	38	Border compliance (US\$)	58
cting minority investors (0–100) sure index (0–10)	66.67 7	Time to import Documentary compliance (hours)	1
or liability index (0–10)	4	Border compliance (hours)	0
older suits index (0—10) holder rights index (0—10)	7 6	Cost to import Documentary compliance (US\$)	0
rship and control index (0–10)	6	Border compliance (US\$)	0
rate transparency index (0–10)	10	Enforcing contracts (rank)	7
(rank)	18	Score for enforcing contracts (0–100)	78.80
g taxes (0—100) Iber per year)	88.66 10	Time (days) Cost (% of claim value)	370 23.6
r year)	99	Quality of judicial processes index (0–18)	15.0
ontribution rate (% of profit) : (0–100)	42.6 97.52	Resolving insolvency (rank)	85
(0 100)	57.52	Score for resolving insolvency (0–100)	46.87
		Time (years)	2.3
		Cost (% of estate) Recovery rate (cents on the dollar)	15.0 40.6
		Strength of insolvency framework index (0–16)	8.0
income business score (0–100)	69.01	GNI per capita (US\$) Population	70,260 599,449
t (rank)	175	Trading across borders (rank)	. 1
ig credit (0–100)	15.00	Score for trading across borders (0-100)	100.00
al rights index (0–12) information index (0–8)	3 0	Time to export Documentary compliance (hours)	1
overage (% of adults)	0.0	Border compliance (hours)	0
coverage (% of adults)	0.0	Cost to export Documentary compliance (US\$)	0
inority investors (rank)	122	Border compliance (US\$)	0
cting minority investors (0–100) sure index (0–10)	48.33 6	Time to import Documentary compliance (hours)	1
or liability index (0–10)	5	Border compliance (hours)	0
older suits index (0—10) holder rights index (0—10)	4 5	Cost to import Documentary compliance (US\$)	0
rship and control index (0–10)	2	Border compliance (US\$)	0
rate transparency index (0–10)	7	Enforcing contracts (rank)	15
(rank)	22	Score for enforcing contracts (0–100)	73.32
g taxes (0—100) ber per year)	87.37 23	Time (days) Cost (% of claim value)	321 9.7
r year)	55	Quality of judicial processes index (0–18)	8.5
ontribution rate (% of profit) (0–100)	20.5 83.75	Resolving insolvency (rank)	90
(0 100)	05.75	Score for resolving insolvency (0–100)	45.46
		Time (years) Cost (% of estate)	2.0 14.5
		Recovery rate (cents on the dollar)	43.8
		Strength of insolvency framework index (0–16)	7.0
entral Asia	91 FF	GNI per capita (US\$)	4,880
business score (0–100)	81.55	Population	2,083,160
t (rank) g credit (0–100)	12 85.00	Trading across borders (rank) Score for trading across borders (0–100)	29 93.87
al rights index (0–12)	10	Time to export	2
information index (0–8) coverage (% of adults)	7 100.0	Documentary compliance (hours) Border compliance (hours)	2 9
coverage (% of adults)	40.7	Cost to export	
inority investors (rank)	7	Documentary compliance (US\$) Border compliance (US\$)	45 103
cting minority investors (0–100)	80.00	Time to import	
sure index (0—10) or liability index (0—10)	10 9	Documentary compliance (hours) Border compliance (hours)	3
older suits index (0–10)	5	Cost to import	
holder rights index (0–10) rship and control index (0–10)	8 7	Documentary compliance (US\$) Border compliance (US\$)	50 150
rate transparency index (0–10)	9	Enforcing contracts (rank)	37
(rank)	31 84.72	Score for enforcing contracts (0–100)	67.79
g taxes (0—100) ber per year)	84.72	Time (days) Cost (% of claim value)	634 28.8
year)	119 13.0	Quality of judicial processes index (0-18)	14.0
ontribution rate (% of profit) (0–100)	56.36	Resolving insolvency (rank)	30
		Score for resolving insolvency (0–100)	72.69 1.5
		Time (years) Cost (% of estate)	1.5
		Recovery rate (cents on the dollar) Strength of insolvency framework index (0–16)	48.0 15.0
		Strength of insolvency namework index (0–16)	15.0

Note: Most indicator sets refer to a case scenario in the largest business city of an economy, though for 11 economies the data are a population-weighted average for the two largest business cities. For some indicators a result of "no practice" may be recorded for an economy; see the data notes for more details. In starting a business, procedures (number), time (days) and cost (% of income per capita) are calculated as the average of both men and women. For the postfiling index, a result of "not applicable" may be recorded for an economy.

MADAGASCAR Ease of doing business rank (1–190)	161	Sub-Saharan Africa Ease of doing business score (0–100)	48.89	GNI per capita (US\$) Population	25,570,8
Starting a business (rank)		Getting credit (rank)	124	Trading across borders (rank)	
Score for starting a business (0–100) Procedures (number)	88.10 5	Score for getting credit (0–100) Strength of legal rights index (0–12)	40.00 2	Score for trading across borders (0–100) Time to export	60
Time (days)	8	Depth of credit information index (0–8)	6	Documentary compliance (hours)	
Cost (% of income per capita)	33.0	Credit bureau coverage (% of adults)	0.0	Border compliance (hours)	
Minimum capital (% of income per capita)	0.0	Credit registry coverage (% of adults)	6.3	Cost to export	
	100		99	Documentary compliance (US\$)	
Dealing with construction permits (rank) Score for dealing with construction permits (0–100)	183 37.54	Protecting minority investors (rank) Score for protecting minority investors (0–100)	51.67	Border compliance (US\$) Time to import	
Procedures (number)	16	Extent of disclosure index (0–10)	7	Documentary compliance (hours)	
Time (days)	185	Extent of director liability index (0-10)	6	Border compliance (hours)	
Cost (% of warehouse value)	36.3	Ease of shareholder suits index (0–10)	5	Cost to import	
Building quality control index (0–15)	6.0	Extent of shareholder rights index (0–10) Extent of ownership and control index (0–10)	4 5	Documentary compliance (US\$) Border compliance (US\$)	
Getting electricity (rank)	185	Extent of corporate transparency index (0–10)	4	Bolder compliance (03\$)	
Score for getting electricity (0–100)	22.48			 Enforcing contracts (rank) 	
Procedures (number)	6	Paying taxes (rank)	132	Score for enforcing contracts (0–100)	4
Time (days)	450 4,866.9	Score for paying taxes (0–100) Payments (number per year)	62.62 23	Time (days) Cost (% of claim value)	
Cost (% of income per capita) Reliability of supply and transparency of tariffs index (0–8)	4,800.9	Time (hours per year)	183	Quality of judicial processes index (0–18)	
reliability of supply and transparency of tarms index (or of	0	Total tax and contribution rate (% of profit)	38.3	Quality of Judicial processes much (o 10)	
Registering property (rank)	162	Postfiling index (0–100)	21.84	Resolving insolvency (rank)	
Score for registering property (0–100)	44.72			Score for resolving insolvency (0–100)	3
Procedures (number)	6			Time (years)	
Time (days) Cost (% of property value)	100 9.1			Cost (% of estate) Recovery rate (cents on the dollar)	
Quality of land administration index (0–30)	9.1 8.5			Strength of insolvency framework index (0–16)	
MALAWI		Sub-Saharan Africa		GNI per capita (US\$)	
Ease of doing business rank (1–190)	111	Ease of doing business score (0–100)	59.59	Population	18,622,
Starting a business (rank)	153	Getting credit (rank)	8	Trading across borders (rank)	
Score for starting a business (0–100)	77.18	Score for getting credit (0-100)	90.00	Score for trading across borders (0-100)	6
Procedures (number)	7	Strength of legal rights index (0-12)	11	Time to export	
Time (days)	37	Depth of credit information index (0–8) Credit bureau coverage (% of adults)	7	Documentary compliance (hours) Border compliance (hours)	
Cost (% of income per capita) Minimum capital (% of income per capita)	38.6 0.0	Credit bureau coverage (% of adults) Credit registry coverage (% of adults)	30.0 0.0	Cost to export	
	0.0	creatingstay contrage (no of datata)	0.0	Documentary compliance (US\$)	
Dealing with construction permits (rank)	136	Protecting minority investors (rank)	110	Border compliance (US\$)	
Score for dealing with construction permits (0–100)	61.17	Score for protecting minority investors (0–100)	50.00	Time to import	
Procedures (number)	13 153	Extent of disclosure index (0–10) Extent of director liability index (0–10)	4 7	Documentary compliance (hours) Border compliance (hours)	
Time (days) Cost (% of warehouse value)	10.0	Ease of shareholder suits index (0–10)	7	Cost to import	
Building quality control index (0–15)	9.5	Extent of shareholder rights index (0–10)	6	Documentary compliance (US\$)	
		Extent of ownership and control index (0–10)	2	Border compliance (US\$)	
Getting electricity (rank)	169	Extent of corporate transparency index (0-10)	4	- Enforming contracts (mult)	
Score for getting electricity (0–100) Procedures (number)	44.40 6	Paying taxes (rank)	134	 Enforcing contracts (rank) Score for enforcing contracts (0–100) 	4
Time (days)	127	Score for paying taxes (0–100)	62.05	Time (days)	4
Cost (% of income per capita)	2,026.3	Payments (number per year)	35	Cost (% of claim value)	
Reliability of supply and transparency of tariffs index (0-8)	0	Time (hours per year)	177.3	Quality of judicial processes index (0-18)	
Registering property (rank)	83	Total tax and contribution rate (% of profit) Postfiling index (0–100)	34.5	Resolving insolvency (real)	
Registering property (rank) Score for registering property (0—100)	65.12	rostning index (0=100)	33.18	Resolving insolvency (rank) Score for resolving insolvency (0–100)	3
Procedures (number)	6			Time (years)	J
Time (days)	47			Cost (% of estate)	
Cost (% of property value)	1.6			Recovery rate (cents on the dollar)	
Quality of land administration index (0–30)	10.5			Strength of insolvency framework index (0–16)	
MALAYSIA Ease of doing business rank (1–190)	15	East Asia & Pacific Ease of doing business score (0–100)	80.60	GNI per capita (US\$) Population	9, 31,624
Starting a business (rank)	122	3 ()			5.7024
Score for starting a business (rank)	82.78	Getting credit (rank) Score for getting credit (0–100)	32 75.00	 Trading across borders (rank) Score for trading across borders (0–100) 	8
Procedures (number)	9.5	Strength of legal rights index (0–12)	7 5.00	Time to export	0
lime (days)	13.5	Depth of credit information index (0-8)	8	Documentary compliance (hours)	
Cost (% of income per capita)	11.6	Credit bureau coverage (% of adults)	86.6	Border compliance (hours)	
Minimum capital (% of income per capita)	0.0	Credit registry coverage (% of adults)	63.3	Cost to export Documentary compliance (US\$)	
Dealing with construction permits (rank)	3	Protecting minority investors (rank)	2	Documentary compliance (US\$) Border compliance (US\$)	
Score for dealing with construction permits (0–100)	86.96	Score for protecting minority investors (0–100)	81.67	Time to import	
Procedures (number)	11	Extent of disclosure index (0–10)	10	Documentary compliance (hours)	
Time (days)	54	Extent of director liability index (0–10)	9	Border compliance (hours)	
Cost (% of warehouse value) Building quality control index (0–15)	1.4 13.0	Ease of shareholder suits index (0–10) Extent of shareholder rights index (0–10)	8 8	Cost to import Documentary compliance (US\$)	
Building quality control lildex (0=15)	13.0	Extent of snareholder rights index (U–10) Extent of ownership and control index (U–10)	8 6	Border compliance (US\$)	
Getting electricity (rank)	4	Extent of corporate transparency index (0–10)	8	, , ,	
Score for getting electricity (0–100)	99.27			Enforcing contracts (rank)	
Procedures (number)	3	Paying taxes (rank)	72	Score for enforcing contracts (0–100)	6
Time (days) Cost (% of income per capita)	24 26.0	Score for paying taxes (0–100) Payments (number per year)	76.06 8	Time (days) Cost (% of claim value)	
Reliability of supply and transparency of tariffs index (0–8)	20.0	Time (hours per year)	188	Quality of judicial processes index (0–18)	
		Total tax and contribution rate (% of profit)	39.2		
Registering property (rank)	29	Postfiling index (0–100)	52.65	Resolving insolvency (rank)	
Score for registering property (0–100) Procedures (number)	80.38			Score for resolving insolvency (0–100)	6
Procedures (number)	6			Time (years) Cost (% of estate)	
Time (days)	11.5				
Time (days) Cost (% of property value)	11.5 3.5			Recovery rate (cents on the dollar)	:

Reform making it easier to do business

X Change making it more difficult to do business

	MALDIVES Ease of doing business rank (1–190)	139	Sc Ea
	Starting a business (rank)	71	Ge
	Score for starting a business (0–100)	89.17	Sco
	Procedures (number) Time (days)	6 12	Str De
	Cost (% of income per capita)	4.0	Cre
	Minimum capital (% of income per capita)	1.3	Cre
	Dealing with construction permits (rank)	62	Pre
	Score for dealing with construction permits (0–100) Procedures (number)	73.00 10	Sco
	Time (days)	140	Ext
	Cost (% of warehouse value) Building quality control index (0–15)	0.4 7.0	Ea: Ext Ext
	Getting electricity (rank) Score for getting electricity (0–100)	145	Ext
	Procedures (number)	6	Pa
	Time (days) Cost (% of income per capita)	75 228.1	Sco
	Reliability of supply and transparency of tariffs index (0–8)	0	Tin Tot
	Registering property (rank)	175	Po
	Score for registering property (0–100) Procedures (number)	<u>39.97</u> 6	
	Time (days)	57	
	Cost (% of property value) Quality of land administration index (0–30)	15.7 8.5	
	MALI Ease of doing business rank (1–190)	145	Su Ea
	Starting a business (rank)	110	Ge
	Score for starting a business (0–100)	84.05	Sco
	Procedures (number) Time (days)	5 11	Str De
	Cost (% of income per capita)	56.8	Cre
	Minimum capital (% of income per capita)	5.3	Cre
	Dealing with construction permits (rank) Score for dealing with construction permits (0–100)	109 66.74	Pre
	Procedures (number)	13	Ext
	Time (days) Cost (% of warehouse value)	124 5.9	Ext Ea:
	Building quality control index (0–15)	8.5	Ext
	Getting electricity (rank)	159	Ext Ext
	Score for getting electricity (0–100) Procedures (number)	51.57 4	Pa
	Time (days)	120	Sco
	Cost (% of income per capita) Reliability of supply and transparency of tariffs index (0–8)	2,650.5 0	Pay Tin
	Registering property (rank)	141	Tot Po:
	Score for registering property (0–100) Procedures (number)	51.51	
	Procedures (number) Time (days)	5 29	
	Procedures (number) Time (days) Cost (% of property value)	5 29 11.1	
	Procedures (number) Time (days) Cost (% of property value) Quality of land administration index (0–30)	5 29	М
	Procedures (number) Time (days) Cost (% of property value)	5 29 11.1	M Ea
	Procedures (number) Time (days) Cost (% of property value) Quality of land administration index (0–30) MALTA Ease of doing business rank (1–190) Starting a business (rank)	5 29 11.1 8.0 84 103	Ea Ge
	Procedures (number) Time (days) Cost (% of property value) Quality of land administration index (0–30) MALTA Ease of doing business rank (1–190) Starting a business (rank) Score for starting a business (0–100)	5 29 11.1 8.0 84	Ea
	Procedures (number) Time (days) Cost (% of property value) Quality of land administration index (0–30) MALTA Ease of doing business rank (1–190) Starting a business (rank) Score for starting a business (0–100) Procedures (number) Time (days)	5 29 11.1 8.0 84 103 84.86 8 8 16	Ea Ge Sco Str De
	Procedures (number) Time (days) Cost (% of property value) Quality of land administration index (0–30) MALTA Ease of doing business rank (1–190) Starting a business (rank) Score for starting a business (0–100) Procedures (number)	5 29 11.1 8.0 84 103 84.86 8	Ea Ge Sco Str
	Procedures (number) Time (days) Cost (% of property value) Quality of land administration index (0–30) MALTA Ease of doing business rank (1–190) Starting a business (rank) Score for starting a business (0–100) Procedures (number) Time (days) Cost (% of income per capita) Minimum capital (% of income per capita) Dealing with construction permits (rank)	5 29 11.1 8.0 84 103 84.86 8 16 7.1 1.0 45	Ea Sco Str De Cre Cre Pre
	Procedures (number) Time (days) Cost (% of property value) Quality of land administration index (0–30) MALTA Ease of doing business rank (1–190) Starting a business (rank) Score for starting a business (0–100) Procedures (number) Time (days) Cost (% of income per capita) Minimum capital (% of income per capita) Dealing with construction permits (rank) Score for dealing with construction permits (0–100)	5 29 11.1 8.0 84 103 84.86 8 16 7.1 1.0 45 74.75	Ea Sco Str De Cre Cre Sco
	Procedures (number) Time (days) Cost (% of property value) Quality of land administration index (0–30) MALTA Ease of doing business rank (1–190) Starting a business (rank) Score for starting a business (0–100) Procedures (number) Time (days) Cost (% of income per capita) Minimum capital (% of income per capita) Dealing with construction permits (rank)	5 29 11.1 8.0 84 103 84.86 8 16 7.1 1.0 45	Ea Sco Str De Cre Cre Pre
	Procedures (number) Time (days) Cost (% of property value) Quality of land administration index (0–30) MALTA Ease of doing business rank (1–190) Starting a business (rank) Score for starting a business (0–100) Procedures (number) Time (days) Cost (% of income per capita) Minimum capital (% of income per capita) Dealing with construction permits (rank) Score for dealing with construction permits (0–100) Procedures (number)	5 29 11.1 8.0 84 8 4.86 8 4.86 8 16 7.1 1.0 45 74.75 14	Ea Scc Str De Cre Cre Scc Ext Ext Eas Ext
	Procedures (number) Time (days) Cost (% of property value) Quality of land administration index (0–30) MALTA Ease of doing business rank (1–190) Starting a business (rank) Score for starting a business (0–100) Procedures (number) Time (days) Cost (% of income per capita) Minimum capital (% of income per capita) Dealing with construction permits (rank) Score for dealing with construction permits (0–100) Procedures (number) Time (days) Cost (% of warehouse value) Building quality control index (0–15) Getting electricity (rank)	5 29 11.1 8.0 84 84 84 86 88 16 7.1 1.0 45 74.75 14 170 2.0 13.0 77	Ea Scc Str De Cre Cre Scc Ext Ext East
	Procedures (number) Time (days) Cost (% of property value) Quality of land administration index (0–30) MALTA Ease of doing business rank (1–190) Starting a business (rank) Score for starting a business (0–100) Procedures (number) Time (days) Cost (% of income per capita) Minimum capital (% of income per capita) Dealing with construction permits (rank) Score for dealing with construction permits (0–100) Procedures (number) Time (days) Cost (% of warehouse value) Building quality control index (0–15) Getting electricity (rank) Score for getting electricity (0–100)	5 29 11.1 8.0 84 103 84.86 8 8 16 7.1 1.0 74.75 74.75 14 170 2.0 13.0	Ea Ge Scc Str De Cr Cr Cr Cr Scc Scc Ext Ext Ext Ext Ext Ext
•	Procedures (number) Time (days) Quality of land administration index (0–30) MALTA Ease of doing business rank (1–190) Starting a business (rank) Score for starting a business (0–100) Procedures (number) Time (days) Cost (% of income per capita) Minimum capital (% of income per capita) Dealing with construction permits (rank) Score for dealing with construction permits (0–100) Procedures (number) Time (days) Cost (% of warehouse value) Building quality control index (0–15) Getting electricity (rank) Score for getting electricity (0–100) Procedures (number) Time (days)	5 29 11.1 8.0 84 84 84 86 8 8 16 7.1 1.0 45 74.75 14 170 2.0 13.0 77 76.44 105	Ea Gee Score Strin De Crici Crici Exti Exti Exti Exti Exti Exti Exti Ext
	Procedures (number) Time (days) Cost (% of property value) Quality of land administration index (0–30) MALTA Ease of doing business rank (1–190) Starting a business (rank) Score for starting a business (0–100) Procedures (number) Time (days) Cost (% of income per capita) Minimum capital (% of income per capita) Dealing with construction permits (rank) Score for dealing with construction permits (0–100) Procedures (number) Time (days) Cost (% of warehouse value) Building quality control index (0–15) Getting electricity (nank) Score for getting electricity (0–100) Procedures (number)	5 29 11.1 80 84 84 84 8 8 16 7.1 1.0 74 5 74.75 14 170 2.0 13.0 13.0 777 76.34 4	Ea Sccc Str De Cr Cr Cr Cr Scc Scc Scc Scc Scc Scc Scc Scc Scc Sc
	Procedures (number) Time (days) Cost (% of property value) Quality of land administration index (0–30) MALTA Ease of doing business rank (1–190) Starting a business (rank) Score for dstarting a business (0–100) Procedures (number) Time (days) Cost (% of income per capita) Minimum capital (% of income per capita) Dealing with construction permits (rank) Score for dealing with construction permits (0–100) Procedures (number) Time (days) Cost (% of warehouse value) Building quality control index (0–15) Setting electricity (rank) Score for getting electricity (0–100) Procedures (number) Time (days) Cost (% of income per capita)	5 29 11.1 8.0 84 8 4 8 8 6 7.1 1.0 1.0 1.0 45 74.75 14 1700 13.0 77 76.34 4 5 213.8	Ea Sccc Str De Cr Cr Cr Cr Scc Scc Scc Exth Ext Ext Ext Ext Ext Ext Ext Scc Pr Q Base Scc Pr Pr Cr Scc Scc Str Tr Scc Str Str Str Str Str Str Str Str Str Str
	Procedures (number) Time (days) Cost (% of property value) Quality of land administration index (0–30) MALTA Ease of doing business rank (1–190) Starting a business (rank) Score for starting a business (0–100) Procedures (number) Time (days) Cost (% of income per capita) Minimum capital (% of income per capita) Dealing with construction permits (rank) Score for dealing with construction permits (rank) Score for dealing with construction permits (0–100) Procedures (number) Time (days) Cost (% of warehouse value) Building quality control index (0–15) Getting electricity (rank) Score for getting electricity (0–100) Procedures (number) Time (days) Cost (% of income per capita) Registering property (rank) Score for registering property (0–100)	5 29 11.1 8.0 84 103 84.86 8 8 16 7.1 1.0 45 74.75 14 170 2.0 130 777 76.34 4 105 213.8 5 5 151 48.87	Ea Score Structure Creation Exit Exit Exit Exit Exit Exit Exit Exit
	Procedures (number) Time (days) Cost (% of property value) Quality of land administration index (0–30) MALTA Ease of doing business rank (1–190) Starting a business (rank) Score for starting a business (0–100) Procedures (number) Time (days) Cost (% of income per capita) Minimum capital (% of income per capita) Dealing with construction permits (rank) Score for dealing with construction permits (0–100) Procedures (number) Time (days) Cost (% of warehouse value) Building quality control index (0–15) Getting electricity (rank) Score for getting electricity (0–100) Procedures (number) Time (days) Cost (% of income per capita) Reliability of supply and transparency of tariffs index (0–8) Registering property (rank) Score for registering property (0–100) Procedures (number) Time (days)	5 29 11.1 8.0 84 6 7.1 1.0 1.0 45 74.75 14 170 13.0 77 76.34 4 4 5 213.8 5 151 48.87 7 15	Ea Score Structure Creation Exit Exit Exit Exit Exit Exit Exit Exit
	Procedures (number) Time (days) Quality of land administration index (0–30) MALTA Ease of doing business rank (1–190) Starting a business (rank) Score for starting a business (0–100) Procedures (number) Time (days) Cost (% of income per capita) Minimum capital (% of income per capita) Dealing with construction permits (0–100) Procedures (number) Time (days) Cost (% of warehouse value) Building quality control index (0–15) Getting electricity (nank) Score for getting electricity (0–100) Procedures (number) Time (days) Cost (% of income per capita) Reliability of supply and transparency of tariffs index (0–8) Registering property (rank) Score for registering property (0–100) Procedures (number)	5 29 11.1 80 84 8 8 16 7.1 1.0 45 74.75 14 170 2.0 13.0 77 76.34 4 105 213.8 5 5 151 48.87 7	Ea Score Structure Creation Exit Exit Exit Exit Exit Exit Exit Exit

	Reform making it ea	S
South Asia Ease of doing business score (0–100)	54.43	
Getting credit (rank) Score for getting credit (0–100)	134 35.00	
Strength of legal rights index (0-12)	2	
Depth of credit information index (0–8) Credit bureau coverage (% of adults)	5 0.0	
Credit registry coverage (% of adults)	23.6	
	122	
Protecting minority investors (rank) Score for protecting minority investors (0–100)	132 43.33	
Extent of disclosure index (0-10)	0	
Extent of director liability index (0–10) Ease of shareholder suits index (0–10)	8 8	
Extent of shareholder rights index (0–10)	5	
Extent of ownership and control index (0–10) Extent of corporate transparency index (0–10)	1 4	
Extent of corporate transparency muex (o 10)	4	
Paying taxes (rank)	117 66.42	
Score for paying taxes (0–100) Payments (number per year)	17	
Time (hours per year)	390.5	
Total tax and contribution rate (% of profit) Postfiling index (0–100)	30.2 47.48	
rosanng maax (o roo)		
Sub-Saharan Africa		
Ease of doing business score (0–100)	53.50	
Getting credit (rank)	144	
Score for getting credit (0–100) Strength of legal rights index (0–12)	30.00	
Depth of credit information index (0–12)	6 0	
Credit bureau coverage (% of adults)	1.6	
Credit registry coverage (% of adults)	0.1	
Protecting minority investors (rank)	149	
Score for protecting minority investors (0–100) Extent of disclosure index (0–10)	40.00 7	
Extent of director liability index (0–10)	1	
Ease of shareholder suits index (0–10)	5	
Extent of shareholder rights index (0–10) Extent of ownership and control index (0–10)	4	
Extent of corporate transparency index (0–10)	4	
Paying taxes (rank)	165	
Score for paying taxes (0–100)	51.55	
Payments (number per year)	35	
Time (hours per year) Total tax and contribution rate (% of profit)	270 48.3	
Postfiling index (0–100)	25.71	
Middle East & North Africa		
Ease of doing business score (0–100)	65.43	
Getting credit (rank)	134	
Score for getting credit (0–100) Strength of legal rights index (0–12)	35.00	
Depth of credit information index (0–12)	5	
Credit bureau coverage (% of adults)	0.0	
Credit registry coverage (% of adults)	54.7	
Protecting minority investors (rank)	57	
Score for protecting minority investors (0–100) Extent of disclosure index (0–10)	61.67	
Extent of director liability index (0–10)	6	
Ease of shareholder suits index (0–10)	8	
Extent of shareholder rights index (0–10) Extent of ownership and control index (0–10)	7	
Extent of corporate transparency index (0–10)	9	
Paying taxes (rank)	71	
Score for paying taxes (0–100)	76.18	
Payments (number per year)	8	
Payments (number per year) Time (hours per year)	8 139	
Payments (number per year) Time (hours per year) Total tax and contribution rate (% of profit)	8 139 44.0	
Payments (number per year) Time (hours per year) Total tax and contribution rate (% of profit)	8 139 44.0	

sie	r to do business X Change making it more dif	
	GNI per capita (US\$) Population	9,570 436,330
		155
	Trading across borders (rank) Score for trading across borders (0–100)	55.87
	Time to export Documentary compliance (hours)	48
	Border compliance (hours)	40
	Cost to export Documentary compliance (US\$)	300
	Border compliance (US\$)	596
	Time to import Documentary compliance (hours)	61
	Border compliance (hours)	100
	Cost to import Documentary compliance (US\$)	180
	Border compliance (US\$)	981
	Enforcing contracts (rank)	125
	Score for enforcing contracts (0–100) Time (days)	52.47 760
	Cost (% of claim value)	18.5
	Quality of judicial processes index (0–18)	5.5
	Resolving insolvency (rank)	139
	Score for resolving insolvency (0–100) Time (years)	33.48 1.5
	Cost (% of estate)	4.0
	Recovery rate (cents on the dollar) Strength of insolvency framework index (0–16)	50.6 2.0
	GNI per capita (US\$)	770
	Population	18,541,980
	Trading across borders (rank)	92
	Score for trading across borders (0–100) Time to export	73.30
	Documentary compliance (hours)	48
	Border compliance (hours) Cost to export	48
	Documentary compliance (US\$)	33
	Border compliance (US\$) Time to import	242
	Documentary compliance (hours)	77 98
	Border compliance (hours) Cost to import	90
	Documentary compliance (US\$) Border compliance (US\$)	90 545
	border compliance (03\$)	
/	Enforcing contracts (rank) Score for enforcing contracts (0–100)	159 42.80
	Time (days)	620
	Cost (% of claim value) Quality of judicial processes index (0–18)	52.0 5.0
		07
	Resolving insolvency (rank) Score for resolving insolvency (0–100)	97 43.45
	Time (years) Cost (% of estate)	3.6 18.0
	Recovery rate (cents on the dollar)	28.5
	Strength of insolvency framework index (0–16)	9.0
	GNI per capita (US\$) Population	23,810 465,292
	Trading across borders (rank)	41
	Score for trading across borders (0-100)	91.01
	Time to export Documentary compliance (hours)	3
	Border compliance (hours)	24
	Cost to export Documentary compliance (US\$)	25
	Border compliance (US\$)	325
	Time to import Documentary compliance (hours)	1
	Border compliance (hours) Cost to import	2
	Documentary compliance (US\$)	0
	Border compliance (US\$)	230
	Enforcing contracts (rank)	39
	Score for enforcing contracts (0–100) Time (days)	67.57 505
	Cost (% of claim value)	21.5
	Quality of judicial processes index (0–18)	10.5
	Resolving insolvency (rank)	121
	Score for resolving insolvency (0–100) Time (years)	38.07 3.0
	Cost (% of estate) Recovery rate (cents on the dollar)	10.0 38.8
	Strength of incolvency framework index (0, 16)	20.0 E E

Strength of insolvency framework index (0-16)

5.5

	MARSHALL ISLANDS	150		East Asia Ease of doi
	Ease of doing business rank (1–190)			
	Starting a business (rank) Score for starting a business (0–100)	75 88.64		Getting cre Score for get
	Procedures (number)	5		Strength of I
	Time (days) Cost (% of income per capita)	17 10.6		Depth of cre Credit burea
	Minimum capital (% of income per capita)	0.0		Credit regist
	Dealing with construction permits (rank)	73		Protecting
	Score for dealing with construction permits (0–100) Procedures (number)	71.23		Score for pro Extent of dis
	Time (days)	38		Extent of dir
	Cost (% of warehouse value)	2.1 1.0		Ease of share Extent of share
	Building quality control index (0–15)	1.0		Extent of sna
	Getting electricity (rank) Score for getting electricity (0–100)	132 59.47		Extent of cor
	Procedures (number)	59.47	x	Paying tax
	Time (days)	67 606.2		Score for pay
	Cost (% of income per capita) Reliability of supply and transparency of tariffs index (0–8)	000.2		Payments (n Time (hours
		107		Total tax and
	Registering property (rank) Score for registering property (0–100)	187 0.00		Postfiling inc
	Procedures (number)	no practice		
	Time (days) Cost (% of property value)	no practice no practice		
	Quality of land administration index (0–30)	no practice		
	MAURITANIA			Sub-Saha
	Ease of doing business rank (1–190)	148		Ease of doi
~	Starting a business (rank) Score for starting a business (0–100)	46 92.18	~	Getting cre Score for get
	Procedures (number)	92.18		Strength of I
	Time (days)	6 16.2		Depth of cre
	Cost (% of income per capita) Minimum capital (% of income per capita)	0.0		Credit burea Credit regist
	Dealing with construction paymits (rank)	92		Drotocting
~	Dealing with construction permits (rank) Score for dealing with construction permits (0–100)	68.63		Protecting Score for pro
	Procedures (number)	13 104		Extent of dis
	Time (days) Cost (% of warehouse value)	4.2		Extent of dir Ease of shar
	Building quality control index (0-15)	7.5		Extent of sha
	Getting electricity (rank)	151		Extent of ow Extent of cor
	Score for getting electricity (0-100)	54.39		
	Procedures (number) Time (days)	5 67		Paying taxe Score for pay
	Cost (% of income per capita)	4,277.4		Payments (n
	Reliability of supply and transparency of tariffs index (0–8)	2		Time (hours Total tax and
	Registering property (rank)	102		Postfiling inc
	Score for registering property (0–100) Procedures (number)	61.32 4		
	Time (days)	49		
	Cost (% of property value) Quality of land administration index (0–30)	4.5 7.0		
	MAURITIUS			Sub-Saha
	MAURITIUS Ease of doing business rank (1–190)	20		Sub-Saha Ease of doi
~	Ease of doing business rank (1–190) Starting a business (rank)	21		Ease of doi Getting cre
~	Ease of doing business rank (1–190) Starting a business (rank) Score for starting a business (0–100)	21 94.34		Ease of doi Getting cre Score for get
~	Ease of doing business rank (1–190) Starting a business (rank) Score for starting a business (0–100) Procedures (number) Time (days)	21 94.34 4 5		Ease of doi Getting cre Score for get Strength of I Depth of cre
~	Ease of doing business rank (1–190) Starting a business (rank) Score for starting a business (0–100) Procedures (number) Time (days) Cost (% of income per capita)	21 94.34 4 5 0.9		Ease of doi Getting cre Score for get Strength of I Depth of cre Credit burea
~	Ease of doing business rank (1–190) Starting a business (rank) Score for starting a business (0–100) Procedures (number) Time (days) Cost (% of income per capita) Minimum capital (% of income per capita)	21 94.34 4 5 0.9 0.0		Ease of doi Getting cre Score for get Strength of I Depth of cre Credit burea Credit regist
V	Ease of doing business rank (1–190) Starting a business (rank) Score for starting a business (0–100) Procedures (number) Time (days) Cost (% of income per capita) Minimum capital (% of income per capita) Dealing with construction permits (rank)	21 94.34 4 5 0.9 0.0 15	~	Ease of doi Getting cre Score for get Strength of I Depth of cre Credit burea Credit regist Protecting
v	Ease of doing business rank (1–190) Starting a business (rank) Score for starting a business (0–100) Procedures (number) Time (days) Cost (% of income per capita) Minimum capital (% of income per capita)	21 94.34 4 5 0.9 0.0	~	Ease of doi Getting cre Score for get Strength of I Depth of cre Credit burea Credit regist Protecting Score for pro Extent of dis
~	Ease of doing business rank (1–190) Starting a business (rank) Score for starting a business (0–100) Procedures (number) Time (days) Cost (% of income per capita) Minimum capital (% of income per capita) Dealing with construction permits (rank) Score for dealing with construction permits (0–100) Procedures (number) Time (days)	21 94.34 4 5 0.9 0.0 15 82.51 15 98	v	Ease of doi Getting cre Score for get Strength of I Depth of cre Credit burea Credit regist Protecting Score for pro Extent of dis Extent of dis
~	Ease of doing business rank (1–190) Starting a business (rank) Score for starting a business (0–100) Procedures (number) Time (days) Cost (% of income per capita) Minimum capital (% of income per capita) Dealing with construction permits (rank) Score for dealing with construction permits (0–100) Procedures (number)	21 94.34 4 5 0.9 0.0 15 82.51 15	v	Ease of doi Getting cre Score for get Strength of I Depth of cre Credit burea Credit regist Protecting Score for pro Extent of dis Extent of dis Extent of shar Extent of shar
~	Ease of doing business rank (1–190) Starting a business (rank) Score for starting a business (0–100) Procedures (number) Time (days) Cost (% of income per capita) Minimum capital (% of income per capita) Dealing with construction permits (rank) Score for dealing with construction permits (0–100) Procedures (number) Time (days) Cost (% of warehouse value) Building quality control index (0–15)	21 94.34 4 5 0.9 0.0 15 82.51 15 98 0.5 14.0	r	Ease of doi Getting cre Score for get Strength of I Depth of cre Credit burea Credit regist Protecting Score for proc Extent of dis Extent of dis Extent of dis Extent of sha Extent of sha
v	Ease of doing business rank (1–190) Starting a business (rank) Score for starting a business (0–100) Procedures (number) Time (days) Cost (% of income per capita) Dealing with construction permits (rank) Score for dealing with construction permits (0–100) Procedures (number) Time (days) Cost (% of warehouse value)	21 94.34 4 5 0.9 0.0 15 82.51 15 98 0.5	v	Ease of doi Getting cre Score for get Strength of I Depth of cre Credit burea Credit regist Protecting Score for pro Extent of dis Extent of dis Extent of shar Extent of shar
~	Ease of doing business rank (1–190) Starting a business (rank) Score for starting a business (0–100) Procedures (number) Time (days) Cost (% of income per capita) Minimum capital (% of income per capita) Dealing with construction permits (rank) Score for dealing with construction permits (0–100) Procedures (number) Time (days) Cost (% of warehouse value) Building quality control index (0–15) Getting electricity (rank) Score for getting electricity (0–100) Procedures (number)	21 94.34 4 5 0.9 0.0 15 82.51 15 98 0.5 5 14.0 34 86.24 3		Ease of doi Getting crc Score for get Strength of I Depth of rc Credit burea Credit regist Protecting Score for prc Extent of dis Extent of dis Extent of dis Extent of dis Extent of of shar Extent of cor Extent of cor Paying taxx
~	Ease of doing business rank (1–190) Starting a business (rank) Score for starting a business (0–100) Procedures (number) Time (days) Cost (% of income per capita) Minimum capital (% of income per capita) Dealing with construction permits (rank) Score for dealing with construction permits (0–100) Procedures (number) Time (days) Cost (% of warehouse value) Building quality control index (0–15) Getting electricity (rank) Score for getting electricity (0–100) Procedures (number) Time (days) Cost (% of income per capita)	21 94.34 4 5 0.9 0.0 15 82.51 15 98 0.5 14.0 34 86.24	r r	Ease of doi Getting cre Score for get Strength of 1 Depth of cre Credit burea Credit burea Credit burea Credit regist Protecting Score for prote Extent of dis Extent of dis Extent of sha Extent of sha Extent of cor
ر د	Ease of doing business rank (1–190) Starting a business (rank) Score for starting a business (0–100) Procedures (number) Time (days) Cost (% of income per capita) Minimum capital (% of income per capita) Dealing with construction permits (nank) Score for dealing with construction permits (0–100) Procedures (number) Time (days) Cost (% of warehouse value) Building quality control index (0–15) Getting electricity (rank) Score for getting electricity (0–100) Procedures (number) Time (days)	21 94.34 4 5 0.9 0.0 15 82.51 14.0 88 0.5 14.0 34 86.24 3 81	r r	Ease of doi Getting crc Score for get Strength of I Depth of rc Credit burea Credit regist Protecting Score for pro- Extent of dis Extent of dis Extent of dis Extent of dis Extent of or Extent of or Extent of or Paying tax Score for pa Payments (n Time (hours
ر ر	Ease of doing business rank (1–190) Starting a business (rank) Score for starting a business (0–100) Procedures (number) Time (days) Cost (% of income per capita) Minimum capital (% of income per capita) Dealing with construction permits (rank) Score for dealing with construction permits (0–100) Procedures (number) Time (days) Cost (% of warehouse value) Building quality control index (0–15) Getting electricity (rank) Score for getting electricity (0–100) Procedures (number) Time (days) Cost (% of income per capita)	21 94.34 4 5 0.9 0.0 15 82.51 15 98 0.5 14.0 34 86.24 3 81 212.9	•	Ease of doi Getting cre Score for get Strength of 1 Depth of cre Credit burea Credit burea Credit burea Credit of cre Extent of dis Extent of dis Extent of dis Extent of sha Extent of sha Extent of cor Paying tax Score for pay
~	Ease of doing business rank (1–190) Starting a business (rank) Score for starting a business (0–100) Procedures (number) Time (days) Cost (% of income per capita) Minimum capital (% of income per capita) Dealing with construction permits (rank) Score for dealing with construction permits (0–100) Procedures (number) Time (days) Cost (% of warehouse value) Building quality control index (0–15) Getting electricity (rank) Score for getting electricity (0–100) Procedures (number) Time (days) Cost (% of income per capita) Reliability of supply and transparency of tariffs index (0–8) Registering property (rank) Score for registering property (0–100)	21 94.34 4 5 0.9 0.0 15 82.51 15 98 0.5 14.0 34 86.24 3 81 212.9 6 5 78.74	~	Ease of doi Getting cre Score for get Strength of I Depth of cre Credit burea Credit uregist Protecting Score for pro Extent of dis Extent of dis Extent of sha Extent of sha Extent of sha Extent of con Paying taxx Score for pa Payments (n Time (hours Total tax and
~	Ease of doing business rank (1–190) Starting a business (rank) Score for starting a business (0–100) Procedures (number) Time (days) Cost (% of income per capita) Minimum capital (% of income per capita) Dealing with construction permits (rank) Score for dealing with construction permits (0–100) Procedures (number) Time (days) Cost (% of warehouse value) Building quality control index (0–15) Getting electricity (rank) Score for getting electricity (0–100) Procedures (number) Time (days) Cost (% of income per capita) Reliability of supply and transparency of tariffs index (0–8) Registering property (rank)	21 94.34 4 5 0.9 0.0 15 82.51 15 98 0.5 14.0 34 86.24 3 81 212.9 6	•	Ease of doi Getting cre Score for get Strength of I Depth of cre Credit burea Credit uregist Protecting Score for pro Extent of dis Extent of dis Extent of sha Extent of sha Extent of sha Extent of con Paying taxx Score for pa Payments (n Time (hours Total tax and
~	Ease of doing business rank (1–190) Starting a business (rank) Score for starting a business (0–100) Procedures (number) Time (days) Cost (% of income per capita) Minimum capital (% of income per capita) Dealing with construction permits (rank) Score for dealing with construction permits (0–100) Procedures (number) Time (days) Cost (% of income per capita) Building quality control index (0–15) Getting electricity (rank) Score for getting electricity (0–100) Procedures (number) Time (days) Cost (% of income per capita) Reliability of supply and transparency of tariffs index (0–8) Registering property (0–100) Procedures (number)	21 94.34 4 5 0.9 0.0 15 82.51 15 98 0.5 14.0 34 86.24 3 81 212.9 6 35 78.74	۲ ۲	Ease of doi Getting cre Score for get Strength of I Depth of cre Credit burea Credit uregist Protecting Score for pro Extent of dis Extent of dis Extent of sha Extent of sha Extent of sha Extent of con Paying taxx Score for pa Payments (n Time (hours Total tax and

	✔ Reform making it e	easier to do busir
ast Asia & Pacific ase of doing business score (0–100)	51.62	GNI per o Population
etting credit (rank) core for getting credit (0–100)	99 50.00	Trading ac Score for tra
rength of legal rights index $(0-12)$	10 0	<i>Time to exp</i> Documenta
epth of credit information index (0–8) edit bureau coverage (% of adults)	0.0	Border com
edit registry coverage (% of adults)	0.0	Cost to exp
rotecting minority investors (rank)	180	Documenta Border com
ore for protecting minority investors (0–100)		Time to imp
tent of disclosure index (0–10)	2	Documenta
tent of director liability index (0–10) ase of shareholder suits index (0–10)	0	Border com Cost to imp
tent of shareholder rights index (0–10)	3	Documenta
tent of ownership and control index (0–10) tent of corporate transparency index (0–10)	1	Border com
terre of corporate damparency mack (or roy		Enforcing
aying taxes (rank) core for paying taxes (0–100)	70 76.21	Score for er Time (days)
ayments (number per year)	9	Cost (% of
me (hours per year)	56	Quality of ju
otal tax and contribution rate (% of profit) ostfiling index (0—100)	65.7 not applicable	Resolving
stining index (or 100)	not appreable	Score for re
		Time (years)
		Cost (% of Recovery ra
		Strength of
ub-Saharan Africa		GNI per c
ase of doing business score (0–100)	51.99	Population
etting credit (rank) core for getting credit (0–100)	144 30.00	Trading ac Score for tra
rength of legal rights index (0–12)	2	Time to exp
epth of credit information index (0-8)	4	Documenta
redit bureau coverage (% of adults) redit registry coverage (% of adults)	0.0 7.8	Border com Cost to exp
contregistry coverage (no of addres)	7.0	Documenta
rotecting minority investors (rank)	110	Border com
core for protecting minority investors (0–100) (tent of disclosure index (0–10)) 50.00	<i>Time to imp</i> Documenta
tent of director liability index (0-10)	3	Border com
ase of shareholder suits index (0–10) (tent of shareholder rights index (0–10)	7 5	Cost to imp Documenta
tent of ownership and control index (0–10)	5	Border com
tent of corporate transparency index (0-10)	4	To family a
aying taxes (rank)	178	Enforcing Score for er
ore for paying taxes (0–100)	42.63	Time (days)
ayments (number per year) me (hours per year)	33 270	Cost (% of Quality of ju
otal tax and contribution rate (% of profit)	67.0	Quality of j
ostfiling index (0–100)	17.20	Resolving
		Score for re Time (years
		Cost (% of
		Recovery ra Strength of
ub-Saharan Africa		GNI per c
ase of doing business score (0–100)	79.58	Population
etting credit (rank)	60	 Trading ac
core for getting credit (0–100) rength of legal rights index (0–12)	65.00	Score for tra Time to exp
epth of credit information index (0–12)	7	Documenta
edit bureau coverage (% of adults)	0.0	Border com
redit registry coverage (% of adults)	100.0	Cost to exp Documenta
rotecting minority investors (rank)	15	Border com
core for protecting minority investors (0—100) (tent of disclosure index (0—10)) 75.00	<i>Time to imp</i> Documenta
tent of director liability index (0–10)	8	Border com
ase of shareholder suits index (0–10)	9	Cost to imp
tent of shareholder rights index (0–10) tent of ownership and control index (0–10)	7	Documenta Border com
ttent of corporate transparency index (0-10)		
aying taxes (rank)	6	Enforcing Score for er
core for paying taxes (0–100)	93.50	Time (days)
ayments (number per year)	8	Cost (% of
me (hours per year) tal tax and contribution rate (% of profit)	152 22.1	Quality of ju
ostfiling index (0–100)	98.26	Resolving
		Score for re Time (years)
		Cost (% of
		Recovery ra

iness X Change making it more difficult to do business capita (US\$) 4,800 53,127 cross borders (rank) 75 rading across borders (0-100) 78.86 port 24 , ary compliance (hours) npliance (hours) 60 port ary compliance (US\$) 20 npliance (US\$) 298 port ary compliance (hours) 60 npliance (hours) 84 port 43 ary compliance (US\$) npliance (US\$) 298 contracts (rank) 103 nforcing contracts (0–100) 55.93 616 f claim value) 32.1 judicial processes index (0–18) 8.0 g insolvency (rank) 167 esolving insolvency (0-100) 9.19 2.0 estate) 38.0 ate (cents on the dollar) 17.1 insolvency framework index (0–16) 0.0 1,100 capita (US\$) 4,420,184 cross borders (rank) 141 rading across borders (0-100) 60.30 port ary compliance (hours) 51 npliance (hours) 62 port 92 ary compliance (US\$) npliance (US\$) 749 port , ary compliance (hours) 64 npliance (hours) 69 port 400 , ary compliance (US\$) npliance (US\$) 580 contracts (rank) 72 60.43 nforcing contracts (0-100) 370 f claim value) 23.2 judicial processes index (0–18) 5.0 168 g insolvency (rank) esolving insolvency (0-100) 0.00 no practice estate) no practice ate (cents on the dollar) 0.0 insolvency framework index (0-16) 0.0 10,140 capita (US\$) 1,264,613 cross borders (rank) 69 rading across borders (0-100) 81.00 port , ary compliance (hours) 9 npliance (hours) 24 , port ary compliance (US\$) mpliance (US\$) 128 303 port ary compliance (hours) 9 npliance (hours) 41 port ary compliance (US\$) 166 npliance (US\$) 372 contracts (rank) 27 nforcing contracts (0–100) 70.37 490 25.0 f claim value) judicial processes index (0–18) 12.5 insolvency (rank) 35 esolving insolvency (0-100) 69.06 1.7 estate) 14.5 covery rate (cents on the dollar) 67.4

Strength of insolvency framework index (0-16)

10.5

✓ Reform making it easier to do business

X Change making it more difficult to do business

	MEXICO Ease of doing business rank (1–190)	54	Lati Eas
	Starting a business (rank)	94	Get
	Score for starting a business (0–100) Procedures (number)	85.94 7.8	Scor Strei
	Time (days) Cost (% of income per capita)	8.4 16.2	Dept Crec
	Minimum capital (% of income per capita)	0.0	Crec
×	Dealing with construction permits (rank)	93 68.62	Prot
	Score for dealing with construction permits (0–100) Procedures (number)	14.7	Scor Exte
	Time (days) Cost (% of warehouse value)	82.1 9.7	Exte Ease
	Building quality control index (0-15)	11.7	Exte Exte
	Getting electricity (rank) Score for getting electricity (0–100)	99 71.06	Exte
	Procedures (number)	6.8 100.4	Pay
	Time (days) Cost (% of income per capita)	290.4	Scor Payr
	Reliability of supply and transparency of tariffs index (0–8)	7	Time Tota
	Registering property (rank) Score for registering property (0–100)	103 60.42	Post
	Procedures (number)	7.7	
	Time (days) Cost (% of property value)	38.8 5.8	
	Quality of land administration index (0–30) MICRONESIA, FED. STS.	16.3	Eas
	Ease of doing business rank (1–190)	160	Eas
	Starting a business (rank) Score for starting a business (0–100)	170 69.56	Get Scor
	Procedures (number)	7	Stre
	Time (days) Cost (% of income per capita)	16 141.7	Dep Crec
	Minimum capital (% of income per capita)	0.0	Crec
	Dealing with construction permits (rank) Score for dealing with construction permits (0–100)	137 61.05	Prot Scor
	Procedures (number) Time (days)	14 86	Exte Exte
	Cost (% of warehouse value)	0.5	Ease
	Building quality control index (0–15)	0.0	Exte Exte
	Getting electricity (rank) Score for getting electricity (0–100)	117 64.49	Exte
	Procedures (number) Time (days)	3 105	Payi Scor
	Cost (% of income per capita) Reliability of supply and transparency of tariffs index (0–8)	342.9 0	Payr
		187	Tota
	Registering property (rank) Score for registering property (0–100)	0.00	Post
	Procedures (number) Time (days)	no practice no practice	
	Cost (% of property value) Quality of land administration index (0–30)	no practice	
~	MOLDOVA	no practice	Eur
	Ease of doing business rank (1–190)	47	Ease
/	Starting a business (rank) Score for starting a business (0–100)	14	Get
		95.55	Scor
	Procedures (number)	3	Strei
	Procedures (number) Time (days) Cost (% of income per capita)	3 4 5.0	Strei Dept Crec
	Procedures (number) Time (days) Cost (% of income per capita) Minimum capital (% of income per capita)	3 4 5.0 0.0	Strei Dep Crec Crec
	Procedures (number) Time (days) Cost (% of income per capita)	3 4 5.0	Strei Dept Crec
	Procedures (number) Time (days) Cost (% of income per capita) Minimum capital (% of income per capita) Dealing with construction permits (rank) Score for dealing with construction permits (0–100) Procedures (number)	3 4 5.0 0.0 172 52.19 28	Strei Depi Crec Crec Prot Scor Exte
	Procedures (number) Time (days) Cost (% of income per capita) Minimum capital (% of income per capita) Dealing with construction permits (rank) Score for dealing with construction permits (0–100) Procedures (number) Time (days) Cost (% of warehouse value)	3 4 5.0 0.0 172 52.19 28 276 1.4	Stren Depi Crec Crec Prot Scor Exte Exte Ease
	Procedures (number) Time (days) Cost (% of income per capita) Minimum capital (% of income per capita) Dealing with construction permits (rank) Score for dealing with construction permits (0–100) Procedures (number) Time (days) Cost (% of warehouse value) Building quality control index (0–15)	3 4 5.0 0.0 172 52.19 28 276	Strei Depi Crec Crec Prot Scor Exte Exte
	Procedures (number) Time (days) Cost (% of income per capita) Minimum capital (% of income per capita) Dealing with construction permits (rank) Score for dealing with construction permits (0–100) Procedures (number) Time (days) Cost (% of warehouse value) Building quality control index (0–15) Getting electricity (rank)	3 4 5.0 0.0 172 52.19 28 276 1.4	Stren Depi Crec Crec Prot Scor Exte Exte Ease Exte
	Procedures (number) Time (days) Cost (% of income per capita) Minimum capital (% of income per capita) Dealing with construction permits (rank) Score for dealing with construction permits (0–100) Procedures (number) Time (days) Cost (% of warehouse value) Building quality control index (0–15) Getting electricity (rank) Score for getting electricity (0–100) Procedures (number)	3 4 5.0 0.0 172 52.19 28 276 1.4 12.0 81 74.88 6	Street Depi Crec Crec Prot Scor Exte Exte Exte Exte Exte Exte Exte
	Procedures (number) Time (days) Cost (% of income per capita) Minimum capital (% of income per capita) Dealing with construction permits (rank) Score for dealing with construction permits (0–100) Procedures (number) Time (days) Cost (% of warehouse value) Building quality control index (0–15) Getting electricity (rank) Score for getting electricity (0–100) Procedures (number) Time (days) Cost (% of income per capita)	3 4 5.0 0.0 172 52.19 28 276 1.4 12.0 81 74.88 6 87 647.1	Strei Depi Crec Crec Scor Exte Exte Exte Exte Exte Exte Exte Exte
	Procedures (number) Time (days) Cost (% of income per capita) Minimum capital (% of income per capita) Dealing with construction permits (rank) Score for dealing with construction permits (0–100) Procedures (number) Time (days) Cost (% of warehouse value) Building quality control index (0–15) Getting electricity (rank) Score for getting electricity (0–100) Procedures (number) Time (days)	3 4 5.0 0.0 172 52.19 28 276 1.4 12.0 81 74.88 6 87 647.1 7	Strei Depi Crec Crec Prot Scor Exte Exte Exte Exte Exte Exte Exte Exte
	Procedures (number) Time (days) Cost (% of income per capita) Minimum capital (% of income per capita) Dealing with construction permits (rank) Score for dealing with construction permits (0–100) Procedures (number) Time (days) Cost (% of warehouse value) Building quality control index (0–15) Getting electricity (rank) Score for getting electricity (0–100) Procedures (number) Time (days) Cost (% of income per capita) Reliability of supply and transparency of tariffs index (0–8) Registering property (rank)	3 4 5.0 0.0 172 52.19 28 276 1.4 12.0 81 74.88 6 87 647.1	Strei Depi Crec Crec Exte Exte Exte Exte Exte Exte Exte Exte
	Procedures (number) Time (days) Cost (% of income per capita) Minimum capital (% of income per capita) Dealing with construction permits (rank) Score for dealing with construction permits (0–100) Procedures (number) Time (days) Cost (% of warehouse value) Building quality control index (0–15) Getting electricity (rank) Score for getting electricity (0–100) Procedures (number) Time (days) Cost (% of income per capita) Reliability of supply and transparency of tariffs index (0–8) Registering property (nank) Score for registering property (0–100) Procedures (number)	3 4 5.0 0.0 172 52.19 28 276 1.4 12.0 81 74.88 6 87 647.1 7 647.1 7 22 82.62 5	Strei Depi Crec Crec Exte Exte Exte Exte Exte Exte Exte Exte
	Procedures (number) Time (days) Cost (% of income per capita) Minimum capital (% of income per capita) Dealing with construction permits (rank) Score for dealing with construction permits (0–100) Procedures (number) Time (days) Cost (% of warehouse value) Building quality control index (0–15) Getting electricity (rank) Score for getting electricity (0–100) Procedures (number) Time (days) Cost (% of income per capita) Reliability of supply and transparency of tariffs index (0–8) Registering property (rank) Score for registering property (0–100)	3 4 5.0 0.0 172 52.19 28 276 1.4 12.0 81 74.88 6 87 647.1 7 22 82.62	Strei Depi Crec Crec Exte Exte Exte Exte Exte Exte Exte Exte

	Reform making it	
atin America & Caribbean ase of doing business score (0–100)	72.09	GNI Popu
ietting credit (rank)	8	Tradi
core for getting credit (0–100)	90.00	Score
trength of legal rights index (0–12)	10	Time
epth of credit information index (0-8)	8	Docu
redit bureau coverage (% of adults)	100.0	Borde
redit registry coverage (% of adults)	0.0	Cost
rotacting minority invastors (rank)	72	Docu Borde
rotecting minority investors (rank) core for protecting minority investors (0–100)	58.33	Time
xtent of disclosure index (0–10)	8	Docui
xtent of director liability index (0-10)	5	Borde
ase of shareholder suits index (0–10)	5	Cost
xtent of shareholder rights index (0–10)	7	Docu
xtent of ownership and control index (0–10)	6	Borde
xtent of corporate transparency index (0–10)	4	Fufe
aying taxes (rank)	116	Enfo Score
core for paying taxes (0–100)	66.65	Time
ayments (number per year)	6	Cost
ime (hours per year)	240.5	Quali
otal tax and contribution rate (% of profit)	53.0	
ostfiling index (0–100)	40.51	Reso
		Score
		Time
		Cost
		Recov Stren
ast Asia & Pacific		
ase of doing business score (0–100)	48.99	GNI Popu
ietting credit (rank)	99	Tradi
core for getting credit (0–100)	50.00	Score
trength of legal rights index (0–12)	10	Time
epth of credit information index (0-8)	0	Docu
redit bureau coverage (% of adults)	0.0	Borde
redit registry coverage (% of adults)	0.0	Cost
	105	Docu
rotecting minority investors (rank)	185	Borde
core for protecting minority investors (0–100) xtent of disclosure index (0–10)	25.00	<i>Time</i> Docu
xtent of director liability index (0–10)	0	Borde
ase of shareholder suits index (0–10)	8	Cost
xtent of shareholder rights index (0–10)	5	Docu
xtent of ownership and control index (0-10)	2	Borde
xtent of corporate transparency index (0-10)	0	
	110	Enfo
aying taxes (rank) core for paying taxes (0–100)	110 68.78	Score Time
ayments (number per year)	21	Cost
ime (hours per year)	128	Quali
otal tax and contribution rate (% of profit)	60.5	
ostfiling index (0–100)	not applicable	Reso
		Score
		Time
		Cost Recov
		Stren
urope & Central Asia		GNI
ase of doing business score (0–100)	73.54	Рори
ietting credit (rank)	44	Tradi
core for getting credit (0–100)	70.00	Score
trength of legal rights index (0–12)	8	Time
epth of credit information index (0–8) redit bureau coverage (% of adults)	6 15.8	Docur
redit registry coverage (% of adults)	0.0	Borde Cost
real registry coverage (// of adults)	0.0	Docu
rotecting minority investors (rank)	33	Borde
core for protecting minority investors (0-100)	68.33	Time
xtent of disclosure index (0-10)	7	Docu
xtent of director liability index (0-10)	4	Borde
ase of shareholder suits index (0–10)	8	Cost
xtent of shareholder rights index (0–10)	8	Docu
xtent of ownership and control index (0–10) xtent of corporate transparency index (0–10)	5	Borde
stent of corporate transparency index (0-10)	9	Enfo
aying taxes (rank)	35	Score
core for paying taxes (0–100)	84.55	Time
ayments (number per year)	10	Cost
me (hours per year)	181	Quali
otal tax and contribution rate (% of profit)	40.5	Derr
ostfiling index (0–100)	90.79	Reso Score
		Time

GNI per capita (US3)8,610Population129,163,276Trading across borders (rank)66Score for trading across borders (0-100)82.09Time to export20.4Documentary compliance (hours)20.4Cost to export20.4Documentary compliance (US5)60Border compliance (hours)44.2Documentary compliance (US5)400Time to import17.6Documentary compliance (US5)400Border compliance (US5)400Time (dary)340,7Cost (% of claim value)33.0Quality of judicial processes index (0-18)10.1Resolving insolvency (clank)32Score for resolving insolvency (clank)32Score for resolving insolvency (clank)32Score for resolving insolvency framework index (0-16)11.5CNI per capita (US5)3.590Population105,544Trading across borders (ank)66Score for reading across borders (0-100)84.00Time to import26Documentary compliance (hours)26Border compliance (hours)36Cost to export36Documentary compliance (hours)36Border compliance (hour	ier to do business X Change making it more difficu	
Score for trading across borders (0-100)82.09Time to export20.4Documentary compliance (hours)20.4Documentary compliance (USS)60Border compliance (USS)60Border compliance (hours)17.6Documentary compliance (hours)44.2Cost to import000Documentary compliance (USS)100Border compliance (USS)400Documentary compliance (USS)300Quality of judical processes index (0-18)10.1Resolving insolvency (nank)32Score for resolving insolvency (0-100)70.77Time (vars)1.8Cost (% of estate)18.0Recovery rate (cents on the dollar)64.7Strength of insolvency framework index (0-16)11.5 CNI per capita (USS) 35Border compliance (nours)26Border compliance (nours)26Border compliance (nours)26Border compliance (Nours)36Cost to import20Documentary compliance (Nours)36Cost (% of estate)80Border compliance (Nours)36Cost (was of claim value)66.0Qualinoe (nours)36Cost (was of claim value)36Cost (was		
Documentary compliance (hours)8Border compliance (USS)60Border compliance (hours)17.6Documentary compliance (hours)44.2Cost to import00Documentary compliance (USS)100Border compliance (USS)400Time (tays)44.2Cost to import00Documentary compliance (USS)100Border compliance (USS)450Enforcing contracts (rank)43Score for enforcing contracts (0-100)67.01Time (days)340.7Cost (% of claim value)33.0Quality of judicial processes index (0-18)10.1Resolving insolvency (nank)32Score for resolving insolvency (0-100)70.77Time (qars)1.8Cost (% of estate)18.0Recovery rate (cents on the dollar)64.7Strength of insolvency framework index (0-16)11.5GNI per capita (USS)35Border compliance (hours)26Border compliance (hours)26Border compliance (hours)36Cost to export00Documentary compliance (hours)35Border compliance (hours)36Cost (% of estate)80Border compliance (hours)35Border compliance (hours)35Border compliance (hours)36Cost to import00Documentary compliance (hours)36Cost (% of claim value)66Border compliance (hours)35Border compliance	Score for trading across borders (0-100)	
Documentary compliance (US\$)60Border compliance (hours)400Documentary compliance (hours)44.2Cast to import100Documentary compliance (US\$)100Border compliance (US\$)450Enforcing contracts (ank)43Score for enforcing contracts (0-100)67.01Time (days)340.7Cost (% of claim value)33.0Quality of judical processes index (0-18)10.1Resolving insolvency (rank)32Score for resolving insolvency (0-100)70.77Time (years)18.0Recovery rate (cents on the dollar)64.7Strength of insolvency framework index (0-16)11.5SMI per capita (US\$)3.590Population105,544Trading across borders (rank)61Score for trading across borders (0-100)84.00Time to export26Border compliance (hours)26Border compliance (hours)26Border compliance (US\$)108Time to import26Documentary compliance (hours)35Border compliance (US\$)80Border compliance (US\$)80Border compliance (US\$)80Border compliance (US\$)80Border compliance (US\$)80Cost (% of claim value)3.5Cost (% of claim value)3.5 </td <td>Documentary compliance (hours) Border compliance (hours)</td> <td>-</td>	Documentary compliance (hours) Border compliance (hours)	-
Documentary compliance (hours)17.6Border compliance (IUSS)44.2Cost to import000Border compliance (USS)100Border compliance (USS)450Enforcing contracts (0-100)67.01Time (days)340.7Cost (% of claim value)33.0Quality of judicial processes index (0-18)10.1Resolving insolvency (rank)32Score for resolving insolvency (0-100)70.77Time (vears)1.8Cost (% of estate)18.0Recovery rate (cents on the dollar)64.7Strength of insolvency framework index (0-16)11.5CNI per capita (USS)3,590Population105,544Teading across borders (rank)61Score for trading across borders (rank)60Documentary compliance (hours)26Border compliance (hours)36Cost to export00Documentary compliance (hours)35Border compliance (hours)35Border compliance (hours)36Cost to import00Documentary compliance (USS)80Border compliance (USS)80Border compliance (hours)35Border compliance (USS)80Border compliance (USS)80Border compliance (USS)80Border compliance (USS)80Border compliance (USS)80Border compliance (USS)80Border compliance (USS)85Cost (% of claim value)66.0Quality	Documentary compliance (US\$) Border compliance (US\$)	
Documentary compliance (US\$)100Border compliance (US\$)450Enforcing contracts (rank)43Score for resolving insolvency (rank)33.0Quality of judicial processes index (0–18)10.1Resolving insolvency (rank)32Score for resolving insolvency (0–100)70.77Time (years)1.8Cost (% of estate)18.0Recovery rate (cents on the dollar)64.7Strength of insolvency framework index (0–16)11.5GNI per capita (US\$)3,590Population105,544Trading across borders (rank)61Score for trading across borders (o–100)84.00Time to export26Documentary compliance (hours)26Border compliance (hours)26Border compliance (US\$)168Time to import70Documentary compliance (hours)35Border compliance (US\$)168Time to import70Documentary compliance (hours)80Border compliance (US\$)80Border compliance (US\$)81Score for resolving insolvency (rank)3.2Strength of insolvency framework	Documentary compliance (hours) Border compliance (hours)	
Score for enforcing contracts (0–100)67.01Time (days)340.7Cost (% of claim value)33.0Quality of judicial processes index (0–18)10.1Resolving insolvency (rank)32Score for resolving insolvency (0–100)70.77Time (years)1.8Cost (% of estate)18.0Recovery rate (cents on the dollar)64.7Strength of insolvency framework index (0–16)11.5GNI per capita (USS)3,590Population105,544Trading across borders (rank)61Score for trading across borders (0–100)84.00Tract ompliance (hours)26Border compliance (hours)26Border compliance (hours)36Cost to export35Documentary compliance (hours)35Border compliance (hours)35Border compliance (hours)35Border compliance (hours)35Border compliance (USS)80Border compliance (USS)80Border compliance (USS)80Border compliance (USS)80Border compliance (USS)80Border compliance (USS)80Cost (% of claim value)66.0Quality of judicial processes index (0–18)4.5Resolving insolvency (rank)123Score for trading across borders (cank)134Score for trading across borders (rank)3.2Time (days)3.5Cost (% of claim value)3.6Quality of judicial processes index (0–18)3.5<	Documentary compliance (US\$)	
Time (days)340.7Cost (% of claim value)33.0Quality of judicial processes index (0–18)10.1Resolving insolvency (rank)32Score for resolving insolvency (0–100)70.77Time (years)1.8Cost (% of estate)18.0Recovery rate (cents on the dollar)64.7Strength of insolvency framework index (0–16)11.5GNI per capita (USS)3,590Population105,544Trading across borders (rank)61Score for trading across borders (0–100)84.00Time to export26Documentary compliance (hours)26Border compliance (hours)36Cost to export36Documentary compliance (hours)35Border compliance (USS)60Border compliance (USS)60Border compliance (USS)80Border compliance (USS)80Cost (% of claim value)64.0Quality of judicial processes index (0–18)3.5Gost (%		
Cost (% of claim value)33.0Quality of judicial processes index (0–18)10.1Resolving insolvency (rank)32Score for resolving insolvency (0–100)70.77Time (years)1.8Recovery rate (cents on the dollar)64.7Strength of insolvency framework index (0–16)11.5GNI per capita (USS)3,590Population105,544Trading across borders (rank)61Score for trading across borders (0–100)84.00Jime to export26Documentary compliance (hours)26Documentary compliance (hours)36Cost to export0Documentary compliance (hours)35Documentary compliance (hours)35Documentary compliance (hours)35Documentary compliance (hours)35Documentary compliance (hours)80Documentary compliance (hours)80Documentary compliance (hours)80Documentary compliance (hours)80Documentary compliance (USS)80Border compliance (USS)80Cost (% of claim value)66.0Quality o		
Score for resolving insolvency (0-100)70.77Time (years)1.8Cost (% of estate)18.0Recovery rate (cents on the dollar)64.7Strength of insolvency framework index (0-16)11.5GNI per capita (USS)3,590Population105,544Trading across borders (rank)61Score for trading across borders (0-100)84.00Time to export26Border compliance (hours)26Border compliance (hours)36Cost to export36Documentary compliance (hours)35Border compliance (USS)60Border compliance (USS)60Border compliance (hours)35Border compliance (hours)35Border compliance (hours)35Border compliance (USS)80Border compliance (USS)80Cost (% of claim value)66.0Quality of judicial processes index (0-18)4.5Resolving insolvency (rank)123Score for resolving insolvency (rank)123Score for trading across borders (o-100)3.7.64Time (years)5.3Cost (% of estate)38Resolving insolvency framework index (0-16)11.5GNI per capita (USS)44Border compliance (hours)<	Cost (% of claim value)	33.0
Time (years)1.8Cost (% of estate)18.0Recovery rate (cents on the dollar)84.0Strength of insolvency framework index (0–16)11.5GNI per capita (USS)3,590Population105,544Trading across borders (rank)61Score for trading across borders (0–100)84.00Time to exportDocumentary compliance (hours)Documentary compliance (hours)26Border compliance (hours)36Cost to exportDocumentary compliance (USS)Documentary compliance (hours)35Border compliance (hours)35Border compliance (hours)35Border compliance (hours)35Documentary compliance (hours)35Documentary compliance (USS)80Border compliance (USS)80Border compliance (USS)80Border compliance (USS)80Border compliance (USS)80Documentary compliance (USS)80Border compliance (USS)80Cost (% of claim value)66.0Quality of judicial processes index (0–18)4.5Score for resolving insolvency (0–100)37.64Time to export3.5Documentary compliance (nours)2.180 <t< td=""><td></td><td></td></t<>		
Cost (% of estate)18.0Recovery rate (cents on the dollar)64.7Strength of insolvency framework index (0–16)11.5GNI per capita (USS)3,590Population105,544Trading across borders (rank)61Score for trading across borders (0–100)84.00Irme to export26Documentary compliance (hours)26Border compliance (hours)36Cost to export60Documentary compliance (bors)35Border compliance (bors)35Border compliance (bors)35Border compliance (hours)35Border compliance (hours)35Border compliance (bors)35Border compliance (bors)80Border compliance (USS)80Border compliance (USS)80Cost (% of claim value)66.0Quality of judicial processes index (0–18)4.5Resolving insolvency (rank)31.5GNI per capita (USS)2.180Population3,549,750Trading across borders (rank)35Score for trading across	· · · · · ·	
Strength of insolvency framework index (0–16) 11.5 GNI per capita (USS) 3,590 Population 105,544 Trading across borders (rank) 61 Score for trading across borders (0–100) 84.00 Time to export 26 Documentary compliance (hours) 26 Border compliance (hours) 36 Cost to export 36 Documentary compliance (USS) 60 Border compliance (Hours) 35 Border compliance (Hours) 56 Cost to export 50 Documentary compliance (Hours) 56 Cost to import 50 Documentary compliance (USS) 80 Border compliance (USS) 80 Border compliance (USS) 80 Dacter compliance (USS) 80 Enforcing contracts (rank) 184 Score for endorcing contracts (0–100) 29.39 Time (sys) 5.3 Cost (% of claim value) 66.0 Quality of judicial processes index (0–18) 4.5 Resolving insolvency (rank) 3.2 Strength of insolvency framework index (0–1	Cost (% of estate)	
Population105,544Trading across borders (rank)61Score for trading across borders (0–100)84.00Time to export26Documentary compliance (hours)26Border compliance (hours)36Cost to export0Documentary compliance (US\$)60Border compliance (US\$)168Time to import35Documentary compliance (hours)35Border compliance (hours)35Border compliance (hours)35Documentary compliance (US\$)80Border compliance (US\$)80Border compliance (US\$)80Border compliance (US\$)80Documentary compliance (US\$)80Border compliance (US\$)80Border compliance (US\$)80Border compliance (US\$)80Border compliance (US\$)80Border compliance (US\$)80Border compliance (US\$)80Cost (% of claim value)66.0Quality of judicial processes index (0–18)4.5Resolving insolvency (rank)21Score for resolving insolvency (0–100)37.64Time (vears)2.180Population3,549,750Trading across borders (rank)35Score for trading across borders (nank)35Score for trading across borders (nank)35Score for trading across borders (nank)35Score for trading across borders (nank)36Documentary compliance (hours)44Border compliance (hours)		
Trading across borders (rank)61Score for trading across borders (0-100)84.00Time to export26Documentary compliance (hours)36Cost to export60Documentary compliance (US\$)60Border compliance (US\$)168Time to import75Documentary compliance (hours)35Border compliance (hours)35Border compliance (hours)56Cost to import80Documentary compliance (US\$)80Border compliance (US\$)80Cost (% of claim value)66.0Quality of judicial processes index (0-18)4.5Resolving insolvency (rank)32.6Score for resolving insolvency (0-100)37.549.750Trading across borders (rank)35Score for trading across borders (nank)35Score for trading across borders (nank)35Score for trading across borders (nank)35Score for trading across borders (0-100)92.32Time to export00Documentary compliance (hours)48Border compliance (hours)48Border compliance (hours)44Border compl		
Score for trading across borders (0–100)84.00 <i>Time to export</i> 26Documentary compliance (hours)26Border compliance (hours)36 <i>Cost to export</i> 60Documentary compliance (US\$)60Border compliance (hours)56 <i>Cost to import</i> 70Documentary compliance (hours)56 <i>Cost to import</i> 80Border compliance (hours)56 <i>Cost to import</i> 80Border compliance (US\$)80Border compliance (US\$)80Cost (% of claim value)66.0Quality of judicial processes index (0–18)4.5Recovery rate (cents on the dollar)32.6Recovery rate (cents on the dollar)35.2Strength of insolvency framework index (0–16)11.5GNI per capita (US\$)21.80Population3,549,750Trading across borders (rank)35Score for trading across borders (rank)35Score for trading across borders (rank)35Score for trading across borders (rank)36Score for trading across borders (rank)36Score for trading across borders (rank)36 <t< td=""><td></td><td></td></t<>		
Border compliance (hours)36Cost to export0Documentary compliance (US\$)60Border compliance (US\$)168Time to import35Documentary compliance (hours)35Border compliance (hours)35Documentary compliance (US\$)80Border compliance (US\$)80Documentary compliance (US\$)80Border compliance (US\$)80Documentary compliance (US\$)80Enforcing contracts (rank)184Score for enforcing contracts (0–100)29.39Time (days)885Cost (% of claim value)66.0Quality of judicial processes index (0–18)4.5Resolving insolvency (rank)123Score for resolving insolvency (0–100)37.64Time (years)5.3Cost (% of estate)38.0Recovery rate (cents on the dollar)3.2Strength of insolvency framework index (0–16)11.5GNI per capita (US\$)2,180Population3,549,750Trading across borders (rank)35Score for trading across borders (nank)35Score for trading across borders (nank)36Score tor upliance (hours)48Border compliance (hours)44Border compliance (hours)2Border compliance (hours)2Border compliance (loss)41Border compliance (US\$)41Border compliance (US\$)41Border compliance (US\$)41Border compliance (US\$) <td>Score for trading across borders (0–100) Time to export</td> <td>84.00</td>	Score for trading across borders (0–100) Time to export	84.00
Border compliance (US\$)168Time to import35Documentary compliance (hours)35Border compliance (hours)56Cast to import0Documentary compliance (US\$)80Border compliance (US\$)180Enforcing contracts (rank)184Score for enforcing contracts (o-100)29.39Time (days)885Cost (% of claim value)66.0Quality of judicial processes index (0-18)4.5Resolving insolvency (rank)123Score for resolving insolvency (o-100)37.64Time (years)5.3Cost (% of estate)38.0Recovery rate (cents on the dollar)3.2Strength of insolvency framework index (0-16)11.5GNI per capita (US\$)2,180Population3,549,750Trading across borders (rank)35Score for trading across borders (nank)35Score for trading across borders (nank)35Score for trading across borders (nank)36Score for trading across borders (nank)32Documentary compliance (hours)44Border compliance (US\$)44Border compliance (US\$)41Border comp	Border compliance (hours)	
Border compliance (hours)56Cost to import0Documentary compliance (US\$)80Border compliance (US\$)180Enforcing contracts (rank)184Score for enforcing contracts (0–100)29.39Time (days)885Cost (% of claim value)66.0Quality of judicial processes index (0–18)4.5Resolving insolvency (rank)123Score for resolving insolvency (0–100)37.64Time (years)5.3Cost (% of estate)38.0Recovery rate (cents on the dollar)3.2Strength of insolvency framework index (0–16)11.5GNI per capita (USS)2,180Population3,549,750Trading across borders (rank)35Score for trading across borders (non)92.32Time to export0Documentary compliance (hours)48Border compliance (hours)44Border compliance (hours)2Documentary compliance (hours)2Border compliance (hours)4Cost to import0Documentary compliance (hours)2Border compliance (US\$)41Border compliance (US\$)41Border compliance (US\$)41Border compliance (US\$)585Cost (% of claim value)28.6Quality of judicial processes index (0–18)9.5Resolving insolvency (rank)68Score for resolving insolvency (o–100)54.12Time (years)2.8Quality of judicial proce	Border compliance (US\$)	
Border compliance (US\$)180Enforcing contracts (rank)184Score for enforcing contracts (0–100)29.39Time (days)885Cost (% of claim value)66.0Quality of judicial processes index (0–18)4.5Resolving insolvency (rank)123Score for resolving insolvency (0–100)37.64Time (years)5.3Cost (% of estate)38.0Recovery rate (cents on the dollar)3.2Strength of insolvency framework index (0–16)11.5GNI per capita (US\$)2,180Population3,549,750Trading across borders (rank)35Score for trading across borders (0–100)92.32Time to export0Documentary compliance (hours)48Border compliance (hours)44Border compliance (lours)4Cost to export76Documentary compliance (hours)2Border compliance (hours)4Cost to import0Documentary compliance (hours)4Cost to import58Documentary compliance (US\$)41Border compliance (US\$)41Border compliance (US\$)41Border compliance (US\$)585Cost (% of claim value)28.6Quality of judicial processes index (0–18)9.5Resolving insolvency (rank)68Score for renforcing contracts (0–100)54.12Time (years)2.8Quality of judicial processes index (0–18)9.5Resolving ins	Border compliance (hours)	
Score for enforcing contracts (0–100)29.39Time (days)885Cost (% of claim value)66.0Quality of judicial processes index (0–18)4.5Resolving insolvency (rank)123Score for resolving insolvency (0–100)37.64Time (years)5.3Cost (% of estate)38.0Recovery rate (cents on the dollar)3.2Strength of insolvency framework index (0–16)11.5GNI per capita (USS)2,180Population3,549,750Trading across borders (rank)35Score for trading across borders (0–100)92.32Time to export000Documentary compliance (hours)48Border compliance (hours)44Border compliance (hours)2Documentary compliance (hours)2Border compliance (hours)4Cost to export2Documentary compliance (hours)4Cost to import2Documentary compliance (hours)4Border compliance (lours)4Cost to import5Documentary compliance (lours)4Sorder compliance (US\$)41Border compliance (US\$)41Border compliance (US\$)41Border compliance (US\$)585Cost (% of claim value)28.6Quality of judicial processes index (0–18)9.5Resolving insolvency (rank)68Score for renforcing contracts (0–100)54.12Time (qears)2.8Cost (% of claim value) <t< td=""><td></td><td></td></t<>		
Quality of judicial processes index (0–18)4.5Resolving insolvency (rank)123Score for resolving insolvency (0–100)37.64Time (years)5.3Cost (% of estate)38.0Recovery rate (cents on the dollar)3.2Strength of insolvency framework index (0–16)11.5GNI per capita (USS)2,180Population3,549,750Trading across borders (rank)35Score for trading across borders (0–100)92.32Time to export0Documentary compliance (hours)48Border compliance (hours)44Border compliance (hours)2Border compliance (hours)2Border compliance (hours)2Border compliance (hours)2Border compliance (hours)4Cost to export2Documentary compliance (hours)4Border compliance (hours)4Border compliance (hours)2Border compliance (hours)4Documentary compliance (hours)4Documentary compliance (US\$)41Border compliance (US\$)41Border compliance (US\$)585Cost (% of claim value)28.6Quality of judicial processes index (0–18)9.5Resolving insolvency (rank)68Score for enforcing insolvency (0–100)54.12Time (years)2.8Cost (% of estate)5.0Recovery rate (cents on the dollar)30.9	Score for enforcing contracts (0–100)	29.39
Score for resolving insolvency (0–100)37.64Time (years)5.3Cost (% of estate)38.0Recovery rate (cents on the dollar)3.2Strength of insolvency framework index (0–16)11.5GNI per capita (USS)2,180Population3,549,750Trading across borders (rank)35Score for trading across borders (0–100)92.32Time to export0Documentary compliance (hours)48Border compliance (hours)34Border compliance (hours)44Border compliance (hours)2Documentary compliance (hours)2Border compliance (hours)2Border compliance (hours)4Border compliance (hours)2Border compliance (hours)2Border compliance (hours)4Documentary compliance (hours)4Documentary compliance (hours)4Documentary compliance (hours)5Border compliance (US\$)41Border compliance (US\$)41Border compliance (US\$)41Border compliance (US\$)585Cost (% of daim value)28.6Quality of judicial processes index (0–18)9.5Resolving insolvency (rank)68Score for rensolving insolvency (0–100)54.12Time (years)2.8Cost (% of estate)5.0Recovery rate (cents on the dollar)30.9		
Cost (% of estate)38.0Recovery rate (cents on the dollar)3.2Strength of insolvency framework index (0–16)11.5GNI per capita (USS)2,180Population3,549,750Trading across borders (rank)35Score for trading across borders (0–100)92.32Time to export0Documentary compliance (hours)48Border compliance (hours)44Border compliance (hours)44Documentary compliance (hours)2Documentary compliance (hours)2Documentary compliance (hours)2Documentary compliance (hours)2Documentary compliance (hours)4Documentary compliance (hours)2Border compliance (hours)2Border compliance (hours)4Cost to import0Documentary compliance (hours)4Documentary compliance (hours)4Cost (% of claim value)28.6Quality of judicial processes index (0–18)9.5Resolving insolvency (rank)68Score for reneolving insolvency (0–100)54.12Time (years)2.8Cost (% of claim value)2.8Cost (% of estate)5.0Recovery rate (cents on the dollar)30.9	Score for resolving insolvency (0–100)	37.64
Strength of insolvency framework index (0–16) 11.5 GNI per capita (USS) 2,180 Population 3,549,750 Trading across borders (rank) 35 Score for trading across borders (0–100) 92.32 Time to export 9 Documentary compliance (hours) 48 Border compliance (hours) 3 Cost to export 76 Documentary compliance (US\$) 44 Border compliance (US\$) 76 Time to import 70 Documentary compliance (Hours) 2 Border compliance (Hours) 2 Border compliance (Hours) 4 Cost to import 70 Documentary compliance (Hours) 4 Cost to import 70 Documentary compliance (US\$) 41 Border compliance (US\$) 55 Cost (% of claim value) 28.5 Quality	Cost (% of estate)	
Population 3,549,750 Trading across borders (rank) 35 Score for trading across borders (0–100) 92.32 Time to export 0 Documentary compliance (hours) 48 Border compliance (hours) 3 Cost to export 0 Documentary compliance (US\$) 44 Border compliance (US\$) 76 Time to import 0 Documentary compliance (hours) 2 Border compliance (hours) 4 Cost to import 0 Documentary compliance (hours) 4 Documentary compliance (hours) 4 Documentary compliance (hours) 4 Cost to import 0 Documentary compliance (US\$) 41 Border compliance (US\$) 41 Border compliance (US\$) 41 Border compliance (US\$) 43 Border compliance (US\$) 43 Border compliance (US\$) 43 Border compliance (US\$) 41 Border compliance (US\$) 41 Border compliance (US\$) 43 Border compliance (US\$) 43 Border compliance (US\$) 43 Border compliance (US\$) 44 Border compliance (US\$) 45		
Trading across borders (rank) 35 Score for trading across borders (0–100) 92.32 Time to export 92 Documentary compliance (hours) 48 Border compliance (hours) 3 Cost to export 92 Documentary compliance (hours) 48 Border compliance (US\$) 44 Border compliance (US\$) 76 Time to import 2 Border compliance (hours) 2 Border compliance (hours) 4 Cost to import 0 Documentary compliance (hours) 4 Cost to import 0 Documentary compliance (US\$) 41 Border compliance (US\$) 83 Enforcing contracts (nank) 69 Score for enforcing contracts (0–100) 60.87 Time (days) 585 Cost (% of claim value) 28.6 Quality of judicial processes index (0–18) 9.5 Resolving insolvency (rank) 68 Score for resolving insolvency (o–100) 54.12 Time (years) 2.8 Cost (% of estate) 1.50		
Score for trading across borders (0–100) 92.32 Time to export D Documentary compliance (hours) 48 Border compliance (hours) 3 Cost to export D Documentary compliance (US\$) 44 Border compliance (US\$) 44 Border compliance (US\$) 44 Border compliance (US\$) 76 Time to import D Documentary compliance (hours) 2 Border compliance (hours) 4 Cost to import D Documentary compliance (US\$) 41 Border compliance (US\$) 41 Border compliance (US\$) 41 Border compliance (US\$) 43 Border compliance (US\$) 43 Border compliance (US\$) 41 Border compliance (US\$) 43 Score for enforcing contracts (rank) 69 Score for enforcing contracts (rank) 69 Quality of judicial processes index (0–18) 9.5 Resolving insolvency (rank) 68 Score for resolving insolvency (0–100) 54.12 Time (years) 2.8 <		
Border compliance (hours) 3 Cost to export Documentary compliance (US\$) 44 Border compliance (US\$) 76 Time to import Documentary compliance (hours) 2 Border compliance (hours) 4 Cost to import Documentary compliance (hours) 4 Documentary compliance (hours) 4 Documentary compliance (US\$) 41 Border compliance (US\$) 83 Enforcing contracts (rank) 69 Score for enforcing contracts (0–100) 60.87 Time (days) 585 Cost (% of claim value) 28.6 Quality of judicial processes index (0–18) 9.5 Resolving insolvency (rank) 68 Score for resolving insolvency (0–100) 54.12 Time (years) 2.8 Cost (% of estate) 15.0 Recovery rate (cents on the dollar) 30.9	Score for trading across borders (0–100) Time to export	92.32
Border compliance (US\$) 76 Time to import 2 Documentary compliance (hours) 2 Border compliance (hours) 4 Cost to import 2 Documentary compliance (US\$) 41 Border compliance (US\$) 41 Border compliance (US\$) 83 Enforcing contracts (rank) 69 Score for enforcing contracts (0–100) 60.87 Time (days) 585 Cost (% of claim value) 28.6 Quality of judicial processes index (0–18) 9.5 Resolving insolvency (rank) 68 Score for resolving insolvency (0–100) 54.12 Time (years) 2.8 Cost (% of estate) 15.0 Recovery rate (cents on the dollar) 30.9	Border compliance (hours)	
Border compliance (hours) 4 Cost to import 1 Documentary compliance (US\$) 41 Border compliance (US\$) 41 Border compliance (US\$) 83 Enforcing contracts (rank) 69 Score for enforcing contracts (0–100) 60.87 Time (days) 585 Cost (% of claim value) 28.6 Quality of judicial processes index (0–18) 9.5 Resolving insolvency (rank) 68 Score for resolving insolvency (0–100) 54.12 Time (years) 2.8 Cost (% of estate) 15.0 Recovery rate (cents on the dollar) 30.9	Border compliance (US\$)	
Border compliance (US\$) 83 Enforcing contracts (rank) 69 Score for enforcing contracts (0–100) 60.87 Time (days) 585 Cost (% of claim value) 28.6 Quality of judicial processes index (0–18) 9.5 Resolving insolvency (rank) 68 Score for resolving insolvency (0–100) 54.12 Time (years) 2.8 Cost (% of estate) 15.0 Recovery rate (cents on the dollar) 30.9	Border compliance (hours)	
Score for enforcing contracts (0–100) 60.87 Time (days) 585 Cost (% of claim value) 28.6 Quality of judicial processes index (0–18) 9.5 Resolving insolvency (rank) 68 Score for resolving insolvency (0–100) 54.12 Time (years) 2.8 Cost (% of estate) 15.0 Recovery rate (cents on the dollar) 30.9		
Cost (% of claim value) 28.6 Quality of judicial processes index (0–18) 9.5 Resolving insolvency (rank) 68 Score for resolving insolvency (0–100) 54.12 Time (years) 2.8 Cost (% of estate) 15.0 Recovery rate (cents on the dollar) 30.9	Score for enforcing contracts (0–100)	60.87
Score for resolving insolvency (0–100) 54.12 Time (years) 2.8 Cost (% of estate) 15.0 Recovery rate (cents on the dollar) 30.9	Time (days) Cost (% of claim value)	28.6
Time (years) 2.8 Cost (% of estate) 15.0 Recovery rate (cents on the dollar) 30.9		
Recovery rate (cents on the dollar) 30.9	Time (years)	2.8
Strength of Insolvency framework index (0=16)		

MONGOLIA Ease of doing business rank (1–190)	74	East As Ease of (
Starting a business (rank)	87	Getting
Score for starting a business (0–100) Procedures (number)	86.90 8	Score for Strength
Time (days)	11	Depth of
Cost (% of income per capita) Minimum capital (% of income per capita)	1.3 0.0	Credit bu Credit reg
Dealing with construction permits (rank)	23	Protecti
Score for dealing with construction permits (0–100) Procedures (number)	78.19 17	Score for
Time (days)	137	Extent of Extent of
Cost (% of warehouse value)	0.1 14.0	Ease of sl Extent of
Building quality control index (0–15)		Extent of
Getting electricity (rank) Score for getting electricity (0–100)	148 54.88	Extent of
Procedures (number)	8	Paying t
Time (days) Cost (% of income per capita)	79 659.6	Score for Payments
Reliability of supply and transparency of tariffs index (0–8)	3	Time (hou Total tax
Registering property (rank)	49	Postfiling
Score for registering property (0–100) Procedures (number)	74.14	
Time (days)	10.5	
Cost (% of property value) Quality of land administration index (0–30)	2.1 14.5	
MONTENEGRO	50	Europe
Ease of doing business rank (1–190) Starting a business (rank)	50 90	Ease of Getting
Score for starting a business (0-100)	86.65	Score for
Procedures (number) Time (days)	8 12	Strength Depth of
Cost (% of income per capita)	1.3	Credit bu
Minimum capital (% of income per capita)	0.0	Credit reg
Dealing with construction permits (rank) Score for dealing with construction permits (0–100)	75 70.88	Protecti Score for
Procedures (number)	8	Extent of
Time (days) Cost (% of warehouse value)	152 9.6	Extent of Ease of sl
Building quality control index (0–15)	12.0	Extent of Extent of
Getting electricity (rank)	134	Extent of Extent of
Score for getting electricity (0–100) Procedures (number)	59.19 7	Paying t
Time (days)	142	Score for
Cost (% of income per capita) Reliability of supply and transparency of tariffs index (0–8)	418.7 5	Payments Time (hou
Registering property (rank)	76	Total tax Postfiling
Score for registering property (0–100)	65.78	
Procedures (number) Time (days)	6 69	
Cost (% of property value)	3.2	
Quality of land administration index (0–30)	17.5	Middle
MOROCCO Ease of doing business rank (1–190)	60	Ease of (
Starting a business (rank) Score for starting a business (0–100)	34 92.99	Getting Score for
Procedures (number)	4	Strength
	0	Depth of
Time (days)	9	Crodialise
Time (days) Cost (% of income per capita)	3.7 0.0	Credit bu Credit reg
Time (days) Cost (% of income per capita) Minimum capital (% of income per capita) Dealing with construction permits (rank)	3.7 0.0 18	Credit reg
Time (days) Cost (% of income per capita) Minimum capital (% of income per capita) Dealing with construction permits (rank) Score for dealing with construction permits (0–100)	3.7 0.0 18 79.94	Credit reg Protecti Score for
Time (days) Cost (% of income per capita) Minimum capital (% of income per capita) Dealing with construction permits (rank) Score for dealing with construction permits (0–100) Procedures (number)	3.7 0.0 18	Credit reg
Time (days) Cost (% of income per capita) Minimum capital (% of income per capita) Dealing with construction permits (rank) Score for dealing with construction permits (0–100) Procedures (number) Time (days) Cost (% of warehouse value)	3.7 0.0 18 79.94 13 88 3.4	Credit rec Protecti Score for Extent of Extent of Ease of sl
Time (days) Cost (% of income per capita) Minimum capital (% of income per capita) Dealing with construction permits (rank) Score for dealing with construction permits (0–100) Procedures (number) Time (days) Cost (% of warehouse value) Building quality control index (0–15)	3.7 0.0 18 79.94 13 88 3.4 13.0	Credit reg Protecti Score for Extent of Ease of sl Extent of Extent of Extent of
Time (days) Cost (% of income per capita) Minimum capital (% of income per capita) Dealing with construction permits (rank) Score for dealing with construction permits (0–100) Procedures (number) Time (days) Cost (% of warehouse value) Building quality control index (0–15) Getting electricity (rank)	3.7 0.0 18 79.94 13 88 3.4	Protecti Score for Extent of Ease of sl Extent of
Time (days) Cost (% of income per capita) Minimum capital (% of income per capita) Dealing with construction permits (rank) Score for dealing with construction permits (0–100) Procedures (number) Time (days) Cost (% of warehouse value) Building quality control index (0–15) Getting electricity (rank) Score for getting electricity (0–100) Procedures (number)	3.7 0.0 18 79.94 13 88 3.4 13.0 59 81.34 5	Credit reg Protecti Score for Extent of Extent of Extent of Extent of Extent of Extent of Extent of
Time (days) Cost (% of income per capita) Minimum capital (% of income per capita) Dealing with construction permits (rank) Score for dealing with construction permits (0–100) Procedures (number) Time (days) Cost (% of warehouse value) Building quality control index (0–15) Getting electricity (rank) Score for getting electricity (0–100) Procedures (number) Time (days)	3.7 0.0 18 79.94 13 88 3.4 13.0 59 81.34	Credit reg Protecti Score for Extent of Extent of Extent of Extent of Extent of
Time (days) Cost (% of income per capita) Minimum capital (% of income per capita) Dealing with construction permits (rank) Score for dealing with construction permits (0–100) Procedures (number) Time (days) Cost (% of warehouse value) Building quality control index (0–15) Getting electricity (rank) Score for getting electricity (0–100) Procedures (number) Time (days) Cost (% of income per capita)	3.7 0.0 18 79.94 13 88 3.4 13.0 59 81.34 5 44	Credit reg Protecti Score for Extent of Extent of Extent of Extent of Extent of Extent of Extent of Paying t Score for Payments Time (hou
Time (days) Cost (% of income per capita) Minimum capital (% of income per capita) Dealing with construction permits (rank) Score for dealing with construction permits (0–100) Procedures (number) Time (days) Cost (% of warehouse value) Building quality control index (0–15) Getting electricity (rank) Score for getting electricity (0–100) Procedures (number) Time (days) Cost (% of income per capita) Reliability of supply and transparency of tariffs index (0–8) Registering property (rank)	3.7 0.0 18 79.94 13 88 3.4 13.0 59 81.34 5 44 1,417.4 7 68	Credit rec Protecti Score for Extent of Extent
Time (days) Cost (% of income per capita) Minimum capital (% of income per capita) Dealing with construction permits (rank) Score for dealing with construction permits (0–100) Procedures (number) Time (days) Cost (% of warehouse value) Building quality control index (0–15) Getting electricity (rank) Score for getting electricity (0–100) Procedures (number) Time (days) Reliability of supply and transparency of tariffs index (0–8) Registering property (rank) Score for registering property (0–100)	3.7 0.0 18 79.94 13 88 3.4 13.0 59 81.34 5 81.34 5 44 1,417.4 7	Credit rec Protecti Score for Extent of Extent of Extent of Extent of Extent of Paying t Score for Payments Time (hou Total tax
Time (days) Cost (% of income per capita) Minimum capital (% of income per capita) Dealing with construction permits (rank) Score for dealing with construction permits (0–100) Procedures (number) Time (days) Cost (% of warehouse value) Building quality control index (0–15) Getting electricity (rank) Score for getting electricity (0–100)	3.7 0.0 18 79.94 13 88 3.4 13.0 59 81.34 5 81.34 5 44 1,417.4 7 68 67.86	Credit rec Protecti Score for Extent of Extent of Extent of Extent of Extent of Paying t Score for Payments Time (hou Total tax

	 Reform making it 	easie	er to do business
East Asia & Pacific Ease of doing business score (0–100)	67.74		GNI per capita Population
Getting credit (rank) Score for getting credit (0–100) Strength of legal rights index (0–12) Depth of credit information index (0–8) Credit bureau coverage (% of adults) Credit registry coverage (% of adults)	22 80.00 9 7 0.0 50.3		Trading across Score for trading Time to export Documentary com Border complianc Cost to export Documentary com
Protecting minority investors (ank) Score for protecting minority investors (0–100) Extent of disclosure index (0–10) Extent of director liability index (0–10) Extent of shareholder rights index (0–10) Extent of shareholder rights index (0–10) Extent of ownership and control index (0–10) Extent of corporate transparency index (0–10)	33 68.33 6 8 8 8 3 7 7 9	~	Border complianc Time to import Documentary com Border complianc Cost to import Documentary com Border complianc Enforcing contr
Paying taxes (rank) Score for paying taxes (0-100) Payments (number per year) Time (hours per year) Total tax and contribution rate (% of profit) Postfiling index (0-100)	61 77.32 19 134 24.7 49.08		Score for enforcin Time (days) Cost (% of claim Quality of judicial Resolving insol Score for resolving
			Time (years) Cost (% of estate Recovery rate (cer Strength of insolv
Europe & Central Asia Ease of doing business score (0–100)	72.73		GNI per capita Population
Getting credit (rank) Score for getting credit (0–100) Strength of legal rights index (0–12) Depth of credit information index (0–8) Credit bureau coverage (% of adults) Protecting minority investors (rank) Score for protecting minority investors (0–100) Extent of disclosure index (0–10) Extent of disclosure index (0–10) Extent of shareholder suits index (0–10) Extent of shareholder suits index (0–10) Extent of convorship and control index (0–10) Extent of convorship and control index (0–10) Extent of corporate transparency index (0–10) Paying taxes (rank) Score for paying taxes (0–100) Payments (number per year) Time (hours per year) Total tax and contribution rate (% of profit) Postfiling index (0–100) Middle East & North Africa	12 85.00 12 5 0.0 56.6 57 61.67 5 8 6 6 6 6 3 3 9 9 68 76.67 18 300 22.2 70.49		Trading across I Score for trading of Time to export Documentary com Border complianc Cost to export Documentary com Border complianc Time to import Documentary com Border complianc Cost to import Documentary com Border complianc Enforcing contr Score for enforcin Time (days) Cost (% of claim Quality of judicial Resolving insolu Score for resolving Score for resolving Score (% of estate Recovery rate (cer Strength of insolv GNI oper capité
Ease of doing business score (0–100)	71.02		GNI per capita Population
Getting credit (rank) Score for getting credit (0–100) Strength of legal rights index (0–12) Depth of credit information index (0–8) Credit bureau coverage (% of adults) Credit registry coverage (% of adults) Protecting minority investors (rank) Score for protecting minority investors (0–100) Extent of disclosure index (0–10) Extent of director liability index (0–10) Ease of shareholder suits index (0–10)	112 45.00 2 7 29.0 0.0 64 60.00 9 2 2 7	~	Trading across I Score for trading a Time to export Documentary com Border complianc Cost to export Documentary com Border complianc Time to import Documentary com Border complianc Cost to import
Ease of shareholder rights index (0–10) Extent of shareholder rights index (0–10) Extent of ownership and control index (0–10) Extent of corporate transparency index (0–10) Paying taxes (rank) Score for paying taxes (0–100) Payments (number per year) Time (hours per year) Total tax and contribution rate (% of profit) Postfiling index (0–100)	, 5 7 85.72 6 6 155 49.8 98.62	v	Cost to import Documentary corn Border complianc Enforcing contr Score for enforcin Time (days) Cost (% of claim Quality of judicial Resolving insol Score for resolving Time (years) Cost (% of estate Recovery rate (cer

	ier to do business X Change making it more diffic GNI per capita (US\$)	3,290
	Population	3,075,647
	Trading across borders (rank)	117
	Score for trading across borders (0–100) Time to export	66.89
	Documentary compliance (hours) Border compliance (hours)	168 62
	Cost to export Documentary compliance (US\$) Border compliance (US\$)	64 191
	Time to import Documentary compliance (hours)	115
	Border compliance (hours) Cost to import	48
	Documentary compliance (US\$) Border compliance (US\$)	83 210
•	Score for enforcing contracts (rank)	66 61,36
	Time (days)	374
	Cost (% of claim value) Quality of judicial processes index (0–18)	22.9 5.5
	Resolving insolvency (rank) Score for resolving insolvency (0–100)	152 29,39
	Time (years)	4.0
	Cost (% of estate) Recovery rate (cents on the dollar)	15.0 16.9
	Strength of insolvency framework index (0–16)	6.5
_	GNI per capita (US\$) Population	7,350 622,471
	Trading across borders (rank)	47
	Score for trading across borders (0–100) Time to export	88.75
	Documentary compliance (hours) Border compliance (hours)	5 8
	Cost to export Documentary compliance (US\$)	67
	Border compliance (US\$) Time to import	158
	Documentary compliance (hours)	10
	Border compliance (hours) Cost to import	23
	Documentary compliance (US\$) Border compliance (US\$)	100 306
	Enforcing contracts (rank)	44
	Score for enforcing contracts (0–100) Time (days)	66.75 545
	Cost (% of claim value) Quality of judicial processes index (0–18)	25.7 11.5
	Resolving insolvency (rank)	43
	Score for resolving insolvency (0–100) Time (years)	65.99 1.4
	Cost (% of estate) Recovery rate (cents on the dollar)	8.0 50.0
	Strength of insolvency framework index (0–16)	12.5
	GNI per capita (US\$)	2,863 35,739,580
	Population	
ľ	Trading across borders (rank) Score for trading across borders (0–100) Time to export	62 83.58
	Documentary compliance (hours) Border compliance (hours)	26 11
	Cost to export Documentary compliance (US\$)	107
	Border compliance (US\$) Time to import	156
	Documentary compliance (hours) Border compliance (hours)	26 65
	Cost to import Documentary compliance (US\$) Border compliance (US\$)	116 228
	Enforcing contracts (rank)	68
	Score for enforcing contracts (0–100) Time (days)	60.93 510
	Cost (% of claim value)	26.5 8.0
	Quality of judicial processes index (0–18)	0.0
v	Resolving insolvency (rank)	71
v	Resolving insolvency (rank) Score for resolving insolvency (0–100) Time (years)	71 52.84 3.5
v	Resolving insolvency (rank) Score for resolving insolvency (0–100)	71 52.84

✔ Reform making it easier to do business
★ Change making it more difficult to do business

	MOZAMBIQUE Ease of doing business rank (1–190)	135	Sul Eas
x		174	Get
î	Score for starting a business (0-100)	67.56	Scor
	Procedures (number) Time (days)	10 17	Stre Dep
	Cost (% of income per capita)	120.5	Crea
	Minimum capital (% of income per capita)	0.0	Crea
	Dealing with construction permits (rank) Score for dealing with construction permits (0–100)	64 72.57	Pro Scor
	Procedures (number)	11	Exte
	Time (days) Cost (% of warehouse value)	118 6.5	Exte Ease
	Building quality control index (0–15)	11.0	Exte
~	Getting electricity (rank)	100	Exte Exte
-	Score for getting electricity (0–100) Procedures (number)	71.02	🖌 Pay
	Time (days)	40	Scor
	Cost (% of income per capita) Reliability of supply and transparency of tariffs index (0–8)	3,214.4 4	Payr Time
			Tota
	Registering property (rank) Score for registering property (0–100)	133 52.94	Post
	Procedures (number)	8	
	Time (days) Cost (% of property value)	43 5.2	
	Quality of land administration index (0–30)	7.5	
	MYANMAR Ease of doing business rank (1–190)	171	Eas Eas
2	Starting a business (rank)	152	Get
	Score for starting a business (0–100)	77.33	Scor
	Procedures (number) Time (days)	12 14	Stre Dep
	Cost (% of income per capita)	24.8	Crea
	Minimum capital (% of income per capita)	0.0	Crea
	Dealing with construction permits (rank) Score for dealing with construction permits (0–100)	81 70.35	Pro
	Procedures (number)	15	Exte
	Time (days) Cost (% of warehouse value)	95 3.7	Exte Ease
	Building quality control index (0–15)	9.0	Ease
	Getting electricity (rank)	144	Exte Exte
	Score for getting electricity (0–100)	55.67	
	Procedures (number) Time (days)	6	Pay
		77	Scor
	Cost (% of income per capita)	1,147.0	Payr
	Cost (% of income per capita) Reliability of supply and transparency of tariffs index (0–8)	1,147.0 1	
	Reliability of supply and transparency of tariffs index (0–8) Registering property (rank)	1,147.0 1 136	Payr Time
	Reliability of supply and transparency of tariffs index (0-8)	1,147.0 1	Payr Time Tota
	Reliability of supply and transparency of tariffs index (0–8) Registering property (rank) Score for registering property (0–100) Procedures (number) Time (days)	1,147.0 1 136 52.30 6 85	Payr Time Tota
	Reliability of supply and transparency of tariffs index (0–8) Registering property (rank) Score for registering property (0–100) Procedures (number)	1,147.0 1 136 52.30 6	Payr Time Tota
	Reliability of supply and transparency of tariffs index (0–8) Registering property (rank) Score for registering property (0–100) Procedures (number) Time (days) Cost (% of property value) Quality of land administration index (0–30) NAMIBIA	1,147.0 1 136 52.30 6 85 4.1 5.5	Payr Time Tota Post
	Reliability of supply and transparency of tariffs index (0–8) Registering property (rank) Score for registering property (0–100) Procedures (number) Time (days) Cost (% of property value) Quality of land administration index (0–30) NAMIBIA Ease of doing business rank (1–190)	1,147.0 1 136 52.30 6 85 4.1 5.5 107	Payn Timm Tota Post
	Reliability of supply and transparency of tariffs index (0–8) Registering property (rank) Score for registering property (0–100) Procedures (number) Time (days) Cost (% of property value) Quality of land administration index (0–30) NAMIBIA	1,147.0 1 136 52.30 6 85 4.1 5.5	Payr Time Tota Post
	Reliability of supply and transparency of tariffs index (0–8) Registering property (rank) Score for registering property (0–100) Procedures (number) Time (days) Cost (% of property value) Quality of land administration index (0–30) NAMIBIA Ease of doing business rank (1–190) Starting a business (rank) Score for starting a business (0–100) Procedures (number)	1,147.0 1 136 52.30 6 85 4.1 5.5 107 172 69.06 10	Payr Time Tota Post Sul Eas Get Scor Stre
	Reliability of supply and transparency of tariffs index (0–8) Registering property (rank) Score for registering property (0–100) Procedures (number) Time (days) Cost (% of property value) Quality of land administration index (0–30) NAMIBIA Ease of doing business rank (1–190) Starting a business (rank) Score for starting a business (0–100)	1,147.0 1 136 52.30 6 85 4.1 1.5 107 172 69.06	Payı Time Tota Post Eas Get Scor
	Reliability of supply and transparency of tariffs index (0–8) Registering property (rank) Score for registering property (0–100) Procedures (number) Time (days) Cost (% of property value) Quality of land administration index (0–30) NAMIBIA Ease of doing business rank (1–190) Starting a business (rank) Score for starting a business (0–100) Procedures (number) Time (days)	1,147.0 1 136 52.30 6 85 4.1 5.5 107 172 69.06 10 66	Payr Time Tota Post Eas Get Scor Stre Dep
	Reliability of supply and transparency of tariffs index (0–8) Registering property (rank) Score for registering property (0–100) Procedures (number) Time (days) Cost (% of property value) Quality of land administration index (0–30) NAMIBIA Ease of doing business rank (1–190) Starting a business (rank) Score for starting a business (0–100) Procedures (number) Time (days) Cost (% of income per capita) Minimum capital (% of income per capita) Dealing with construction permits (rank)	1,147.0 1 136 52.30 6 85 4.1 5.5 107 172 69.06 100 66 10.0 0.0 83	Payr Timm Tota Post Eas Get Scor Stre Dep Cret Cret Pro
	Reliability of supply and transparency of tariffs index (0–8) Registering property (rank) Score for registering property (0–100) Procedures (number) Time (days) Cost (% of property value) Quality of land administration index (0–30) NAMIBIA Ease of doing business rank (1–190) Starting a business (rank) Score for starting a business (0–100) Procedures (number) Time (days) Cost (% of income per capita) Minimum capital (% of income per capita)	1,147.0 1 136 52.30 6 85 4.1 5.5 107 172 69.06 10 66 10.0 0.0	Payr Time Tota Post Eas Get Scor Stre Dep Cree Cree
	Reliability of supply and transparency of tariffs index (0–8) Registering property (rank) Score for registering property (0–100) Procedures (number) Time (days) Cost (% of property value) Quality of land administration index (0–30) NAMIBIA Ease of doing business rank (1–190) Starting a business (rank) Score for starting a business (0–100) Procedures (number) Time (days) Cost (% of income per capita) Minimum capital (% of income per rapita) Dealing with construction permits (0–100) Procedures (number) Time (days) Cost of a caling with construction permits (0–100) Procedures (number) Time (days)	1,147.0 1 136 52.30 6 85 4.1 5.5 107 172 69.06 10 66 10.0 0.0 83 69.79 12 160	Payr Timm Tota Post Eas Get Scor Stre Dep Cree Cree Cree Pro Scor Scor Scor Stre Dep Cree Cree
	Reliability of supply and transparency of tariffs index (0–8) Registering property (rank) Score for registering property (0–100) Procedures (number) Time (days) Quality of land administration index (0–30) NAMIBIA Ease of doing business rank (1–190) Starting a business (rank) Score for starting a business (0–100) Procedures (number) Time (days) Cost (% of income per capita) Minimum capital (% of income per capita) Dealing with construction permits (rank) Score for dealing with construction permits (rank) Procedures (number)	1,147.0 1 136 52.30 6 85 4.1 5.5 107 172 69.06 100 66 100 0.0 0.0 83 69.79 12	Payr Timm Tota Post Eas Get Scor Stre Dep Crete Crete Pro Scor Exte
	Reliability of supply and transparency of tariffs index (0–8) Registering property (rank) Score for registering property (0–100) Procedures (number) Time (days) Cost (% of property value) Quality of land administration index (0–30) NAMIBIA Ease of doing business rank (1–190) Starting a business (rank) Score for starting a business (no) Procedures (number) Time (days) Cost (% of income per capita) Minimum capital (% of income per capita) Dealing with construction permits (rank) Score for dealing with construction permits (value) Procedures (number) Time (days) Cost (% of warehouse value) Building quality control index (0–15)	1,147.0 1 136 52.30 6 85 4.1 5.5 107 172 69.06 10 66 60 10.0 0.0 83 69.79 112 160 2.2 8.5	Payr Timm Tota Post Eas Get Scor Stre Dep Crec Crec Crec Crec Scor Scor Exte Ease Exte Exte Exte
	Reliability of supply and transparency of tariffs index (0–8) Registering property (rank) Score for registering property (0–100) Procedures (number) Time (days) Cost (% of property value) Quality of land administration index (0–30) NAMIBIA Ease of doing business rank (1–190) Starting a business (rank) Score for starting a business (0–100) Procedures (number) Time (days) Cost (% of income per capita) Minimum capital (% of income per capita) Dealing with construction permits (0–100) Procedures (number) Time (days) Cost (% of warehouse value) Building quality control index (0–15) Getting electricity (nank) Score for getting electricity (0–100)	1,147.0 1 136 52.30 6 85 4.1 5.5 107 107 107 107 107 107 107 100 10 0 0 0 0 0 0 0 	Payr Timm Totat Post Ease Scolo Stre Dep Cree Cree Cree Cree Ease Exte Ease Exte Ease Exte Ease Exte
	Reliability of supply and transparency of tariffs index (0–8) Registering property (rank) Score for registering property (0–100) Procedures (number) Time (days) Cost (% of property value) Quality of land administration index (0–30) NAMIBIA Ease of doing business rank (1–190) Starting a business (rank) Score for starting a business (0–100) Procedures (number) Time (days) Cost (% of income per capita) Minimum capital (% of income per capita) Dealing with construction permits (rank) Score for dealing with construction permits (0–100) Procedures (number) Time (days) Cost (% of warehouse value) Building quality control index (0–15) Getting electricity (0–100) Procedures (number)	1,147.0 1 136 52.30 6 85 4.1 5.5 107 172 69.06 10 66 10.0 0.0 83 69.79 122 160 2.2 8.5 71 78.25 71 78.25	Payr Timm Tota Post Eas Get Scor Stre Dep Cree Cree Cree Cree Exte Ease Ease Exte Ease Exte Ease Exte Ease Ease Ease Ease Pro
	Reliability of supply and transparency of tariffs index (0–8) Registering property (rank) Score for registering property (0–100) Procedures (number) Time (days) Cost (% of property value) Quality of land administration index (0–30) NAMIBIA Ease of doing business rank (1–190) Starting a business (rank) Score for starting a business (0–100) Procedures (number) Time (days) Cost (% of income per capita) Minimum capital (% of income per capita) Dealing with construction permits (0–100) Procedures (number) Time (days) Cost (% of warehouse value) Building quality control index (0–15) Getting electricity (n–100) Procedures (number) Time (days) Cost (% of income per capita)	1,147.0 1 136 52.30 6 85 4.1 5.5 107 172 69.06 100 66 10.0 0.0 83 69.79 12 160 2.2 8.5 711 78.25 6 37 304.4	Payr Timm Totat Post Eas Get Scoo Stre Dep Creec Cree Pro Scoo Exte Ease Exte Ease Exte Ease Exte Ease Pro Scoo Payr
	Reliability of supply and transparency of tariffs index (0–8) Registering property (rank) Score for registering property (0–100) Procedures (number) Time (days) Cost (% of property value) Quality of land administration index (0–30) NAMIBIA Ease of doing business rank (1–190) Starting a business (nank) Score for starting a business (0–100) Procedures (number) Time (days) Cost (% of income per capita) Minimum capital (% of income per capita) Dealing with construction permits (rank) Score for dealing with construction permits (0–100) Procedures (number) Time (days) Cost (% of warehouse value) Building quality control index (0–15) Getting electricity (nank) Score for getting electricity (0–100) Procedures (number) Time (days)	1,147.0 1 136 52.30 6 85 4.1 5.5 107 172 69.06 100 66 10.0 0.0 83 69.79 12 160 2.2 8.5 71 78.25 6 37	Payr Timm Tota Post Eas Get Scor Stre Dep Cree Cree Cree Exte Exte Exte Exte Exte Exte Exte Ex
	Reliability of supply and transparency of tariffs index (0–8) Registering property (rank) Score for registering property (0–100) Procedures (number) Time (days) Cost (% of property value) Quality of land administration index (0–30) NAMIBIA Ease of doing business rank (1–190) Starting a business (rank) Score for starting a business (0–100) Procedures (number) Time (days) Cost (% of income per capita) Minimum capital (% of income per capita) Dealing with construction permits (0–100) Procedures (number) Time (days) Cost (% of warehouse value) Building quality control index (0–15) Getting electricity (nank) Score for getting electricity (0–100) Procedures (number) Time (days) Cost (% of income per capita) Building quality control index (0–15) Getting electricity (nank) Score for getting electricity (0–100) Procedures (number) Time (days) Cost (% of income per capita) Rejiability of supply and transparency of tariffs index (0–8) Registering property (rank)	1,147.0 1 136 52.30 6 85 4.1 5.5 107 172 69.06 100 0 66 10.0 0 0 83 69.79 12 160 0 2.2 8.5 71 78.25 6 37 304.4 6 174	Payr Timm Totat Post Eas Get Scoo Stre Dep Creec Cree Pro Scoo Exte Ease Exte Ease Exte Ease Exte Ease Pro Scoo Payr
	Reliability of supply and transparency of tariffs index (0–8) Registering property (rank) Score for registering property (0–100) Procedures (number) Time (days) Cost (% of property value) Quality of land administration index (0–30) NAMIBIA Ease of doing business rank (1–190) Starting a business (rank) Score for starting a business (rank) Cost (% of income per capita) Minimum capital (% of income per capita) Dealing with construction permits (rank) Score for dealing with construction permits (0–100) Procedures (number) Time (days) Cost (% of warehouse value) Building quality control index (0–15) Getting electricity (rank) Score for getting electricity (0–100) Procedures (number) Time (days) Cost (% of income per capita) Reliability of supply and transparency of tariffs index (0–8) Registering property (rank) Score for registering property (0–100)	1,147.0 1,147.0 1 136 52.30 6 85 4.1 5.5 107 172 69.06 100 66 10.0 0.0 83 69.79 12 160 2.2 8.5 71 78.25 37 304.4 6	Payr Timm Tota Post Eas Get Scor Scor Crece Pro Scor Exte Exte Exte Exte Exte Exte Exte Exte
	Reliability of supply and transparency of tariffs index (0–8) Registering property (rank) Score for registering property (0–100) Procedures (number) Time (days) Cost (% of property value) Quality of land administration index (0–30) NAMIBIA Ease of doing business rank (1–190) Starting a business (rank) Score for starting a business (0–100) Procedures (number) Time (days) Cost (% of income per capita) Minimum capital (% of income per capita) Dealing with construction permits (0–100) Procedures (number) Time (days) Cost (% of warehouse value) Building quality control index (0–15) Getting electricity (rank) Score for getting electricity (0–100) Procedures (number) Time (days) Cost (% of income per capita) Reliability of supply and transparency of tariffs index (0–8) Registering property (rank) Score for registering property (0–100) Procedures (number) Time (days) Cost (% of income per capita)	1,147.0 1,147.0 1 136 52.30 6 85 4.1 5.5 107 172 69.06 100 00 100 66 10.0 0.0 83 69.79 12 160.0 0 0.0 83 69.79 12 160.0 83 69.79 12 160.0 83 69.79 12 160.0 83 69.79 12 160.0 66 10.0 0.0 83 69.79 12 160.0 66 10.0 0.0 83 69.79 12 160.0 66 10.0 0.0 83 69.79 12 160.0 66 10.0 0.0 83 69.79 12 160.0 66 10.0 0.0 83 69.79 12 160.0 66 10.0 0.0 172 107 107 107 107 107 107 107 107	Payr Timm Tota Post Eas Get Scor Scor Crece Pro Scor Exte Exte Exte Exte Exte Exte Exte Exte
	Reliability of supply and transparency of tariffs index (0–8) Registering property (rank) Score for registering property (0–100) Procedures (number) Time (days) Cost (% of property value) Quality of land administration index (0–30) NAMIBIA Ease of doing business rank (1–190) Starting a business (nank) Score for starting a business (0–100) Procedures (number) Time (days) Cost (% of income per capita) Minimum capital (% of income per capita) Dealing with construction permits (rank) Score for dealing with construction permits (0–100) Procedures (number) Time (days) Cost (% of warehouse value) Building quality control index (0–15) Getting electricity (rank) Score for getting electricity (0–100) Procedures (number) Time (days) Cost (% of income per capita) Reliability of supply and transparency of tariffs index (0–8) Registering property (rank) Score for registering property (0–100) Procedures (number)	1,147.0 1,147.0 1 136 52.30 6 85 4.1 5.5 107 172 69.06 100 66 100 0.0 83 69.79 12 160 2.2 8.5 71 78.25 6 37 304.4 6 174 40.8 8 8 107 107 107 107 107 107 107 107	Payr Timm Tota Post Eas Get Scor Scor Crece Pro Scor Exte Exte Exte Exte Exte Exte Exte Exte

	🖌 Reform making it ea
Sub-Saharan Africa	55.53
Ease of doing business score (0–100)	
Getting credit (rank) Score for getting credit (0–100)	161 25.00
Strength of legal rights index (0-12)	1
Depth of credit information index (0–8) Credit bureau coverage (% of adults)	4 0.0
Credit registry coverage (% of adults)	7.3
Protecting minority investors (rank)	140
Score for protecting minority investors (0–10 Extent of disclosure index (0–10)	0) 41.67 5
Extent of director liability index (0–10)	4
Ease of shareholder suits index (0–10) Extent of shareholder rights index (0–10)	7 6
Extent of ownership and control index (0-10) 2
Extent of corporate transparency index (0–10) 1
Paying taxes (rank) Score for paying taxes (0–100)	125 64.04
Payments (number per year)	37
Time (hours per year) Total tax and contribution rate (% of profit)	200 36.1
Postfiling index (0–100)	50.19
East Asia & Pacific	
Ease of doing business score (0–100)	44.72
Getting credit (rank)	178
Score for getting credit (0–100) Strength of legal rights index (0–12)	10.00 2
Depth of credit information index (0-8)	0
Credit bureau coverage (% of adults) Credit registry coverage (% of adults)	0.0 0.0
Protecting minority investors (rank)	185
Score for protecting minority investors (0-10	0) 25.00
Extent of disclosure index (0–10) Extent of director liability index (0–10)	3 0
Ease of shareholder suits index (0-10)	3
Extent of shareholder rights index (0–10) Extent of ownership and control index (0–10) 5 1
Extent of corporate transparency index (0-10	
Paying taxes (rank)	126
Score for paying taxes (0–100) Payments (number per year)	63.94 31
Time (hours per year)	282
Total tax and contribution rate (% of profit) Postfiling index (0–100)	31.2 45.54
Sub-Saharan Africa	
Ease of doing business score (0–100)	60.53
Getting credit (rank) Score for getting credit (0–100)	73 60.00
Strength of legal rights index (0-12)	5
Depth of credit information index (0–8) Credit bureau coverage (% of adults)	7 60.8
Credit registry coverage (% of adults)	0.0
Protecting minority investors (rank)	99
Score for protecting minority investors (0–10	
Extent of disclosure index (0–10) Extent of director liability index (0–10)	5 5
Ease of shareholder suits index (0–10) Extent of shareholder rights index (0–10)	6 4
Extent of ownership and control index (0–10)	
Extent of corporate transparency index (0–10) 8
Paying taxes (rank)	81
Score for paying taxes (0–100) Payments (number per year)	74.52
Time (hours per year)	302
Total tax and contribution rate (% of profit) Postfiling index (0–100)	20.7 77.17
• · · ·	

easie	r to do business $oldsymbol{\varkappa}$ Change making it more difficult	t to do business
	GNI per capita (US\$) Population	420 29,668,834
~	Trading across borders (rank)	91
	Score for trading across borders (0–100) Time to export	73.84
	Documentary compliance (hours) Border compliance (hours) Cost to export	36 66
	Documentary compliance (US\$) Border compliance (US\$) Time to import	160 602
	Documentary compliance (hours) Border compliance (hours)	16 9
	Cost to import Documentary compliance (US\$) Border compliance (US\$)	60 399
	Enforcing contracts (rank)	167
	Score for enforcing contracts (0–100) Time (days)	39.78 950
	Cost (% of claim value) Quality of judicial processes index (0–18)	53.3 8.5
	Resolving insolvency (rank)	84
	Score for resolving insolvency (0–100) Time (years)	46.89 1.5
	Cost (% of estate) Recovery rate (cents on the dollar)	20.5 29.1
	Strength of insolvency framework index (0–16)	10.0
_	GNI per capita (US\$) Population	1,190 53,370,609
	Trading across borders (rank)	168
	Score for trading across borders (0–100) Time to export	47.67
	Documentary compliance (hours) Border compliance (hours)	144 142
	Cost to export Documentary compliance (US\$) Border compliance (US\$)	140 432
	Time to import Documentary compliance (hours)	432
	Border compliance (hours) Cost to import	230
	Documentary compliance (US\$) Border compliance (US\$)	210 457
	Enforcing contracts (rank) Score for enforcing contracts (0–100)	188 24.53
	Time (days) Cost (% of claim value) Quality of judicial processes index (0–18)	1,160 51.5 3.0
	Resolving insolvency (rank) Score for resolving insolvency (0–100)	164 20.39
	Time (years)	5.0
	Cost (% of estate) Recovery rate (cents on the dollar)	18.0 14.7
	Strength of insolvency framework index (0–16)	4.0
	GNI per capita (US\$) Population	4,600 2,533,794
	Trading across borders (rank)	136
	Score for trading across borders (0–100) Time to export	61.47
	Documentary compliance (hours) Border compliance (hours)	90 120
	Cost to export Documentary compliance (US\$) Border compliance (US\$)	348 745
	Time to import Documentary compliance (hours) Border compliance (hours)	3 6
	Cost to import Documentary compliance (US\$) Border compliance (US\$)	63 145
~	Enforcing contracts (rank) Score for enforcing contracts (0–100)	58 63.44
	Time (days)	460
	Cost (% of claim value) Quality of judicial processes index (0–18)	35.8 10.5
	Resolving insolvency (rank) Score for resolving insolvency (0–100)	125 36.97
	Time (years) Cost (% of estate)	2.5 14.5
	Recovery rate (cents on the dollar)	33.8
	Strength of insolvency framework index (0–16)	6.0

1	NEPAL		South As
	Ease of doing business rank (1–190)	110	Ease of do
	Starting a business (rank)	107	Getting cr
	Score for starting a business (0–100) Procedures (number)	84.38 7	Score for ge Strength of
	Time (days)	16.5	Depth of cre
	Cost (% of income per capita) Minimum capital (% of income per capita)	22.2 0.0	Credit burea Credit regis
	Dealing with construction permits (rank) Score for dealing with construction permits (0–100)	148 57.99	Protecting Score for pr
	Procedures (number)	12	Extent of di
	Time (days) Cost (% of warehouse value)	117 14.8	Extent of di Ease of shar
	Building quality control index (0–15)	9.0	Extent of sh
	Getting electricity (rank)	137	Extent of ov Extent of co
	Score for getting electricity (0–100)	58.28	
	Procedures (number) Time (days)	5 70	X Paying tax Score for pa
	Cost (% of income per capita)	885.5	Payments (r
	Reliability of supply and transparency of tariffs index (0–8)	0	Time (hours Total tax an
	Registering property (rank)	88	Postfiling in
	Score for registering property (0–100) Procedures (number)	64.86 4	
	Time (days)	6	
	Cost (% of property value) Quality of land administration index (0–30)	4.7 5.5	
	NETHERLANDS		OECD hig
	Ease of doing business rank (1–190)	36	Ease of do
	Starting a business (rank)	22	Getting cr
	Score for starting a business (0–100) Procedures (number)	94.31 4	Score for ge Strength of
	Time (days)	3.5	Depth of cre
	Cost (% of income per capita) Minimum capital (% of income per capita)	4.2 0.0	Credit burea Credit regis
			-
	Dealing with construction permits (rank) Score for dealing with construction permits (0–100)	84 69.36	Protecting Score for pr
	Procedures (number)	13	Extent of di
	Time (days) Cost (% of warehouse value)	161 3.7	Extent of di Ease of sha
	Building quality control index (0–15)	10.0	Extent of sh
	Getting electricity (rank)	56	Extent of ov Extent of co
	Score for getting electricity (0–100)	81.58	Devine fev
	Procedures (number) Time (days)	5 110	Paying tax Score for pa
	Cost (% of income per capita)	28.1 8	Payments (r Time (hours
	Reliability of supply and transparency of tariffs index (0–8)	0	Total tax an
	Registering property (rank) Score for registering property (0–100)	31 80.05	Postfiling in
	Procedures (number)	5	
	Time (days) Cost (% of property value)	2.5 6.1	
	Quality of land administration index (0–30)	28.5	
	NEW ZEALAND		
			OECD hig
	Ease of doing business rank (1–190)	1	Ease of do
	Ease of doing business rank (1–190) Starting a business (rank)	1	Ease of do Getting cr
	Ease of doing business rank (1–190) Starting a business (rank) Score for starting a business (0–100) Procedures (number)	1 99.98 1	Ease of do Getting cr Score for ge Strength of
	Ease of doing business rank (1–190) Starting a business (rank) Score for starting a business (0–100) Procedures (number) Time (days)	1 99.98	Ease of do Getting cr Score for ge Strength of Depth of cre
	Ease of doing business rank (1–190) Starting a business (rank) Score for starting a business (0–100) Procedures (number)	1 99.98 1 0.5	Ease of do Getting cr Score for ge Strength of
	Ease of doing business rank (1–190) Starting a business (rank) Score for starting a business (0–100) Procedures (number) Time (days) Cost (% of income per capita) Minimum capital (% of income per capita)	1 99.98 1 0.5 0.2	Ease of do Getting cr Score for ge Strength of Depth of cre Credit burez Credit regis
	Ease of doing business rank (1–190) Starting a business (rank) Score for starting a business (0–100) Procedures (number) Time (days) Cost (% of income per capita) Minimum capital (% of income per capita) Dealing with construction permits (rank) Score for dealing with construction permits (0–100)	1 99.98 1 0.5 0.2 0.0 6 86.40	Ease of do Getting cr Score for ge Strength of Depth of cre Credit burea Credit regis Protecting Score for pr
	Ease of doing business rank (1–190) Starting a business (rank) Score for starting a business (0–100) Procedures (number) Time (days) Cost (% of income per capita) Minimum capital (% of income per capita) Dealing with construction permits (rank)	1 99.98 1 0.5 0.2 0.0	Ease of do Getting cr Score for ge Strength of Depth of cre Credit bures Credit regis
	Ease of doing business rank (1–190) Starting a business (rank) Score for starting a business (0–100) Procedures (number) Time (days) Cost (% of income per capita) Dealing with construction permits (rank) Score for dealing with construction permits (0–100) Procedures (number) Time (days) Cost (% of warehouse value)	1 99.98 1 0.5 0.2 0.0 6 86.40 11 93 2.2	Ease of do Getting cr Score for ge Strength of cre Credit bure: Credit bure: Credit regis Protecting Score for pr Extent of di Extent of di Ease of shal
	Ease of doing business rank (1–190) Starting a business (rank) Score for starting a business (0–100) Procedures (number) Time (days) Cost (% of income per capita) Minimum capital (% of income per capita) Dealing with construction permits (rank) Score for dealing with construction permits (0–100) Procedures (number) Time (days)	1 99.98 1 0.5 0.2 0.0 6 86.40 11 93 2.2 15.0	Ease of do Getting cr Score for ge Strength of Depth of cr Credit bures Credit regis Protecting Score for pr Extent of di Extent of di
	Ease of doing business rank (1–190) Starting a business (rank) Score for starting a business (0–100) Procedures (number) Time (days) Cost (% of income per capita) Minimum capital (% of income per capita) Dealing with construction permits (nank) Score for dealing with construction permits (0–100) Procedures (number) Time (days) Cost (% of warehouse value) Building quality control index (0–15) Getting electricity (rank)	1 99.98 1 0.5 0.2 0.0 6 86.40 11 93 2.2 15.0 45	Ease of do Getting cr Score for ge Strength of Depth of crc Credit bure: Credit bure: Credit regis Protecting Score for pr Extent of di Ease of sha Extent of sh
	Ease of doing business rank (1–190) Starting a business (rank) Score for starting a business (0–100) Procedures (number) Time (days) Cost (% of income per capita) Minimum capital (% of income per capita) Dealing with construction permits (nank) Score for dealing with construction permits (0–100) Procedures (number) Time (days) Cost (% of warehouse value) Building quality control index (0–15) Getting electricity (0–100) Procedures (number) Frocedures (number)	1 99.98 1 0.5 0.2 0.0 6 86.40 11 1 93 2.2 15.0 45 83.98 5	Ease of do Getting cr Score for ge Strength of cr Credit bure: Credit bure: Credit regis Protecting Score for pr Extent of di Extent of di Extent of di Extent of sk Extent of ov Extent of co
	Ease of doing business rank (1–190) Starting a business (rank) Score for starting a business (0–100) Procedures (number) Time (days) Cost (% of income per capita) Minimum capital (% of income per capita) Dealing with construction permits (0–100) Procedures (number) Time (days) Cost (% of warehouse value) Building quality control index (0–15) Getting electricity (rank) Score for getting electricity (0–100) Procedures (number) Time (days)	1 99.98 1 0.5 0.2 0.0 6 86.40 11 93 2.2 15.0 45 83.98 5 58	Ease of do Getting cr Score for ge Strength of Depth of crc Credit bures Credit regis Protecting Score for pr Extent of di Ease of shat Extent of shat Extent of co Extent of co Paying tax Score for pa
	Ease of doing business rank (1–190) Starting a business (rank) Score for starting a business (0–100) Procedures (number) Time (days) Cost (% of income per capita) Minimum capital (% of income per capita) Dealing with construction permits (nank) Score for dealing with construction permits (0–100) Procedures (number) Time (days) Cost (% of warehouse value) Building quality control index (0–15) Getting electricity (0–100) Procedures (number) Frocedures (number)	1 99.98 1 0.5 0.2 0.0 6 86.40 11 1 93 2.2 15.0 45 83.98 5	Ease of do Getting cr Score for ge Strength of cr Credit bure: Credit bure: Credit regis Protecting Score for pr Extent of di Extent of di Extent of di Extent of sk Extent of ov Extent of co
	Ease of doing business rank (1–190) Starting a business (rank) Score for starting a business (0–100) Procedures (number) Time (days) Cost (% of income per capita) Minimum capital (% of income per capita) Dealing with construction permits (nank) Score for dealing with construction permits (0–100) Procedures (number) Time (days) Cost (% of warehouse value) Building quality control index (0–15) Getting electricity (rank) Score for getting electricity (0–100) Procedures (number) Time (days) Cost (% of income per capita) Reliability of supply and transparency of tariffs index (0–8)	1 99.98 1 0.5 0.2 0.0 6 86.40 11 93 2.2 15.0 45 83.98 5 58 68.0 7	Ease of do Getting cr Score for ge Strength of Depth of crc Credit bured Credit regis Protecting Score for pr Extent of di Extent of di Extent of di Extent of sha Extent of so Extent of co Paying tax Score for pa Payments (r Time (hours Total tax an
	Ease of doing business rank (1–190) Starting a business (rank) Score for starting a business (0–100) Procedures (number) Time (days) Cost (% of income per capita) Dealing with construction permits (nank) Score for dealing with construction permits (0–100) Procedures (number) Time (days) Cost (% of warehouse value) Building quality control index (0–15) Getting electricity (nank) Score for getting electricity (0–100) Procedures (number) Time (days) Cost (% of income per capita) Reliability of supply and transparency of tariffs index (0–8) Registering property (nank) Score for registering property (0–100)	1 99.98 1 0.5 0.2 0.0 6 86.40 11 93 2.2 15.0 45 83.98 5 5 83.98 68.0 7	Ease of do Getting cr Score for ge Strength of cr Credit bure: Credit bure: Credit regis Protecting Score for pr Extent of di Extent of di Extent of di Extent of sk Extent of ov Extent of co Paying tax Score for pa Payments (r Time (hours
	Ease of doing business rank (1–190) Starting a business (rank) Score for starting a business (0–100) Procedures (number) Time (days) Cost (% of income per capita) Minimum capital (% of income per capita) Dealing with construction permits (rank) Score for dealing with construction permits (0–100) Procedures (number) Time (days) Cost (% of warehouse value) Building quality control index (0–15) Getting electricity (rank) Score for getting electricity (0–100) Procedures (number) Time (days) Cost (% of income per capita) Reliability of supply and transparency of tariffs index (0–8) Registering property (rank) Score for registering property (0–100) Procedures (number)	1 99.98 1 0.5 0.2 0.0 6 86.40 11 93 2.2 15.0 45 83.98 5.58 68.0 7 7 1 94.89 2	Ease of do Getting cr Score for ge Strength of Depth of crc Credit bured Credit regis Protecting Score for pr Extent of di Extent of di Extent of di Extent of sha Extent of so Extent of co Paying tax Score for pa Payments (r Time (hours Total tax an
	Ease of doing business rank (1–190) Starting a business (rank) Score for starting a business (0–100) Procedures (number) Time (days) Cost (% of income per capita) Dealing with construction permits (rank) Score for dealing with construction permits (0–100) Procedures (number) Time (days) Cost (% of warehouse value) Building quality control index (0–15) Getting electricity (0–100) Procedures (number) Time (days) Cost (% of income per capita) Reliability of supply and transparency of tariffs index (0–8) Registering property (rank) Score for registering property (0–100) Procedures (number) Time (days) Cost (% of income per capita) Reliability of supply and transparency of tariffs index (0–8) Registering property (ank) Score for registering property (0–100) Procedures (number) Time (days) Cost (% of property value)	1 99.98 1 0.5 0.2 0.0 6 86.40 11 93 2.2 15.0 45 83.98 5 58 83.98 5 58 68.0 7 1 94.89 2 2 1 0.1	Ease of do Getting cr Score for ge Strength of Depth of crc Credit bured Credit regis Protecting Score for pr Extent of di Extent of di Extent of di Extent of sha Extent of so Extent of co Paying tax Score for pa Payments (r Time (hours Total tax an
	Ease of doing business rank (1–190) Starting a business (rank) Score for starting a business (0–100) Procedures (number) Time (days) Cost (% of income per capita) Minimum capital (% of income per capita) Dealing with construction permits (nank) Score for dealing with construction permits (0–100) Procedures (number) Time (days) Cost (% of warehouse value) Building quality control index (0–15) Getting electricity (nank) Score for getting electricity (0–100) Procedures (number) Time (days) Cost (% of income per capita) Reliability of supply and transparency of tariffs index (0–8) Registering property (nank) Score for registering property (0–100) Procedures (number) Time (days)	1 99.98 1 0.5 0.2 0.0 6 86.40 11 93 3.2.2 15.0 45 83.98 5 83.98 5 58 68.0 7 1 94.89 2 1	Ease of do Getting cr Score for ge Strength of Depth of crc Credit bured Credit regis Protecting Score for pr Extent of di Extent of di Extent of di Extent of sha Extent of so Extent of co Paying tax Score for pa Payments (r Time (hours Total tax an

	✔ Reform making it ea
South Asia Ease of doing business score (0–100)	59.63
Getting credit (rank) Score for getting credit (0–100) Strength of legal rights index (0–12) Depth of credit information index (0–8) Credit bureau coverage (% of adults) Credit registry coverage (% of adults)	99 50.00 10 0 2.7 0.0
Protecting minority investors (rank) Score for protecting minority investors (0–100) Extent of disclosure index (0–10) Extent of director liability index (0–10) Extent of shareholder suits index (0–10) Extent of shareholder rights index (0–10) Extent of ownership and control index (0–10) Extent of corporate transparency index (0–10)	72 58.33 6 1 9 7 6 6
Paying taxes (rank) Score for paying taxes (0–100) Payments (number per year) Time (hours per year) Total tax and contribution rate (% of profit) Postfilling index (0–100)	158 52.87 39 353 36.7 33.35
OECD high income Ease of doing business score (0–100)	76.04
Getting credit (rank) Score for getting credit (0–100) Strength of legal rights index (0–12) Depth of credit information index (0–8) Credit bureau coverage (% of adults) Credit registry coverage (% of adults) Protecting minority investors (0–100) Extent of disclosure index (0–10) Extent of disclosure index (0–10) Extent of shareholder suits index (0–10) Extent of shareholder suits index (0–10) Extent of shareholder suits index (0–10) Extent of overship and control index (0–10) Extent of corporate transparency index (0–10) Paying taxes (rank) Score for paying taxes (0–100) Payments (number per year) Time (hours per year) Total tax and contribution rate (% of profit) Pertificiae index (0–10)	4 4 6 7 8 21 87.58 9 119 40.8
OECD high income	91.95
Ease of doing business score (0–100)	86.59
Getting credit (rank) Score for getting credit (0–100) Strength of legal rights index (0–12) Depth of credit information index (0–8) Credit bureau coverage (% of adults) Credit registry coverage (% of adults)	1 100.00 12 8 100.0 0.0
Protecting minority investors (rank) Score for protecting minority investors (0–100) Extent of disclosure index (0–10) Extent of director liability index (0–10) Extent of shareholder rights index (0–10) Extent of shareholder rights index (0–10) Extent of ovnership and control index (0–10) Extent of corporate transparency index (0–10)	2 81.67 10 9 9 7 7 7 7
Paying taxes (rank) Score for paying taxes (0–100)	10 91.08
Payments (number per year) Time (hours per year) Total tax and contribution rate (% of profit) Postfiling index (0–100)	7 140 34.6 96.90

63	GNI per capita (US\$) Population	790 29,304,998
99	Trading across borders (rank)	82
00	Score for trading across borders (0-100)	77.17
10 0	Time to export Documentary compliance (hours)	43
.7	Border compliance (hours)	56
.0	Cost to export Documentary compliance (US\$)	110
72	Border compliance (US\$)	288
33 6	<i>Time to import</i> Documentary compliance (hours)	48
1	Border compliance (hours)	61
9 7	Cost to import Documentary compliance (US\$)	80
6	Border compliance (US\$)	190
6	Enforcing contracts (rank)	154
58	Score for enforcing contracts (0–100)	45.26
37 39	Time (days) Cost (% of claim value)	910 26.8
53	Quality of judicial processes index (0–18)	5.5
.7 35	Resolving insolvency (rank)	83
	Score for resolving insolvency (0–100)	47.16
	Time (years)	2.0
	Cost (% of estate) Recovery rate (cents on the dollar)	9.0 41.2
	Strength of insolvency framework index (0–16)	8.0
	GNI per capita (US\$)	46,180
)4	Population	17,132,854
12	Trading across borders (rank) Score for trading across borders (0–100)	1 100.00
2	Time to export	100.00
7 .8	Documentary compliance (hours)	1 0
.8	Border compliance (hours) Cost to export	U
77	Documentary compliance (US\$)	0
72 33	Border compliance (US\$) Time to import	0
4	Documentary compliance (hours)	1
4 6	Border compliance (hours) Cost to import	0
6	Documentary compliance (US\$)	0
7 8	Border compliance (US\$)	0
	Enforcing contracts (rank)	74
21 58	Score for enforcing contracts (0–100) Time (days)	59.94 514
9	Cost (% of claim value)	23.9
19 .8	Quality of judicial processes index (0–18)	7.0
95	Resolving insolvency (rank)	7
	Score for resolving insolvency (0–100) Time (years)	84.28 1.1
	Cost (% of estate)	3.5
	Recovery rate (cents on the dollar) Strength of insolvency framework index (0–16)	89.8 11.5
	GNI per capita (US\$)	38,970
59	Population	4,793,900
1	Trading across borders (rank)	60
00 12	Score for trading across borders (0–100) Time to export	84.63
8	Documentary compliance (hours)	3
.0 .0	Border compliance (hours)	37
.0	Cost to export Documentary compliance (US\$)	67
2 57	Border compliance (US\$)	337
10	<i>Time to import</i> Documentary compliance (hours)	1
9 9	Border compliance (hours)	25
9 7	Cost to import Documentary compliance (US\$)	80
7 7	Border compliance (US\$)	367
/	Enforcing contracts (rank)	21
10	Score for enforcing contracts (0–100)	71.48
201	Time (days) Cost (% of claim value)	216 27.2
08 7		
7 40	Quality of judicial processes index (0–18)	9.5
7 40 .6		
7 40 .6	Resolving insolvency (rank) Score for resolving insolvency (0–100)	31 71.81
7 40 .6	Resolving insolvency (rank) Score for resolving insolvency (0–100) Time (years)	31
08 7 40 6 90	Resolving insolvency (rank) Score for resolving insolvency (0–100)	31 71.81 1.3

Strength of insolvency framework index (0-16)

Note: Most indicator sets refer to a case scenario in the largest business city of an economy, though for 11 economies the data are a population-weighted average for the two largest business cities. For some indicators a result of "no practice" may be recorded for an economy; see the data notes for more details. In starting a business, procedures (number), time (days) and cost (% of income per capita) are calculated as the average of both men and women. For the postfiling index, a result of "no applicable" may be recorded for an economy.

✓ Reform making it easier to do business
★ Change making it more difficult to do business

	NICARAGUA Ease of doing business rank (1–190)	132	Lat Eas
	Starting a business (rank)		✓ Get
	Score for starting a business (0–100)	79.84	Scor
	Procedures (number) Time (days)	7 14	Strei Depi
	Cost (% of income per capita)	63.6	Crec
	Minimum capital (% of income per capita)	0.0	Crec
	Dealing with construction permits (rank) Score for dealing with construction permits (0–100)	177 46,58	Prot Scor
	Procedures (number)	18	Exte
	Time (days) Cost (% of warehouse value)	225 5.5	Exte Ease
	Building quality control index (0–15)	3.5	Exte
	Getting electricity (rank)	110	Exte Exte
	Score for getting electricity (0–100) Procedures (number)	68.39 6	Pay
	Time (days)	55	Scor
	Cost (% of income per capita) Reliability of supply and transparency of tariffs index (0–8)	838.7 4	Payn Time
			Tota
	Registering property (rank) Score for registering property (0–100)	155 47.19	Post
	Procedures (number)	9	
	Time (days) Cost (% of property value)	56 6.0	
	Quality of land administration index (0–30)	6.5	
	NIGER Ease of doing business rank (1–190)	143	Sub Eas
	Starting a business (rank)	27	Get
	Score for starting a business (0–100)	93.69	Scor
	Procedures (number) Time (days)	3 7	Stre Dep
	Cost (% of income per capita)	8.1	Crea
ļ	Minimum capital (% of income per capita)	11.6	Crea
	Dealing with construction permits (rank)	158 55.81	Pro
	Score for dealing with construction permits (0–100) Procedures (number)	15	Scor Exte
	Time (days) Cost (% of warehouse value)	91 11.6	Exte Ease
	Building quality control index (0–15)	6.0	Exte
	Getting electricity (rank)	162	Exte Exte
	Score for getting electricity (0-100)	48.51	
	Procedures (number) Time (days)	4 68	Pay Scor
	Cost (% of income per capita) Reliability of supply and transparency of tariffs index (0–8)	5,470.9 0	Payr Time
			Tota
	Registering property (rank) Score for registering property (0–100)	111 58.06	Post
	Procedures (number)	4	
	Time (days) Cost (% of property value)	13 7.6	
	Quality of land administration index (0–30)	4.0	
	NIGERIA Ease of doing business rank (1–190)	146	Sub Eas
	Starting a business (rank)	120	Get
	Score for starting a business (0-100)	82.97	Scor
	Procedures (number) Time (days)	8.5 10.9	Stre Dep
	Cost (% of income per capita)	27.6	Crea
	Minimum capital (% of income per capita)	0.0	Crea
	Dealing with construction permits (rank)	149 57.84	Pro Scor
	Score for dealing with construction permits (0-100)		Exte
	Score for dealing with construction permits (0–100) Procedures (number)	16.1	
	Procedures (number) Time (days)	110.2	Exte
	Procedures (number)		Exte Ease Exte
	Procedures (number) Time (days) Cost (% of warehouse value) Building quality control index (0–15)	110.2 21.5	Exte Ease Exte Exte
	Procedures (number) Time (days) Cost (% of warehouse value) Building quality control index (0–15) Getting electricity (rank) Score for getting electricity (0–100)	110.2 21.5 11.8 171 42.63	Exte Ease Exte Exte Exte
	Procedures (number) Time (days) Cost (% of warehouse value) Building quality control index (0–15) Getting electricity (rank)	110.2 21.5 11.8 171	Exte Ease Exte Exte Exte Pay
	Procedures (number) Time (days) Cost (% of warehouse value) Building quality control index (0–15) Getting electricity (rank) Score for getting electricity (0–100) Procedures (number) Time (days) Cost (% of income per capita)	110.2 21.5 11.8 171 42.63 8 115.3 309.9	Exte Ease Exte Exte Exte Pay Scor Payr
	Procedures (number) Time (days) Cost (% of warehouse value) Building quality control index (0–15) Getting electricity (rank) Score for getting electricity (0–100) Procedures (number) Time (days) Cost (% of income per capita) Reliability of supply and transparency of tariffs index (0–8)	110.2 21.5 11.8 171 42.63 8 115.3 309.9 0	Exte Ease Exte Exte Exte Pay Time Tota
	Procedures (number) Time (days) Cost (% of warehouse value) Building quality control index (0–15) Getting electricity (rank) Score for getting electricity (0–100) Procedures (number) Time (days) Cost (% of income per capita) Reliability of supply and transparency of tariffs index (0–8) Registering property (rank)	110.2 21.5 11.8 171 42.63 8 115.3 309.9 0 184	Exte Ease Exte Exte Exte Pay Scor Payr Time Tota Post
	Procedures (number) Time (days) Cost (% of warehouse value) Building quality control index (0–15) Getting electricity (rank) Score for getting electricity (0–100) Procedures (number) Time (days) Cost (% of income per capita) Reliability of supply and transparency of tariffs index (0–8) Registering property (rank) Score for registering property (0–100) Procedures (number)	110.2 21.5 11.8 171 42.63 8 115.3 309.9 0 0 184 28.89 11.8	Exte Ease Exte Exte Exte Pay Time Tota
	Procedures (number) Time (days) Cost (% of warehouse value) Building quality control index (0–15) Getting electricity (rank) Score for getting electricity (0–100) Procedures (number) Time (days) Cost (% of income per capita) Reliability of supply and transparency of tariffs index (0–8) Registering property (rank) Score for registering property (0–100)	110.2 21.5 11.8 171 42.63 8 115.3 309.9 0 184 28.89	Exte Ease Exte Exte Exte Pay Time Tota

	Reform making it ea
Latin America & Caribbean Ease of doing business score (0–100)	55.64
-	
Getting credit (rank) Score for getting credit (0–100)	99 50.00
Strength of legal rights index (0-12)	2
Depth of credit information index (0–8) Credit bureau coverage (% of adults)	8 59.5
Credit registry coverage (% of adults)	21.7
	100
Protecting minority investors (rank) Score for protecting minority investors (0–100)	168 35.00
Extent of disclosure index (0-10)	1
Extent of director liability index (0–10) Ease of shareholder suits index (0–10)	5
Extent of shareholder rights index (0–10)	4
Extent of ownership and control index (0–10) Extent of corporate transparency index (0–10)	1 4
Extent of corporate transparency index (0-10)	4
Paying taxes (rank)	160
Score for paying taxes (0–100) Payments (number per year)	52.69 43
Time (hours per year)	201
Total tax and contribution rate (% of profit) Postfiling index (0–100)	60.6 52.55
rostning index (o roo)	52.55
Sub-Saharan Africa	
Ease of doing business score (0–100)	53.72
Getting credit (rank)	144
Score for getting credit (0–100)	30.00
Strength of legal rights index (0–12) Depth of credit information index (0–8)	6 0
Credit bureau coverage (% of adults)	0.5
Credit registry coverage (% of adults)	0.3
Protecting minority investors (rank)	149
Score for protecting minority investors (0–100)	40.00
Extent of disclosure index (0–10) Extent of director liability index (0–10)	7
Ease of shareholder suits index (0–10)	5
Extent of shareholder rights index (0–10)	4
Extent of ownership and control index (0–10) Extent of corporate transparency index (0–10)	4
	151
Paying taxes (rank) Score for paying taxes (0–100)	161 52.49
Payments (number per year)	41
Time (hours per year) Total tax and contribution rate (% of profit)	270 47.3
Postfiling index (0–100)	38.02
Sub-Saharan Africa Ease of doing business score (0–100)	52.89
Getting credit (rank)	12
Score for getting credit (0–100)	85.00
Strength of legal rights index (0–12) Depth of credit information index (0–8)	9 8
Credit bureau coverage (% of adults)	11.0
Credit registry coverage (% of adults)	0.8
Protecting minority investors (rank)	38
Score for protecting minority investors (0–100)	66.67
Extent of disclosure index (0–10) Extent of director liability index (0–10)	7 7
Ease of shareholder suits index (0–10)	7
Extent of shareholder rights index (0–10)	5 5
Extent of ownership and control index (0–10) Extent of corporate transparency index (0–10)	5
Paying taxes (rank) Score for paying taxes (0–100)	157 53.53
Payments (number per year)	48
Time (hours per year) Total tax and contribution rate (% of profit)	347.4 34.8
Postfiling index (0–100)	47.48
-	

easie	r to do business $ imes$ Change making it more difficu	lt to do business
	GNI per capita (US\$) Population	2,130 6,217,581
	Trading across borders (rank)	85
	Score for trading across borders (0–100) Time to export	76.99
	Documentary compliance (hours) Border compliance (hours)	48 72
	Cost to export Documentary compliance (US\$) Border compliance (US\$)	47 240
	Time to import Documentary compliance (hours) Border compliance (hours)	16 72
	Cost to import Documentary compliance (US\$) Border compliance (US\$)	86 400
	Enforcing contracts (rank)	87
	Score for enforcing contracts (0–100) Time (days)	58.58 490
	Cost (% of claim value) Quality of judicial processes index (0–18)	26.8 6.5
	Resolving insolvency (rank)	106
	Score for resolving insolvency (0–100) Time (years)	41.13 2.2
	Cost (% of estate)	14.5
	Recovery rate (cents on the dollar) Strength of insolvency framework index (0–16)	35.8 7.0
	GNI per capita (US\$)	360
	Population	21,477,348
	Trading across borders (rank) Score for trading across borders (0–100)	65.40
	Time to export Documentary compliance (hours)	51
	Border compliance (hours) Cost to export	48
	Documentary compliance (US\$) Border compliance (US\$)	39 391
	Time to import Documentary compliance (hours)	156
	Border compliance (hours) Cost to import	78
	Documentary compliance (US\$) Border compliance (US\$)	282 462
r	Enforcing contracts (rank) Score for enforcing contracts (0–100)	119 53.77
	Cost (% of claim value) Quality of judicial processes index (0–18)	380 52.6 7.5
	Resolving insolvency (rank)	114
	Score for resolving insolvency (0–100) Time (years)	39.44 5.0
	Cost (% of estate)	18.0
	Recovery rate (cents on the dollar) Strength of insolvency framework index (0–16)	21.0 9.0
	GNI per capita (US\$)	2,080
		190,886,311
~	Trading across borders (rank) Score for trading across borders (0–100) Time to export	182 23.08
	Documentary compliance (hours) Border compliance (hours)	119 135.4
	Cost to export Documentary compliance (US\$) Border compliance (US\$)	250 785.7
	Time to import Documentary compliance (hours) Border compliance (hours)	144 263.7
	Cost to import Documentary compliance (US\$) Border compliance (US\$)	564.3 1076.8
~	Enforcing contracts (rank)	92
	Score for enforcing contracts (0–100) Time (days)	57.90 453.7
	Cost (% of claim value)	38.9
	Quality of judicial processes index (0–18)	8.0
	Resolving insolvency (rank) Score for resolving insolvency (0–100)	149 30.42
	Time (years) Cost (% of estate)	2.0 22.0
	Recovery rate (cents on the dollar) Strength of insolvency framework index (0–16)	27.5
	stanger of insorately namework index (0-10)	5.0

NORWAY Ease of doing business rank (1–190)	7	OECD Ease of
Starting a business (rank) Score for starting a business (0–100)	22 94.31	Getting Score for
Procedures (number)	4	Strength
Fime (days) Cost (% of income per capita)	4	Depth of Credit bi
Minimum capital (% of income per capita)	4.6	Credit bi
Dealing with construction permits (rank)	22	Protect
Score for dealing with construction permits (0–100) Procedures (number)	78.86 11	Score for Extent or
Time (days)	110.5	Extent o
Cost (% of warehouse value) Building quality control index (0—15)	0.6 10.0	Ease of s Extent o Extent o
Getting electricity (rank) Score for getting electricity (0–100)	19 90.58	Extent of
Procedures (number)	4	Paying
Time (days) Cost (% of income per capita)	66 11.0	Score for Payment
Reliability of supply and transparency of tariffs index (0–8)	8	Time (ho Total tax
Registering property (rank)	13	Postfiling
Score for registering property (0–100) Procedures (number)	87.26 1	
Time (days)	3	
Cost (% of property value) Quality of land administration index (0–30)	2.5 20.0	
OMAN Ease of doing business rank (1–190)	78	Middle Ease of
Starting a business (rank)	37	Getting
Score for starting a business (0–100)	92.89	Score for
Procedures (number) Time (days)	4.5 6.5	Strength Depth of
Cost (% of income per capita)	3.7	Credit bu
Minimum capital (% of income per capita)	0.0	Credit re
Dealing with construction permits (rank) Score for dealing with construction permits (0–100)	66 72.05	Protect Score for
Procedures (number)	14	Extent o
Time (days) Cost (% of warehouse value)	172 1.4	Extent or Ease of s
Building quality control index (0–15)	11.0	Extent or Extent or
Getting electricity (rank)	66	Extent o
Score for getting electricity (0—100) Procedures (number)	79.34 6	× Paying
Time (days)	62	Score for
Cost (% of income per capita) Reliability of supply and transparency of tariffs index (0–8)	81.5 7	Payment Time (ho Total tax
Registering property (rank) Score for registering property (0–100)	52 74.03	Postfiling
Procedures (number)	2	
Time (days) Cost (% of property value)	16 5.0	
Quality of land administration index (0–30)	13.5	
PAKISTAN Ease of doing business rank (1–190)	136	South Ease of
Starting a business (rank)	130	Getting
Score for starting a business (0–100) Procedures (number)	81.89 10	Score for Strength
Time (days)	16.5	Depth of
Cost (% of income per capita) Minimum capital (% of income per capita)	6.8 0.0	Credit b Credit re
	166	Protect
Dealing with construction permits (rank)		Score fo
Score for dealing with construction permits (0–100)	53.59	
Score for dealing with construction permits (0–100) Procedures (number)	18.7	
Score for dealing with construction permits (0–100) Procedures (number) Time (days)	18.7 262.8 9.0	Extent o
Score for dealing with construction permits (0–100) Procedures (number) Time (days) Cost (% of warehouse value)	18.7 262.8	Extent o Ease of s Extent o
Score for dealing with construction permits (0–100) Procedures (number) Time (days) Cost (% of warehouse value) Building quality control index (0–15) Getting electricity (rank)	18.7 262.8 9.0 12.3 167	Extent o Ease of s Extent o Extent o
Score for dealing with construction permits (0–100) Procedures (number) Time (days) Cost (% of warehouse value) Building quality control index (0–15) Getting electricity (rank) Score for getting electricity (0–100)	18.7 262.8 9.0 12.3	Extent o Ease of s Extent o Extent o Extent o
Score for dealing with construction permits (0–100) Procedures (number) Time (days) Cost (% of warehouse value) Building quality control index (0–15) Getting electricity (rank) Score for getting electricity (0–100) Procedures (number) Time (days)	18.7 262.8 9.0 12.3 167 44.75 5.4 161.2	Extent o Ease of s Extent o Extent o Extent o Paying Score fo
Score for dealing with construction permits (0–100) Procedures (number) Time (days) Cost (% of warehouse value) Building quality control index (0–15) Getting electricity (rank) Score for getting electricity (0–100) Procedures (number) Time (days) Cost (% of income per capita)	18.7 262.8 9.0 12.3 167 44.75 5.4	Extent o Ease of s Extent o Extent o Extent o Paying Score fo Payment
Score for dealing with construction permits (0–100) Procedures (number) Time (days) Cost (% of warehouse value) Building quality control index (0–15) Getting electricity (rank) Score for getting electricity (0–100) Procedures (number) Time (days) Cost (% of income per capita) Reliability of supply and transparency of tariffs index (0–8)	18.7 262.8 9.0 12.3 167 44.75 5.4 161.2 1,585.3 0	Extent o Ease of s Extent o Extent o Extent o Paying Score for Payment Time (ho Total tax
Score for dealing with construction permits (0–100) Procedures (number) Time (days) Cost (% of warehouse value) Building quality control index (0–15) Getting electricity (rank) Score for getting electricity (0–100) Procedures (number) Time (days) Cost (% of income per capita) Reliability of supply and transparency of tariffs index (0–8) Registering property (rank)	18.7 262.8 9.0 12.3 167 44.75 5.4 161.2 1,585.3	Extent o Extent o Ease of s Extent o Extent o Extent o Paying Score for Payment Time (ho Total tax Postfiling
Dealing with construction permits (rank) Score for dealing with construction permits (0–100) Procedures (number) Time (days) Cost (% of warehouse value) Building quality control index (0–15) Getting electricity (rank) Score for getting electricity (0–100) Procedures (number) Time (days) Cost (% of income per capita) Reliability of supply and transparency of tariffs index (0–8) Registering property (rank) Score for registering property (0–100) Procedures (number)	18.7 262.8 9.0 12.3 167 44.75 5.4 161.2 1,585.3 0 161 45.63 7.3	Extent o Ease of s Extent o Extent o Extent o Paying Score for Payment Time (ho Total tax
Score for dealing with construction permits (0–100) Procedures (number) Time (days) Cost (% of warehouse value) Building quality control index (0–15) Getting electricity (rank) Score for getting electricity (0–100) Procedures (number) Time (days) Cost (% of income per capita) Reliability of supply and transparency of tariffs index (0–8) Registering property (rank) Score for registering property (0–100)	18.7 262.8 9.0 12.3 167 44.75 5.4 161.2 1,585.3 0 161 45.63	Extent o Ease of s Extent o Extent o Extent o Paying Score for Payment Time (ho Total tax

	✔ Reform making it e
OECD high income Ease of doing business score (0–100)	82.95
Getting credit (rank)	85
Score for getting credit (0-100)	55.00
Strength of legal rights index (0–12) Depth of credit information index (0–8)	5 6
Credit bureau coverage (% of adults) Credit registry coverage (% of adults)	100.0 0.0
3, 3.	
Protecting minority investors (rank) Score for protecting minority investors (0–100)	15 75.00
Extent of disclosure index (0-10)	7
Extent of director liability index (0–10) Ease of shareholder suits index (0–10)	5 8
Extent of shareholder rights index (0–10) Extent of ownership and control index (0–10)	7
Extent of corporate transparency index (0–10)	10
Paying taxes (rank)	30
Score for paying taxes (0-100)	84.84
Payments (number per year) Time (hours per year)	5 79
Total tax and contribution rate (% of profit) Postfiling index (0–100)	37.0 62.65
rostning index (o roo)	02.05
Middle East & North Africa Ease of doing business score (0–100)	67.19
Getting credit (rank)	134
Score for getting credit (0–100)	35.00
Strength of legal rights index (0–12) Depth of credit information index (0–8)	1
Credit bureau coverage (% of adults)	0.0
Credit registry coverage (% of adults)	26.9
Protecting minority investors (rank) Score for protecting minority investors (0–100)	125 46.67
Extent of disclosure index (0-10)	8
Extent of director liability index (0–10) Ease of shareholder suits index (0–10)	5
Extent of shareholder rights index (0-10)	4
Extent of ownership and control index (0–10) Extent of corporate transparency index (0–10)	4
Paying taxes (rank)	12
Score for paying taxes (0-100)	90.16
Payments (number per year) Time (hours per year)	15 68
Total tax and contribution rate (% of profit)	27.4
Postfiling index (0–100)	85.32
South Asia Ease of doing business score (0–100)	55.31
Getting credit (rank)	112
Score for getting credit (0–100)	45.00
Strength of legal rights index (0–12) Depth of credit information index (0–8)	2 7
Credit bureau coverage (% of adults)	7.2 10.7
Credit registry coverage (% of adults)	
Protecting minority investors (rank) Score for protecting minority investors (0–100)	26 71.67
Extent of disclosure index (0-10)	6
Extent of director liability index (0–10) Ease of shareholder suits index (0–10)	7 6
Extent of shareholder rights index (0–10) Extent of ownership and control index (0–10)	8
Extent of corporate transparency index (0–10)	7
Paying taxes (rank)	173
Score for paying taxes (0–100)	47.05
Payments (number per year)	47 293.5
Time (hours per year)	
Total tax and contribution rate (% of profit)	34.1
Total tax and contribution rate (% of profit)	34.1

	ier to do business X Change making it more di GNI per capita (US\$)	75,990
	Population	5,282,223
	Trading across borders (rank)	22
	Score for trading across borders (0–100)	96.97
	Time to export	
	Documentary compliance (hours)	2
	Border compliance (hours) Cost to export	2
	Documentary compliance (US\$)	0
	Border compliance (US\$)	125
	Time to import	2
	Documentary compliance (hours)	2
	Border compliance (hours) Cost to import	2
	Documentary compliance (US\$)	0
	Border compliance (US\$)	125
		2
	Enforcing contracts (rank) Score for enforcing contracts (0–100)	3 81.27
	Time (days)	400
	Cost (% of claim value)	9.9
	Quality of judicial processes index (0–18)	14.0
	Posolving insolvency (rank)	5
	Resolving insolvency (rank) Score for resolving insolvency (0–100)	85.44
	Time (years)	0.9
	Cost (% of estate)	1.0
	Recovery rate (cents on the dollar)	92.0
	Strength of insolvency framework index (0–16)	11.5
	GNI per capita (US\$)	14,440
	Population	4,636,262
	Trading across borders (rank)	72
	Score for trading across borders (0-100)	79.39
	Time to export	_
	Documentary compliance (hours)	7
	Border compliance (hours) Cost to export	52
	Documentary compliance (US\$)	107
	Border compliance (US\$)	261
	Time to import	_
	Documentary compliance (hours)	7 70
	Border compliance (hours) Cost to import	70
	Documentary compliance (US\$)	124
	Border compliance (US\$)	394
		70
	Enforcing contracts (rank) Score for enforcing contracts (0–100)	73 60.02
	Time (days)	598
	Cost (% of claim value)	15.1
	Quality of judicial processes index (0-18)	6.5
	Resolving insolvency (rank) Score for resolving insolvency (0–100)	42.34
	Time (years)	42.54
	Cost (% of estate)	3.5
	Recovery rate (cents on the dollar)	38.0
	Strength of insolvency framework index (0–16)	7.0
	GNI per capita (US\$)	1,580
	Population	197,015,955
	Trading across borders (rank)	142
	Score for trading across borders (0–100)	60.12
	Time to export	
	Documentary compliance (hours) Border compliance (hours)	55 75
	Cost to export	75
	Documentary compliance (US\$)	118
	Border compliance (US\$)	356
	Time to import	143
	LUCK LIMONTARY COMPLIANCE (DOLLIC)	
	Documentary compliance (hours) Border compliance (hours)	
	Border compliance (hours)	120
	Border compliance (hours) Cost to import	120
	Border compliance (hours) Cost to import Documentary compliance (US\$) Border compliance (US\$)	120 250 475.7
	Border compliance (hours) Cost to import Documentary compliance (US\$) Border compliance (US\$) Enforcing contracts (rank)	120 250 475.7 156
	Border compliance (hours) Cost to import Documentary compliance (US\$) Border compliance (US\$) Enforcing contracts (rank) Score for enforcing contracts (0–100)	120 250 475.7 156 43.49
	Border compliance (hours) Cost to import Documentary compliance (US\$) Border compliance (US\$) Enforcing contracts (rank)	120 250 475.7 156
	Border compliance (hours) Cost to import Documentary compliance (US\$) Border compliance (US\$) Enforcing contracts (rank) Score for enforcing contracts (0–100) Time (days)	120 250 475.7 156 43.49 1,071.2
	Border compliance (hours) Cost to import Documentary compliance (US\$) Border compliance (US\$) Enforcing contracts (rank) Score for enforcing contracts (0–100) Time (days) Cost (% of claim value) Quality of judicial processes index (0–18)	120 250 475.7 156 43.49 1,071.2 20.5 5.7
~	Border compliance (hours) Cost to import Documentary compliance (US\$) Border compliance (US\$) Enforcing contracts (rank) Score for enforcing contracts (0–100) Time (days) Cost (% of claim value) Quality of judicial processes index (0–18) Resolving insolvency (rank)	120 250 475.7 156 43.49 1,071.2 20.5 5.7 53
v	Border compliance (hours) Cost to import Documentary compliance (US\$) Border compliance (US\$) Enforcing contracts (rank) Score for enforcing contracts (0–100) Time (days) Cost (% of claim value) Quality of judicial processes index (0–18) Resolving insolvency (rank) Score for resolving insolvency (0–100)	120 250 475.7 156 43.49 1,071.2 20.5 5.7 5.7 5.7 5.8
v	Border compliance (hours) Cost to import Documentary compliance (US\$) Border compliance (US\$) Enforcing contracts (rank) Score for enforcing contracts (0–100) Time (days) Cost (% of claim value) Quality of judicial processes index (0–18) Resolving insolvency (rank) Score for resolving insolvency (0–100) Time (years)	120 250 475.7 156 43.49 1,071.2 20.5 5.7 5.7 5.7 5.9.86 2.6
v	Border compliance (hours) Cost to import Documentary compliance (US\$) Border compliance (US\$) Enforcing contracts (rank) Score for enforcing contracts (0–100) Time (days) Cost (% of claim value) Quality of judicial processes index (0–18) Resolving insolvency (rank) Score for resolving insolvency (0–100)	120 250 475.7 156 43.49 1,071.2 20.5 5.7 5.7 5.7 5.8

Note: Most indicator sets refer to a case scenario in the largest business city of an economy, though for 11 economies the data are a population-weighted average for the two largest business cities. For some indicators a result of "no practice" may be recorded for an economy; see the data notes for more details. In starting a business, procedures (number), time (days) and cost (% of income per capita) are calculated as the average of both men and women. For the postfiling index, a result of "not applicable" may be recorded for an economy.

✓ Reform making it easier to do business
✗ Change making it more difficult to do business

PALAU			Eas
Ease of doing business rank (1–190)	133		Ease
Starting a business (rank) Score for starting a business (0–100)	129 81.95		Get Scor
Procedures (number)	8		Stre
Time (days) Cost (% of income per capita)	28 2.9		Dept
Minimum capital (% of income per capita)	7.8		Crec
Dealing with construction permits (rank)	95		Prot
Score for dealing with construction permits (0–100) Procedures (number)	68.38 19		Scor Exte
Time (days)	72		Exte
Cost (% of warehouse value) Building quality control index (0—15)	0.8 7.0		Ease Exte Exte
Getting electricity (rank) Score for getting electricity (0–100)	149 54.83		Exte
Procedures (number)	5		Payi
Time (days) Cost (% of income per capita) Reliability of supply and transparency of tariffs index (0–8)	125 66.5 0		Scor Payn Time
Registering property (rank)	43		Tota Post
Score for registering property (0–100)	75.16		
Procedures (number) Time (days)	5 14		
Cost (% of property value) Quality of land administration index (0–30)	0.2 12.5		
PANAMA			Lat
Ease of doing business rank (1–190)	79		Ease
Starting a business (rank) Score for starting a business (0–100)	48 92.07		Get Scor
Procedures (number)	5		Stre
Time (days) Cost (% of income per capita)	6 5.4		Dept Crec
Minimum capital (% of income per capita)	0.0		Crec
Dealing with construction permits (rank)	108		Prot
Score for dealing with construction permits (0–100) Procedures (number)	66.76 18		Scor Exte
Time (days)	105		Exte
Cost (% of warehouse value) Building quality control index (0–15)	3.6 9.0		Ease Exte
Getting electricity (rank)	30		Exte Exte
Score for getting electricity (0—100) Procedures (number)	86.65 5	~	Payi
Time (days)	35		Scor
Cost (% of income per capita) Reliability of supply and transparency of tariffs index (0–8)	15.7 7		Payr Time Tota
Registering property (rank)	81		Post
Score for registering property (0–100) Procedures (number)	65.18 7		
Time (days)	22.5		
Cost (% of property value) Quality of land administration index (0–30)	2.4 11.0		
PAPUA NEW GUINEA			Eas
Ease of doing business rank (1–190)	108		Ease
Starting a business (rank) Score for starting a business (0–100)	143 79.91		Get Scor
Procedures (number)	6		Stre
Time (days) Cost (% of income per capita)	41 20.5		Dept Crec
Minimum capital (% of income per capita)	0.0		Crec
Dealing with construction permits (rank) Score for dealing with construction permits (0–100)	124	~	Prof Scor
Procedures (number)	17		Exte
Time (days) Cost (% of warehouse value)	217 1.2		Exte Ease
Building quality control index (0–15)	10.0		Exte
Getting electricity (rank)	72		Exte
Score for getting electricity (0–100) Procedures (number)	78.03	~	Payi
Time (days)	66	î	Scor
Cost (% of income per capita) Reliability of supply and transparency of tariffs index (0–8)	27.6 4		Payn Time
Registering property (rank)	121		Tota Post
Score for registering property (0–100)	56.21		
Procedures (number) Time (days)	4 72		
Cost (% of property value)	5.2		
Quality of land administration index (0–30)	5.5		

0

	East Asia & Pacific	
	Ease of doing business score (0–100)	55.59
	Getting credit (rank)	99
	Score for getting credit (0–100)	50.00
	Strength of legal rights index (0–12)	10
	Depth of credit information index (0-8)	0
	Credit bureau coverage (% of adults)	0.0
	Credit registry coverage (% of adults)	0.0
	Protecting minority investors (rank)	180
	Score for protecting minority investors (0–100)	26.67
	Extent of disclosure index (0–10)	0
	Extent of director liability index (0–10) Ease of shareholder suits index (0–10)	0 7
	Extent of shareholder rights index (0–10)	5
	Extent of ownership and control index (0–10)	2
	Extent of corporate transparency index (0–10)	2
	Paying taxes (rank)	106
	Score for paying taxes (0-100)	69.04
	Payments (number per year)	11
	Time (hours per year) Total tax and contribution rate (% of profit)	52 75.8
	Postfiling index (0–100)	not applicable
	5	
	Latin America & Caribbean	66.12
	Ease of doing business score (0–100)	00.12
	Getting credit (rank)	22
	Score for getting credit (0–100)	80.00
	Strength of legal rights index (0–12) Depth of credit information index (0–8)	8
	Credit bureau coverage (% of adults)	73.7
	Credit registry coverage (% of adults)	0.0
	Protosting minority investory (cont.)	00
	Protecting minority investors (rank) Score for protecting minority investors (0–100)	99 51.67
	Extent of disclosure index (0–10)	4
	Extent of director liability index (0-10)	4
	Ease of shareholder suits index (0–10)	8
	Extent of shareholder rights index (0–10) Extent of ownership and control index (0–10)	8 1
	Extent of corporate transparency index (0–10)	6
1	Paying taxes (rank)	174
	Score for paying taxes (0–100) Payments (number per year)	46.68 36
	Time (hours per year)	408
	Total tax and contribution rate (% of profit)	37.2
	Postfiling index (0–100)	12.84
	East Asia & Pacific	
	Ease of doing business score (0–100)	60.12
	Getting credit (rank)	44
	Score for getting credit (0–100)	70.00
	Strength of legal rights index (0–12)	9 5
	Depth of credit information index (0–8) Credit bureau coverage (% of adults)	7.0
	Credit registry coverage (% of adults)	0.0
	Protecting minority investors (rank) Score for protecting minority investors (0–100)	89 55.00
	Extent of disclosure index (0–10)	55.00
	Extent of director liability index (0-10)	5
	Ease of shareholder suits index (0–10)	9
	Extent of shareholder rights index (0–10)	8 2
	Extent of ownership and control index (0–10) Extent of corporate transparency index (0–10)	4
	Paying taxes (rank)	111
	Score for paying taxes (0–100) Payments (number per year)	68.70 39
	Time (hours per year)	203
	Total tax and contribution rate (% of profit)	39.3
	Postfiling index (0–100)	77.35

sie	er to do business K Change making it more difficult	
	GNI per capita (US\$) Population	12,530 21,729
	Trading across borders (rank) Score for trading across borders (0–100)	137 60.98
	Time to export Documentary compliance (hours) Border compliance (hours)	72 102
	Cost to export Documentary compliance (US\$) Border compliance (US\$)	100 505
	Time to import Documentary compliance (hours) Border compliance (hours)	96 84
	Cost to import Documentary compliance (US\$) Border compliance (US\$)	100 605
	Enforcing contracts (rank)	126
	Score for enforcing contracts (0–100)	52.21
	Time (days) Cost (% of claim value) Quality of judicial processes index (0–18)	810 35.3 9.5
	Resolving insolvency (rank)	166
	Score for resolving insolvency (0–100) Time (years)	16.68 2.0
	Cost (% of estate)	22.5
	Recovery rate (cents on the dollar) Strength of insolvency framework index (0–16)	31.0 0.0
	GNI per capita (US\$)	13,100
	Population	4,098,587 57
	Trading across borders (rank) Score for trading across borders (0–100) Time to export Desume the second income (heum)	85.47
	Documentary compliance (hours) Border compliance (hours) <i>Cost to export</i>	6 24
	Documentary compliance (US\$) Border compliance (US\$) <i>Time to import</i>	60 270
	Documentary compliance (hours) Border compliance (hours) <i>Cost to import</i>	6 24
	Documentary compliance (US\$) Border compliance (US\$)	50 490
	Enforcing contracts (rank) Score for enforcing contracts (0–100) Time (days)	147 47.11 790
	Cost (% of claim value) Quality of judicial processes index (0–18)	38.0 7.0
	Resolving insolvency (rank) Score for resolving insolvency (0–100)	113 39.59
	Time (years) Cost (% of estate)	2.5 25.0
	Recovery rate (cents on the dollar)	27.1
	Strength of insolvency framework index (0–16) GNI per capita (US\$)	8.0 2,410
	Population	8,251,162
	Trading across borders (rank) Score for trading across borders (0–100) Time to export	140 60.47
	Documentary compliance (hours) Border compliance (hours) Cost to export	96 42
	Documentary compliance (US\$) Border compliance (US\$)	75 660
	Time to import Documentary compliance (hours) Border compliance (hours)	120 72
	Cost to import Documentary compliance (US\$) Border compliance (US\$)	85 790
	Enforcing contracts (rank) Score for enforcing contracts (0–100)	173 36.21
	Time (days) Cost (% of claim value) Quality of judicial processes index (0–18)	591 110.3 8.5
	Resolving insolvency (rank) Score for resolving insolvency (0–100)	142 32.28
	Time (years)	3.0
	Cost (% of estate) Recovery rate (cents on the dollar) Strength of insolvency framework index (0–16)	23.0 25.1 6.0
-		

PARAGUAY Ease of doing business rank (1–190)	113	Latin America & Caribbean Ease of doing business score (0–100)	59.40	GNI per capita (US\$) Population	3,9 6,811,2
Starting a business (rank)	151	Getting credit (rank)	124	Trading across borders (rank)	1
core for starting a business (0–100)	77.47	Score for getting credit (0–100)	40.00	Score for trading across borders (0–100)	65
Procedures (number)	7	Strength of legal rights index (0–12)	1	Time to export	
Time (days)	35	Depth of credit information index (0–8)	7	Documentary compliance (hours) Border compliance (hours)	1
Cost (% of income per capita) Ainimum capital (% of income per capita)	40.3 0.0	Credit bureau coverage (% of adults) Credit registry coverage (% of adults)	24.5 24.4	Cost to export	
winning an expirat (70 of meane per capita)	0.0	creatingship coverage (no of addits)	24.4	Documentary compliance (US\$)	1
Dealing with construction permits (rank)	79	Protecting minority investors (rank)	140	Border compliance (US\$)	8
score for dealing with construction permits (0–100)	70.51	Score for protecting minority investors (0–100)	41.67	Time to import	
Procedures (number) Time (days)	14 121	Extent of disclosure index (0–10) Extent of director liability index (0–10)	6 5	Documentary compliance (hours) Border compliance (hours)	
Cost (% of warehouse value)	1.6	Ease of shareholder suits index (0–10)	6	Cost to import	
Building quality control index (0–15)	8.0	Extent of shareholder rights index (0–10)	3	Documentary compliance (US\$)	
		Extent of ownership and control index (0-10)	3	Border compliance (US\$)	1
Getting electricity (rank) Score for getting electricity (0–100)	101 70.20	Extent of corporate transparency index (0–10)	2	Enforcing contracts (rank)	
Procedures (number)	5	Paying taxes (rank)	127	Score for enforcing contracts (0–100)	57
ime (days)	67	Score for paying taxes (0-100)	63.73	Time (days)	
Cost (% of income per capita)	165.5	Payments (number per year)	20	Cost (% of claim value)	3
Reliability of supply and transparency of tariffs index (0–8)	3	Time (hours per year)	378	Quality of judicial processes index (0–18)	
toristoring property (repk)	74	Total tax and contribution rate (% of profit)	35.0 46.56	Perceluing incoluongy (repk)	
tegistering property (rank) core for registering property (0–100)	66.12	Postfiling index (0–100)	40.00	Resolving insolvency (rank) Score for resolving insolvency (0–100)	41
rocedures (number)	6			Time (years)	4
ime (days)	46			Cost (% of estate)	
Cost (% of property value)	1.8			Recovery rate (cents on the dollar)	Ĩ
Quality of land administration index (0–30)	12.0			Strength of insolvency framework index (0–16)	-
PERU		Latin America & Caribbean		GNI per capita (US\$)	5,
ase of doing business rank (1–190)	68	Ease of doing business score (0–100)	68.83	Population	32,165,
tarting a business (rank)	125	Getting credit (rank)	32	Trading across borders (rank)	
core for starting a business (0–100)	82.44	Score for getting credit (0–100)	75.00	Score for trading across borders (0–100)	6
rocedures (number) ime (days)	8 24.5	Strength of legal rights index (0–12) Depth of credit information index (0–8)	7 8	<i>Time to export</i> Documentary compliance (hours)	
inne (days) ost (% of income per capita)	24.5 9.9	Credit bureau coverage (% of adults)	100.0	Border compliance (hours)	
finimum capital (% of income per capita)	0.0	Credit registry coverage (% of adults)	38.2	Cost to export	
		,		Documentary compliance (US\$)	
ealing with construction permits (rank)	54	Protecting minority investors (rank)	51	Border compliance (US\$)	
core for dealing with construction permits (0–100)	73.58	Score for protecting minority investors (0–100)	63.33	Time to import	
Procedures (number)	15	Extent of disclosure index (0–10)	9	Documentary compliance (hours)	
ïme (days) Tost (% of warehouse value)	187 1.2	Extent of director liability index (0–10) Ease of shareholder suits index (0–10)	6 6	Border compliance (hours) Cost to import	
Building quality control index (0–15)	13.0	Ease of shareholder suits index (0–10) Extent of shareholder rights index (0–10)	8	Documentary compliance (US\$)	
		Extent of ownership and control index (0–10)	3	Border compliance (US\$)	
Getting electricity (rank)	67	Extent of corporate transparency index (0-10)	6		
core for getting electricity (0–100)	79.02	Poving toyog (conk)	100	Enforcing contracts (rank)	-
Procedures (number) Time (days)	5 67	Paying taxes (rank) Score for paying taxes (0–100)	120 65.37	Score for enforcing contracts (0–100) Time (days)	60
Cost (% of income per capita)	348.4	Payments (number per year)	9	Cost (% of claim value)	3
Reliability of supply and transparency of tariffs index (0–8)	6	Time (hours per year)	260	Quality of judicial processes index (0–18)	
		Total tax and contribution rate (% of profit)	36.8		
tegistering property (rank)	45	Postfiling index (0–100)	19.24	Resolving insolvency (rank)	
core for registering property (0–100)	74.89			Score for resolving insolvency (0–100)	4
rocedures (number) ime (days)	5 7.5			Time (years) Cost (% of estate)	
Cost (% of property value)	3.3			Recovery rate (cents on the dollar)	
Quality of land administration index (0–30)	17.5			Strength of insolvency framework index (0–16)	
		Fast Asia & Pasifis			
PHILIPPINES ase of doing business rank (1–190)	124	East Asia & Pacific Ease of doing business score (0–100)	57.68	GNI per capita (US\$) Population	3, 104,918,
tarting a business (rank)	166	Getting credit (rank)		 Trading across borders (rank) 	
core for starting a business (0–100)	71.97	Score for getting credit (0–100)	5.00	Score for trading across borders (0–100)	6
rocedures (number)	13	Strength of legal rights index (0–12)	1	Time to export	
me (days)	31	Depth of credit information index (0-8)	0	Documentary compliance (hours)	
ost (% of income per capita)	20.3	Credit bureau coverage (% of adults)	2.7	Border compliance (hours)	
linimum capital (% of income per capita)	2.8	Credit registry coverage (% of adults)	0.0	Cost to export	
ealing with construction permits (rank)	94	 Protecting minority investors (rank) 	132	Documentary compliance (US\$) Border compliance (US\$)	
core for dealing with construction permits (Iank)	68.58	Score for protecting minority investors (Iank)	43.33	Time to import	
rocedures (number)	23	Extent of disclosure index (0–10)	2	Documentary compliance (hours)	
me (days)	122	Extent of director liability index (0-10)	3	Border compliance (hours)	
ost (% of warehouse value)	2.5	Ease of shareholder suits index (0–10)	7	Cost to import	
uilding quality control index (0–15)	13.0	Extent of shareholder rights index (0–10) Extent of ownership and control index (0–10)	1 6	Documentary compliance (US\$) Border compliance (US\$)	
etting electricity (rank)	29	Extent of corporate transparency index (0–10)	6 7		
core for getting electricity (0–100)	87.45			Enforcing contracts (rank)	
rocedures (number)	4	Paying taxes (rank)	94	Score for enforcing contracts (0–100)	4
ime (days)	37	Score for paying taxes (0–100)	71.80	Time (days)	
ost (% of income per capita)	21.7	Payments (number per year)	14	Cost (% of claim value)	
eliability of supply and transparency of tariffs index (0–8)	6	Time (hours per year)	181	Quality of judicial processes index (0–18)	
egistering property (rank)	116	Total tax and contribution rate (% of profit) Postfiling index (0–100)	42.9 50.00	Resolving insolvency (rank)	
core for registering property (rank)	57.56	- ostining index (0=100)	20.00	Score for resolving insolvency (rank)	55
rocedures (number)	97.50			Time (years)	5.
ime (days)	35			Cost (% of estate)	3
ost (% of property value) Juality of land administration index (0–30)	4.3 12.5			Recovery rate (cents on the dollar) Strength of insolvency framework index (0–16)	

✓ Reform making it easier to do business

X Change making it more difficult to do business

	POLAND		OECD high income
	Ease of doing business rank (1–190)	33	Ease of doing business
	Starting a business (rank) Score for starting a business (0–100)	121 82.85	Getting credit (rank) Score for getting credit (0
	Procedures (number) Time (days)	5 37	Strength of legal rights in Depth of credit information
	Cost (% of income per capita)	11.8	Credit bureau coverage (
	Minimum capital (% of income per capita)	10.0	Credit registry coverage (
	Dealing with construction permits (rank)	40	Protecting minority in
	Score for dealing with construction permits (0–100) Procedures (number)	75.18 12	Score for protecting mino Extent of disclosure index
	Time (days)	153	Extent of director liability
	Cost (% of warehouse value) Building quality control index (0–15)	0.3 10.0	Ease of shareholder suits Extent of shareholder right
	Getting electricity (rank)	58	Extent of ownership and Extent of corporate transp
	Score for getting electricity (0–100)	81.35	
	Procedures (number) Time (days)	4 122	Paying taxes (rank) Score for paying taxes (0-
	Cost (% of income per capita)	17.3	Payments (number per ye
	Reliability of supply and transparency of tariffs index (0-8)	7	Time (hours per year) Total tax and contributior
	Registering property (rank)	41	Postfiling index (0–100)
	Score for registering property (0–100) Procedures (number)	76.09 6	
	Time (days)	33	
	Cost (% of property value) Quality of land administration index (0–30)	0.3 19.0	
	PORTUGAL	24	OECD high income
	Ease of doing business rank (1–190)	34	Ease of doing business
	Starting a business (rank) Score for starting a business (0–100)	57 90.89	Getting credit (rank) Score for getting credit (0
	Procedures (number) Time (days)	6 6.5	Strength of legal rights in Depth of credit information
	Cost (% of income per capita)	2.0	Credit bureau coverage (
	Minimum capital (% of income per capita)	0.0	Credit registry coverage (
	Dealing with construction permits (rank)	60 73,17	Protecting minority in
	Score for dealing with construction permits (0–100) Procedures (number)	14	Score for protecting mino Extent of disclosure index
	Time (days) Cost (% of warehouse value)	160 1.2	Extent of director liability Ease of shareholder suits
	Building quality control index (0–15)	11.0	Extent of shareholder righ
	Getting electricity (rank)	32	Extent of ownership and Extent of corporate transp
	Score for getting electricity (0–100) Procedures (number)	86.45 5	Paying taxes (rank)
	Time (days)	65	Score for paying taxes (0-
	Cost (% of income per capita) Reliability of supply and transparency of tariffs index (0–8)	34.5 8	Payments (number per ye Time (hours per year)
			Total tax and contribution
	Registering property (rank)	36	Postfiling index (0–100)
×		78.36	
×	Score for registering property (0–100) Procedures (number)	1	
x	Score for registering property (0-100)		
x	Score for registering property (0–100) Procedures (number) Time (days)	1 10	
×	Score for registering property (0–100) Procedures (number) Time (days) Cost (% of property value) Quality of land administration index (0–30) PUERTO RICO (U.S.)	1 10 7.3 20.0	Latin America & Car Ease of doing business
×	Score for registering property (0–100) Procedures (number) Time (days) Cost (% of property value) Quality of land administration index (0–30) PUERTO RICO (U.S.) Ease of doing business rank (1–190)	1 10 7.3 20.0 64	Ease of doing business
×	Score for registering property (0–100) Procedures (number) Time (days) Cost (% of property value) Quality of land administration index (0–30) PUERTO RICO (U.S.) Ease of doing business rank (1–190) Starting a business (rank) Score for starting a business (0–100)	1 10 7.3 20.0 64 53 91.23	Ease of doing business Getting credit (rank) Score for getting credit (0
×	Score for registering property (0–100) Procedures (number) Time (days) Cost (% of property value) Quality of land administration index (0–30) PUERTO RICO (U.S.) Ease of doing business rank (1–190) Starting a business (rank)	1 10 7.3 20.0 64 53	Ease of doing business Getting credit (rank) Score for getting credit (O Strength of legal rights in
×	Score for registering property (0–100) Procedures (number) Time (days) Cost (% of property value) Quality of land administration index (0–30) PUERTO RICO (U.S.) Ease of doing business rank (1–190) Starting a business (rank) Score for starting a business (0–100) Procedures (number) Time (days) Cost (% of income per capita)	1 10 7.3 20.0 64 53 91.23 6 5.5 1.3	Ease of doing business Getting credit (rank) Score for getting credit (0 Strength of legal rights in Depth of credit informatic Credit bureau coverage (⁶
×	Score for registering property (0–100) Procedures (number) Time (days) Cost (% of property value) Quality of land administration index (0–30) PUERTO RICO (U.S.) Ease of doing business rank (1–190) Starting a business (rank) Score for starting a business (0–100) Procedures (number) Time (days)	1 10 7.3 20.0 64 53 91.23 6 5.5 1.3 0.0	Ease of doing business Getting credit (rank) Score for getting credit (0 Strength of legal rights in Depth of credit informatic
×	Score for registering property (0–100) Procedures (number) Time (days) Cost (% of property value) Quality of land administration index (0–30) PUERTO RICO (U.S.) Ease of doing business rank (1–190) Starting a business (rank) Score for starting a business (0–100) Procedures (number) Time (days) Cost (% of income per capita) Minimum capital (% of income per capita) Dealing with construction permits (rank)	1 10 7.3 20.0 64 53 91.23 6 5.5 1.3 0.0 141	Ease of doing business Getting credit (rank) Score for getting credit (0 Strength of legal rights in Depth of credit informatic Credit bureau coverage (° Credit registry coverage (° Protecting minority in
×	Score for registering property (0–100) Procedures (number) Time (days) Cost (% of property value) Quality of land administration index (0–30) PUERTO RICO (U.S.) Ease of doing business rank (1–190) Starting a business (rank) Score for starting a business (0–100) Procedures (number) Time (days) Cost (% of income per capita) Minimum capital (% of income per capita) Dealing with construction permits (rank) Score for dealing with construction permits (0–100) Procedures (number) Frocedures (number)	1 10 7.3 20.0 64 53 91.23 6 5.5 1.3 0.0 141 59.38 22	Ease of doing business Getting credit (rank) Score for getting credit (Q Strength of legal rights in Depth of credit informatic Credit bureau coverage (° Credit preasure coverage (° Protecting minority in Score for protecting mino Extent of disclosure index
×	Score for registering property (0–100) Procedures (number) Time (days) Cost (% of property value) Quality of land administration index (0–30) PUERTO RICO (U.S.) Ease of doing business rank (1–190) Starting a business (rank) Score for starting a business (0–100) Procedures (number) Time (days) Cost (% of income per capita) Minimum capital (% of income per capita) Dealing with construction permits (nank) Score for dealing with construction permits (0–100) Procedures (number) Time (days) Cost (% of income per capita) Minimum capital (% of income per capita)	1 10 7.3 20.0 64 53 91.23 6 5.5 1.3 0.0 141 59.38 22 2165	Ease of doing business Getting credit (rank) Score for getting credit (0 Strength of legal rights in Depth of credit informatic Credit bureau coverage (° Credit registry coverage (° Protecting minority in Score for protecting mino Extent of disclosure index Extent of director liability
×	Score for registering property (0–100) Procedures (number) Time (days) Cost (% of property value) Quality of land administration index (0–30) PUERTO RICO (U.S.) Ease of doing business rank (1–190) Starting a business (rank) Score for starting a business (0–100) Procedures (number) Time (days) Cost (% of income per capita) Minimum capital (% of income per capita) Dealing with construction permits (rank) Score for dealing with construction permits (0–100) Procedures (number) Frocedures (number)	1 10 7.3 20.0 64 53 91.23 6 5.5 1.3 0.0 141 59.38 22	Ease of doing business Getting credit (rank) Score for getting credit (Q Strength of legal rights in Depth of credit informatic Credit bureau coverage (° Credit registry coverage (° Protecting minority in Score for protecting mino Extent of director liability Ease of shareholder suits Extent of shareholder suits
×	Score for registering property (0–100) Procedures (number) Time (days) Cost (% of property value) Quality of land administration index (0–30) PUERTO RICO (U.S.) Ease of doing business rank (1–190) Starting a business (0–100) Procedures (number) Time (days) Cost (% of income per capita) Minimum capital (% of income per capita) Dealing with construction permits (0–100) Procedures (number) Time (days) Cost (% of of warehouse value) Building quality control index (0–15) Getting electricity (rank)	1 10 7.3 20.0 64 53 91.23 6 5.5 1.3 0.0 141 59.38 22 165 6.9 12.0 88	Ease of doing business Getting credit (rank) Score for getting credit (0 Strength of legal rights in Depth of credit informatic Credit bureau coverage (° Credit registry coverage (° Protecting minority in Score for protecting mino Extent of disclosure index Extent of director liability Ease of shareholder suits
×	Score for registering property (0–100) Procedures (number) Time (days) Cost (% of property value) Quality of land administration index (0–30) PUERTO RICO (U.S.) Ease of doing business rank (1–190) Starting a business (rank) Score for starting a business (0–100) Procedures (number) Time (days) Cost (% of income per capita) Dealing with construction permits (0–100) Procedures (number) Time (days) Cost (% of warehouse value) Building quality control index (0–15) Getting electricity (rank) Score for getting electricity (0–100)	1 100 7.3 20.0 64 53 91.23 6 5.5 1.3 0.0 141 59.38 22 165 65 9 12.0 888 73.43	Ease of doing business Getting credit (rank) Score for getting credit (0 Strength of legal rights in Depth of credit informatic Credit bureau coverage (° Credit registry coverage (° Protecting minority in Score for protecting mino Extent of disclosure index Extent of director liability Ease of shareholder suits Extent of shareholder rigit Extent of ownership and Extent of corporate transp
×	Score for registering property (0–100) Procedures (number) Time (days) Cost (% of property value) Quality of land administration index (0–30) PUERTO RICO (U.S.) Ease of doing business rank (1–190) Starting a business (0–100) Procedures (number) Time (days) Cost (% of income per capita) Minimum capital (% of income per capita) Dealing with construction permits (nank) Score for dealing with construction permits (0–100) Procedures (number) Time (days) Cost (% of warehouse value) Building quality control index (0–15) Getting electricity (nank) Score for getting electricity (0–100) Procedures (number) Time (days)	1 10 7.3 20.0 64 53 91.23 6 5.5 1.3 0.0 141 59.38 22 165 6.9 12.0 88 73.43 5 32	Ease of doing business Getting credit (rank) Score for getting credit (0 Strength of legal rights in Depth of credit informatic Credit bureau coverage (° Credit registry coverage (° Protecting minority in Score for protecting mino Extent of disclosure index Extent of disclosure index Extent of disclosure index Extent of shareholder suits Extent of comparate transp Paying taxes (rank) Score for paying taxes (0-
×	Score for registering property (0–100) Procedures (number) Time (days) Cost (% of property value) Quality of land administration index (0–30) PUERTO RICO (U.S.) Ease of doing business rank (1–190) Starting a business (nank) Score for starting a business (0–100) Procedures (number) Time (days) Cost (% of income per capita) Minimum capital (% of income per capita) Dealing with construction permits (0–100) Procedures (number) Time (days) Cost (% of warehouse value) Building quality control index (0–15) Getting electricity (nank) Score for getting electricity (0–100) Procedures (number) Time (days) Cost (% of warehouse value) Building quality control index (0–15)	1 100 7.3 20.0 64 55 55 1.3 0.0 141 59.38 22 165 6.9 12.0 888 73.43 5	Ease of doing business Getting credit (rank) Score for getting credit (0 Strength of legal rights in Depth of credit informatic Credit bureau coverage (° Credit registry coverage (° Protecting minority in Score for protecting mino Extent of disclosure index Extent of disclosure index Extent of shareholder rigi Extent of shareholder suits Extent of comporate transp Paying taxes (rank) Score for paying taxes (0- Payments (number per ye
×	Score for registering property (0–100) Procedures (number) Time (days) Cost (% of property value) Quality of land administration index (0–30) PUERTO RICO (U.S.) Ease of doing business rank (1–190) Starting a business (0–100) Procedures (number) Time (days) Cost (% of income per capita) Minimum capital (% of income per capita) Dealing with construction permits (rank) Score for dealing with construction permits (0–100) Procedures (number) Time (days) Cost (% of warehouse value) Building quality control index (0–15) Getting electricity (rank) Score for getting electricity (0–100) Procedures (number) Time (days) Cost (% of income per capita)	1 10 7.3 20.0 64 53 91.23 6 5.5 1.3 0.0 141 59.38 22 165 6.9 12.0 88 73.43 532 351.9 3	Ease of doing business Getting credit (rank) Score for getting credit (0 Strength of legal rights in Depth of credit informatic Credit bureau coverage (° Credit registry coverage (° Protecting minority in Score for protecting mino Extent of disclosure index Extent of disclosure index Extent of director liability Ease of shareholder suits Extent of corporate transp extent of corporate transp Paying taxes (rank) Score for paying taxes (0- Payments (number per ye Time (hours per year) Total tax and contributior
×	Score for registering property (0–100) Procedures (number) Time (days) Cost (% of property value) Quality of land administration index (0–30) PUERTO RICO (U.S.) Ease of doing business rank (1–190) Starting a business (nank) Score for starting a business (0–100) Procedures (number) Time (days) Cost (% of income per capita) Minimum capital (% of income per capita) Dealing with construction permits (0–100) Procedures (number) Time (days) Cost (% of warehouse value) Building quality control index (0–15) Getting electricity (nank) Score for getting electricity (0–100) Procedures (number) Time (days) Cost (% of warehouse value) Building quality control index (0–15)	1 100 7.3 20.0 64 53 91.23 6 5.5 1.3 0.0 141 59.38 22 165 6.9 12.0 88 73.43 52 2351.9	Ease of doing business Getting credit (rank) Score for getting credit (0 Strength of legal rights in Depth of credit informatic Credit bureau coverage (° Credit registry coverage (° Protecting minority in Score for protecting mino Extent of disclosure index Extent of disclosure index Extent of disclosure index Extent of shareholder suits Extent of shareholder suits Extent of shareholder suits Extent of corporate transp Paying taxes (rank) Score for paying taxes (0 Payments (number per year)
×	Score for registering property (0–100) Procedures (number) Time (days) Cost (% of property value) Quality of land administration index (0–30) PUERTO RICO (U.S.) Ease of doing business rank (1–190) Starting a business (0–100) Procedures (number) Time (days) Cost (% of income per capita) Minimum capital (% of income per capita) Dealing with construction permits (rank) Score for dealing with construction permits (0–100) Procedures (number) Time (days) Cost (% of warehouse value) Building quality control index (0–15) Getting electricity (rank) Score for getting electricity (0–100) Procedures (number) Time (days) Cost (% of income per capita) Reliability of supply and transparency of tariffs index (0–8) Registering property (rank) Score for registering property (0–100) Procedures (number)	1 10 7.3 20.0 64 53 91.23 6 5.5 1.3 0.0 141 59.38 22 165 6.9 12.0 88 73.4 3 2 351.9 32 351.9 3 3 9 159 46.14 8	Ease of doing business Getting credit (rank) Score for getting credit (0 Strength of legal rights in Depth of credit informatic Credit bureau coverage (° Credit registry coverage (° Protecting minority in Score for protecting mino Extent of disclosure index Extent of disclosure index Extent of director liability Ease of shareholder suits Extent of corporate transp extent of corporate transp Paying taxes (rank) Score for paying taxes (0- Payments (number per ye Time (hours per year) Total tax and contributior
×	Score for registering property (0–100) Procedures (number) Time (days) Cost (% of property value) Quality of land administration index (0–30) PUERTO RICO (U.S.) Ease of doing business rank (1–190) Starting a business (rank) Score for starting a business (0–100) Procedures (number) Time (days) Cost (% of income per capita) Dealing with construction permits (0–100) Procedures (number) Time (days) Cost (% of worehouse value) Building quality control index (0–15) Getting electricity (rank) Score for desting value) Registering property (rank) Registering property (nak) Score for registering property (0–100) Procedures (number) Time (days) Cost (% of income per capita)	1 1 1 1 0 7.3 20.0 64 53 91.23 6 5.5 1.3 0.0 141 59.38 22 165 6.9 12.0 88 73.43 5 32 351 9 46.14 81 159 46.14 81 159 1.7	Ease of doing business Getting credit (rank) Score for getting credit (0 Strength of legal rights in Depth of credit informatic Credit bureau coverage (° Credit registry coverage (° Protecting minority in Score for protecting mino Extent of disclosure index Extent of disclosure index Extent of director liability Ease of shareholder suits Extent of corporate transp extent of corporate transp Paying taxes (rank) Score for paying taxes (0- Payments (number per ye Time (hours per year) Total tax and contributior
×	Score for registering property (0–100) Procedures (number) Time (days) Cost (% of property value) Quality of land administration index (0–30) PUERTO RICO (U.S.) Ease of doing business rank (1–190) Starting a business (rank) Score for starting a business (0–100) Procedures (number) Time (days) Cost (% of income per capita) Minimum capital (% of income per capita) Dealing with construction permits (rank) Score for dealing with construction permits (0–100) Procedures (number) Time (days) Cost (% of warehouse value) Building quality control index (0–15) Getting electricity (rank) Score for getting electricity (0–100) Procedures (number) Time (days) Cost (% of income per capita) Reliability of supply and transparency of tariffs index (0–8) Registering property (rank) Score for registering property (0–100) Procedures (number) Time (days)	1 100 7.3 20.0 64 5.3 91.23 6.5 5.5 1.3 0.0 141 59.38 22 165 6.5 12.0 88 73.43 52 351.9 32 351.9 3 3 159 46.14 8 149	Ease of doing business Getting credit (rank) Score for getting credit (0 Strength of legal rights in Depth of credit informatic Credit bureau coverage (° Credit registry coverage (° Protecting minority in Score for protecting mino Extent of disclosure index Extent of disclosure index Extent of director liability Ease of shareholder suits Extent of corporate transp extent of corporate transp Paying taxes (rank) Score for paying taxes (0- Payments (number per ye Time (hours per year) Total tax and contributior

OECD high income Ease of doing business score (0–100)	76.95	
Getting credit (rank)	32	
Score for getting credit (0–100)	75.00	
Strength of legal rights index (0–12) Depth of credit information index (0–8)	7 8	
Credit bureau coverage (% of adults)	98.1	
Credit registry coverage (% of adults)	0.0	
Protecting minority investors (rank)	57	
Score for protecting minority investors (0–100) Extent of disclosure index (0–10)	61.67 7	
Extent of director liability index (0-10)	2	
Ease of shareholder suits index (0–10) Extent of shareholder rights index (0–10)	9 6	
Extent of ownership and control index (0–10)	5	
Extent of corporate transparency index (0–10)	8	
\$ Paying taxes (rank)	69 76.49	
Score for paying taxes (0–100) Payments (number per year)	70.49	
Time (hours per year) Total tax and contribution rate (% of profit)	334 40.7	
Postfiling index (0–100)	77.36	
OECD high income Ease of doing business score (0–100)	76.55	
Getting credit (rank)	112	
Score for getting credit (0–100)	45.00	
Strength of legal rights index (0–12) Depth of credit information index (0–8)	2 7	
Credit bureau coverage (% of adults)	7.9	
Credit registry coverage (% of adults)	100.0	
Protecting minority investors (rank)	64	
Score for protecting minority investors (0–100) Extent of disclosure index (0–10)	60.00 6	
Extent of director liability index (0-10)	5	
Ease of shareholder suits index (0–10) Extent of shareholder rights index (0–10)	7 4	
Extent of ownership and control index (0–10)	6	
Extent of corporate transparency index (0–10)	8	
Paying taxes (rank)	39	
Score for paying taxes (0–100) Payments (number per year)	83.75 8	
Time (hours per year)	243	
Total tax and contribution rate (% of profit) Postfiling index (0–100)	39.8 92.71	
Latin America 8 Cavibbaan		
Latin America & Caribbean Ease of doing business score (0–100)	69.46	
Getting credit (rank)	3	
Score for getting credit (0-100)	95.00	
Strength of legal rights index (0–12) Depth of credit information index (0–8)	12 7	
Credit bureau coverage (% of adults)	100.0	
Credit registry coverage (% of adults)	0.0	
Protecting minority investors (rank)	110	
Score for protecting minority investors (0–100) Extent of disclosure index (0–10)	50.00 7	
Extent of director liability index (0–10) Ease of shareholder suits index (0–10)	6 8	
Extent of shareholder rights index (0–10)	1	
Extent of ownership and control index (0–10)	2 6	
Extent of corporate transparency index (0–10)		
Paying taxes (rank) Score for paying taxes (0–100)	162 52.42	
Payments (number per year)	16	
Time (hours per year) Total tax and contribution rate (% of profit)	218 63.4	
Postfiling index (0–100)	13.76	

asie	r to do business X Change making it more difficu	
	GNI per capita (US\$) Population	12,710 37,975,841
	Trading across borders (rank) Score for trading across borders (0–100)	1 100.00
	Time to export Documentary compliance (hours)	100.00
	Border compliance (hours) Cost to export	0
	Documentary compliance (US\$) Border compliance (US\$)	0
	Time to import Documentary compliance (hours)	1
	Border compliance (hours) Cost to import	0
	Documentary compliance (US\$) Border compliance (US\$)	0 0
r	Enforcing contracts (rank)	53
	Score for enforcing contracts (0–100) Time (days)	64.36 685
	Cost (% of claim value) Quality of judicial processes index (0–18)	19.4 11.0
	Resolving insolvency (rank)	25
	Score for resolving insolvency (0–100) Time (years)	76.48 3.0
	Cost (% of estate) Recovery rate (cents on the dollar)	15.0 60.8
	Strength of insolvency framework index (0–16)	14.0
	GNI per capita (US\$) Population	19,820 10,293,718
	Trading across borders (rank)	100.00
	Score for trading across borders (0–100) <i>Time to export</i> Documentary compliance (hours)	100.00
	Border compliance (hours)	0
	Cost to export Documentary compliance (US\$)	0
	Border compliance (US\$) Time to import	0
	Documentary compliance (hours) Border compliance (hours)	1 0
	Cost to import Documentary compliance (US\$)	0
	Border compliance (US\$)	0
	Enforcing contracts (rank) Score for enforcing contracts (0–100)	35 67.91
	Time (days) Cost (% of claim value)	755 17.2
	Quality of judicial processes index (0–18) Resolving insolvency (rank)	13.5
	Score for resolving insolvency (0–100) Time (years)	80.01 3.0
	Cost (% of estate)	9.0
	Recovery rate (cents on the dollar) Strength of insolvency framework index (0–16)	64.5 14.5
	GNI per capita (US\$) Population	19,269 3,337,177
	Trading across borders (rank)	67
	Score for trading across borders (0–100) Time to export	81.86
	Documentary compliance (hours) Border compliance (hours)	2 48
	Cost to export Documentary compliance (US\$)	75
	Border compliance (US\$) Time to import	386
	Documentary compliance (hours) Border compliance (hours)	2 48
	Cost to import Documentary compliance (US\$)	75
	Border compliance (US\$)	386
~	Enforcing contracts (rank) Score for enforcing contracts (0–100)	63 61.82
	Time (days) Cost (% of claim value)	630 30.2
	Quality of judicial processes index (0–18)	11.0
	Resolving insolvency (rank) Score for resolving insolvency (0–100)	10 83.32
	Time (years) Cost (% of estate)	2.5 11.0
	Recovery rate (cents on the dollar) Strength of insolvency framework index (0–16)	67.7 15.0
	stengal of insolvency numework index (0-10)	17.0

QATAR Ease of doing business rank (1–190)	83	Middle East & North Africa Ease of doing business score (0–100)	65.89	GNI per capita (US\$) Population	61,0 2,639,2
Starting a business (rank)	84	 Getting credit (rank) 	124	Trading across borders (rank)	
Score for starting a business (0–100)	87.67	Score for getting credit (0–100)	40.00	Score for trading across borders (0–100)	71.
Procedures (number)	7.5	Strength of legal rights index (0-12)	1	Time to export	
Time (days)	8	Depth of credit information index (0-8)	7	Documentary compliance (hours)	
Cost (% of income per capita)	7.1	Credit bureau coverage (% of adults)	0.0	Border compliance (hours)	
Minimum capital (% of income per capita)	0.0	Credit registry coverage (% of adults)	28.2	Cost to export	
	20	Protostino minerita incontene (m. 1)	170	Documentary compliance (US\$)	1
Dealing with construction permits (rank) Score for dealing with construction permits (0–100)	20 79.16	Protecting minority investors (rank) Score for protecting minority investors (0–100)	178 28.33	Border compliance (US\$) Time to import	3
Procedures (number)	16	Extent of disclosure index (0–10)	20.33	Documentary compliance (hours)	
Time (days)	58	Extent of director liability index (0–10)	2	Border compliance (hours)	
Cost (% of warehouse value)	2.0	Ease of shareholder suits index (0–10)	2	Cost to import	
Building quality control index (0–15)	12.0	Extent of shareholder rights index (0–10)	4	Documentary compliance (US\$)	2
		Extent of ownership and control index (0–10)	2	Border compliance (US\$)	5
Getting electricity (rank)	69	Extent of corporate transparency index (0–10)	5		
Score for getting electricity (0–100) Procedures (number)	78.59 4	Paying taxes (rank)	2	Enforcing contracts (rank) Score for enforcing contracts (0–100)	1
Time (days)	90	Score for paying taxes (0–100)	99.44	Time (days)	52
Cost (% of income per capita)	12.5	Payments (number per year)	4	Cost (% of claim value)	2
Reliability of supply and transparency of tariffs index (0–8)	5	Time (hours per year)	41	Quality of judicial processes index (0–18)	-
······································		Total tax and contribution rate (% of profit)	11.3		
Registering property (rank)	20	Postfiling index (0–100)	not applicable	Resolving insolvency (rank)	1
Score for registering property (0–100)	83.27			Score for resolving insolvency (0-100)	38
Procedures (number)	6			Time (years)	
Time (days)	12			Cost (% of estate)	2
Cost (% of property value)	0.3			Recovery rate (cents on the dollar)	3
Quality of land administration index (0–30)	24.5			Strength of insolvency framework index (0–16)	
ROMANIA	5.0	Europe & Central Asia	70.00	GNI per capita (US\$)	9,9
Ease of doing business rank (1–190)	52	Ease of doing business score (0–100)	72.30	Population	19,586,5
Starting a business (rank)	111	Getting credit (rank)	22	Trading across borders (rank)	100
Score for starting a business (0–100)	83.90	Score for getting credit (0–100)	80.00	Score for trading across borders (0–100)	100
Procedures (number)	6 35	Strength of legal rights index (0–12) Depth of credit information index (0–8)	9 7	Time to export	
Time (days) Cost (% of income per capita)	35 0.4	Credit bureau coverage (% of adults)	55.7	Documentary compliance (hours) Border compliance (hours)	
Minimum capital (% of income per capita)	0.4	Credit buleau coverage (% of adults) Credit registry coverage (% of adults)	18.3	Cost to export	
annihum cupital (70 of meome per cupita)	0.5	creatingship coverage (no or addits)	10.5	Documentary compliance (US\$)	
Dealing with construction permits (rank)	146	Protecting minority investors (rank)	64	Border compliance (US\$)	
Score for dealing with construction permits (0–100)	58.20	Score for protecting minority investors (0–100)	60.00	Time to import	
Procedures (number)	24	Extent of disclosure index (0-10)	9	Documentary compliance (hours)	
Time (days)	260	Extent of director liability index (0–10)	4	Border compliance (hours)	
Cost (% of warehouse value)	2.1	Ease of shareholder suits index (0–10)	5	Cost to import	
Building quality control index (0–15)	13.0	Extent of shareholder rights index (0–10)	6	Documentary compliance (US\$)	
	154	Extent of ownership and control index (0–10)	5 7	Border compliance (US\$)	
Getting electricity (rank) Score for getting electricity (0–100)	154 53.53	Extent of corporate transparency index (0–10)	/	Enforcing contracts (rank)	
Procedures (number)	9	Paying taxes (rank)	49	Score for enforcing contracts (0–100)	72
Time (days)	174	Score for paying taxes (0–100)	80.30	Time (days)	
Cost (% of income per capita)	449.7	Payments (number per year)	14	Cost (% of claim value)	2
Reliability of supply and transparency of tariffs index (0–8)	7	Time (hours per year)	163	Quality of judicial processes index (0-18)	1
		Total tax and contribution rate (% of profit)	40.0		
Registering property (rank)	44	Postfiling index (0–100)	76.82	Resolving insolvency (rank)	
Score for registering property (0–100)	74.96			Score for resolving insolvency (0–100)	59
Procedures (number)	6			Time (years)	
Time (days) Cost (% of property value)	14.5 1.3			Cost (% of estate) Recovery rate (cents on the dollar)	1
Quality of land administration index (0–30)	17.0			Strength of insolvency framework index (0–16)	- 1
RUSSIAN FEDERATION	17.0	Europa & Captral Asia			
Ease of doing business rank (1–190)	31	Europe & Central Asia Ease of doing business score (0–100)	77.37	GNI per capita (US\$) Population	9,2 144,495,0
Starting a business (rank)	32	Getting credit (rank)	22	 Trading across borders (rank) 	
Score for starting a business (0–100)	93.04	Score for getting credit (0–100)	80.00	Score for trading across borders (0–100)	7
Procedures (number)	4	Strength of legal rights index (0-12)	9	Time to export	
ïme (days)	10.1	Depth of credit information index (0-8)	7	Documentary compliance (hours)	
Ost (% of income per capita)	1.1	Credit bureau coverage (% of adults)	88.0	Border compliance (hours)	
/inimum capital (% of income per capita)	0.0	Credit registry coverage (% of adults)	0.0	Cost to export	
				Documentary compliance (US\$)	
Dealing with construction permits (rank)	48	Protecting minority investors (rank)	57	Border compliance (US\$)	
core for dealing with construction permits (0–100) rocedures (number)	74.61	Score for protecting minority investors (0–100)	61.67	Time to import	
ime (days)	15.1 193.8	Extent of disclosure index (0–10) Extent of director liability index (0–10)	6 2	Documentary compliance (hours) Border compliance (hours)	
Cost (% of warehouse value)	1.2	Ease of shareholder suits index (0–10)	7	Cost to import	
Building quality control index (0–15)	14.0	Extent of shareholder rights index (0–10)	, 9	Documentary compliance (US\$)	1
		Extent of ownership and control index (0–10)	5	Border compliance (US\$)	5
Getting electricity (rank)	12	Extent of corporate transparency index (0-10)	8	•	
core for getting electricity (0–100)	94.00			Enforcing contracts (rank)	
rocedures (number)	2	 Paying taxes (rank) 	53	Score for enforcing contracts (0–100)	7.
Time (days)	73	Score for paying taxes (0–100)	79.77	Time (days)	
Cost (% of income per capita)	5.7	Payments (number per year)	7	Cost (% of claim value)	
Reliability of supply and transparency of tariffs index (0–8)	8	Time (hours per year) Total tax and contribution rate (% of profit)	168 46.3	Quality of judicial processes index (0–18)	
Registering property (rank)	12	Postfiling index (0–100)	73.14	Resolving insolvency (rank)	
core for registering property (0–100)	88.74	i osaning index (o 100)	15.14	Score for resolving insolvency (0–100)	58
Procedures (number)	4			Time (years)	
Time (days)	13			Cost (% of estate)	
Cost (% of property value)	0.1			Recovery rate (cents on the dollar)	4

	RWANDA ase of doing business rank (1–190)	29	Su Eas
	tarting a business (rank)	51	🖌 Get
	core for starting a business (0–100) rocedures (number)	91.39 5	Sco Stre
	ime (days) Cost (% of income per capita)	4 14.8	Dep Cre
	finimum capital (% of income per capita)	0.0	Cre
	Dealing with construction permits (rank)	106	Pro
	core for dealing with construction permits (0–100) rocedures (number)	67.01 15	Sco Exte
	ime (days) ost (% of warehouse value)	113 12.0	Exte Eas
	uilding quality control index (0–15)	14.0	Exte Exte
	Setting electricity (rank) core for getting electricity (0–100)	68 78.72	Exte
P	rocedures (number)	4	Pay
	ime (days) Tost (% of income per capita)	30 2,083.3	Sco Pay
	eliability of supply and transparency of tariffs index (0–8)	5	Tim Tota
	Registering property (rank)	2 93.70	Pos
F	core for registering property (0–100) rocedures (number)	3	
	ime (days) ost (% of property value)	7 0.1	
(Quality of land administration index (0–30)	28.5	
	SAMOA ase of doing business rank (1–190)	90	Ea: Eas
	tarting a business (rank)	41	Ge
	core for starting a business (0–100) rocedures (number)	92.56 4	Sco Stre
T	ime (days)	9	Dep
	ost (% of income per capita) Ainimum capital (% of income per capita)	7.2 0.0	Cre Cre
۵	Dealing with construction permits (rank)	90	Pro
	core for dealing with construction permits (0–100) rocedures (number)	68.70 18	Sco Exte
T	ime (days)	58	Exte
	Cost (% of warehouse value) uilding quality control index (0–15)	0.8 6.0	Eas Exte
(Getting electricity (rank)	65	Exte Exte
	core for getting electricity (0–100) rocedures (number)	79.70 4	Pay
T	ime (days)	34	Sco
	cost (% of income per capita) leliability of supply and transparency of tariffs index (0–8)	615.1 4	Pay Tim
F	tegistering property (rank)	65	Tota Pos
	core for registering property (0–100) rocedures (number)	69.51 5	
T	ime (days)	15	
	Cost (% of property value) Quality of land administration index (0–30)	3.8 13.0	
5	SAN MARINO ase of doing business rank (1–190)	88	Eur
	itarting a business (rank)	113	V Ge
S	core for starting a business (0-100)	83.71	Sco
	rocedures (number) ime (days)	8 12.5	Stre Dep
	lost (% of income per capita) Ainimum capital (% of income per capita)	9.0 29.8	Cre Cre
	• • • • •		
	Dealing with construction permits (rank) core for dealing with construction permits (0–100)	72 71.33	Pro Sco
	rocedures (number) ime (days)	15 145.5	Ext Ext
	ine (ddys)	5.4	Eas
T (ost (% of warehouse value)		
T C E	uilding quality control index (0–15)	13.0	Exte
T C E			
T C E F	wilding quality control index (0–15) Setting electricity (rank) core for getting electricity (0–100) rocedures (number)	13.0 18 90.63 3	Exte Exte Pay
T C S F T C	wilding quality control index (0–15) setting electricity (rank) core for getting electricity (0–100) rocedures (number) ime (days) sost (% of income per capita)	13.0 18 90.63 3 45 59.0	Exte Exte Pay Sco Pay
T C E F T C	wilding quality control index (0–15) Setting electricity (rank) core for getting electricity (0–100) rocedures (number) ime (days)	13.0 18 90.63 3 45	Externa Extern
T C F T C F	wilding quality control index (0–15) Setting electricity (rank) core for getting electricity (0–100) rocedures (number) ime (days) cost (% of income per capita) leliability of supply and transparency of tariffs index (0–8) Registering property (rank)	13.0 18 90.63 3 45 59.0 6 101	Exte Exte Sco Pay Tim
T C S F T C F F F	wilding quality control index (0–15) Setting electricity (rank) core for getting electricity (0–100) trocedures (number) ime (days) cost (% of income per capita) eliability of supply and transparency of tariffs index (0–8) Registering property (rank) core for registering property (0–100) trocedures (number)	13.0 18 90.63 3 45 59.0 6 101 61.52 9	Exte Exte Pay Sco Pay Tim Tota
T C S F T C F F S F T T	wilding quality control index (0–15) Setting electricity (rank) core for getting electricity (0–100) rocedures (number) ime (days) sot (% of income per capita) teliability of supply and transparency of tariffs index (0–8) tegistering property (rank) core for registering property (0–100)	13.0 18 90.63 3 45 59.0 6 101 61.52	Exte Exte Sco Pay Tim Tota

	Sub-Saharan Africa		
	Ease of doing business score (0–100)	77.88	
,	Getting credit (rank)	3	
	Score for getting credit (0–100)	95.00	1
	Strength of legal rights index (0–12)	11	
	Depth of credit information index (0-8)	8	
	Credit bureau coverage (% of adults)	20.1	
	Credit registry coverage (% of adults)	9.2	
	Protecting minority investors (rank)	14	
	Score for protecting minority investors (0–100)	76.67	
	Extent of disclosure index (0-10)	8	
	Extent of director liability index (0-10)	9	
	Ease of shareholder suits index (0–10)	5	
	Extent of shareholder rights index (0–10) Extent of ownership and control index (0–10)	8 9	
	Extent of corporate transparency index (0–10)	7	
	Paying taxes (rank)	35	
	Score for paying taxes (0–100)	84.55	
	Payments (number per year) Time (hours per year)	8 95.5	
	Total tax and contribution rate (% of profit)	33.2	
	Postfiling index (0–100)	63.68	
	East Asia & Pacific		
	Ease of doing business score (0–100)	63.77	
	Getting credit (rank)	112	
	Score for getting credit (0–100)	45.00	
	Strength of legal rights index (0–12)	9	
	Depth of credit information index (0-8)	0	
	Credit bureau coverage (% of adults)	0.0	
	Credit registry coverage (% of adults)	0.0	
	Protecting minority investors (rank)	83	
	Score for protecting minority investors (0–100)	56.67	
	Extent of disclosure index (0–10)	50.07	
	Extent of director liability index (0-10)	6	
	Ease of shareholder suits index (0–10)	9	
	Extent of shareholder rights index (0–10)	8	
	Extent of ownership and control index (0–10) Extent of corporate transparency index (0–10)	3	
	Extent of corporate transparency index (o=10)	J	
	Paying taxes (rank)	74	
	Score for paying taxes (0–100)	75.71	
	Payments (number per year)	37	
	Time (hours per year)	224	
	Total tax and contribution rate (% of profit) Postfiling index (0–100)	19.3 86.55	
	Postning index (0–100)	00.00	
	Europe & Central Asia		
	Ease of doing business score (0–100)	64.74	
,	Getting credit (rank)	144	
	Score for getting credit (0–100)	30.00	
	Strength of legal rights index (0–12)	1	
	Depth of credit information index (0-8)	5	
	Credit bureau coverage (% of adults)	0.0	
	Credit registry coverage (% of adults)	80.1	
	Protostina minority investors (real)	177	
	Protecting minority investors (rank) Score for protecting minority investors (0–100)	30.00	
	Extent of disclosure index (0–10)	30.00	
	Extent of director liability index (0-10)	2	
	Ease of shareholder suits index (0–10)	8	
	Extent of shareholder rights index (0–10)	3	
	Extent of ownership and control index (0–10)	1	
	Extent of corporate transparency index (0–10)	1	
	Paying taxes (rank)	42	
	Score for paying taxes (0–100)	82.32	
	Payments (number per year)	18	
	Time (hours per year)	52	
	Total tax and contribution rate (% of profit)	35.4	
	Postfiling index (0–100)	67.80	

asie	r to do business X Change making it more difficult	to do business
	GNI per capita (US\$) Population	720 12,208,407
~	Trading across borders (rank) Score for trading across borders (0–100)	88 74.98
	Time to export Documentary compliance (hours) Border compliance (hours) Cost to export	30 83
	Documentary compliance (US\$) Border compliance (US\$) Time to import	110 183
	Documentary compliance (hours) Border compliance (hours) <i>Cost to import</i>	48 74
	Documentary compliance (US\$) Border compliance (US\$)	121 282
~	Enforcing contracts (rank) Score for enforcing contracts (0–100)	78 59.54
	Time (days)	230
	Cost (% of claim value) Quality of judicial processes index (0–18)	82.7 14.5
~	Resolving insolvency (rank) Score for resolving insolvency (0–100)	58 57.20
	Time (years)	2.5
	Cost (% of estate) Recovery rate (cents on the dollar)	29.0 19.2
	Strength of insolvency framework index (0–16)	15.0
	GNI per capita (US\$) Population	4,100 196,440
	Trading across borders (rank)	151
	Score for trading across borders (0–100) <i>Time to export</i> Documentary compliance (hours)	57.81 24
	Border compliance (hours) Cost to export Documentary compliance (US\$)	51 180
	Border compliance (US\$) Time to import	1,400
	Documentary compliance (hours) Border compliance (hours) Cost to import	25 84
	Documentary compliance (US\$) Border compliance (US\$)	230 900
	Enforcing contracts (rank) Score for enforcing contracts (0–100)	86 58.59
	Time (days) Cost (% of claim value) Quality of judicial processes index (0–18)	455 24.4 5.5
	Resolving insolvency (rank) Score for resolving insolvency (0–100)	140 33.45
	Time (years) Cost (% of estate)	2.0 38.0
	Recovery rate (cents on the dollar)	18.6
	Strength of insolvency framework index (0–16)	7.5
	GNI per capita (US\$) Population	48,211 33,400
	Trading across borders (rank)	20
	Score for trading across borders (0–100) <i>Time to export</i> Documentary compliance (hours)	97.48 1
	Border compliance (hours) Cost to export	0
	Documentary compliance (US\$) Border compliance (US\$) Time to import	0 0
	Documentary compliance (hours) Border compliance (hours)	3 4
	Cost to import Documentary compliance (US\$) Border compliance (US\$)	100 50
	Enforcing contracts (rank) Score for enforcing contracts (0–100)	82 59.25
	Time (days) Cost (% of claim value) Quality of judicial processes index (0–18)	575 13.9 5.5
	Resolving insolvency (rank) Score for resolving insolvency (0–100)	105 41.19
	Time (years)	2.3
	Cost (% of estate) Recovery rate (cents on the dollar) Strength of insolvency framework index (0–16)	5.0 50.4 4.5

SÃO TOMÉ AND PRÍNCIPE Ease of doing business rank (1–190)	170	Sub-Saharan Africa Ease of doing business score (0–100)
Starting a business (rank)	148	Getting credit (rank)
Score for starting a business (0–100)	78.32	Score for getting credit (0–100)
Procedures (number) Time (days)	6 7	Strength of legal rights index (0–12) Depth of credit information index (0–8)
Cost (% of income per capita)	12.3	Credit bureau coverage (% of adults)
Minimum capital (% of income per capita)	178.5	Credit registry coverage (% of adults)
Dealing with construction permits (rank)	111	Protecting minority investors (rank)
Score for dealing with construction permits (0–100) Procedures (number)	66.64 16	Score for protecting minority investors (0–10 Extent of disclosure index (0–10)
Time (days)	67	Extent of director liability index (0–10)
Cost (% of warehouse value)	2.2	Ease of shareholder suits index (0–10)
Building quality control index (0–15)	5.0	Extent of shareholder rights index (0–10) Extent of ownership and control index (0–10
Getting electricity (rank) Score for getting electricity (0–100)	125	Extent of corporate transparency index (0-1)
Procedures (number)	4	Paying taxes (rank)
Time (days)	89	Score for paying taxes (0–100)
Cost (% of income per capita) Reliability of supply and transparency of tariffs index (0–8)	362.3 0	Payments (number per year) Time (hours per year)
	170	Total tax and contribution rate (% of profit)
Registering property (rank) Score for registering property (0–100)	173 41.08	Postfiling index (0–100)
Procedures (number)	41.08	
Time (days)	52	
Cost (% of property value) Quality of land administration index (0–30)	10.2 4.5	
SAUDI ARABIA		Middle East & North Africa
Ease of doing business rank (1–190)	92	Ease of doing business score (0–100)
Starting a business (rank)	141	Getting credit (rank)
Score for starting a business (0–100) Procedures (number)	80.07 11	Score for getting credit (0–100) Strength of legal rights index (0–12)
Time (days)	18	Depth of credit information index (0–12)
Cost (% of income per capita)	6.6	Credit bureau coverage (% of adults)
Ainimum capital (% of income per capita)	0.0	Credit registry coverage (% of adults)
Dealing with construction permits (rank) Score for dealing with construction permits (0–100)	36 75.71	 Protecting minority investors (rank) Score for protecting minority investors (0–10)
Procedures (number)	17	Extent of disclosure index (0–10)
ime (days)	91.5	Extent of director liability index (0–10)
Cost (% of warehouse value) 3uilding quality control index (0—15)	2.1 12.0	Ease of shareholder suits index (0–10) Extent of shareholder rights index (0–10)
		Extent of ownership and control index (0–10
Getting electricity (rank) Score for getting electricity (0–100)	64 79.89	Extent of corporate transparency index (0–10
Procedures (number)	5	Paying taxes (rank)
Time (days) Cost (% of income per capita)	68 31.2	Score for paying taxes (0–100) Payments (number per year)
Reliability of supply and transparency of tariffs index (0–8)	6	Time (hours per year)
enistering property (conk)	24	Total tax and contribution rate (% of profit)
Registering property (rank) score for registering property (0–100)	81.61	Postfiling index (0–100)
Procedures (number)	2	
Time (days) Cost (% of property value)	1.5 0.0	
Quality of land administration index (0–30)	10.5	
Quality of land daministration mack (or 50)	10.5	
SENEGAL		Sub-Saharan Africa
SENEGAL Ease of doing business rank (1–190)	141	Ease of doing business score (0–100)
SENEGAL Ease of doing business rank (1–190) Starting a business (rank)	141 64	Ease of doing business score (0–100) Getting credit (rank)
SENEGAL Ease of doing business rank (1–190) Starting a business (rank) Score for starting a business (0–100) Procedures (number)	141	Ease of doing business score (0–100)
SENEGAL Ease of doing business rank (1–190) Starting a business (rank) Score for starting a business (0–100) Procedures (number) Time (days)	141 64 89.94 4 6	Ease of doing business score (0–100) Getting credit (rank) Score for getting credit (0–100) Strength of legal rights index (0–12) Depth of credit information index (0–8)
SENEGAL Ease of doing business rank (1–190) Starting a business (rank) Score for starting a business (0–100) Procedures (number) Time (days) Cost (% of income per capita)	141 64 89.94 4 6 32.0	Ease of doing business score (0–100) Getting credit (rank) Score for getting credit (0–100) Strength of legal rights index (0–12) Depth of credit information index (0–8) Credit bureau coverage (% of adults)
SENECAL Ease of doing business rank (1–190) Starting a business (rank) Score for starting a business (0–100) Procedures (number) Time (days) Cost (% of income per capita) Winimum capital (% of income per capita)	141 64 89.94 4 6 32.0 4.3	Ease of doing business score (0–100) Getting credit (rank) Score for getting credit (0–100) Strength of legal rights index (0–12) Depth of credit information index (0–8) Credit bureau coverage (% of adults) Credit registry coverage (% of adults)
SENEGAL Ease of doing business rank (1–190) Starting a business (rank) Score for starting a business (0–100) Procedures (number) Time (days) Cost (% of income per capita) Minimum capital (% of income per capita) Dealing with construction permits (rank)	141 64 89.94 4 6 32.0 4.3 140	Ease of doing business score (0–100) Getting credit (rank) Score for getting credit (0–100) Strength of legal rights index (0–12) Depth of credit information index (0–8) Credit bureau coverage (% of adults) Credit registry coverage (% of adults) Protecting minority investors (rank)
SENEGAL Ease of doing business rank (1–190) Starting a business (rank) Score for starting a business (0–100) Procedures (number) Time (days) Cost (% of income per capita) Minimum capital (% of income per capita) Dealing with construction permits (rank) Score for dealing with construction permits (o–100) Procedures (number)	141 64 89.94 4 6 32.0 4.3 140 59.60 14	Ease of doing business score (0–100) Getting credit (rank) Score for getting credit (0–100) Strength of legal rights index (0–12) Depth of credit information index (0–8) Credit bureau coverage (% of adults) Credit registry coverage (% of adults) Score for protecting minority investors (rank) Score for protecting minority investors (0–10)
SENEGAL Ease of doing business rank (1–190) Starting a business (rank) Score for starting a business (0–100) Procedures (number) Time (days) Cost (% of income per capita) Minimum capital (% of income per capita) Dealing with construction permits (rank) Score for dealing with construction permits (0–100) Procedures (number) Time (days)	141 64 89.94 6 32.0 4.3 140 59.60 14 177	Ease of doing business score (0–100) Getting credit (rank) Score for getting credit (0–100) Strength of legal rights index (0–12) Depth of credit information index (0–8) Credit bureau coverage (% of adults) Credit registry coverage (% of adults) Protecting minority investors (rank) Score for protecting minority investors (0–10) Extent of disclosure index (0–10) Extent of director liability index (0–10)
SENEGAL Ease of doing business rank (1–190) Starting a business (rank) Score for starting a business (0–100) Procedures (number) Time (days) Cost (% of income per capita) Minimum capital (% of income per capita) Dealing with construction permits (rank) Score for dealing with construction permits (0–100) Procedures (number) Time (days) Cost (% of warehouse value)	141 64 89.94 4 6 32.0 4.3 140 59.60 14 177 9.8	Ease of doing business score (0–100) Getting credit (rank) Score for getting credit (0–100) Strength of legal rights index (0–12) Depth of credit information index (0–8) Credit bureau coverage (% of adults) Credit registry coverage (% of adults) Protecting minority investors (rank) Score for protecting minority investors (rank) Score for science index (0–10) Extent of disclosure index (0–10) Ease of shareholder suits index (0–10)
SENEGAL Ease of doing business rank (1–190) Starting a business (rank) Score for starting a business (0–100) Procedures (number) Time (days) Cost (% of income per capita) Minimum capital (% of income per capita) Dealing with construction permits (rank) Score for dealing with construction permits (0–100) Procedures (number) Time (days) Cost (% of warehouse value) Building quality control index (0–15)	141 64 89.94 4 6 32.0 4.3 140 59.60 14 177 9.8 10.0	Ease of doing business score (0-100) Getting credit (rank) Score for getting credit (0-100) Strength of legal rights index (0-12) Depth of credit information index (0-8) Credit bureau coverage (% of adults) Credit registry coverage (% of adults) Protecting minority investors (rank) Score for protecting minority investors (0-10) Extent of disclosure index (0-10) Extent of director liability index (0-10) Extent of shareholder suits index (0-10) Extent of somership and control index (0-10)
SENEGAL Ease of doing business rank (1–190) Starting a business (rank) Score for starting a business (0–100) Procedures (number) Time (days) Cost (% of income per capita) Minimum capital (% of income per capita) Dealing with construction permits (rank) Score for dealing with construction permits (0–100) Procedures (number) Time (days) Cost (% of warehouse value) Building quality control index (0–15) Getting electricity (rank)	141 64 89.94 4 6 32.0 4.3 140 59.60 14 177 9.8 10.0 127	Ease of doing business score (0-100) Getting credit (rank) Score for getting credit (0-100) Strength of legal rights index (0-12) Depth of credit information index (0-8) Credit bureau coverage (% of adults) Credit registry coverage (% of adults) Protecting minority investors (rank) Score for protecting minority investors (0-10) Extent of disclosure index (0-10) Extent of director liability index (0-10) Extent of shareholder suits index (0-10) Extent of somership and control index (0-10)
SENEGAL Ease of doing business rank (1–190) Starting a business (rank) Score for starting a business (0–100) Procedures (number) Time (days) Cost (% of income per capita) Minimum capital (% of income per capita) Dealing with construction permits (rank) Score for dealing with construction permits (0–100) Procedures (number) Time (days) Cost (% of warehouse value) Building quality control index (0–15) Getting electricity (rank) Score for getting electricity (0–100)	141 64 89.94 4 6 32.0 4.3 140 59.60 14 177 9.8 10.0	Ease of doing business score (0–100) Getting credit (rank) Score for getting credit (0–100) Strength of legal rights index (0–12) Depth of credit information index (0–12) Depth of credit information index (0–12) Credit bureau coverage (% of adults) Credit registry coverage (% of adults) Protecting minority investors (rank) Score for protecting minority investors (0–10) Extent of disclosure index (0–10) Extent of disclosure index (0–10) Extent of disclosure index (0–10) Extent of shareholder suits index (0–10) Extent of shareholder sits index (0–10) Extent of overship and control index (0–10)
SENEGAL Ease of doing business rank (1–190) Starting a business (rank) Score for starting a business (0–100) Procedures (number) Time (days) Cost (% of income per capita) Minimum capital (% of income per capita) Dealing with construction permits (rank) Score for dealing with construction permits (0–100) Procedures (number) Time (days) Cost (% of warehouse value) Building quality control index (0–15) Getting electricity (rank) Score for getting electricity (0–100) Procedures (number) Time (days)	141 64 89.94 4 6 32.0 4.3 140 59.60 144 177 9.8 10.0 127 61.37 6 75	Ease of doing business score (0-100) Getting credit (rank) Score for getting credit (0-100) Strength of legal rights index (0-12) Depth of credit information index (0-8) Credit bureau coverage (% of adults) Credit protecting minority investors (rank) Score for protecting minority investors (rank) Score for protecting minority investors (rank) Score for protecting minority investors (rank) Extent of director liability index (0-10) Extent of director liability index (0-10) Extent of shareholder suits index (0-10) Extent of convership and control index (0-11) Extent of corporate transparency index (0-11) Extent of corporate transparency index (0-11) Extent of protecting transparency index (0-11) Extent of protex (rank) Score for proying taxes (rank)
SENECAL Ease of doing business rank (1–190) Starting a business (rank) score for starting a business (0–100) Procedures (number) Time (days) Cost (% of income per capita) Winimum capital (% of income per capita) Dealing with construction permits (rank) score for dealing with construction permits (0–100) Procedures (number) Time (days) Cost (% of warehouse value) Building quality control index (0–15) Setting electricity (rank) score for getting electricity (0–100) Procedures (number) Time (days) Cost (% of income per capita)	141 64 89.94 4 6 32.0 4.3 140 59.60 14 177 9.8 10.0 127 61.37 6	Ease of doing business score (0–100) Getting credit (rank) Score for getting credit (0–100) Strength of legal rights index (0–12) Depth of credit information index (0–8) Credit bureau coverage (% of adults) Credit registry coverage (% of adults) Protecting minority investors (0–10) Extent of disclosure index (0–10) Extent of disclosure index (0–10) Extent of shareholder suits index (0–10) Extent of shareholder sitts index (0–10) Extent of sourceship and control index (0–10) Extent of corporate transparency index (0–10) Extent of corporate transparency index (0–10)
SENEGAL Ease of doing business rank (1–190) Starting a business (rank) Score for starting a business (0–100) Procedures (number) Time (days) Cost (% of income per capita) Dealing with construction permits (rank) Score for dealing with construction permits (0–100) Procedures (number) Time (days) Cost (% of warehouse value) Building quality control index (0–15) Getting electricity (rank) Score for getting electricity (0–100) Procedures (number) Time (days) Cost (% of income per capita) Reliability of supply and transparency of tariffs index (0–8)	141 64 89.94 4 6 32.0 4.3 140 59.60 14 177 9.8 10.0 127 61.37 6 75 3,419.7 5	Ease of doing business score (0–100) Getting credit (rank) Score for getting credit (0–100) Strength of legal rights index (0–12) Depth of credit information index (0–8) Credit bureau coverage (% of adults) Credit registry coverage (% of adults) Credit registry coverage (% of adults) Credit registry coverage (% of adults) Protecting minority investors (rank) Score for protecting minority investors (0–10) Extent of disclosure index (0–10) Extent of director liability index (0–10) Extent of shareholder rights index (0–10) Extent of corporate transparency index (0–10) Total tax and contribution rate (% of profit)
SENEGAL Ease of doing business rank (1–190) Starting a business (rank) Score for starting a business (0–100) Procedures (number) Time (days) Cost (% of income per capita) Minimum capital (% of income per capita) Dealing with construction permits (rank) Score for dealing with construction permits (0–100) Procedures (number) Time (days) Cost (% of warehouse value) Building quality control index (0–15) Getting electricity (rank) Score for getting electricity (0–100) Procedures (number) Time (days) Cost (% of income per capita) Gost (% of income per capita) Cost (% of income per capita) Reliability of supply and transparency of tariffs index (0–8) Registering property (rank)	141 64 89.94 4 6 32.0 4.3 140 59.60 14 177 9.8 10.0 127 61.37 6 75 3,419.7 5 118	Ease of doing business score (0–100) Getting credit (rank) Score for getting credit (0–100) Strength of legal rights index (0–12) Depth of credit information index (0–8) Credit bureau coverage (% of adults) Credit registry coverage (% of adults) Protecting minority investors (0–10) Extent of disclosure index (0–10) Extent of disclosure index (0–10) Extent of shareholder suits index (0–10) Extent of shareholder rights index (0–10) Extent of shareholder rights index (0–10) Extent of corporate transparency index (0–10) Extent
SENEGAL Ease of doing business rank (1–190) Starting a business (rank) Score for starting a business (0–100) Procedures (number) Time (days) Cost (% of income per capita) Dealing with construction permits (rank) Score for dealing with construction permits (0–100) Procedures (number) Time (days) Cost (% of warehouse value) Building quality control index (0–15) Getting electricity (rank) Score for getting electricity (0–100) Procedures (number) Time (days) Cost (% of income per capita) Reliability of supply and transparency of tariffs index (0–8) Registering property (rank) Score for registering property (0–100) Procedures (number)	141 64 89.94 4 6 32.0 4.3 140 59.60 14 177 9.8 10.0 127 61.37 6,75 3,419.7 5 118 57.47 5	Ease of doing business score (0–100) Getting credit (rank) Score for getting credit (0–100) Strength of legal rights index (0–12) Depth of credit information index (0–8) Credit bureau coverage (% of adults) Credit registry coverage (% of adults) Credit registry coverage (% of adults) Credit registry coverage (% of adults) Protecting minority investors (rank) Score for protecting minority investors (0–10) Extent of disclosure index (0–10) Extent of director liability index (0–10) Extent of shareholder rights index (0–10) Extent of corporate transparency index (0–10) Total tax and contribution rate (% of profit)
SENEGAL Ease of doing business rank (1–190) Starting a business (rank) Score for starting a business (0–100) Procedures (number) Time (days) Cost (% of income per capita) Minimum capital (% of income per capita) Dealing with construction permits (rank) Score for dealing with construction permits (0–100) Procedures (number) Time (days) Cost (% of warehouse value) Building quality control index (0–15) Getting electricity (rank) Score for getting electricity (0–100) Procedures (number) Time (days) Cost (% of income per capita) Reliability of supply and transparency of tariffs index (0–8) Registering property (rank) Score for registering property (0–100)	141 64 89.94 4 6 32.0 4.3 140 59.60 14 177 9.8 10.0 127 61.37 6 75 3,419.7 5 118	Ease of doing business score (0–100) Getting credit (rank) Score for getting credit (0–100) Strength of legal rights index (0–12) Depth of credit information index (0–8) Credit bureau coverage (% of adults) Credit registry coverage (% of adults) Credit registry coverage (% of adults) Credit registry coverage (% of adults) Protecting minority investors (rank) Score for protecting minority investors (0–10) Extent of disclosure index (0–10) Extent of director liability index (0–10) Extent of shareholder rights index (0–10) Extent of corporate transparency index (0–10) Total tax and contribution rate (% of profit)

Africa usiness score (0–100)	45.14		GNI per capita (US\$) Population	1,770 204,327
rank)	161		Trading across borders (rank)	122
credit (0–100) rights index (0–12)	25.00 0		Score for trading across borders (0–100) Time to export	66.03
formation index (0–8)	5		Documentary compliance (hours)	46
erage (% of adults) /erage (% of adults)	0.0 17.2		Border compliance (hours) Cost to export	83
			Documentary compliance (US\$)	194
ority investors (rank) og minority investors (0–100)	188 21.67		Border compliance (US\$) Time to import	426
re index (0–10)	3		Documentary compliance (hours)	17
liability index (0–10) er suits index (0–10)	1		Border compliance (hours) Cost to import	150
lder rights index (0–10)	2		Documentary compliance (US\$)	75
tip and control index (0-10) te transparency index (0-10)	0		Border compliance (US\$)	406
te transparency index (0–10)	1	V	Enforcing contracts (rank)	185
nk) axes (0–100)	135 61.80		Score for enforcing contracts (0–100) Time (days)	28.84 1,185
r per year)	46		Cost (% of claim value)	45.6
ear) tribution rate (% of profit)	424 37.0		Quality of judicial processes index (0–18)	4.5
–100)	92.20		Resolving insolvency (rank)	168
			Score for resolving insolvency (0–100)	0.00
			Time (years) Cost (% of estate)	no practice no practice
			Recovery rate (cents on the dollar)	0.0
			Strength of insolvency framework index (0–16)	0.0
North Africa usiness score (0–100)	63.50		GNI per capita (US\$) Population	20,080 32,938,213
rank) credit (0–100)	112 45.00	~	Trading across borders (rank) Score for trading across borders (0–100)	158 54.31
rights index (0–12)	1		Time to export	C 0
formation index (0—8) erage (% of adults)	8 63.2		Documentary compliance (hours) Border compliance (hours)	60 50
verage (% of adults)	0.0		Cost to export	
ority investors (rank)	7		Documentary compliance (US\$) Border compliance (US\$)	105 363
ng minority investors (0–100)	80.00		Time to import	
re index (0—10) liability index (0—10)	9		Documentary compliance (hours) Border compliance (hours)	90 228
er suits index (0–10)	4		Cost to import	
Ider rights index (0–10) hip and control index (0–10)	8		Documentary compliance (US\$) Border compliance (US\$)	390 779
te transparency index (0–10)	10			
nk)	78	~	Enforcing contracts (rank) Score for enforcing contracts (0–100)	59 63.41
axes (0–100)	75.00		Time (days)	575
r per year) ear)	3 39		Cost (% of claim value) Quality of judicial processes index (0–18)	27.5 10.5
tribution rate (% of profit)	15.7			
L-100)	0.00		Resolving insolvency (rank) Score for resolving insolvency (0–100)	168 0.00
			Time (years)	no practice
			Cost (% of estate)	no practice
			Recovery rate (cents on the dollar) Strength of insolvency framework index (0–16)	0.0 0.0
Africa			GNI per capita (US\$)	950
usiness score (0–100)	54.15		Population	15,850,567
rank)	144		Trading across borders (rank)	139
credit (0–100) rights index (0–12)	30.00 6		Score for trading across borders (0–100) Time to export	60.85
formation index (0-8)	0		Documentary compliance (hours)	26
erage (% of adults) /erage (% of adults)	2.7 0.7		Border compliance (hours) Cost to export	61
			Documentary compliance (US\$)	96
ority investors (rank) og minority investors (0–100)	140 41.67		Border compliance (US\$) Time to import	547
re index (0–10)	7		Documentary compliance (hours)	72
liability index (0–10) er suits index (0–10)	1		Border compliance (hours) Cost to import	53
lder rights index (0–10)	4		Documentary compliance (US\$)	545
hip and control index (0–10) te transparency index (0–10)	3 4		Border compliance (US\$)	702
		v	Enforcing contracts (rank)	142
nk) axes (0–100)	171 48.08		Score for enforcing contracts (0–100) Time (days)	48.15 740
r per year)	40.00		Cost (% of claim value)	36.4
ear)	441		Quality of judicial processes index (0-18)	6.5
	45.1		Resolving insolvency (rank)	94
tribution rate (% of profit) ⊢100)	71.81			
	71.81		Score for resolving insolvency (0-100)	44.33
	71.81			44.33 3.0 20.0
	71.81		Score for resolving insolvency (0–100) Time (years)	3.0

Reform making it easier to do business

X Change making it more difficult to do business

Note: Most indicator sets refer to a case scenario in the largest business city of an economy, though for 11 economies the data are a population-weighted average for the two largest business cities. For some indicators a result of "no practice" may be recorded for an economy; see the data notes for more details. In starting a business, procedures (number), time (days) and cost (% of income per capita) are calculated as the average of both men and women. For the postfiling index, a result of "not applicable" may be recorded for an economy.

✓ Reform making it easier to do business
✗ Change making it more difficult to do business

SERBIA		Eu
Ease of doing business rank (1–190)	48	Ea
Starting a business (rank) Score for starting a business (0–100)	40 92.59	Ge
Procedures (number)	5	Str
Time (days) Cost (% of income per capita)	5.5 2.2	De Cre
Minimum capital (% of income per capita)	0.0	Cre
Dealing with construction permits (rank)	11	Pro
Score for dealing with construction permits (0–100) Procedures (number)	84.42 11	Sco Ext
Time (days)	106	Ext
Cost (% of warehouse value) Building quality control index (0–15)	1.7 14.0	Eas Ext
		Ext
Getting electricity (rank) Score for getting electricity (0–100)	104 70.01	Ext
Procedures (number)	5	Pa
Time (days) Cost (% of income per capita)	125 212.1	Sco
Reliability of supply and transparency of tariffs index (0-8)	5	Tin Tot
Registering property (rank)	55	Po
Score for registering property (0–100)	72.60	
Procedures (number) Time (days)	6 21	
Cost (% of property value)	2.8 18.0	
Quality of land administration index (0–30) SEYCHELLES	16.0	Su
Ease of doing business rank (1–190)	96	Ea
Starting a business (rank)	145	Ge
Score for starting a business (0–100) Procedures (number)	78.65 9	Sco Str
Time (days)	32	De
Cost (% of income per capita) Minimum capital (% of income per capita)	13.4 0.0	Cre Cre
Dealing with construction permits (rank) Score for dealing with construction permits (0–100)	118 65.50	Pr
Procedures (number)	16	Ext
Time (days) Cost (% of warehouse value)	138 0.3	Ext Eas
Building quality control index (0-15)	6.0	Ext
Getting electricity (rank)	118	Ext Ext
Score for getting electricity (0–100) Procedures (number)	64.30 6	Pa
Time (days)	77	Sco
Cost (% of income per capita) Reliability of supply and transparency of tariffs index (0–8)	377.7 3	Pay Tim
		Tot
Registering property (rank) Score for registering property (0–100)	62 70.75	Pos
Procedures (number)	4	
Time (days) Cost (% of property value)	33 7.0	
Quality of land administration index (0-30)	21.0	
SIERRA LEONE Ease of doing business rank (1–190)	163	Su Ea
Starting a business (rank)	55	Ge
	91.18	Sco
Score for starting a business (0–100)		Str
Procedures (number)	5	De
Procedures (number) Time (days) Cost (% of income per capita)	5 8 8.4	De Cre
Procedures (number) Time (days)	5 8	
Procedures (number) Time (days) Cost (% of income per capita) Minimum capital (% of income per capita) Dealing with construction permits (rank)	5 8 8.4 0.0 182	Cre Cre Pro
Procedures (number) Time (days) Cost (% of income per capita) Minimum capital (% of income per capita)	5 8 8.4 0.0	Cre Cre
Procedures (number) Time (days) Cost (% of income per capita) Minimum capital (% of income per capita) Dealing with construction permits (rank) Score for dealing with construction permits (0–100) Procedures (number) Time (days)	5 8 8.4 0.0 182 38.43 17 182	Cre Cre Sco Ext
Procedures (number) Time (days) Cost (% of income per capita) Minimum capital (% of income per capita) Dealing with construction permits (rank) Score for dealing with construction permits (0–100) Procedures (number)	5 8 8.4 0.0 182 38.43 17	Cre Cre Sco Ext
Procedures (number) Time (days) Cost (% of income per capita) Minimum capital (% of income per capita) Dealing with construction permits (rank) Score for dealing with construction permits (0–100) Procedures (number) Time (days) Cost (% of warehouse value) Building quality control index (0–15)	5 8 8.4 0.0 182 38.43 17 182 21.4 7.0	Pro Sco Ext Ext Ext Ext Ext
Procedures (number) Time (days) Cost (% of income per capita) Minimum capital (% of income per capita) Dealing with construction permits (rank) Score for dealing with construction permits (0–100) Procedures (number) Time (days) Cost (% of warehouse value) Building quality control index (0–15) Getting electricity (rank) Score for getting electricity (0–100)	5 8 8.4 0.0 182 38.43 17 182 21.4 7.0 178 31.70	Cre Cre Scc Ext Ext Ext Ext Ext
Procedures (number) Time (days) Cost (% of income per capita) Minimum capital (% of income per capita) Dealing with construction permits (rank) Score for dealing with construction permits (0–100) Procedures (number) Time (days) Cost (% of warehouse value) Building quality control index (0–15) Getting electricity (rank) Score for getting electricity (0–100) Procedures (number)	5 8 8.4 0.0 182 38.43 17 182 21.4 7.0 178 31.70 8	Cre Cre Scc Ext Ext Ext Ext Ext Ext
Procedures (number) Time (days) Cost (% of income per capita) Minimum capital (% of income per capita) Dealing with construction permits (rank) Score for dealing with construction permits (0–100) Procedures (number) Time (days) Cost (% of warehouse value) Building quality control index (0–15) Getting electricity (rank) Score for getting electricity (0–100) Procedures (number) Time (days) Cost (% of income per capita)	5 8 8.4 0.0 182 38.43 17 182 21.4 7.0 178 31.70 8 8 2 5,025.2	Cre Cre Scc Ext Ext Ext Ext Ext Ext Pa Scc Pay
Procedures (number) Time (days) Cost (% of income per capita) Minimum capital (% of income per capita) Dealing with construction permits (rank) Score for dealing with construction permits (0–100) Procedures (number) Time (days) Cost (% of warehouse value) Building quality control index (0–15) Getting electricity (rank) Score for getting electricity (0–100) Procedures (number) Time (days)	5 8 8.4 0.0 182 38.43 17 182 21.4 7.0 178 31.70 8 8 22	Cre Cre Scc Ext Ext Ext Ext Ext Ext Scc
Procedures (number) Time (days) Cost (% of income per capita) Minimum capital (% of income per capita) Dealing with construction permits (rank) Score for dealing with construction permits (0–100) Procedures (number) Time (days) Cost (% of warehouse value) Building quality control index (0–15) Getting electricity (rank) Score for getting electricity (0–100) Procedures (number) Time (days) Cost (% of income per capita) Reliability of supply and transparency of tariffs index (0–8) Registering property (rank)	5 8 8,4 0,0 182 38,43 17 182 21,4 7,0 178 31,70 8 82 5,025,2 0 167	Cre Cre Sco Ext Ext Ext Ext Ext Ext Ext Tin
Procedures (number) Time (days) Cost (% of income per capita) Minimum capital (% of income per capita) Dealing with construction permits (rank) Score for dealing with construction permits (0–100) Procedures (number) Time (days) Cost (% of warehouse value) Building quality control index (0–15) Getting electricity (rank) Score for getting electricity (0–100) Procedures (number) Time (days) Cost (% of income per capita) Reliability of supply and transparency of tariffs index (0–8)	5 8 8.4 0.0 182 38.43 17 182 21.4 7.0 178 31.70 178 82 5,025.2 0	Cre Cre Scc Ext Ext Ext Ext Ext Ext Ext Ext Tin Tot
Procedures (number) Time (days) Cost (% of income per capita) Minimum capital (% of income per capita) Dealing with construction permits (rank) Score for dealing with construction permits (0–100) Procedures (number) Time (days) Cost (% of warehouse value) Building quality control index (0–15) Getting electricity (rank) Score for getting electricity (0–100) Procedures (number) Time (days) Cost (% of income per capita) Reliability of supply and transparency of tariffs index (0–8) Registering property (rank) Score for registering property (0–100) Procedures (number) Time (days)	5 8 8.4 0.0 182 38.43 17 182 21.4 7.0 178 31.70 8 82 5,025.2 0 167 43.50 7 56	Cre Cre Scc Ext Ext Ext Ext Ext Ext Ext Ext Tin Tot
Procedures (number) Time (days) Cost (% of income per capita) Minimum capital (% of income per capita) Dealing with construction permits (rank) Score for dealing with construction permits (0–100) Procedures (number) Time (days) Cost (% of warehouse value) Building quality control index (0–15) Getting electricity (rank) Score for getting electricity (0–100) Procedures (number) Time (days) Cost (% of income per capita) Reliability of supply and transparency of tariffs index (0–8) Registering property (rank) Score for registering property (0–100) Procedures (number)	5 8 8 4 0.0 182 38.43 17 182 21.4 7.0 178 31.70 178 82 5,025.2 0 0 167 43.50 7	Cre Cre Scc Ext Ext Ext Ext Ext Ext Ext Ext Tin Tot

	Reform making it ea
Europe & Central Asia Ease of doing business score (0–100)	73.49
Getting credit (rank) Score for getting credit (0–100)	60 65.00
Strength of legal rights index (0–12)	6
Depth of credit information index (0–8) Credit bureau coverage (% of adults)	7 100.0
Credit registry coverage (% of adults)	0.0
Protecting minority investors (rank)	83
Score for protecting minority investors (0–100)	
Extent of disclosure index (0–10)	4
Extent of director liability index (0–10) Ease of shareholder suits index (0–10)	6 5
Extent of shareholder rights index (0-10)	6
Extent of ownership and control index (0–10) Extent of corporate transparency index (0–10)	7
Paying taxes (rank) Score for paying taxes (0–100)	79 74.75
Payments (number per year)	33
Time (hours per year) Total tax and contribution rate (% of profit)	225.5 36.6
Postfiling index (0–100)	91.09
Sub-Saharan Africa	
Ease of doing business score (0–100)	62.41
Getting credit (rank)	134
Score for getting credit (0–100) Strength of legal rights index (0–12)	35.00 2
Depth of credit information index (0-8)	5
Credit bureau coverage (% of adults) Credit registry coverage (% of adults)	0.0 66.3
creat registry coverage (76 or addits)	00.5
Protecting minority investors (rank)	110 50.00
Score for protecting minority investors (0–100) Extent of disclosure index (0–10)	4
Extent of director liability index (0–10)	8
Ease of shareholder suits index (0–10) Extent of shareholder rights index (0–10)	5
Extent of ownership and control index (0–10)	5
Extent of corporate transparency index (0-10)	4
Paying taxes (rank)	31
Score for paying taxes (0–100)	84.72
Payments (number per year) Time (hours per year)	29 85
Total tax and contribution rate (% of profit)	30.1
Postfiling index (0–100)	93.42
Sub-Saharan Africa	
Ease of doing business score (0–100)	48.74
Getting credit (rank)	161
Score for getting credit (0–100) Strength of legal rights index (0–12)	25.00
Depth of credit information index (0–12)	0
Credit bureau coverage (% of adults)	0.0
Credit registry coverage (% of adults)	1.6
Protecting minority investors (rank)	89
Score for protecting minority investors (0–100) Extent of disclosure index (0–10)	55.00 6
Extent of director liability index (0-10)	8
Ease of shareholder suits index (0–10) Extent of shareholder rights index (0–10)	6 5
Extent of ownership and control index (0–10)	2
Extent of corporate transparency index (0-10)	6
Paying taxes (rank)	88
Score for paying taxes (0-100)	72.97
Payments (number per year) Time (hours per year)	34 343
Total tax and contribution rate (% of profit)	30.7
Postfiling index (0–100)	95.41

sie	er to do business X Change making it more difficult	
	GNI per capita (US\$) Population	5,180 7,022,268
	Trading across borders (rank)	23
	Score for trading across borders (0–100) Time to export	96.64
	Documentary compliance (hours) Border compliance (hours) Cost to export	2 4
	Documentary compliance (US\$) Border compliance (US\$) Time to import	35 47
	Documentary compliance (hours) Border compliance (hours) Cost to import	3 4
	Documentary compliance (US\$) Border compliance (US\$)	35 52
	Enforcing contracts (rank)	65
	Score for enforcing contracts (0–100) Time (days)	61.41 635
	Cost (% of claim value) Quality of judicial processes index (0–18)	40.8 13.0
	Resolving insolvency (rank)	49
	Score for resolving insolvency (0–100) Time (years)	60.78 2.0
	Cost (% of estate)	20.0
	Recovery rate (cents on the dollar) Strength of insolvency framework index (0–16)	34.5 13.5
	GNI per capita (US\$)	14,180
	Population Trading across borders (rank)	95,843 95
	Score for trading across borders (0–100) Time to export	71.79
	Documentary compliance (hours) Border compliance (hours)	44 82
	Cost to export Documentary compliance (US\$)	115
	Border compliance (US\$) Time to import	332
	Documentary compliance (hours) Border compliance (hours)	33 97
	Cost to import Documentary compliance (US\$) Border compliance (US\$)	93 341
	Enforcing contracts (rank)	129
	Score for enforcing contracts (0–100) Time (days)	51.25 915
	Cost (% of claim value) Quality of judicial processes index (0–18)	15.4 6.5
	Resolving insolvency (rank)	73
	Score for resolving insolvency (0–100) Time (years)	52.18 2.0
	Cost (% of estate) Recovery rate (cents on the dollar)	11.0 38.9
	Strength of insolvency framework index (0–16)	10.0
	GNI per capita (US\$) Population	510 7,557,212
	Trading across borders (rank) Score for trading across borders (0–100)	166 48.99
	Time to export Documentary compliance (hours) Border compliance (hours)	72 55
	Cost to export Documentary compliance (US\$) Border compliance (US\$)	227 552
	Time to import Documentary compliance (hours)	137
	Border compliance (hours) Cost to import	120
	Documentary compliance (US\$) Border compliance (US\$)	387 821
	Enforcing contracts (rank)	105
	Score for enforcing contracts (0–100) Time (days)	55.92 515
	Cost (% of claim value) Quality of judicial processes index (0–18)	39.5 8.0
	Resolving insolvency (rank)	161
	Score for resolving insolvency (0–100) Time (years)	24.73 2.3
	Cost (% of estate) Recovery rate (cents on the dollar)	42.0 11.1
	Strength of incolvency framework index (0, 16)	11.1

Strength of insolvency framework index (0-16)

6.0

	SINGAPORE Ease of doing business rank (1–190)	2	East Asia & P Ease of doing
7	Starting a business (rank)	3	Getting credit
	Score for starting a business (0–100)	98.23	Score for getting
	Procedures (number) Time (days)	2 1.5	Strength of legal Depth of credit i
	Cost (% of income per capita)	0.4	Credit bureau co
	Minimum capital (% of income per capita)	0.0	Credit registry co
	Dealing with construction permits (rank)	8	Protecting min
	Score for dealing with construction permits (0–100) Procedures (number)	84.73 10	Score for protect Extent of disclos
	Time (days)	41	Extent of directo
	Cost (% of warehouse value) Building quality control index (0–15)	3.4 12.0	Ease of sharehol Extent of shareh
	Building quality control index (0–15)	12.0	Extent of owners
	Getting electricity (rank)	16 91.33	Extent of corpora
	Score for getting electricity (0–100) Procedures (number)	91.33	Paying taxes (r
	Time (days)	30	Score for paying
	Cost (% of income per capita) Reliability of supply and transparency of tariffs index (0–8)	23.3 7	Payments (numb Time (hours per
		21	Total tax and co
	Registering property (rank) Score for registering property (0–100)	21 83.14	Postfiling index (
	Procedures (number)	6	
	Time (days) Cost (% of property value)	4.5 2.9	
	Quality of land administration index (0–30)	28.5	
	SLOVAK REPUBLIC		OECD high ir
	Ease of doing business rank (1–190)	42	Ease of doing
	Starting a business (rank)	127	Getting credit
	Score for starting a business (0–100) Procedures (number)	82.02 8	Score for getting Strength of legal
	Time (days)	26.5	Depth of credit i
	Cost (% of income per capita) Minimum capital (% of income per capita)	1.0 16.4	Credit bureau co Credit registry co
	Dealing with construction permits (rank) Score for dealing with construction permits (0–100)	143 59.34	Protecting min Score for protect
	Procedures (number)	14	Extent of disclos
	Time (days) Cost (% of warehouse value)	300 0.2	Extent of directo Ease of sharehol
	Building quality control index (0–15)	8.0	Extent of shareh
	Getting electricity (rank)	47	Extent of owners Extent of corpora
	Score for getting electricity (0-100)	83.23	Extent of corport
	Procedures (number) Time (days)	5 89	Paying taxes (r Score for paying
	Cost (% of income per capita)	233.3	Payments (numb
	Reliability of supply and transparency of tariffs index (0–8)	8	Time (hours per Total tax and co
	Registering property (rank)	9	Postfiling index (
	Score for registering property (0–100) Procedures (number)	90.17 3	
	Time (days)	16.5	
	Cost (% of property value) Quality of land administration index (0–30)	0.0 25.5	
	SLOVENIA	25.5	OECD high ir
	Ease of doing business rank (1–190)	40	Ease of doing
×	Starting a business (rank)	38	Getting credit
	Score for starting a business (0–100) Procedures (number)	92.88 3	Score for getting Strength of legal
	Time (days)	8	Depth of credit i
	Cost (% of income per capita) Minimum capital (% of income per capita)	0.0 36.8	Credit bureau co Credit registry co
	wininiun capital (70 of income per capita)	50.0	credit registry co
	Dealing with construction permits (rank)	120 65.22	Protecting min
	Score for dealing with construction permits (0–100) Procedures (number)	17	Score for protect Extent of disclos
	Time (days)	247.5	Extent of directo
	Cost (% of warehouse value) Building quality control index (0–15)	2.8 13.0	Ease of sharehol Extent of shareh
	Cotting electricity (conk)	22	Extent of owners
	Getting electricity (rank) Score for getting electricity (0–100)	23 89.19	Extent of corpora
	Procedures (number)	5	Paying taxes (r
	Time (days) Cost (% of income per capita)	38 99.5	Score for paying Payments (numb
	Reliability of supply and transparency of tariffs index (0–8)	8	Time (hours per
	Registering property (rank)	56	Total tax and co Postfiling index (
	J		·
	Score for registering property (0–100)	72.10	
	Procedures (number)	7	

	✔ Reform making it	easier to o
st Asia & Pacific se of doing business score (0–100)	85.24	GN
-		Pop
etting credit (rank) pre for getting credit (0–100)	32 75.00	Scor
ength of legal rights index (0–12)	8	Tim
pth of credit information index (0–8)	7 60.9	Doc
edit bureau coverage (% of adults) edit registry coverage (% of adults)	0.0	Boro Cos
		Doc
otecting minority investors (rank)	7	Boro
pre for protecting minority investors (0–100) tent of disclosure index (0–10)	80.00 10	Tim Doc
tent of director liability index (0–10)	9	Bord
se of shareholder suits index (0–10) tent of shareholder rights index (0–10)	9 7	Cos Doc
tent of ownership and control index (0–10)	5	Bord
tent of corporate transparency index (0-10)	8	
ying taxes (rank)	8	Enf Scor
pre for paying taxes (0–100)	91.58	Time
yments (number per year)	5	Cos
ne (hours per year) tal tax and contribution rate (% of profit)	64 20.6	Qua
stfiling index (0–100)	71.97	Res
		Scor
		Time
		Cos Reci
		Stre
ECD high income		GN
se of doing business score (0–100)	75.17	Рор
tting credit (rank)	44	Tra
pre for getting credit (0–100) ength of legal rights index (0–12)	70.00 7	Scor Time
pth of credit information index (0–12)	7	Doc
edit bureau coverage (% of adults)	80.7	Bord
edit registry coverage (% of adults)	3.3	Cos
otecting minority investors (rank)	95	Doc Boro
pre for protecting minority investors (0-100)		Tim
tent of disclosure index (0–10)	3	Doc
tent of director liability index (0–10) se of shareholder suits index (0–10)	7	Boro Cos
tent of shareholder rights index (0–10)	6	Doc
tent of ownership and control index (0–10)	6	Boro
tent of corporate transparency index (0–10)	6	🖌 Enf
ying taxes (rank)	48	Scor
pre for paying taxes (0–100) yments (number per year)	80.62 8	Time Cos
ne (hours per year)	192	Qua
tal tax and contribution rate (% of profit)	49.7	
stfiling index (0–100)	87.17	Res Scor
		Time
		Cos
		Reco Stre
ECD high income		GN
se of doing business score (0–100)	75.61	Рор
etting credit (rank)	112	Trac
pre for getting credit (0–100) ength of legal rights index (0–12)	45.00	Scor Time
pth of credit information index (0–12)	6	Doc
edit bureau coverage (% of adults)	0.0	Bord
edit registry coverage (% of adults)	100.0	<i>Cos</i> Doc
otecting minority investors (rank)	30	Bord
pre for protecting minority investors (0-100)		Tim
tent of disclosure index (0–10) tent of director liability index (0–10)	5	Doc Boro
se of shareholder suits index (0–10)	8	Cos
tent of shareholder rights index (0–10)	8	Doc
tent of ownership and control index (0–10) tent of corporate transparency index (0–10)	6 6	Boro
		🖌 Enf
ying taxes (rank) pre for paying taxes (0–100)	41 83.27	Scor Time
yments (number per year)	10	Cos
ne (hours per year)	233	Qua
tal tax and contribution rate (% of profit) stfiling index (0–100)	31.0 80.03	Res
	11.00	Scor
		Time Cos

do business X Change making it more difficult to do business 54,530 II per capita (US\$) 5,612,253 oulation ding across borders (rank) 45 re for trading across borders (0-100) 89.57 ne to export cumentary compliance (hours) 2 der compliance (hours) 10 st to export cumentary compliance (US\$) 37 der compliance (US\$) 335 ne to import cumentary compliance (hours) 3 der compliance (hours) 33 st to import 40 cumentary compliance (US\$) der compliance (US\$) 220 orcing contracts (rank) re for enforcing contracts (0-100) 84.53 ne (days) 164 st (% of claim value) 25.8 ality of judicial processes index (0-18) 15.5 solving insolvency (rank) 27 re for resolving insolvency (0-100) 74.33 ie (years) 0.8 st (% of estate) 4.0 overy rate (cents on the dollar) 88.8 ength of insolvency framework index (0-16) 8.5 16,610 Il per capita (US\$) ulation 5,439,892 ding across borders (rank) 100.00 re for trading across borders (0-100) ne to export cumentary compliance (hours) der compliance (hours) 0 st to export cumentary compliance (US\$) rder compliance (US\$) 0 0 ne to import cumentary compliance (hours) der compliance (hours) 0 st to import cumentary compliance (US\$) 0 der compliance (US\$) 0 orcing contracts (rank) 47 re for enforcing contracts (0-100) 66.12 775 ie (days) st (% of claim value) 20.5 ality of judicial processes index (0–18) 13.5 solving insolvency (rank) 42 re for resolving insolvency (0-100) 66.90 ie (years) 4.0 st (% of estate) 18.0 covery rate (cents on the dollar) 48.8 ength of insolvency framework index (0-16) 13.0 I per capita (US\$) 22,000 2,066,748 oulation ding across borders (rank) 100.00 re for trading across borders (0-100) ne to export cumentary compliance (hours) der compliance (hours) 0 st to export cumentary compliance (US\$) 0 der compliance (US\$) 0 ne to import cumentary compliance (hours) der compliance (hours) 0 st to import umentary compliance (US\$) 0 der compliance (US\$) 0 orcing contracts (rank) 110 re for enforcing contracts (0-100) 54.82 ie (days) 1,160 st (% of claim value) 12.7 ality of judicial processes index (0-18) 11.5 solving insolvency (rank) a re for resolving insolvency (0-100) 83.66 e (vears) 0.8 Cost (% of estate) 4.0 Recovery rate (cents on the dollar) 88.7

Strength of insolvency framework index (0-16)

11.5

Reform making it easier to do business

X Change making it more difficult to do business

	SOLOMON ISLANDS Ease of doing business rank (1–190)	115	E
	Starting a business (rank)	98	0
	Score for starting a business (0–100) Procedures (number)	85.52 7	S
	Time (days) Cost (% of income per capita)	9 28.1	D
	Minimum capital (% of income per capita)	0.0	C
	Dealing with construction permits (rank)	53	P
	Score for dealing with construction permits (0–100) Procedures (number)	73.60 13	S
	Time (days) Cost (% of warehouse value)	98 1.2	E
	Building quality control index (0–15)	8.0	E
	Getting electricity (rank) Score for getting electricity (0–100)	92 72.58	E
	Procedures (number)	4	P
	Time (days) Cost (% of income per capita)	53 1,238.9	S
	Reliability of supply and transparency of tariffs index (0–8)	3	Ti Ti
	Registering property (rank) Score for registering property (0–100)	154 47.38	Р
	Procedures (number)	10	
	Time (days) Cost (% of property value)	86.5 4.7	
	Quality of land administration index (0–30)	11.0	
	SOMALIA Ease of doing business rank (1–190)	190	S E
	Starting a business (rank)	188	0
	Score for starting a business (0–100) Procedures (number)	46.37 9	S
	Time (days) Cost (% of income per capita)	70 195.2	D
	Minimum capital (% of income per capita)	0.0	C
	Dealing with construction permits (rank)	186	P S
	Score for dealing with construction permits (0–100) Procedures (number)	0.00 no practice	E
	Time (days) Cost (% of warehouse value)	no practice no practice	E
	Building quality control index (0–15)	no practice	E
	Getting electricity (rank)	187	E
	Score for getting electricity (0–100) Procedures (number)	0.00 no practice	P
	Time (days) Cost (% of income per capita)	no practice no practice	S
	Reliability of supply and transparency of tariffs index (0-8)	no practice	T T
	Registering property (rank) Score for registering property (0–100)	152 47.87	P
	Procedures (number)	5	
	Time (days) Cost (% of property value)	188 1.6	
	Quality of land administration index (0–30)	7.5	
	SOUTH AFRICA Ease of doing business rank (1–190)	82	S E
,	Starting a business (rank)	134	0
	Score for starting a business (0–100) Procedures (number)	81.22 7	S
	Time (days) Cost (% of income per capita)	40 0.2	D
	Minimum capital (% of income per capita)	0.0	C
	Dealing with construction permits (rank) Score for dealing with construction permits (0–100)	96 68.25	P S
	Procedures (number)	20	E
	Time (days) Cost (% of warehouse value)	155 2.0	E
	Building quality control index (0–15)	12.0	E
•	Getting electricity (rank) Score for getting electricity (0–100)	109 68.79	E
	Procedures (number) Time (days)	5 109	P S
	Cost (% of income per capita)	156.7	P
	Reliability of supply and transparency of tariffs index (0–8)	4	Ti Ti
	Registering property (rank) Score for registering property (0–100)	106 59.32	P
	Procedures (number) Time (days)	7 23	
	Cost (% of property value) Quality of land administration index (0–30)	7.8 15.0	
	gaang of fund duministration muck (0.50)	15.0	

~

East Asia & Pacific	
Ease of doing business score (0–100)	59.17
Getting credit (rank)	99
Score for getting credit (0–100)	50.00
Strength of legal rights index (0–12)	10
Depth of credit information index (0–8)	0
Credit bureau coverage (% of adults) Credit registry coverage (% of adults)	3.4 0.0
creat registry coverage (// or addits/	0.0
Protecting minority investors (rank)	110
Score for protecting minority investors (0–100)	50.00
Extent of disclosure index (0–10) Extent of director liability index (0–10)	3 7
Ease of shareholder suits index (0–10)	, 9
Extent of shareholder rights index (0–10)	7
Extent of ownership and control index (0-10)	3
Extent of corporate transparency index (0-10)	1
Paying taxes (rank)	38
Score for paying taxes (0-100)	83.81
Payments (number per year)	34
Time (hours per year) Total tax and contribution rate (% of profit)	80 32.0
Postfiling index (0–100)	100.00
i ostining index (o 100)	100100
Sub-Saharan Africa	20.04
Ease of doing business score (0–100)	20.04
Getting credit (rank)	186
Score for getting credit (0–100)	0.00
Strength of legal rights index (0–12) Depth of credit information index (0–8)	0 0
Credit bureau coverage (% of adults)	0.0
Credit registry coverage (% of adults)	0.0
Protostino minoritario (m. 1)	100
Protecting minority investors (rank) Score for protecting minority investors (0–100)	190 0.00
Extent of disclosure index (0–10)	0.00
Extent of director liability index (0-10)	0
Ease of shareholder suits index (0–10)	0
Extent of shareholder rights index (0–10)	0
Extent of ownership and control index (0–10) Extent of corporate transparency index (0–10)	0
Extent of colporate anapparency mack to Toy	0
Paying taxes (rank)	190
Score for paying taxes (0–100)	0.00
Payments (number per year) Time (hours per year)	no practice no practice
Total tax and contribution rate (% of profit)	no practice
Postfiling index (0–100)	no practice
Sub-Saharan Africa	
Ease of doing business score (0–100)	66.03
Getting credit (rank)	73
Score for getting credit (0–100)	60.00
Strength of legal rights index (0–12)	5
Depth of credit information index (0–8)	7
Credit bureau coverage (% of adults) Credit registry coverage (% of adults)	67.3 0.0
cical registry coverage (/o of duality	0.0
Protecting minority investors (rank)	23
Score for protecting minority investors (0–100)	73.33
Extent of disclosure index (0–10) Extent of director liability index (0–10)	8
Ease of shareholder suits index (0–10)	8
Extent of shareholder rights index (0–10)	8
Extent of ownership and control index (0–10)	7
Extent of corporate transparency index (0–10)	5
Paying taxes (rank)	46
Score for paying taxes (0–100)	81.13
Payments (number per year)	7
Time (hours per year) Total tax and contribution rate (% of profit)	210 29.1
Postfiling index (0–100)	60.28
-	

GNI per capita (US\$)	1,920
Population	611,343
Trading across borders (rank)	160
Score for trading across borders (0–100) Time to export Documentary compliance (hours) Border compliance (hours)	53.45 60 110
Cost to export Documentary compliance (US\$) Border compliance (US\$)	257 630
Time to import Documentary compliance (hours) Border compliance (hours) Cost to import	37 108
Documentary compliance (US\$)	215
Border compliance (US\$)	740
Enforcing contracts (rank)	156
Score for enforcing contracts (0–100)	43.49
Time (days)	497
Cost (% of claim value)	78.9
Quality of judicial processes index (0–18)	9.0
Resolving insolvency (rank)	144
Score for resolving insolvency (0–100)	31.88
Time (years)	1.0
Cost (% of estate)	38.0
Recovery rate (cents on the dollar)	24.4
Strength of insolvency framework index (0–16)	6.0
GNI per capita (US\$)	461
Population	14,742,523
Trading across borders (rank)	164
Score for trading across borders (0–100) Time to export Documentary compliance (hours) Border compliance (hours)	51.60 73 44
Cost to export Documentary compliance (US\$) Border compliance (US\$)	350 495
Time to import Documentary compliance (hours) Border compliance (hours)	76 85
Cost to import Documentary compliance (US\$) Border compliance (US\$)	300 952
Enforcing contracts (rank)	114
Score for enforcing contracts (0–100)	54.58
Time (days)	575
Cost (% of claim value)	21.4
Quality of judicial processes index (0–18)	4.5
Resolving insolvency (rank)	168
Score for resolving insolvency (0–100)	0.00
Time (years)	no practice
Cost (% of estate)	no practice
Recovery rate (cents on the dollar)	0.0
Strength of insolvency framework index (0–16)	0.0
GNI per capita (US\$)	5,430
Population	56,717,156
Trading across borders (rank)	143
Score for trading across borders (0–100)	59.64
Time to export Documentary compliance (hours) Border compliance (hours) Cost to export	68 92
Documentary compliance (US\$) Border compliance (US\$) Time to import	55 1,257
Documentary compliance (hours) Border compliance (hours) Cost to import	36 87
Documentary compliance (US\$)	73
Border compliance (US\$)	676
Enforcing contracts (rank)	115
Score for enforcing contracts (0–100)	54.10
Time (days)	600
Cost (% of claim value)	33.2
Quality of judicial processes index (0–18)	7.0
Resolving insolvency (rank)	66
Score for resolving insolvency (0–100)	54.49
Time (years)	2.0
Cost (% of estate)	18.0
Recovery rate (cents on the dollar)	34.5
Strength of insolvency framework index (0–16)	11.5

	SOUTH SUDAN Ease of doing business rank (1–190)	185		Sub-Sa Ease of
	Starting a business (rank)	177		Getting
	Score for starting a business (0–100) Procedures (number)	65.36 12		Score for Strength
	Time (days) Cost (% of income per capita)	13 122.6		Depth of Credit bu
	Minimum capital (% of income per capita)	0.0		Credit re
	Dealing with construction permits (rank) Score for dealing with construction permits (0–100)	169 52.73		Protect Score for
	Procedures (number)	23		Extent of
	Time (days) Cost (% of warehouse value)	124 7.1		Extent of s
	Building quality control index (0–15)	7.0		Extent of Extent of
	Getting electricity (rank) Score for getting electricity (0–100)	187 0.00		Extent of
	Procedures (number) Time (days)	no practice no practice		Paying for Score for
	Cost (% of income per capita)	no practice		Payment
	Reliability of supply and transparency of tariffs index (0–8)			Time (ho Total tax
	Registering property (rank) Score for registering property (0–100)	179 36.73		Postfiling
	Procedures (number)	7 48		
	Time (days) Cost (% of property value)	14.6		
	Quality of land administration index (0–30) SPAIN	5.0		OECD
	Ease of doing business rank (1–190)	30		Ease of
	Starting a business (rank) Score for starting a business (0–100)	86 86.91		Getting Score for
	Procedures (number)	7		Strength
	Time (days) Cost (% of income per capita)	12.5 4.0		Depth of Credit bu
	Minimum capital (% of income per capita)	12.0		Credit re
	Dealing with construction permits (rank) Score for dealing with construction permits (0–100)	78 70.60		Protect Score for
	Procedures (number) Time (days)	13 147		Extent or Extent or
	Cost (% of warehouse value)	4.8		Ease of s
	Building quality control index (0–15)	11.0		Extent of Extent of
	Getting electricity (rank) Score for getting electricity (0–100)	48 83.00		Extent of
	Procedures (number) Time (days)	5 95		Paying to Score for
	Cost (% of income per capita) Reliability of supply and transparency of tariffs index (0–8)	96.4 8		Payment Time (ho
	Registering property (rank)	58		Total tax Postfiling
	Score for registering property (0–100) Procedures (number)	71.74		
	Time (days)	6 13		
	Cost (% of property value) Quality of land administration index (0–30)	6.1 22.5		
	SRI LANKA	100		South
	Ease of doing business rank (1–190) Starting a business (rank)	83		Ease of Getting
	Score for starting a business (0–100) Procedures (number)	87.87 7		Score for Strength
	Time (days)	9		Depth of
	Cost (% of income per capita) Minimum capital (% of income per capita)	9.4 0.0		Credit bu Credit re
/	Dealing with construction permits (rank)	65		Protect
	Score for dealing with construction permits (0–100) Procedures (number)	72.18		Score for Extent of
	Time (days) Cost (% of warehouse value)	87 0.3		Extent of Ease of s
	Building quality control index (0–15)	6.0		Extent of Extent of
	Getting electricity (rank)	84		Extent of
	Score for getting electricity (0–100) Procedures (number)	74.37 5	~	Paying
	Time (days) Cost (% of income per capita)	100 692.8		Score for Payment
	Reliability of supply and transparency of tariffs index (0–8)	6		Time (ho Total tax
/	Reliability of supply and transparency of tariffs index (0–8) Registering property (rank)	140		
	Reliability of supply and transparency of tariffs index (0–8) Registering property (rank) <u>Score for registering property (0–100)</u> Procedures (number)	140 51.87 8		Total tax
	Reliability of supply and transparency of tariffs index (0–8) Registering property (rank) Score for registering property (0–100)	140 51.87		Total tax

V

	 Reform making it 	easier to do business
Sub-Saharan Africa Ease of doing business score (0–100)	35.34	GNI per capita Population
Getting credit (rank) Score for getting credit (0–100) Strength of legal rights index (0–12) Depth of credit information index (0–8) Credit bureau coverage (% of adults) Credit registry coverage (% of adults)	178 10.00 2 0 0.0 0.0	Trading across Score for trading Time to export Documentary con Border complianc Cost to export Documentary con
Protecting minority investors (ank) Score for protecting minority investors (0–100) Extent of disclosure index (0–10) Extent of director liability index (0–10) Extent of shareholder suits index (0–10) Extent of shareholder rights index (0–10) Extent of comporate transparency index (0–10) Paying taxes (rank) Score for paying taxes (0–100)	180 26.67 2 1 5 2 3 3 3 66 76.75	Border compliant Time to import Documentary con Border compliant Cost to import Documentary con Border compliant Enforcing contt Score for enforcin Time (days)
Payments (number per year) Time (hours per year) Total tax and contribution rate (% of profit) Postfiling index (0–100) OECD high income	37 210 31.4 95.87	Cost (% of claim Quality of judicial Resolving insol Score for resolvin Time (years) Cost (% of estate Recovery rate (ce Strength of insolv GNI per capit
Ease of doing business score (0–100)	77.68	Population
Getting credit (rank) Score for getting credit (0–100) Strength of legal rights index (0–12) Depth of credit information index (0–8) Credit bureau coverage (% of adults) Credit registry coverage (% of adults) Protecting minority investors (0–100) Extent of disclosure index (0–10) Extent of disclosure index (0–10) Extent of disclosure index (0–10) Extent of director liability index (0–10) Extent of ownership and control index (0–10) Extent of ownership and control index (0–10) Extent of corporate transparency index (0–10) Paying taxes (rank) Score for paying taxes (0–100) Payments (number per year) Time (hours per year) Total tax and contribution rate (% of profit) Postfiling index (0–100)	73 60.00 5 7 15.7 67.7 7 60 7 7 6 6 6 9 9 5 9 9 5 9 9 34 84.58 84.58 9 147.5 47.0 93.60	Trading across Score for trading Time to export Documentary com Border complianc Cost to export Documentary con Border complianc Time to import Documentary con Border complianc Cost to import Documentary con Border complianc Enforcing contr Score for enforcin Time (days) Cost (% of claim Quality of judicial Resolving insol Score for resolvin Time (years) Cost (% of estate Recovery rate (ce Strength of insolv
South Asia	64.22	GNI per capit
Ease of doing business score (0–100) Getting credit (rank) Score for getting credit (0–100) Strength of legal rights index (0–12) Depth of credit information index (0–8) Credit bureau coverage (% of adults) Credit registry coverage (% of adults)	61.22 124 40.00 2 6 46.5 0.0	Population Trading across Score for trading Time to export Documentary con Border complianc Cost to export
Protecting minority investors (rank) Score for protecting minority investors (0–100) Extent of disclosure index (0–10) Extent of director liability index (0–10) Extent of shareholder suits index (0–10) Extent of shareholder rights index (0–10) Extent of corporate transparency index (0–10) Extent of corporate transparency index (0–10)	38 66.67 8 7 7 7 6 7	Documentary con Border complianc Time to import Documentary con Border complianc Cost to import Documentary con Border complianc
Paying taxes (rank) Score for paying taxes (0–100) Payments (number per year) Time (hours per year) Total tax and contribution rate (% of profit) Postfiling index (0–100)	141 59.79 36 129 55.2 49.31	 Enforcing conti Score for enforcin Time (days) Cost (% of claim Quality of judicial Resolving insol Score for resolvin Time (years) Cost (% of estate

easie	r to do business X Change making it more difficult	t to do business
	GNI per capita (US\$) Population	356 12,575,714
	Trading across borders (rank) Score for trading across borders (0–100)	180 26.19
	Time to export Documentary compliance (hours) Border compliance (hours)	192 146
	Cost to export Documentary compliance (US\$) Border compliance (US\$)	194 763
	Time to import Documentary compliance (hours) Border compliance (hours) Cost to import	360 179
	Documentary compliance (US\$) Border compliance (US\$)	350 781
	Enforcing contracts (rank)	85
	Score for enforcing contracts (0–100) Time (days)	58.99 228
	Cost (% of claim value) Quality of judicial processes index (0–18)	30.0 3.5
	Resolving insolvency (rank)	168
	Score for resolving insolvency (0–100)	0.00
	Time (years) Cost (% of estate)	no practice no practice
	Recovery rate (cents on the dollar)	0.0
	Strength of insolvency framework index (0–16)	0.0
	GNI per capita (US\$) Population	27,180 46,572,028
	Trading across borders (rank)	1
	Score for trading across borders (0–100) Time to export	100.00
	Documentary compliance (hours) Border compliance (hours) <i>Cost to export</i>	1 0
	Documentary compliance (US\$) Border compliance (US\$)	0 0
	Time to import Documentary compliance (hours) Border compliance (hours)	1 0
	Cost to import Documentary compliance (US\$) Border compliance (US\$)	0 0
	Enforcing contracts (rank) Score for enforcing contracts (0–100) Time (days)	23 70.90 510
	Cost (% of claim value) Quality of judicial processes index (0–18)	17.2 11.5
	Resolving insolvency (rank) Score for resolving insolvency (0–100)	19 79.10
	Time (years) Cost (% of estate)	1.5 11.0
	Recovery rate (cents on the dollar)	77.3
	Strength of insolvency framework index (0–16)	12.0
	GNI per capita (US\$)	3,840
	Population	21,444,000
	Trading across borders (rank) Score for trading across borders (0–100) Time to export	93 73.29
	Documentary compliance (hours) Border compliance (hours) <i>Cost to export</i>	48 43
	Documentary compliance (US\$) Border compliance (US\$) <i>Time to import</i>	58 366
	Documentary compliance (hours) Border compliance (hours) Cost to import	48 72
	Documentary compliance (US\$) Border compliance (US\$)	283 300
~	Enforcing contracts (rank)	164
	Score for enforcing contracts (0–100) Time (days)	41.16 1,318
	Cost (% of claim value) Quality of judicial processes index (0–18)	22.8 8.5
	Resolving insolvency (rank) Score for resolving insolvency (0–100)	92 45.05
	Time (years) Cost (% of estate)	1.7 10.0
	Recovery rate (cents on the dollar) Strength of insolvency framework index (0–16)	43.1 7.0

 Reform making it easier to do business X Change making it more difficult to do business

ST. KITTS AND NEVIS Ease of doing business rank (1–190)	140	La Ea
Starting a business (rank)	95	Ge
Score for starting a business (0–100) Procedures (number)	85.78 7	Sc Str
Time (days)	18.5	De
Cost (% of income per capita) Minimum capital (% of income per capita)	7.0 0.0	Cr Cr
Dealing with construction permits (rank)	47	Pr
Score for dealing with construction permits (0–100 Procedures (number)) 74.62	Sci
Time (days)	105	Ex
Cost (% of warehouse value) Building quality control index (0—15)	0.3 7.0	Ea Ex
Getting electricity (rank)	102	Ex Ex
Score for getting electricity (0–100) Procedures (number)	70.11 4	Pa
Time (days) Cost (% of income per capita)	18 234.2	Sc Pa
Reliability of supply and transparency of tariffs index		Tir To
Registering property (rank) Score for registering property (0–100)	185 28.80	Po
Procedures (number)	6	
Time (days) Cost (% of property value)	224 11.0	
Quality of land administration index (0-30)	9.0	
ST. LUCIA Ease of doing business rank (1–190)	93	La Ea
Starting a business (rank)	70	Ge
Score for starting a business (0–100) Procedures (number)	89.18 5	Sc Str
Time (days) Cost (% of income per capita)	11 18.4	De Cr
Minimum capital (% of income per capita)	0.0	Cr
Dealing with construction permits (rank) Score for dealing with construction permits (0–100	32) 76.33	Pr So
Procedures (number)	14	Ex
Time (days) Cost (% of warehouse value)	116 0.6	Ex Ea
Building quality control index (0–15)	10.5	Ex Ex
Getting electricity (rank) Score for getting electricity (0–100)	49 82.97	Ex
Procedures (number)	6 26	Pa
Time (days) Cost (% of income per capita)	174.4	Sc Pa
Reliability of supply and transparency of tariffs index	(0-8) 7	Tir To
Registering property (rank) Score for registering property (0–100)	104 59.90	Po
Procedures (number) Time (days)	9 17	
Cost (% of property value)	7.2	
Quality of land administration index (0–30)	18.5	
ST. VINCENT AND THE GRENAL Ease of doing business rank (1–190)	18.5	La Ea
ST. VINCENT AND THE GRENAL Ease of doing business rank (1–190) Starting a business (rank)	18.5 DINES 130 88	Ea
ST. VINCENT AND THE GRENAU Ease of doing business rank (1–190) Starting a business (rank) Score for starting a business (0–100) Procedures (number)	18.5 DINES 130 88 86.87 7	Ea Ge Sc Str
ST. VINCENT AND THE GRENAU Ease of doing business rank (1–190) Starting a business (rank) Score for starting a business (0–100) Procedures (number) Time (days) Cost (% of income per capita)	18.5 DINES 130 86.87 7 10 15.4	Ea Sc Str De Cr
ST. VINCENT AND THE GRENAU Ease of doing business rank (1–190) Starting a business (rank) Score for starting a business (0–100) Procedures (number) Time (days)	18.5 DINES 130 88 86.87 7 10	Ea Sc Str De Cr Cr
ST. VINCENT AND THE GRENAU Ease of doing business rank (1–190) Starting a business (rank) Score for starting a business (0–100) Procedures (number) Time (days) Cost (% of income per capita)	18.5 DINES 130 88 86.87 7 10 15.4 0.0 49	Ea Sc Str De Cr
ST. VINCENT AND THE GRENAU Ease of doing business rank (1–190) Starting a business (rank) Score for starting a business (0–100) Procedures (number) Time (days) Cost (% of income per capita) Minimum capital (% of income per capita) Dealing with construction permits (0–100 Procedures (number)	18.5 DINES 130 88 86.87 7 10 15.4 0.0 9 74.42 14	Ea Sc Stu De Cr Cr Cr Cr Cr Cr Ex
ST. VINCENT AND THE GRENAL Ease of doing business rank (1–190) Starting a business (rank) Score for starting a business (0–100) Procedures (number) Time (days) Cost (% of income per capita) Minimum capital (% of income per capita) Dealing with construction permits (rank) Score for dealing with construction permits (0–100 Procedures (number) Time (days) Cost (% of warehouse value)	18.5 DINES 130 88 86.87 7 10 15.4 0.0 9 74.42 14 92 0.1	Ea Sc Stu De Cr Cr Cr Cr Sc Ex Ex Ex Ea
ST. VINCENT AND THE GRENAU Ease of doing business rank (1–190) Starting a business (rank) Score for starting a business (0–100) Procedures (number) Time (days) Cost (% of income per capita) Minimum capital (% of income per capita) Dealing with construction permits (rank) Score for dealing with construction permits (0–100 Procedures (number) Time (days) Cost (% of warehouse value) Building quality control index (0–15)	18.5 DINES 130 88 86.87 7 10 15.4 0.0 9 74.42 14 92 0.1 8.0	Ea Sc Stu De Cr Cr Cr Cr Ex Ex Ex Ea Ex Ex Ex
ST. VINCENT AND THE GRENAL Ease of doing business rank (1–190) Starting a business (rank) Score for starting a business (0–100) Procedures (number) Time (days) Cost (% of income per capita) Minimum capital (% of income per capita) Dealing with construction permits (rank) Score for dealing with construction permits (0–100 Procedures (number) Time (days) Cost (% of warehouse value)	18.5 DINES 130 88 86.87 7 10 15.4 0.0 9 74.42 14 92 0.1	Ea Sc Stu De Cr Cr Cr Sc Ex Ex Ex Ea Ex
ST. VINCENT AND THE GRENAU Ease of doing business rank (1–190) Starting a business (rank) Score for starting a business (0–100) Procedures (number) Time (days) Cost (% of income per capita) Minimum capital (% of income per capita) Dealing with construction permits (rank) Score for dealing with construction permits (0–100 Procedures (number) Time (days) Cost (% of warehouse value) Building quality control index (0–15) Getting electricity (0–100) Procedures (number)	18.5 DINES 130 88 86.87 7 10 15.4 0.0 15.4 0.0 99 0.1 8.0 98	Ea Sc Stu De Cr Cr Cr Cr Ex Ex Ex Ea Ex Ex Ex
ST. VINCENT AND THE GRENAL Ease of doing business rank (1–190) Starting a business (rank) Score for starting a business (0–100) Procedures (number) Time (days) Cost (% of income per capita) Minimum capital (% of income per capita) Dealing with construction permits (0–100 Procedures (number) Time (days) Cost (% of warehouse value) Building quality control index (0–15) Getting electricity (rank) Score for getting electricity (0–100) Procedures (number) Time (days) Cost (% of income per capita)	18.5 DINIES 130 88 86.87 7 10 15.4 0.0 15.4 0.0 15.4 0.0 15.4 0.0 15.4 0.0 15.4 0.0 15.4 0.0 15.4 0.0 15.4 14 92 0.1 8.0 14 98 71.16 3 52 47.9	Ea Scc Str De Cr Cr Cr Cr Cr Scc Ex Ex Ex Ex Ex Ex Ex Ex Ex Ex Ex Ex Ex
ST. VINCENT AND THE GRENAU Ease of doing business rank (1–190) Starting a business (rank) Score for starting a business (0–100) Procedures (number) Time (days) Cost (% of income per capita) Minimum capital (% of income per capita) Dealing with construction permits (0–100 Procedures (number) Time (days) Cost (% of warehouse value) Building quality control index (0–15) Getting electricity (rank) Score for getting electricity (0–100) Procedures (number) Time (days) Cost (% of income per capita) Reliability of supply and transparency of tariffs index	18.5 DINES 130 88 86.87 7 10 15.4 0.0 9 74.42 14 92 0.1 8.0 98 71.16 3 52 47.9 (0-8) 0	Ea Score Stu Dee Cr Cr Cr Cr Ex Ex Ex Ex Ex Ex Ex Ex Ex Ex Ex Tr To
ST. VINCENT AND THE GRENAL Ease of doing business rank (1–190) Starting a business (rank) Score for starting a business (0–100) Procedures (number) Time (days) Cost (% of income per capita) Minimum capital (% of income per capita) Dealing with construction permits (rank) Score for dealing with construction permits (0–100 Procedures (number) Time (days) Cost (% of warehouse value) Building quality control index (0–15) Getting electricity (rank) Score for getting electricity (0–100) Procedures (number) Time (days) Cost (% of income per capita) Reliability of supply and transparency of tariffs index Registering property (rank) Score for getting roperty (0–100)	18.5 DINES 130 88 86.87 7 10 15.4 0.0 9 74.42 14 92 0.1 14 92 0.1 14 92 0.1 14 92 0.1 14 92 0.1 14 92 0.1 14 92 0.1 14 92 0.1 14 92 0.1 14 92 0.1 14 92 0.1 14 92 0.1 14 92 0.1 14 92 0.1 14 98 8.0 14 98 8.0 14 98 8.0 14 98 8.0 14 98 8.0 14 98 8.0 14 98 8.0 14 98 8.0 14 98 8.0 14 98 8.0 14 98 8.0 14 98 8.0 14 98 14 98 8.0 14 98 8.0 14 98 15.4 0.1 14 98 14 98 0.1 16 16 16 17 16 16 17 16 17 16 17 16 16 17 16 16 17 16 17 16 16 17 16 16 17 16 16 17 16 16 17 16 16 17 16 16 17 16 16 17 16 16 17 16 16 17 16 16 17 16 16 17 16 17 17 16 17 17 16 17 17 17 17 17 17 17 17 17 17	Ea Scc Stu Dee Crr Cr Cr Cr Scc Ex Ex Ex Ex Ex Ex Ex Ex Ex Ex Ex Ex Ex
ST. VINCENT AND THE GRENAL Ease of doing business rank (1–190) Starting a business (rank) Score for starting a business (0–100) Procedures (number) Time (days) Cost (% of income per capita) Minimum capital (% of income per capita) Dealing with construction permits (nank) Score for dealing with construction permits (0–100 Procedures (number) Time (days) Cost (% of or warehouse value) Building quality control index (0–15) Getting electricity (rank) Score for getting electricity (0–100) Procedures (number) Time (days) Cost (% of income per capita) Reliability of supply and transparency of tariffs index Registering property (rank)	18.5 DINIES 130 88 86.87 7 10 15.4 0.0 15.4 0.0 15.4 0.0 15.4 0.0 15.4 0.0 15.4 0.0 15.4 0.0 15.4 0.0 15.4 0.0 15.4 0.0 15.4 0.0 15.4 0.0 15.4 14 92 0.1 8.0 14 98 71.16 3 52 47.9 0 17.116 13.0 13.0 14.0 15.4 15.6 15.6 14.0 15.6 14.0 15.6 14.0 15.6 14.0 15.6 14.0 15.6 14.0 15.6 14.0 15.6 14.0 15.6 15.6 14.0 15.6 15.6 14.0 15.6 15	Ea Score Stu Dee Cr Cr Cr Cr Ex Ex Ex Ex Ex Ex Ex Ex Ex Ex Ex Tr To
ST. VINCENT AND THE GRENAL Ease of doing business rank (1–190) Starting a business (rank) Score for starting a business (0–100) Procedures (number) Time (days) Cost (% of income per capita) Minimum capital (% of income per capita) Dealing with construction permits (0–100) Procedures (number) Time (days) Cost (% of warehouse value) Building quality control index (0–15) Getting electricity (rank) Score for getting electricity (0–100) Procedures (number) Time (days) Cost (% of income per capita) Building quality control index (0–15) Getting electricity (rank) Score for getting property (rank) Registering property (rank) Score for registering property (nank) Score for registering property (nank) Score for registering property (nank) Score for registering property (nank)	18.5 DINES 130 88 86.87 7 10 15.4 0.0 97 4.42 0.1 14 92 0.1 8.0 98 71.16 3 52 47.9 0 (0-8) 0 171 43.10 7	EaGrSccStitDefectorCrCrCrCrSccExxExxExxExxExxPaTirTo

	Reform making it ease
Latin America & Caribbean Ease of doing business score (0–100)	54.36
Getting credit (rank)	161
Score for getting credit (0-100)	25.00
Strength of legal rights index (0–12) Depth of credit information index (0–8)	5 0
Credit bureau coverage (% of adults)	0.0
Credit registry coverage (% of adults)	0.0
Protecting minority investors (rank)	122
Score for protecting minority investors (0–100) Extent of disclosure index (0–10)	48.33
Extent of director liability index (0-10)	8
Ease of shareholder suits index (0–10) Extent of shareholder rights index (0–10)	8
Extent of ownership and control index (0-10)	1
Extent of corporate transparency index (0–10)	4
Paying taxes (rank) Score for paying taxes (0–100)	124 64.41
Payments (number per year)	39
Time (hours per year)	203
Total tax and contribution rate (% of profit) Postfiling index (0–100)	49.7 75.73
Latin America & Caribbean	
Ease of doing business score (0–100)	63.02
Getting credit (rank)	161
Score for getting credit (0–100)	25.00
Strength of legal rights index (0–12) Depth of credit information index (0–8)	5 0
Credit bureau coverage (% of adults)	0.0
Credit registry coverage (% of adults)	0.0
Protecting minority investors (rank) Score for protecting minority investors (0–100)	99 51.67
Extent of disclosure index (0–10)	4
Extent of director liability index (0–10) Ease of shareholder suits index (0–10)	8 8
Extent of shareholder rights index (0–10)	4
Extent of ownership and control index (0–10) Extent of corporate transparency index (0–10)	4
Paying taxes (rank) Score for paying taxes (0–100)	73 75.73
Payments (number per year)	35 110
Time (hours per year) Total tax and contribution rate (% of profit)	34.7
Postfiling index (0–100)	77.80
Latin America & Caribbean	56.25
Ease of doing business score (0–100)	56.35
Getting credit (rank) Score for getting credit (0–100)	161 25.00
Strength of legal rights index (0-12)	5
Depth of credit information index (0–8) Credit bureau coverage (% of adults)	0 0.0
Credit registry coverage (% of adults)	0.0
Protecting minority investors (rank)	99
Score for protecting minority investors (0–100) Extent of disclosure index (0–10)	51.67 4
Extent of director liability index (0–10)	4 8
Ease of shareholder suits index (0–10) Extent of shareholder rights index (0–10)	8 4
Extent of smallenoider rights index (0–10) Extent of ownership and control index (0–10)	4
Extent of corporate transparency index (0-10)	3
Paying taxes (rank)	103
Score for paying taxes (0–100) Payments (number per year)	70.26 36
Time (hours per year)	108
Total tax and contribution rate (% of profit) Postfiling index (0–100)	39.3 63.89
	05.05

	GNI per capita (US\$) Population	16,030 55,345
	Trading across borders (rank)	68
	Score for trading across borders (141K)	81.04
	Time to export	24
	Documentary compliance (hours) Border compliance (hours)	24 27
	Cost to export	100
	Documentary compliance (US\$) Border compliance (US\$)	100 335
	Time to import	
	Documentary compliance (hours) Border compliance (hours)	33 37
	Cost to import	57
	Documentary compliance (US\$) Border compliance (US\$)	90 211
	Border compliance (US\$)	311
	Enforcing contracts (rank)	51 65.51
	Score for enforcing contracts (0–100) Time (days)	578
	Cost (% of claim value)	26.6
	Quality of judicial processes index (0–18)	11.5
	Resolving insolvency (rank)	168
	Score for resolving insolvency (0–100)	0.00
	Time (years) Cost (% of estate)	no practice no practice
	Recovery rate (cents on the dollar)	0.0
	Strength of insolvency framework index (0–16)	0.0
_	GNI per capita (US\$)	8,780
	Population	178,844
	Trading across borders (rank) Score for trading across borders (0–100)	90 73.87
	Time to export	75.07
	Documentary compliance (hours)	19
	Border compliance (hours) Cost to export	27
	Documentary compliance (US\$)	63
	Border compliance (US\$) Time to import	718
	Documentary compliance (hours)	14
	Border compliance (hours)	27
	Cost to import Documentary compliance (US\$)	98
	Border compliance (US\$)	842
	Enforcing contracts (rank)	75
	Score for enforcing contracts (0–100)	59.67
	Time (days) Cost (% of claim value)	645 37.3
	Quality of judicial processes index (0–18)	11.5
		120
	Resolving insolvency (rank) Score for resolving insolvency (0–100)	130 35.89
	Time (years)	2.0
	Cost (% of estate)	9.0 43.5
	Recovery rate (cents on the dollar) Strength of insolvency framework index (0–16)	43.5
	GNI per capita (US\$)	6,990
	Population	109,897
	Trading across borders (rank)	81
	Score for trading across borders (0–100)	77.35
	Time to export Documentary compliance (hours)	48
	Border compliance (hours)	28
	Cost to export Documentary compliance (US\$)	80
	Border compliance (US\$)	340
	Time to import	24
	Documentary compliance (hours) Border compliance (hours)	24 48
	Cost to import	
	Documentary compliance (US\$) Border compliance (US\$)	90 540
		540
	Enforcing contracts (rank)	56
	Score for enforcing contracts (0–100) Time (days)	63.66 595
	Cost (% of claim value)	30.3
	Quality of judicial processes index (0–18)	11.5
	Resolving insolvency (rank)	168
	Score for resolving insolvency (0-100)	0.00
	Time (years) Cost (% of estate)	no practice no practice
	Recovery rate (cents on the dollar)	0.0
	Strength of insolvency framework index (0–16)	0.0

Strength of insolvency framework index (0-16)

SUDAN Ease of doing business rank (1–190)	162	Sub-Saharan Africa Ease of doing business score (0–100)	48.84	GNI per capita (US\$) Population	2,3 40,533,3
Starting a business (rank)	156	 Getting credit (rank) 	161	Trading across borders (rank)	
Score for starting a business (0–100)	76.35	Score for getting credit (0–100)	25.00	Score for trading across borders (0–100)	18
rocedures (number)	9.5	Strength of legal rights index (0-12)	5	Time to export	
ime (days)	34.5	Depth of credit information index (0–8)	0	Documentary compliance (hours)	
Cost (% of income per capita)	20.9	Credit bureau coverage (% of adults)	3.1	Border compliance (hours)	
Ainimum capital (% of income per capita)	0.0	Credit registry coverage (% of adults)	0.0	Cost to export Documentary compliance (US\$)	
Dealing with construction permits (rank)	105	 Protecting minority investors (rank) 	168	Border compliance (US\$)	
core for dealing with construction permits (0–100)	67.06	Score for protecting minority investors (0–100)	35.00	Time to import	
rocedures (number)	14	Extent of disclosure index (0–10)	3	Documentary compliance (hours)	
ime (days)	240	Extent of director liability index (0-10)	1	Border compliance (hours)	
ost (% of warehouse value)	1.5	Ease of shareholder suits index (0–10)	6	Cost to import	
uilding quality control index (0–15)	11.0	Extent of shareholder rights index (0–10)	5	Documentary compliance (US\$)	
	100	Extent of ownership and control index (0–10)	3	Border compliance (US\$)	1,
ietting electricity (rank) core for getting electricity (0–100)	120 63.98	Extent of corporate transparency index (0–10)	3	 Enforcing contracts (rank) 	
rocedures (number)	5	Paying taxes (rank)	163	Score for enforcing contracts (0–100)	4
me (days)	70	Score for paying taxes (0–100)	51.80	Time (days)	
ost (% of income per capita)	2,075.7	Payments (number per year)	42	Cost (% of claim value)	
eliability of supply and transparency of tariffs index (0-8)	3	Time (hours per year)	180	Quality of judicial processes index (0-18)	
		Total tax and contribution rate (% of profit)	45.4		
egistering property (rank)	93	Postfiling index (0–100)	20.20	 Resolving insolvency (rank) 	
ore for registering property (0–100)	63.67			Score for resolving insolvency (0–100)	3
rocedures (number)	6			Time (years)	
me (days)	11			Cost (% of estate)	
ost (% of property value)	2.6			Recovery rate (cents on the dollar)	1
uality of land administration index (0–30)	5.5			Strength of insolvency framework index (0–16)	
URINAME ase of doing business rank (1–190)	165	Latin America & Caribbean Ease of doing business score (0–100)	48.05	GNI per capita (US\$) Population	6, 563,
<u> </u>		3 ()			565,
tarting a business (rank)	182	Getting credit (rank)	178	Trading across borders (rank) Score for trading across borders (0–100)	7
core for starting a business (0–100) rocedures (number)	60.71 8.5	Score for getting credit (0–100) Strength of legal rights index (0–12)	10.00 2	Time to export	7
me (days)	8.5 66.5	Depth of credit information index (0–12)	2	Documentary compliance (hours)	
ost (% of income per capita)	93.4	Credit bureau coverage (% of adults)	0.0	Border compliance (hours)	
inimum capital (% of income per capita)	0.0	Credit registry coverage (% of adults)	0.0	Cost to export	
				Documentary compliance (US\$)	
ealing with construction permits (rank)	114	Protecting minority investors (rank)	168	Border compliance (US\$)	
core for dealing with construction permits (0-100)	66.37	Score for protecting minority investors (0–100)	35.00	Time to import	
rocedures (number)	10	Extent of disclosure index (0-10)	1	Documentary compliance (hours)	
me (days)	223	Extent of director liability index (0–10)	0	Border compliance (hours)	
ost (% of warehouse value)	0.2	Ease of shareholder suits index $(0-10)$	6	Cost to import	
uilding quality control index (0–15)	6.5	Extent of shareholder rights index (0–10)	8	Documentary compliance (US\$)	
etting electricity (rank)	138	Extent of ownership and control index (0–10) Extent of corporate transparency index (0–10)	4	Border compliance (US\$)	
core for getting electricity (0–100)	58.21	Extent of corporate transparency index (0–10)	Z	Enforcing contracts (rank)	
rocedures (number)	4	Paying taxes (rank)	105	Score for enforcing contracts (0–100)	2
me (days)	113	Score for paying taxes (0–100)	69.44	Time (days)	1
ost (% of income per capita)	743.2	Payments (number per year)	30	Cost (% of claim value)	
eliability of supply and transparency of tariffs index (0-8)	0	Time (hours per year)	199	Quality of judicial processes index (0-18)	
		Total tax and contribution rate (% of profit)	27.9		
egistering property (rank)	160	Postfiling index (0–100)	48.39	Resolving insolvency (rank)	
ore for registering property (0–100)	45.95			Score for resolving insolvency (0–100)	3
ocedures (number)	6			Time (years)	
me (days) ost (% of property value)	46 13.7			Cost (% of estate) Recovery rate (cents on the dollar)	
uality of land administration index (0–30)	11.5			Strength of insolvency framework index (0–16)	
	1115				
wase of doing business rank (1–190)	12	OECD high income Ease of doing business score (0–100)	81.27	GNI per capita (US\$) Population	52, 10,067,
					10,007,
arting a business (rank)	18	Getting credit (rank)	85	Trading across borders (rank)	0
ore for starting a business (0–100) Decedures (number)	94.69 3	Score for getting credit (0–100) Strength of legal rights index (0–12)	55.00	Score for trading across borders (0–100)	9
ne (days)	5	Depth of credit information index (0–12)	6 5	Time to export Documentary compliance (hours)	
ist (% of income per capita)	0.5	Credit bureau coverage (% of adults)	100.0	Border compliance (hours)	
nimum capital (% of income per capita)	10.8	Credit registry coverage (% of adults)	0.0	Cost to export	
		,		Documentary compliance (US\$)	
ealing with construction permits (rank)	25	Protecting minority investors (rank)	33	Border compliance (US\$)	
ore for dealing with construction permits (0–100)	77.97	Score for protecting minority investors (0–100)	68.33	Time to import	
ocedures (number)	8	Extent of disclosure index (0–10)	8	Documentary compliance (hours)	
me (days)	117	Extent of director liability index (0–10)	4	Border compliance (hours)	
ost (% of warehouse value) iilding quality control index (0–15)	2.0 9.0	Ease of shareholder suits index (0–10) Extent of shareholder rights index (0–10)	7 7	Cost to import Documentary compliance (US\$)	
many quality control illuex (0–15)	9.0	Extent of snareholder rights index (U–10) Extent of ownership and control index (U–10)	7	Border compliance (US\$)	
etting electricity (rank)	9	Extent of corporate transparency index (0–10)	8	- inder compliance (054)	
ore for getting electricity (0–100)	96.21	,, ,	-	Enforcing contracts (rank)	
ocedures (number)	3	Paying taxes (rank)	27	Score for enforcing contracts (0–100)	6
me (days)	52	Score for paying taxes (0-100)	85.28	Time (days)	
ost (% of income per capita)	30.2	Payments (number per year)	6	Cost (% of claim value)	
eliability of supply and transparency of tariffs index (0–8)	8	Time (hours per year)	122	Quality of judicial processes index (0–18)	
anistering property (rank)	10	Total tax and contribution rate (% of profit) Postfiling index (0–100)	49.1 90.75	Resolving insolvency (rank)	
egistering property (rank)	90.11	rosuming maex (U=100)	90.75	Score for resolving insolvency (rank)	7
	30.11				7
	1			lime (vears)	
ocedures (number)	1 7			Time (years) Cost (% of estate)	
core for registering property (0–100) rocedures (number) ime (days) ost (% of property value)					

Reform making it easier to do business
Change making it more difficult to do business

	SWITZERLAND Ease of doing business rank (1–190)	38	(
	Starting a business (rank)	77	(
	Score for starting a business (0–100) Procedures (number)	88.41 6	
	Time (days)	10	[
	Cost (% of income per capita) Minimum capital (% of income per capita)	2.3 25.0	(
	Dealing with construction permits (rank) Score for dealing with construction permits (0–100)	69 71.75	
	Procedures (number)	13	E
	Time (days) Cost (% of warehouse value) Building quality control index (0–15)	156 0.7 9.0	E
	Getting electricity (rank) Score for getting electricity (0–100)	11 94.41	E
	Procedures (number) Time (days)	3 39	
	Cost (% of income per capita) Reliability of supply and transparency of tariffs index (0–8)	58.1 7	1
	Registering property (rank)	16	F
	Score for registering property (0–100) Procedures (number)	86.12 4	
	Time (days) Cost (% of property value)	16 0.3	
	Quality of land administration index (0-30)	23.5	
	SYRIAN ARAB REPUBLIC Ease of doing business rank (1–190)	179	l
	Starting a business (rank)	136	(
	Score for starting a business (0–100) Procedures (number)	80.99 7.5	
	Time (days) Cost (% of income per capita)	15.5 7.6	[
	Minimum capital (% of income per capita)	75.7	(
	Dealing with construction permits (rank) Score for dealing with construction permits (0–100)	186 0.00	9
	Procedures (number) Time (days)	no practice no practice	E
	Cost (% of warehouse value) Building quality control index (0–15)	no practice no practice	E
		158	l
	Getting electricity (rank) Score for getting electricity (0–100)	52.07	
	Procedures (number) Time (days)	5 146	
	Cost (% of income per capita) Reliability of supply and transparency of tariffs index (0–8)	223.1 0	F T T
	Registering property (rank) Score for registering property (0–100)	157 46.88	F
	Procedures (number) Time (days)	4	
	Cost (% of property value)	28.0	
	Quality of land administration index (0–30)	10.5	
	TAIWAN, CHINA Ease of doing business rank (1–190)	13	l
	Starting a business (rank)	20	(
	Score for starting a business (0–100) Procedures (number)	94.43 3	0
	Time (days) Cost (% of income per capita)	10 1.9	[
	Minimum capital (% of income per capita)	0.0	(
'	Dealing with construction permits (rank) Score for dealing with construction permits (0–100)	2 87.11	× 1
	Procedures (number) Time (days)	10 82	E
	Cost (% of warehouse value) Building quality control index (0–15)	0.4 13.0	8
	Getting electricity (rank)	8	6
	Score for getting electricity (0–100) Procedures (number)	96.32	ļ
	Time (days) Cost (% of income per capita)	22 38.6	F
	Reliability of supply and transparency of tariffs index (0-8)	7	1
	Registering property (rank) Score for registering property (0–100)	19 83.89	F
	Procedures (number) Time (days)	3 4	
	Cost (% of property value) Quality of land administration index (0–30)	6.2 28.5	
_	. ,		

	✔ Reform making it e
OECD high income Ease of doing business score (0–100)	75.69
Getting credit (rank)	73
Score for getting credit (0–100)	60.00
Strength of legal rights index (0–12) Depth of credit information index (0–8)	6 6
Credit bureau coverage (% of adults)	25.4
Credit registry coverage (% of adults)	0.0
Protecting minority investors (rank)	110
Score for protecting minority investors (0–1) Extent of disclosure index (0–10)	00) 50.00 0
Extent of director liability index (0-10)	5
Ease of shareholder suits index (0–10) Extent of shareholder rights index (0–10)	5 8
Extent of ownership and control index (0-1	0) 5
Extent of corporate transparency index (0–1	0) 7
Paying taxes (rank)	20
Score for paying taxes (0–100) Payments (number per year)	87.66 19
Time (hours per year)	63 28.8
Total tax and contribution rate (% of profit) Postfiling index (0–100)	83.21
BRILLIS FOR A DISURS A FUSA	
Middle East & North Africa Ease of doing business score (0–100)	41.57
Getting credit (rank)	175
Score for getting credit (0–100)	15.00
Strength of legal rights index (0–12) Depth of credit information index (0–8)	1
Credit bureau coverage (% of adults)	0.0
Credit registry coverage (% of adults)	7.3
Protecting minority investors (rank)	95
Score for protecting minority investors (0–1) Extent of disclosure index (0–10)	00) 53.33 7
Extent of director liability index (0-10)	5
Ease of shareholder suits index (0–10) Extent of shareholder rights index (0–10)	3
Extent of ownership and control index (0-1	0) 5
Extent of corporate transparency index (0–1	0) 6
Paying taxes (rank)	85
Score for paying taxes (0–100) Payments (number per year)	73.97 20
Time (hours per year)	336
Total tax and contribution rate (% of profit) Postfiling index (0–100)	42.7 92.20
East Asia & Pacific	
Ease of doing business score (0–100)	80.90
Getting credit (rank)	99
Score for getting credit (0–100) Strength of legal rights index (0–12)	50.00 2
Depth of credit information index (0–12)	8
Credit bureau coverage (% of adults) Credit registry coverage (% of adults)	100.0 0.0
 Protecting minority investors (rank) Score for protecting minority investors (0–1) 	15 00) 75.00
Extent of disclosure index (0–10)	9
Extent of director liability index (0–10) Ease of shareholder suits index (0–10)	5 7
Extent of shareholder rights index (0–10)	7
Extent of ownership and control index (0–1 Extent of corporate transparency index (0–1	
Paying taxes (rank) Score for paying taxes (0–100)	29 85.10
Payments (number per year)	11
Time (hours per year) Total tax and contribution rate (% of profit)	221 34.6
Postfiling index (0–100)	92.21

sie	r to do business X Change making it more difficul	
	GNI per capita (US\$) Population	80,560 8,466,017
	Trading across borders (rank)	39
	Score for trading across borders (0–100) Time to export	91.79
	Documentary compliance (hours)	2
	Border compliance (hours) Cost to export	1
	Documentary compliance (US\$) Border compliance (US\$)	75 201
	Time to import	201
	Documentary compliance (hours) Border compliance (hours)	1
	Cost to import Documentary compliance (US\$)	75
	Border compliance (US\$)	201
	Enforcing contracts (rank)	55 64.09
	Score for enforcing contracts (0–100) Time (days)	598
	Cost (% of claim value) Quality of judicial processes index (0–18)	24.0 10.5
	Resolving insolvency (rank)	46
	Score for resolving insolvency (0-100)	62.67
	Time (years) Cost (% of estate)	3.0 4.5
	Recovery rate (cents on the dollar)	46.8
	Strength of insolvency framework index (0–16) GNI per capita (US\$)	12.0 1.037
	Population	18,269,868
	Trading across borders (rank)	178
	Score for trading across borders (0–100) Time to export	29.83
	Documentary compliance (hours) Border compliance (hours)	48 84
	Cost to export	
	Documentary compliance (US\$) Border compliance (US\$)	725 1,113
	Time to import Documentary compliance (hours)	149
	Border compliance (hours)	141
	Cost to import Documentary compliance (US\$)	742
	Border compliance (US\$)	828
	Enforcing contracts (rank) Score for enforcing contracts (0–100)	161 42.58
	Time (days)	872
	Cost (% of claim value) Quality of judicial processes index (0–18)	29.3 4.0
	Resolving insolvency (rank)	163
	Score for resolving insolvency (0–100) Time (years)	21.10 4.1
	Cost (% of estate)	16.0
	Recovery rate (cents on the dollar) Strength of insolvency framework index (0–16)	10.2 5.0
	GNI per capita (US\$)	24,984
	Population	23,571,227
	Trading across borders (rank) Score for trading across borders (0–100)	58 84.94
	Time to export Documentary compliance (hours)	5
	Border compliance (hours)	17
	Cost to export Documentary compliance (US\$)	84
	Border compliance (US\$) Time to import	335
	Documentary compliance (hours) Border compliance (hours)	4 47
	Cost to import	
	Documentary compliance (US\$) Border compliance (US\$)	65 340
	Enforcing contracts (rank)	11
	Score for enforcing contracts (0–100) Time (days)	75.11 510
	Cost (% of claim value)	18.3
	Quality of judicial processes index (0–18)	14.0
	Resolving insolvency (rank) Score for resolving insolvency (0–100)	23 77.06
	Time (years)	1.9
	Cost (% of estate) Recovery rate (cents on the dollar)	4.0 82.2
	Strength of insolvency framework index (0–16)	10.5

TAJIKISTAN		Europe & Central Asia	Reform making it e	GNI per capita (US\$)	cult to do busi 9
Ease of doing business rank (1–190)	126	Ease of doing business score (0–100)	57.11	Population	8,921,3
Starting a business (rank)	60	Getting credit (rank)	124	 Trading across borders (rank) 	1
Score for starting a business (0–100) Procedures (number)	90.70 4	Score for getting credit (0–100) Strength of legal rights index (0–12)	40.00	Score for trading across borders (0–100) Time to export	59.
Time (days)	4	Depth of credit information index (0–12)	7	Documentary compliance (hours)	
Cost (% of income per capita)	18.0	Credit bureau coverage (% of adults)	44.9	Border compliance (hours)	
Minimum capital (% of income per capita)	0.0	Credit registry coverage (% of adults)	0.0	Cost to export Documentary compliance (US\$)	3
Dealing with construction permits (rank)	135	Protecting minority investors (rank)	38	Border compliance (US\$)	3
Score for dealing with construction permits (0–100) Procedures (number)	61.26 25	Score for protecting minority investors (0–100) Extent of disclosure index (0–10)	66.67 8	<i>Time to import</i> Documentary compliance (hours)	1
Time (days)	182	Extent of director liability index (0–10)	6	Border compliance (hours)	1
Cost (% of warehouse value)	2.0	Ease of shareholder suits index (0-10)	6	Cost to import	
Building quality control index (0–15)	12.0	Extent of shareholder rights index (0–10) Extent of ownership and control index (0–10)	9 4	Documentary compliance (US\$) Border compliance (US\$)	2
Getting electricity (rank)	173	Extent of corporate transparency index (0–10)	7	border compliance (055)	2
Score for getting electricity (0–100)	34.74 9		120	Enforcing contracts (rank)	C 2
Procedures (number) Time (days)	133	Paying taxes (rank) Score for paying taxes (0–100)	136 61.35	Score for enforcing contracts (0–100) Time (days)	62. 4
Cost (% of income per capita)	893.0	Payments (number per year)	6	Cost (% of claim value)	2
Reliability of supply and transparency of tariffs index (0–8)	0	Time (hours per year) Total tax and contribution rate (% of profit)	224 67.3	Quality of judicial processes index (0–18)	
Registering property (rank)	91	Postfiling index (0–100)	40.40	Resolving insolvency (rank)	1
Score for registering property (0–100)	63.86			Score for resolving insolvency (0–100)	30
Procedures (number)	5			Time (years)	
Time (days) Cost (% of property value)	36 2.9			Cost (% of estate) Recovery rate (cents on the dollar)	3
Quality of land administration index (0–30)	7.5			Strength of insolvency framework index (0–16)	
TANZANIA		Sub-Saharan Africa		GNI per capita (US\$)	9
Ease of doing business rank (1–190)	144	Ease of doing business score (0–100)	53.63	Population	57,310,0
Starting a business (rank) Score for starting a business (0–100)	163 72.65	Getting credit (rank) Score for getting credit (0–100)	60 65.00	Trading across borders (rank) Score for trading across borders (0–100)	1 20.
Procedures (number)	10	Strength of legal rights index (0–12)	5	Time to export	20
Time (days)	27.5	Depth of credit information index (0-8)	8	Documentary compliance (hours)	
Cost (% of income per capita) Minimum capital (% of income per capita)	58.7 0.0	Credit bureau coverage (% of adults) Credit registry coverage (% of adults)	6.0 0.0	Border compliance (hours) Cost to export	
winimum capital (70 of income per capita)	0.0	creat registry coverage (to or addits)	0.0	Documentary compliance (US\$)	2
Dealing with construction permits (rank)	150	Protecting minority investors (rank)	131	Border compliance (US\$)	1,1
Score for dealing with construction permits (0–100) Procedures (number)	57.10 24	Score for protecting minority investors (0–100) Extent of disclosure index (0–10)	45.00 2	Time to import Documentary compliance (hours)	2
Time (days)	184	Extent of director liability index (0–10)	6	Border compliance (hours)	2
Cost (% of warehouse value)	6.0	Ease of shareholder suits index (0–10)	8	Cost to import	
Building quality control index (0–15)	12.0	Extent of shareholder rights index (0–10) Extent of ownership and control index (0–10)	4	Documentary compliance (US\$) Border compliance (US\$)	1,3
Getting electricity (rank)	83	Extent of corporate transparency index (0–10)	5		
Score for getting electricity (0–100)	74.61		167	Enforcing contracts (rank) Score for enforcing contracts (0–100)	61
Procedures (number) Time (days)	4 105	Paying taxes (rank) Score for paying taxes (0–100)	50.85	Time (days)	01
Cost (% of income per capita)	775.2	Payments (number per year)	60	Cost (% of claim value)	1
Reliability of supply and transparency of tariffs index (0–8)	5	Time (hours per year) Total tax and contribution rate (% of profit)	207 44.0	Quality of judicial processes index (0–18)	
Registering property (rank)	146	Postfiling index (0–100)	44.0	Resolving insolvency (rank)	
Score for registering property (0–100)	50.14			Score for resolving insolvency (0–100)	39
Procedures (number) Time (days)	8 67			Time (years) Cost (% of estate)	2
Cost (% of property value)	5.2			Recovery rate (cents on the dollar)	2
Quality of land administration index (0-30)	7.5			Strength of insolvency framework index (0–16)	
THAILAND		East Asia & Pacific		GNI per capita (US\$)	5,9
Ease of doing business rank (1–190)	27	Ease of doing business score (0–100)	78.45	Population	69,037,5
Starting a business (rank) Score for starting a business (0–100)	39 92.72	Getting credit (rank) Score for getting credit (0–100)	44 70.00	 Trading across borders (rank) Score for trading across borders (0–100) 	84
Procedures (number)	5	Strength of legal rights index (0–12)	7	Time to export	
Time (days)	4.5	Depth of credit information index (0–8)	7	Documentary compliance (hours)	
Cost (% of income per capita) Minimum capital (% of income per capita)	3.1 0.0	Credit bureau coverage (% of adults) Credit registry coverage (% of adults)	60.2 0.0	Border compliance (hours) Cost to export	
				Documentary compliance (US\$)	
Dealing with construction permits (rank)	67	Protecting minority investors (rank)	15	Border compliance (US\$)	
Score for dealing with construction permits (0–100) Procedures (number)	71.86 19	Score for protecting minority investors (0–100) Extent of disclosure index (0–10)	75.00 10	<i>Time to import</i> Documentary compliance (hours)	
īme (days)	118	Extent of director liability index (0-10)	7	Border compliance (hours)	
Cost (% of warehouse value) Building quality control index (0–15)	0.7 11.0	Ease of shareholder suits index (0–10) Extent of shareholder rights index (0–10)	8 6	Cost to import Documentary compliance (US\$)	
		Extent of ownership and control index (0–10)	7	Border compliance (US\$)	
Getting electricity (rank)	6	Extent of corporate transparency index (0-10)	7	Enforcing contracts (rank)	
Score for getting electricity (0–100) Procedures (number)	98.57 3	 Paying taxes (rank) 	59	Enforcing contracts (rank) Score for enforcing contracts (0–100)	67
Time (days)	30	Score for paying taxes (0-100)	77.72	Time (days)	
Cost (% of income per capita)	40.4 8	Payments (number per year)	21 229	Cost (% of claim value)	1
Reliability of supply and transparency of tariffs index (0–8)	õ	Time (hours per year) Total tax and contribution rate (% of profit)	229	Quality of judicial processes index (0–18)	
Registering property (rank)	66	Postfiling index (0–100)	73.41	Resolving insolvency (rank)	
Score for registering property (0–100) Procedures (number)	69.47 5			Score for resolving insolvency (0–100) Time (years)	76
noceaules (Ilulibel)	9			Cost (% of estate)	1
Time (days)	5				
Time (days) Cost (% of property value) Quality of land administration index (0–30)	7.2 19.0			Recovery rate (cents on the dollar) Strength of insolvency framework index (0–16)	6

✓ Reform making it easier to do business
✗ Change making it more difficult to do business

	TIMOR-LESTE		East
	Ease of doing business rank (1–190)	178	Ease
'	Starting a business (rank) Score for starting a business (0–100)	68 89.41	Gett
	Procedures (number)	6	Stren
	Time (days) Cost (% of income per capita)	13 0.6	Depth Credi
	Minimum capital (% of income per capita)	0.2	Credi
	Dealing with construction permits (rank)	161	Prote
	Score for dealing with construction permits (0–100) Procedures (number)	55.33 16	Score Exten
	Time (days)	207	Exten
	Cost (% of warehouse value) Building quality control index (0–15)	0.5 3.0	Ease Exten
	Getting electricity (rank)	123	Exten Exten
	Score for getting electricity (0-100)	63.24	
	Procedures (number) Time (days)	3 93	Payir Score
	Cost (% of income per capita) Reliability of supply and transparency of tariffs index (0–8)	1,170.2 0	Paym Time
			Total
	Registering property (rank) Score for registering property (0–100)	187 0.00	Postfi
	Procedures (number)	no practice	
	Time (days) Cost (% of property value)	no practice no practice	
	Quality of land administration index (0–30)	no practice	
	TOGO Ease of doing business rank (1–190)	137	Sub Ease
,	Starting a business (rank)	74	Gett
	Score for starting a business (0-100)	88.70	Score
	Procedures (number) Time (days)	4	Stren Depti
	Cost (% of income per capita)	41.7	Credi
	Minimum capital (% of income per capita)	6.7	Credi
'	Dealing with construction permits (rank) Score for dealing with construction permits (0–100)	133 61.79	Prote Score
	Procedures (number)	11	Exten
	Time (days) Cost (% of warehouse value)	163 8.5	Exten Ease
	Building quality control index (0-15)	8.0	Exten Exten
/	Getting electricity (rank)	105	Exten
	Score for getting electricity (0–100) Procedures (number)	69.96 3	🖌 Payir
	Time (days)	66	Score
	Cost (% of income per capita) Reliability of supply and transparency of tariffs index (0–8)	2,979.8 3	Paym Time
,	Registering property (rank)	127	Total Postfi
	Score for registering property (0–100)	54.88	
	Procedures (number) Time (days)	5 84	
	Cost (% of property value) Quality of land administration index (0–30)	5.9 9.5	
	TONGA	5.5	East
	Ease of doing business rank (1–190)	91	Ease
	Starting a business (rank) Score for starting a business (0–100)	58 90.88	Gett
	Procedures (number)	4	Stren
	Time (days) Cost (% of income per capita)	16 6.5	Depti Credi
	Minimum capital (% of income per capita)	0.0	Credi
	Dealing with construction permits (rank)	16	Prote
	Score for dealing with construction permits (0–100) Procedures (number)	81.05 13	Score Exten
	Time (days)	77	Exten
	Cost (% of warehouse value) Building quality control index (0–15)	1.8 12.0	Ease Exten
	Getting electricity (rank)	90	Exten Exten
	Score for getting electricity (0–100)	73.18	
	Procedures (number) Time (days)	5 42	Payir Score
	Cost (% of income per capita)	83.0 3	Paym Time
	Reliability of supply and transparency of family more to -81		
	Reliability of supply and transparency of tariffs index (0–8)	107	Total
	Registering property (rank) Score for registering property (0–100)	163 44.64	Total Postfi
	Registering property (rank) Score for registering property (0–100) Procedures (number)	44.64 4	
	Registering property (rank) Score for registering property (0–100)	44.64	

East Asia & Pacific		
Ease of doing business so	ore (0–100)	41.60
Getting credit (rank)		172
Score for getting credit (0-1		20.00
Strength of legal rights index Depth of credit information i		0 4
Credit bureau coverage (% o	of adults)	0.0
Credit registry coverage (%)	of adults)	7.2
Protecting minority inve	stors (rank)	99
Score for protecting minority		51.67
Extent of disclosure index (0 Extent of director liability inc		5 4
Ease of shareholder suits inc		5
Extent of shareholder rights		8 4
Extent of ownership and cor Extent of corporate transpare		5
Device a factor (mail)		140
Paying taxes (rank) Score for paying taxes (0–10)0)	140 60.32
Payments (number per year)		18
Time (hours per year) Total tax and contribution ra	te (% of profit)	276 11.2
Postfiling index (0–100)		1.38
Sub-Saharan Africa		
Ease of doing business so	ore (0–100)	55.20
Getting credit (rank)		144
Score for getting credit (0-1		30.00
Strength of legal rights index Depth of credit information i		6 0
Credit bureau coverage (% c		0.4
Credit registry coverage (%	of adults)	0.6
Protecting minority inve	stors (rank)	149
Score for protecting minority	investors (0-100)	40.00
Extent of disclosure index (0 Extent of director liability inc		7 1
Ease of shareholder suits inc		5
Extent of shareholder rights		4
Extent of ownership and cor Extent of corporate transpare		3 4
Paying taxes (rank) Score for paying taxes (0–10)	10)	172 47.33
Payments (number per year)	(0)	49
Time (hours per year)	to (0) (159
Total tax and contribution ra Postfiling index (0–100)	te (% of profit)	48.2 14.85
rostning mack (or ros)		1.105
East Asia & Pacific		
Ease of doing business so	ore (0–100)	63.59
Getting credit (rank)		44
Score for getting credit (0–1	00)	70.00
	(0 12)	10
Strength of legal rights index		10 4
Strength of legal rights index Depth of credit information i Credit bureau coverage (% c	ndex (0–8) of adults)	4 23.3
Strength of legal rights index Depth of credit information i	ndex (0–8) of adults)	4
Strength of legal rights index Depth of credit information i Credit bureau coverage (% c	ndex (0–8) of adults) of adults)	4 23.3
Strength of legal rights inde: Depth of credit information i Credit bureau coverage (% of Credit registry coverage (% of Protecting minority inve Score for protecting minority	ndex (0–8) of adults) of adults) stors (rank) rinvestors (0–100)	4 23.3 0.0 140 41.67
Strength of legal rights index Depth of credit information i Credit bureau coverage (% c Credit registry coverage (% c Protecting minority inve Score for protecting minority Extent of disclosure index (0	ndex (0–8) of adults) of adults) stors (rank) rinvestors (0–100) –10)	4 23.3 0.0 140 41.67 3
Strength of legal rights index Depth of credit information i Credit bureau coverage (% of Credit registry coverage (% of Protecting minority inver- Score for protecting minority Extent of disclosure index (0 Extent of director liability ino Ease of shareholder suits inc	ndex (0–8) of adults) of adults) stors (rank) investors (0–100) lex (0–10) lex (0–10)	4 23.3 0.0 41.67 3 3 9
Strength of legal rights index Depth of credit information i Credit bureau coverage (% of Credit registry coverage (% of Protecting minority inve: Score for protecting minority Extent of disclosure index (0 Extent of director liability inc Ease of shareholder suits inc Extent of shareholder rights	ndex (0-8) of adults) of adults) stors (rank) investors (0-100) =10) lex (0-10) lex (0-10) index (0-10)	4 23.3 0.0 41.67 3 3 9 2
Strength of legal rights index Depth of credit information i Credit bureau coverage (% of Credit registry coverage (% of Protecting minority inver- Score for protecting minority Extent of disclosure index (0 Extent of director liability ino Ease of shareholder suits inc	ndex (0–8) of adults) stors (rank) rinvestors (0–100) -10) Jex (0–10) Jex (0–10) tirol index (0–10) tirol index (0–10)	4 23.3 0.0 41.67 3 3 9
Strength of legal rights index Depth of credit information i Credit bureau coverage (% Credit registry coverage (% Protecting minority inver Score for protecting minority Extent of disclosure index (0 Extent of director liability inc Ease of shareholder suits inc Extent of shareholder rights Extent of ownership and cor Extent of orporate transpar	ndex (0–8) of adults) stors (rank) rinvestors (0–100) -10) Jex (0–10) Jex (0–10) tirol index (0–10) tirol index (0–10)	4 23.3 0.0 140 41.67 3 9 2 2 2 6
Strength of legal rights index Depth of credit information i Credit bureau coverage (% of Credit registry coverage (% of Protecting minority inve Score for protecting minority Extent of disclosure index (0 Extent of director liability inc Ease of shareholder suits inc Extent of shareholder rights Extent of shareholder rights Extent of corporate transpare Extent of corporate transpare Paying taxes (rank)	ndex (0–8) of adults) stors (rank) -10) lex (0–10) lex (0–10) index (0–10) index (0–10) ency index (0–10)	4 23.3 0.0 140 41.67 3 3 9 2 2 6 100
Strength of legal rights index Depth of credit information i Credit bureau coverage (% of Credit registry coverage (% of Protecting minority inver- Score for protecting minority Extent of disclosure index (0 Extent of director liability ince Ease of shareholder suits inc Extent of shareholder suits inc Extent of corporate transpar Extent of corporate transpar Paying taxes (rank) Score for paying taxes (0–10 Payments (number per year)	ndex (0–8) of adults) stors (rank) -10) lex (0–10) lex (0–10) index (0–10) index (0–10) ency index (0–10)	4 23.3 0.0 140 41.67 3 3 9 2 2 6 100 70.56 30
Strength of legal rights index Depth of credit information i Credit bureau coverage (% of Credit registry coverage (% of Protecting minority inve: Score for protecting minority Extent of disclosure index (0 Extent of director liability into Ease of shareholder suits into Extent of shareholder suits into Extent of shareholder suits into Extent of shareholder suits into Extent of corporate transpar Paying taxes (rank) Score for paying taxes (0–10 Payments (number per year)	ndex (0–8) of adults) stors (rank) investors (0–100) -10) lex (0–10) lex (0–10) index (0–10) index (0–10) ency index (0–10) 10)	4 23.3 0.0 140 41.67 3 3 9 2 2 2 6 0 70.56 6 30 200
Strength of legal rights index Depth of credit information i Credit bureau coverage (% of Credit registry coverage (% of Protecting minority inver- Score for protecting minority Extent of disclosure index (0 Extent of director liability ince Ease of shareholder suits inc Extent of shareholder suits inc Extent of corporate transpar Extent of corporate transpar Paying taxes (rank) Score for paying taxes (0–10 Payments (number per year)	ndex (0–8) of adults) stors (rank) investors (0–100) -10) lex (0–10) lex (0–10) index (0–10) index (0–10) ency index (0–10) 10)	4 23.3 0.0 140 41.67 3 3 9 2 2 6 100 70.56 30
Strength of legal rights index Depth of credit information i Credit bureau coverage (% of Credit bureau coverage (% of Protecting minority inve: Score for protecting minority Extent of disclosure index (0 Extent of director liability inc Extent of shareholder suits inc Extent of shareholder suits inc Extent of swareholder suits and Extent of swareholder suits of Extent of corporate transpar Paying taxes (rank) Score for paying taxes (0–10 Payments (number per year) Time (hours per year) Total tax and contribution ra	ndex (0–8) of adults) stors (rank) investors (0–100) -10) lex (0–10) lex (0–10) index (0–10) index (0–10) ency index (0–10) 10)	4 23.3 0.0 140 41.67 3 3 9 2 2 6 2 6 100 70.56 30 200 27.5
Strength of legal rights index Depth of credit information i Credit bureau coverage (% of Credit bureau coverage (% of Protecting minority inve: Score for protecting minority Extent of disclosure index (0 Extent of director liability inc Extent of shareholder suits inc Extent of shareholder suits inc Extent of swareholder suits and Extent of swareholder suits of Extent of corporate transpar Paying taxes (rank) Score for paying taxes (0–10 Payments (number per year) Time (hours per year) Total tax and contribution ra	ndex (0–8) of adults) stors (rank) investors (0–100) -10) lex (0–10) lex (0–10) index (0–10) index (0–10) ency index (0–10) 10)	4 23.3 0.0 140 41.67 3 3 9 2 2 6 2 6 100 70.56 30 200 27.5

asie	er to do business X Change making it more difficul	
	GNI per capita (US\$) Population	1,790 1,296,311
	Trading across borders (rank)	104
	Score for trading across borders (0–100) Time to export	69.90
	Documentary compliance (hours)	33
	Border compliance (hours) Cost to export	96
	Documentary compliance (US\$)	100
	Border compliance (US\$) Time to import	350
	Documentary compliance (hours) Border compliance (hours)	44 100
	Cost to import	
	Documentary compliance (US\$) Border compliance (US\$)	115 410
	Enforcing contracts (rank)	190
	Score for enforcing contracts (0–100)	6.13
	Time (days) Cost (% of claim value)	1,285 163.2
	Quality of judicial processes index (0–18)	2.5
	Resolving insolvency (rank)	168
	Score for resolving insolvency (0–100)	0.00
	Time (years) Cost (% of estate)	no practice no practice
	Recovery rate (cents on the dollar) Strength of insolvency framework index (0–16)	0.0
	GNI per capita (US\$)	610
	Population	7,797,694
	Trading across borders (rank)	129
	Score for trading across borders (0–100) Time to export	63.66
	Documentary compliance (hours)	11
	Border compliance (hours) Cost to export	67
	Documentary compliance (US\$) Border compliance (US\$)	25 163
	Time to import	
	Documentary compliance (hours) Border compliance (hours)	180 168
	Cost to import	
	Documentary compliance (US\$) Border compliance (US\$)	252 612
	Enforcing contracts (rank)	137
	Score for enforcing contracts (0–100)	49.02
	Time (days) Cost (% of claim value)	488 47.5
	Quality of judicial processes index (0-18)	5.5
	Resolving insolvency (rank)	86
	Score for resolving insolvency (0–100) Time (years)	46.65 3.0
	Cost (% of estate)	15.0
	Recovery rate (cents on the dollar) Strength of insolvency framework index (0–16)	34.4 9.0
	GNI per capita (US\$)	4,010
	Population	108,020
	Trading across borders (rank) Score for trading across borders (0–100)	94 72.64
	Time to export	
	Documentary compliance (hours) Border compliance (hours)	108 52
	Cost to export Documentary compliance (US\$)	70
	Border compliance (US\$)	201
	Time to import Documentary compliance (hours)	72
	Border compliance (hours)	26
	Cost to import Documentary compliance (US\$)	148
	Border compliance (US\$)	330
	Enforcing contracts (rank)	94
	Score for enforcing contracts (0–100) Time (days)	57.32 350
	Cost (% of claim value)	30.5
	Quality of judicial processes index (0–18)	4.5
	Resolving insolvency (rank)	137
	Score for resolving insolvency (0–100) Time (years)	33.99 2.7
	Cost (% of estate) Recovery rate (cents on the dollar)	22.0 28.3
	Strength of insolvency framework index (0–16)	20.5

Strength of insolvency framework index (0-16)

6.0

	TRINIDAD AND TOBAGO			Latin America & Caribbean
	Ease of doing business rank (1–190)	105		Ease of doing business score (0–100)
	Starting a business (rank)	76		Getting credit (rank)
	Score for starting a business (0–100) Procedures (number)	88.57 7		Score for getting credit (0–100) Strength of legal rights index (0–12)
	Time (days)	10.5		Depth of credit information index (0-8)
	Cost (% of income per capita) Minimum capital (% of income per capita)	0.7 0.0		Credit bureau coverage (% of adults) Credit registry coverage (% of adults)
	Dealing with construction permits (rank) Score for dealing with construction permits (0–100)	125 64.20		Protecting minority investors (rank) Score for protecting minority investors (0–100)
	Procedures (number)	16		Extent of disclosure index (0-10)
	Time (days) Cost (% of warehouse value)	253 0.1		Extent of director liability index (0–10) Ease of shareholder suits index (0–10)
	Building quality control index (0–15)	10.0		Extent of shareholder rights index (0-10)
	Getting electricity (rank)	41		Extent of ownership and control index (0–10) Extent of corporate transparency index (0–10)
	Score for getting electricity (0-100)	84.30		
	Procedures (number) Time (days)	4 61	×	Paying taxes (rank) Score for paying taxes (0–100)
	Cost (% of income per capita)	199.0		Payments (number per year)
	Reliability of supply and transparency of tariffs index (0-8)	6		Time (hours per year) Total tax and contribution rate (% of profit)
	Registering property (rank)	158		Postfiling index (0-100)
	Score for registering property (0–100) Procedures (number)	46.66 9		
	Time (days)	77		
	Cost (% of property value) Quality of land administration index (0–30)	7.1 11.0		
	TUNISIA			Middle East & North Africa
	Ease of doing business rank (1–190)	80		Ease of doing business score (0–100)
V	Starting a business (rank)	63		Getting credit (rank)
	Score for starting a business (0–100) Procedures (number)	90.23 6		Score for getting credit (0–100) Strength of legal rights index (0–12)
	Time (days)	8		Depth of credit information index (0-8)
	Cost (% of income per capita) Minimum capital (% of income per capita)	4.3 0.0		Credit bureau coverage (% of adults) Credit registry coverage (% of adults)
		77		
	Dealing with construction permits (rank) Score for dealing with construction permits (0–100)	77 70.66	~	Protecting minority investors (rank) Score for protecting minority investors (0–100)
	Procedures (number) Time (days)	17 95		Extent of disclosure index (0–10) Extent of director liability index (0–10)
	Cost (% of warehouse value)	5.9		Ease of shareholder suits index (0–10)
	Building quality control index (0–15)	12.0		Extent of shareholder rights index (0–10) Extent of ownership and control index (0–10)
	Getting electricity (rank)	51		Extent of corporate transparency index (0–10)
	Score for getting electricity (0–100) Procedures (number)	82.42 4	~	Paying taxes (rank)
				Score for paying taxes (0–100)
	Time (days)	65		
	Cost (% of income per capita)	65 664.8 6		Payments (number per year)
	Cost (% of income per capita) Reliability of supply and transparency of tariffs index (0–8)	664.8 6		Payments (number per year) Time (hours per year) Total tax and contribution rate (% of profit)
~	Cost (% of income per capita)	664.8		Payments (number per year) Time (hours per year)
•	Cost (% of income per capita) Reliability of supply and transparency of tariffs index (0–8) Registering property (rank) Score for registering property (0–100) Procedures (number)	664.8 6 87 64.89 4		Payments (number per year) Time (hours per year) Total tax and contribution rate (% of profit)
•	Cost (% of income per capita) Reliability of supply and transparency of tariffs index (0–8) Registering property (rank) Score for registering property (0–100) Procedures (number) Time (days) Cost (% of property value)	664.8 6 87 64.89 4 39 6.1		Payments (number per year) Time (hours per year) Total tax and contribution rate (% of profit)
~	Cost (% of income per capita) Reliability of supply and transparency of tariffs index (0–8) Registering property (rank) Score for registering property (0–100) Procedures (number) Time (days) Cost (% of property value) Quality of land administration index (0–30)	664.8 6 87 64.89 4 39		Payments (number per year) Time (hours per year) Total tax and contribution rate (% of profit)
~	Cost (% of income per capita) Reliability of supply and transparency of tariffs index (0–8) Registering property (rank) Score for registering property (0–100) Procedures (number) Time (days) Cost (% of property value) Quality of land administration index (0–30) TURKEY	664.8 6 64.89 4 39 6.1 13.0		Payments (number per year) Time (hours per year) Total tax and contribution rate (% of profit) Postfiling index (0–100) Europe & Central Asia
v 	Cost (% of income per capita) Reliability of supply and transparency of tariffs index (0–8) Registering property (rank) Score for registering property (0–100) Procedures (number) Time (days) Cost (% of property value) Quality of land administration index (0–30) TURKEY Ease of doing business rank (1–190)	664.8 6 64.89 4 39 6.1 13.0 43		Payments (number per year) Time (hours per year) Total tax and contribution rate (% of profit) Postfiling index (0–100) Europe & Central Asia Ease of doing business score (0–100)
v	Cost (% of income per capita) Reliability of supply and transparency of tariffs index (0–8) Registering property (rank) Score for registering property (0–100) Procedures (number) Time (days) Cost (% of property value) Quality of land administration index (0–30) TURKEY Ease of doing business rank (1–190) Starting a business (rank) Score for starting a business (0–100)	664.8 6 87 64.89 4 39 6.1 13.0 43 43 88.21	~	Payments (number per year) Time (hours per year) Total tax and contribution rate (% of profit) Postfiling index (0–100) Europe & Central Asia Ease of doing business score (0–100) Getting credit (rank) Score for getting credit (0–100)
v	Cost (% of income per capita) Reliability of supply and transparency of tariffs index (0–8) Registering property (rank) Score for registering property (0–100) Procedures (number) Time (days) Cost (% of property value) Quality of land administration index (0–30) TURKEY Ease of doing business rank (1–190) Starting a business (nank) Score for starting a business (0–100) Procedures (number)	664.8 6 87 64.89 4 39 6.1 13.0 43 78 88.21 7	v	Payments (number per year) Time (hours per year) Total tax and contribution rate (% of profit) Postfiling index (0–100) Europe & Central Asia Ease of doing business score (0–100) Getting credit (rank) Score for getting credit (0–100) Strength of legal rights index (0–12)
v v	Cost (% of income per capita) Reliability of supply and transparency of tariffs index (0–8) Registering property (rank) Score for registering property (0–100) Procedures (number) Time (days) Cost (% of property value) Quality of land administration index (0–30) TURKEY Ease of doing business rank (1–190) Starting a business (rank) Score for starting a business (0–100) Procedures (number) Time (days) Cost (% of income per capita)	664.8 6 87 64.89 4 39 6.1 13.0 43 43 78 88.21 7 7 7 10.6	v	Payments (number per year) Time (hours per year) Total tax and contribution rate (% of profit) Postfiling index (0–100) Europe & Central Asia Ease of doing business score (0–100) Getting credit (rank) Score for getting credit (0–100) Strength of legal rights index (0–12) Depth of credit information index (0–8) Credit bureau coverage (% of adults)
v v	Cost (% of income per capita) Reliability of supply and transparency of tariffs index (0–8) Registering property (rank) Score for registering property (0–100) Procedures (number) Time (days) Cost (% of property value) Quality of land administration index (0–30) TURK(EY Ease of doing business rank (1–190) Starting a business (rank) Score for starting a business (0–100) Procedures (number) Time (days)	664.8 6 87 64.89 4 39 6.1 13.0 43 43 78 88.21 7 7 7	v	Payments (number per year) Time (hours per year) Total tax and contribution rate (% of profit) Postfiling index (0–100) Europe & Central Asia Ease of doing business score (0–100) Getting credit (rank) Score for getting credit (0–100) Strength of legal rights index (0–12) Depth of credit information index (0–8)
ר ר ר	Cost (% of income per capita) Reliability of supply and transparency of tariffs index (0–8) Registering property (rank) Score for registering property (0–100) Procedures (number) Time (days) Cost (% of property value) Quality of land administration index (0–30) TURKEY Ease of doing business rank (1–190) Starting a business (rank) Score for starting a business (0–100) Procedures (number) Time (days) Cost (% of income per capita) Minimum capital (% of income per capita) Dealing with construction permits (rank)	664.8 6 87 64.89 4 39 9 6.1 13.0 43 43 7 7 7 10.6 0.0 59	v	Payments (number per year) Time (hours per year) Total tax and contribution rate (% of profit) Postfiling index (0–100) Europe & Central Asia Ease of doing business score (0–100) Getting credit (rank) Score for getting credit (0–100) Strength of legal rights index (0–12) Depth of credit information index (0–8) Credit bureau coverage (% of adults) Credit registry coverage (% of adults) Protecting minority investors (rank)
~ ~	Cost (% of income per capita) Reliability of supply and transparency of tariffs index (0–8) Registering property (rank) Score for registering property (0–100) Procedures (number) Time (days) Cost (% of property value) Quality of land administration index (0–30) TURKEY Ease of doing business rank (1–190) Starting a business (rank) Score for starting a business (0–100) Procedures (number) Time (days) Cost (% of income per capita) Minimum capital (% of income per capita) Dealing with construction permits (rank) Score for dealing with construction permits (0–100) Procedures (number)	664.8 6 87 64.89 4 39 6.1 13.0 43 78 88.21 7 7 7 10.6 0.0	~	Payments (number per year) Time (hours per year) Total tax and contribution rate (% of profit) Postfiling index (0–100) Europe & Central Asia Ease of doing business score (0–100) Getting credit (rank) Score for getting credit (0–100) Strength of legal rights index (0–12) Depth of credit information index (0–8) Credit bureau coverage (% of adults) Credit negistry coverage (% of adults) Protecting minority investors (anak) Score for protecting minority investors (0–100) Extent of disclosure index (0–10)
ר ר ר	Cost (% of income per capita) Reliability of supply and transparency of tariffs index (0–8) Registering property (rank) Score for registering property (0–100) Procedures (number) Time (days) Cost (% of property value) Quality of land administration index (0–30) TURKEY Ease of doing business rank (1–190) Starting a business (rank) Score for starting a business (0–100) Procedures (number) Time (days) Cost (% of income per capita) Minimum capital (% of income per capita) Dealing with construction permits (nank) Score for dealing with construction permits (0–100) Procedures (number) Time (days)	664.8 6 64.89 4 39 6.1 13.0 43 78 88.21 7 7 10.6 0.0 59 73.19 18	r	Payments (number per year) Time (hours per year) Total tax and contribution rate (% of profit) Postfiling index (0–100) Europe & Central Asia Ease of doing business score (0–100) Getting credit (rank) Score for getting credit (0–100) Strength of legal rights index (0–12) Depth of credit information index (0–8) Credit burgau coverage (% of adults) Credit registry coverage (% of adults) Credit registry coverage (% of adults) Protecting minority investors (nank) Score for protecting minority investors (0–100) Extent of director liability index (0–10)
ר ר ר	Cost (% of income per capita) Reliability of supply and transparency of tariffs index (0–8) Registering property (rank) Score for registering property (0–100) Procedures (number) Time (days) Cost (% of property value) Quality of land administration index (0–30) TURKEY Ease of doing business rank (1–190) Starting a business (rank) Score for starting a business (0–100) Procedures (number) Time (days) Cost (% of income per capita) Minimum capital (% of income per capita) Dealing with construction permits (rank) Score for dealing with construction permits (0–100) Procedures (number)	664.8 6 87 64.89 4 39 6.1 13.0 43 78 88.21 7 7 10.6 0.0 9 59 73.19 18	v	Payments (number per year) Time (hours per year) Total tax and contribution rate (% of profit) Postfiling index (0–100) Europe & Central Asia Ease of doing business score (0–100) Getting credit (nark) Score for getting credit (0–100) Strength of legal rights index (0–12) Depth of credit information index (0–8) Credit bureau coverage (% of adults) Credit persurg coverage (% of adults) Protecting minority investors (nark) Score for protecting minority investors (0–100) Extent of disclosure index (0–10) Extent of director liability index (0–10) Extent of shareholder rights index (0–10) Extent of shareholder rights index (0–10)
~	Cost (% of income per capita) Reliability of supply and transparency of tariffs index (0–8) Registering property (rank) Score for registering property (0–100) Procedures (number) Time (days) Cost (% of property value) Quality of land administration index (0–30) TURKCEY Ease of doing business rank (1–190) Starting a business (rank) Score for starting a business (0–100) Procedures (number) Time (days) Cost (% of income per capita) Minimum capital (% of income per capita) Dealing with construction permits (rank) Score for dealing with construction permits (0–100) Procedures (number) Time (days) Cost (% of warehouse value) Building quality control index (0–15)	664.8 6 64.89 4 39 6.1 13.0 43 78 88.21 7 7 10.6 0.0 59 73.19 103 3.9 13.0	v	Payments (number per year) Time (hours per year) Total tax and contribution rate (% of profit) Postfiling index (0–100) Europe & Central Asia Ease of doing business score (0–100) Getting credit (rank) Score for getting credit (0–100) Strength of legal rights index (0–12) Depth of credit information index (0–8) Credit bureau coverage (% of adults) Credit bureau coverage (% of adults) Credit negistry coverage (% of adults) Protecting minority investors (rank) Score for protecting minority investors (0–100) Extent of director liability index (0–10) Extent of shareholder rights index (0–10) Extent of shareholder rights index (0–10) Extent of swareholder rights index (0–10)
ר ר ר	Cost (% of income per capita) Reliability of supply and transparency of tariffs index (0–8) Registering property (rank) Score for registering property (0–100) Procedures (number) Time (days) Cost (% of property value) Quality of land administration index (0–30) TURKEY Ease of doing business rank (1–190) Starting a business (nank) Score for starting a business (0–100) Procedures (number) Time (days) Cost (% of income per capita) Minimum capital (% of income per capita) Dealing with construction permits (0–100) Procedures (number) Time (days) Cost (% of warehouse value) Building quality control index (0–15) Getting electricity (rank) Score for getting electricity (0–100)	664.8 6 87 64.89 4 39 6.1 13.0 43 7 88.21 7 7 10.6 0.0 59 73.19 18 103 3.9 13.0 60 81.23	v	Payments (number per year) Time (hours per year) Total tax and contribution rate (% of profit) Postfiling index (0–100) Europe & Central Asia Ease of doing business score (0–100) Getting credit (rank) Score for getting credit (0–100) Strength of legal rights index (0–12) Depth of credit information index (0–8) Credit bureau coverage (% of adults) Credit registry coverage (% of adults) Score for protecting minority investors (0–100) Extent of disclosure index (0–10) Extent of disclosure index (0–10) Extent of disclosure index (0–10) Extent of shareholder suits index (0–10) Extent of shareholder rights index (0–10) Extent of corporate transparency index (0–10)
~	Cost (% of income per capita) Reliability of supply and transparency of tariffs index (0–8) Registering property (rank) Score for registering property (0–100) Procedures (number) Time (days) Cost (% of property value) Quality of land administration index (0–30) TURK(EY Ease of doing business rank (1–190) Starting a business (rank) Score for starting a business (0–100) Procedures (number) Time (days) Cost (% of income per capita) Minimum capital (% of income per capita) Dealing with construction permits (0–100) Procedures (number) Time (days) Cost (% of warehouse value) Building quality control index (0–15) Getting electricity (0–100) Procedures (number)	664.8 6 64.89 4 39 6.1 13.0 43 78 88.21 7 7 10.6 0.0 59 73.19 18 103 3.9 13.0 60 81.23 4	~	Payments (number per year) Time (hours per year) Total tax and contribution rate (% of profit) Postfiling index (0–100) Europe & Central Asia Ease of doing business score (0–100) Getting credit (rank) Score for getting credit (0–100) Strength of legal rights index (0–12) Depth of credit information index (0–8) Credit bureau coverage (% of adults) Credit persent of disclosure index (0–8) Credit persent (rank) Score for protecting minority investors (rank) Score for protecting minority investors (0–100) Extent of disclosure index (0–10) Extent of director liability index (0–10) Extent of shareholder rights index (0–10) Extent of corporate transparency index (0–10) Extent of corporate transparency index (0–10)
~ ~	Cost (% of income per capita) Reliability of supply and transparency of tariffs index (0–8) Registering property (rank) Score for registering property (0–100) Procedures (number) Time (days) Cost (% of property value) Quality of land administration index (0–30) TURKEY Ease of doing business rank (1–190) Starting a business (nank) Score for starting a business (0–100) Procedures (number) Time (days) Cost (% of income per capita) Minimum capital (% of income per capita) Dealing with construction permits (0–100) Procedures (number) Time (days) Cost (% of warehouse value) Building quality control index (0–15) Getting electricity (nank) Score for getting electricity (0–100) Procedures (number) Time (days) Cost (% of income per capita)	664.8 6 87 64.89 4 39 6.1 13.0 43 78 88.21 7 7 10.6 0.0 5 9 73.19 18 103 3.9 13.0 60 81.23 4 5 5 389.5	~	Payments (number per year) Time (hours per year) Total tax and contribution rate (% of profit) Postfiling index (0–100) Europe & Central Asia Ease of doing business score (0–100) Getting credit (rank) Score for getting credit (0–100) Strength of legal rights index (0–12) Depth of credit information index (0–8) Credit bureau coverage (% of adults) Credit registry coverage (% of adults) Score for protecting minority investors (0–100) Extent of disclosure index (0–10) Extent of disclosure index (0–10) Extent of director liability index (0–10) Extent of shareholder rights index (0–10) Extent of corporate transparency index (0–10) Extent of corporate transparency index (0–10) Paying taxes (rank) Score for paying taxes (0–100) Payments (number per year)
	Cost (% of income per capita) Reliability of supply and transparency of tariffs index (0–8) Registering property (rank) Score for registering property (0–100) Procedures (number) Time (days) Cost (% of property value) Quality of land administration index (0–30) TURKEY Ease of doing business rank (1–190) Starting a business (rank) Score for starting a business (0–100) Procedures (number) Time (days) Cost (% of income per capita) Minimum capital (% of income per capita) Dealing with construction permits (nank) Score for dealing with construction permits (0–100) Procedures (number) Time (days) Cost (% of warehouse value) Building quality control index (0–15) Getting electricity (rank) Score for getting electricity (0–100) Procedures (number) Time (days)	664.8 6 87 64.89 4 39 6.1 13.0 43 78 88.21 7 7 7 10.6 0.0 59 73.19 18 10.0 0.0 59 73.19 18 10.0 0.0 59 73.19 13.0 60 81.23 4 55	~	Payments (number per year) Time (hours per year) Total tax and contribution rate (% of profit) Postfiling index (0–100) Europe & Central Asia Ease of doing business score (0–100) Getting credit (rank) Score for getting credit (0–100) Strength of legal rights index (0–12) Depth of credit information index (0–8) Credit bureau coverage (% of adults) Credit persent of disclosure index (0–10) Extent of disclosure index (0–10) Extent of director liability index (0–10) Extent of director liability index (0–10) Extent of shareholder rights index (0–10) Extent of corporate transparency index (0–10) Payments (number per year) Time (hours per year)
~ ~	Cost (% of income per capita) Reliability of supply and transparency of tariffs index (0–8) Registering property (rank) Score for registering property (0–100) Procedures (number) Time (days) Cost (% of property value) Quality of land administration index (0–30) TURKEY Ease of doing business rank (1–190) Starting a business (rank) Score for starting a business (0–100) Procedures (number) Time (days) Cost (% of income per capita) Minimum capital (% of income per capita) Dealing with construction permits (rank) Score for dealing with construction permits (0–100) Procedures (number) Time (days) Cost (% of warehouse value) Building quality control index (0–15) Getting electricity (rank) Score for getting electricity (0–100) Procedures (number) Time (days) Cost (% of income per capita) Reliability of supply and transparency of tariffs index (0–8) Registering property (rank)	664.8 6 87 64.89 4 39 6.1 13.0 43 78 88.21 7 7 7 10.6 0.0 5 9 73.19 18 103 3.9 13.0 60 81.23 4 5 5 389.5 5 389.5 5	~	Payments (number per year) Time (hours per year) Total tax and contribution rate (% of profit) Postfiling index (0–100) Europe & Central Asia Ease of doing business score (0–100) Getting credit (rank) Score for getting credit (0–100) Strength of legal rights index (0–12) Depth of credit information index (0–8) Credit bureau coverage (% of adults) Credit registry coverage (% of adults) Score for protecting minority investors (0–100) Extent of disclosure index (0–10) Extent of disclosure index (0–10) Extent of director liability index (0–10) Extent of shareholder rights index (0–10) Extent of corporate transparency index (0–10) Extent of corporate transparency index (0–10) Paying taxes (rank) Score for paying taxes (0–100) Payments (number per year)
v v x	Cost (% of income per capita) Reliability of supply and transparency of tariffs index (0–8) Registering property (rank) Score for registering property (0–100) Procedures (number) Time (days) Cost (% of property value) Quality of land administration index (0–30) TURKEY Ease of doing business rank (1–190) Starting a business (rank) Score for starting a business (0–100) Procedures (number) Time (days) Cost (% of income per capita) Minimum capital (% of income per capita) Dealing with construction permits (nank) Score for dealing with construction permits (0–100) Procedures (number) Time (days) Cost (% of warehouse value) Building quality control index (0–15) Getting electricity (rank) Score for getting electricity (0–100) Procedures (number) Time (days) Cost (% of income per capita) Reliability of supply and transparency of tariffs index (0–8)	664.8 6 87 64.89 4 39 6.1 13.0 43 78 88.21 7 7 7 10.6 0.0 59 73.19 18 103 3.9 13.0 60 81.23 4 55 389.5 5 5	~	Payments (number per year) Time (hours per year) Total tax and contribution rate (% of profit) Postfiling index (0–100) Europe & Central Asia Ease of doing business score (0–100) Getting credit (rank) Score for getting credit (0–100) Strength of legal rights index (0–12) Depth of credit information index (0–8) Credit burgau coverage (% of adults) Credit uregistry coverage (% of adults) Credit or guing uncertained (0–10) Extent of disclosure index (0–10) Extent of director liability index (0–10) Extent of shareholder rights index (0–10) Extent of shareholder rights index (0–10) Extent of shareholder rights index (0–10) Extent of shareholder suits index (0–10) Extent of onvership and control index (0–10) Extent of corporate transparency index (0–10) Extent of corporate transparency index (0–10) Extent of paying taxes (rank) Score for paying taxes (0–100) Payments (number per year) Time (hours per year) Total tax and contribution rate (% of profit)
۲ ۲	Cost (% of income per capita) Reliability of supply and transparency of tariffs index (0–8) Registering property (rank) Score for registering property (0–100) Procedures (number) Time (days) Cost (% of property value) Quality of land administration index (0–30) TURKEY Ease of doing business rank (1–190) Starting a business (nank) Score for starting a business (0–100) Procedures (number) Time (days) Cost (% of income per capita) Minimum capital (% of income per capita) Dealing with construction permits (nank) Score for dealing with construction permits (0–100) Procedures (number) Time (days) Cost (% of warehouse value) Building quality control index (0–15) Getting electricity (nank) Score for getting electricity (0–100) Procedures (number) Time (days) Cost (% of income per capita) Registering property (rank) Score for registering property (0–100) Procedures (number) Time (days)	664.8 6 87 64.89 4 39 6.1 13.0 43 78 88.21 7 7 7 10.6 0.0 5 5 73.19 18 103 3.9 13.0 60 81.23 4 5 5 5 389.5 5 389.5 5 5	~	Payments (number per year) Time (hours per year) Total tax and contribution rate (% of profit) Postfiling index (0–100) Europe & Central Asia Ease of doing business score (0–100) Getting credit (rank) Score for getting credit (0–100) Strength of legal rights index (0–12) Depth of credit information index (0–8) Credit burgau coverage (% of adults) Credit uregistry coverage (% of adults) Credit or guing uncertained (0–100) Extent of disclosure index (0–10) Extent of director liability index (0–10) Extent of director liability index (0–10) Extent of shareholder rights index (0–10) Extent of shareholder rights index (0–10) Extent of onvership and control index (0–10) Extent of convership and control index
~ ~ ×	Cost (% of income per capita) Reliability of supply and transparency of tariffs index (0–8) Registering property (rank) Score for registering property (0–100) Procedures (number) Time (days) Cost (% of property value) Quality of land administration index (0–30) TURKEY Ease of doing business rank (1–190) Starting a business (rank) Score for starting a business (0–100) Procedures (number) Time (days) Cost (% of income per capita) Minimum capital (% of income per capita) Dealing with construction permits (nank) Score for dealing with construction permits (0–100) Procedures (number) Time (days) Cost (% of warehouse value) Building quality control index (0–15) Getting electricity (rank) Score for getting electricity (0–100) Procedures (number) Time (days) Cost (% of income per capita) Reliability of supply and transparency of tariffs index (0–8) Registering property (rank) Score for registering property (0–100) Procedures (number)	664.8 6 87 64.89 4 39 6.1 13.0 43 78 88.21 7 7 7 10.6 0.0 59 73.19 18 103 3.9 13.0 60 81.23 4 55 389.5 5 5 389.5 5 5	~	Payments (number per year) Time (hours per year) Total tax and contribution rate (% of profit) Postfiling index (0–100) Europe & Central Asia Ease of doing business score (0–100) Getting credit (rank) Score for getting credit (0–100) Strength of legal rights index (0–12) Depth of credit information index (0–8) Credit burgau coverage (% of adults) Credit uregistry coverage (% of adults) Credit or guing uncertained (0–100) Extent of disclosure index (0–10) Extent of director liability index (0–10) Extent of director liability index (0–10) Extent of shareholder rights index (0–10) Extent of shareholder rights index (0–10) Extent of onvership and control index (0–10) Extent of convership and control index

🖌 Refe	orm making it	easier to do business X Change making it more d GNI per capita (US\$)	ifficult to do business 15,350
	60.81	Population	1,369,125
	60	Trading across borders (rank)	130
	65.00 7	Score for trading across borders (0–100) Time to export	62.60
	6	Documentary compliance (hours)	32
	79.2 0.0	Border compliance (hours) Cost to export	60
		Documentary compliance (US\$)	250
)	57 61.67	Border compliance (US\$) Time to import	499
	4 9	Documentary compliance (hours)	44 78
	8	Border compliance (hours) Cost to import	70
	8 5	Documentary compliance (US\$) Border compliance (US\$)	250 635
	3	•	
	166	Enforcing contracts (rank) Score for enforcing contracts (0–100)	174 35.62
	50.97	Time (days)	1,340
	39 210	Cost (% of claim value) Quality of judicial processes index (0–18)	33.5 8.0
	39.7		77
	8.00	Resolving insolvency (rank) Score for resolving insolvency (0–100)	77 48.48
		Time (years)	2.5
		Cost (% of estate) Recovery rate (cents on the dollar)	25.0 26.2
		Strength of insolvency framework index (0–16)	11.0
	66.11	GNI per capita (US\$)	3,500 11,532,127
		Population	
	99 50.00	Trading across borders (rank) Score for trading across borders (0–100)	101 70.50
	3 7	Time to export	3
	0.0	Documentary compliance (hours) Border compliance (hours)	50
	28.8	Cost to export Documentary compliance (US\$)	200
	83	Border compliance (US\$)	469
)	56.67 6	<i>Time to import</i> Documentary compliance (hours)	27
	7	Border compliance (hours)	80
	5 5	Cost to import Documentary compliance (US\$)	144
	4 7	Border compliance (US\$)	596
	/	Enforcing contracts (rank)	80
	133 62.25	Score for enforcing contracts (0–100) Time (days)	59.33 565
	8	Cost (% of claim value)	21.8
	144 60.2	Quality of judicial processes index (0–18)	7.0
	22.91	Resolving insolvency (rank)	67
		Score for resolving insolvency (0–100) Time (years)	54.19 1.3
		Cost (% of estate)	7.0
		Recovery rate (cents on the dollar) Strength of insolvency framework index (0–16)	51.3 8.5
		GNI per capita (US\$)	10,930
	74.33	Population	80,745,020
	32	 Trading across borders (rank) Second for trading across borders (0, 100) 	42
	75.00 7	Score for trading across borders (0–100) Time to export	90.27
	8 0.0	Documentary compliance (hours)	4 16
	77.7	Border compliance (hours) Cost to export	10
	26	Documentary compliance (US\$) Border compliance (US\$)	55 358
)	71.67	Time to import	
	9 5	Documentary compliance (hours) Border compliance (hours)	3 11
	6	Cost to import	
	8 7	Documentary compliance (US\$) Border compliance (US\$)	80 46
	8		
	80	 Enforcing contracts (rank) Score for enforcing contracts (0–100) 	19 71.78
	74.65	Time (days)	609
	10 170	Cost (% of claim value) Quality of judicial processes index (0–18)	24.9 15.0
	40.9 50.00	 Resolving insolvency (rank) 	109
	30.00	Score for resolving insolvency (0–100)	40.71
		Time (years) Cost (% of estate)	5.0 14.5
		Recovery rate (cents on the dollar)	14.7
		Strength of insolvency framework index (0–16)	10.5

Note: Most indicator sets refer to a case scenario in the largest business city of an economy, though for 11 economies the data are a population-weighted average for the two largest business cities. For some indicators a result of "no practice" may be recorded for an economy; see the data notes for more details. In starting a business, procedures (number), time (days) and cost (% of income per capita) are calculated as the average of both men and women. For the postfiling index, a result of "no applicable" may be recorded for an economy.

11.0

Strength of insolvency framework index (0-16)

UGANDA		Sub-Saharan Africa		GNI per capita (US\$)	6
Ease of doing business rank (1–190)	127	Ease of doing business score (0–100)	57.06	Population	42,862,9
tarting a business (rank)	164	Getting credit (rank)	73	 Trading across borders (rank) 	1
core for starting a business (0–100)	72.25	Score for getting credit (0–100)	60.00	Score for trading across borders (0–100)	66.
ocedures (number) ne (days)	13 24	Strength of legal rights index (0–12) Depth of credit information index (0–8)	5	<i>Time to export</i> Documentary compliance (hours)	
ost (% of income per capita)	33.6	Credit bureau coverage (% of adults)	6.6	Border compliance (hours)	
inimum capital (% of income per capita)	0.0	Credit registry coverage (% of adults)	0.0	Cost to export	
				Documentary compliance (US\$)	1
ealing with construction permits (rank)	145	Protecting minority investors (rank)	110	Border compliance (US\$)	2
core for dealing with construction permits (0–100) rocedures (number)	58.93 18	Score for protecting minority investors (0–10 Extent of disclosure index (0–10)	0) 50.00 3	Time to import Documentary compliance (hours)	
me (days)	114	Extent of director liability index (0–10)	5	Border compliance (hours)	1
ost (% of warehouse value)	8.1	Ease of shareholder suits index (0–10)	7	Cost to import	1.
uilding quality control index (0-15)	8.0	Extent of shareholder rights index (0-10)	4	Documentary compliance (US\$)	2
		Extent of ownership and control index (0-1		Border compliance (US\$)	4
etting electricity (rank)	175	Extent of corporate transparency index (0–1	0) 6		
core for getting electricity (0–100) rocedures (number)	34.09 6	Paying taxes (rank)	87	Enforcing contracts (rank) Score for enforcing contracts (0–100)	60.
ime (days)	66	Score for paying taxes (0–100)	73.10	Time (days)	4
iost (% of income per capita)	7,513.6	Payments (number per year)	31	Cost (% of claim value)	31
eliability of supply and transparency of tariffs index (0-8)	0	Time (hours per year)	195	Quality of judicial processes index (0–18)	8
		Total tax and contribution rate (% of profit)	33.7		
egistering property (rank)	126	Postfiling index (0–100)	72.28	Resolving insolvency (rank)	1
ore for registering property (0–100)	54.99			Score for resolving insolvency (0-100)	39.
rocedures (number)	10			Time (years)	2
me (days)	42			Cost (% of estate)	29
ost (% of property value)	3.1			Recovery rate (cents on the dollar)	39
uality of land administration index (0–30)	10.5			Strength of insolvency framework index (0–16)	6
IKRAINE		Europe & Central Asia		GNI per capita (US\$)	2,3
ase of doing business rank (1–190)	71	Ease of doing business score (0–100)	68.25	Population	44,831,1
tarting a business (rank)	56	Getting credit (rank)	32		
core for starting a business (0-100)	91.07	Score for getting credit (0-100)	75.00	Score for trading across borders (0–100)	77.
rocedures (number)	6	Strength of legal rights index (0–12)	8	Time to export	
ime (days)	6.5	Depth of credit information index (0–8)	7	Documentary compliance (hours)	
ost (% of income per capita)	0.6	Credit bureau coverage (% of adults)	45.9	Border compliance (hours)	
linimum capital (% of income per capita)	0.0	Credit registry coverage (% of adults)	0.0	Cost to export	1
ealing with construction permits (rank)	30	 Protecting minority investors (rank) 	72	Documentary compliance (US\$) Border compliance (US\$)	1
core for dealing with construction permits (Iank)	76.91	Score for protecting minority investors (0–10		Time to import	
rocedures (number)	11	Extent of disclosure index (0–10)	8	Documentary compliance (hours)	
me (days)	85	Extent of director liability index (0-10)	2	Border compliance (hours)	
ost (% of warehouse value)	6.3	Ease of shareholder suits index (0-10)	6	Cost to import	
uilding quality control index (0–15)	12.0	Extent of shareholder rights index (0–10)	5	Documentary compliance (US\$)	1
		Extent of ownership and control index (0–1)		Border compliance (US\$)	1
ietting electricity (rank)	135	Extent of corporate transparency index (0–1	D) 8		
core for getting electricity (0–100) rocedures (number)	59.17 5	Paying taxes (rank)	54	 Enforcing contracts (rank) Score for enforcing contracts (0–100) 	63.
me (days)	281	Score for paying taxes (0–100)	79.35	Time (days)	3
ost (% of income per capita)	402.5	Payments (number per year)	5	Cost (% of claim value)	4
eliability of supply and transparency of tariffs index (0–8)	6	Time (hours per year)	327.5	Quality of judicial processes index (0–18)	1
		Total tax and contribution rate (% of profit)	41.7	()	
egistering property (rank)	63	Postfiling index (0–100)	85.95	Resolving insolvency (rank)	1
core for registering property (0–100)	69.74			Score for resolving insolvency (0-100)	31.
rocedures (number)	7			Time (years)	
ime (days)	17			Cost (% of estate)	40
Cost (% of property value) Quality of land administration index (0–30)	1.8 14.5			Recovery rate (cents on the dollar) Strength of insolvency framework index (0–16)	2
	14.5				
	11	Middle East & North Africa	01.20	GNI per capita (US\$)	39,1
ase of doing business rank (1–190)	11	Ease of doing business score (0–100)	81.28	Population	9,400,1
tarting a business (rank)	23	 Getting credit (rank) 	44	Trading across borders (rank)	
ore for starting a business (0–100)	94.06	Score for getting credit (0–100)	70.00	Score for trading across borders (0-100)	71.
ocedures (number)	2.5	Strength of legal rights index (0–12)	6	Time to export	
me (days)	4	Depth of credit information index (0–8)	8	Documentary compliance (hours)	
ost (% of income per capita) inimum capital (% of income per capita)	22.8 0.0	Credit bureau coverage (% of adults) Credit registry coverage (% of adults)	53.6 10.8	Border compliance (hours) Cost to export	
ininiuni capital (% of income per capita)	0.0	Cledit registry coverage (% of adults)	10.0	Documentary compliance (US\$)	1
ealing with construction permits (rank)	5	Protecting minority investors (rank)	15	Border compliance (US\$)	4
core for dealing with construction permits ((ank)	86.41	Score for protecting minority investors (0–10		Time to import	-
rocedures (number)	14	Extent of disclosure index (0-10)	10	Documentary compliance (hours)	
me (days)	50.5	Extent of director liability index (0-10)	9	Border compliance (hours)	
ost (% of warehouse value)	2.3	Ease of shareholder suits index (0–10)	4	Cost to import	
uilding quality control index (0–15)	15.0	Extent of shareholder rights index (0–10)	6	Documentary compliance (US\$)	2
atting alastricity (rank)	1	Extent of ownership and control index (0–1)		Border compliance (US\$)	6
etting electricity (rank)	100.00	Extent of corporate transparency index (0–1	D) 7	Enforcing contracts (contra	
core for getting electricity (0–100) ocedures (number)	100.00 2	Paying taxes (rank)	2	Enforcing contracts (rank) Score for enforcing contracts (0–100)	75
rocedures (number) me (days)	10	Score for paying taxes (0–100)	99.44	Time (days)	/5
	0.0	Payments (number per year)	4	Cost (% of claim value)	2
ost (% of income per capita)		Time (hours per year)	12	Quality of judicial processes index (0–18)	1
	8	Tittle (Tours per year)			
	8	Total tax and contribution rate (% of profit)	15.9	ζ,, μ	
eliability of supply and transparency of tariffs index (0–8) egistering property (rank)	7			Resolving insolvency (rank)	
eliability of supply and transparency of tariffs index (0–8) egistering property (rank) core for registering property (0–100)	7 90.88	Total tax and contribution rate (% of profit)	15.9	Resolving insolvency (rank) Score for resolving insolvency (0–100)	49.
eliability of supply and transparency of tariffs index (0–8) egistering property (rank) core for registering property (0–100) ocedures (number)	7 90.88 2	Total tax and contribution rate (% of profit)	15.9	Resolving insolvency (rank) Score for resolving insolvency (0–100) Time (years)	49
eliability of supply and transparency of tariffs index (0–8) egistering property (rank) core for registering property (0–100) ocedures (number) me (days)	7 90.88 2 1.5	Total tax and contribution rate (% of profit)	15.9	Resolving insolvency (rank) Score for resolving insolvency (0–100) Time (years) Cost (% of estate)	49. 20
Cost (% of income per capita) teliability of supply and transparency of tariffs index (0–8) Registering property (rank) core for registering property (0–100) Procedures (number) Time (days) Cost (% of property value) Duality of Land administration index (0–30)	7 90.88 2	Total tax and contribution rate (% of profit)	15.9	Resolving insolvency (rank) Score for resolving insolvency (0–100) Time (years)	

Quality of land administration index (0-30)

22.0

Note: Most indicator sets refer to a case scenario in the largest business city of an economy, though for 11 economies the data are a population-weighted average for the two largest business cities. For some indicators a result of "no practice" may be recorded for an economy; see the data notes for more details. In starting a business, procedures (number), time (days) and cost (% of income per capita) are calculated as the average of both men and women. For the postfiling index, a result of "no applicable" may be recorded for an economy.

	UNITED KINGDOM	0	OECD high income
	Ease of doing business rank (1–190)	9	Ease of doing business
	Starting a business (rank)	19	Getting credit (rank)
	Score for starting a business (0–100) Procedures (number)	94.58 4	Score for getting credit (0- Strength of legal rights in
	Time (days)	4.5	Depth of credit informatio
	Cost (% of income per capita)	0.0	Credit bureau coverage (%
	Minimum capital (% of income per capita)	0.0	Credit registry coverage (
	Dealing with construction permits (rank)	17	Protecting minority in
	Score for dealing with construction permits (0–100) Procedures (number)	80.29	Score for protecting minor Extent of disclosure index
	Time (days)	86	Extent of director liability
	Cost (% of warehouse value)	1.1	Ease of shareholder suits
	Building quality control index (0–15)	9.0	Extent of shareholder righ Extent of ownership and o
~	Getting electricity (rank)	7	Extent of corporate transp
	Score for getting electricity (0–100)	96.45	
	Procedures (number) Time (days)	3 50	Paying taxes (rank) Score for paying taxes (0-
	Cost (% of income per capita)	23.9	Payments (number per yea
	Reliability of supply and transparency of tariffs index (0-8)	8	Time (hours per year)
	Registering property (rank)	42	Total tax and contribution Postfiling index (0–100)
	Score for registering property (0–100)	75.34	Tostilling index (0 100)
	Procedures (number)	6	
	Time (days)	21.5	
	Cost (% of property value) Quality of land administration index (0–30)	4.8 25.5	
		25.5	
	UNITED STATES Ease of doing business rank (1–190)	8	OECD high income Ease of doing business
	3 ()	52	
	Starting a business (rank) Score for starting a business (0–100)	53 91.23	Getting credit (rank) Score for getting credit (0-
	Procedures (number)	6	Strength of legal rights in
	Time (days)	5.6	Depth of credit informatio
	Cost (% of income per capita) Minimum capital (% of income per capita)	1.0 0.0	Credit bureau coverage (% Credit registry coverage (%
		0.0	createregistify corerage (
	Dealing with construction permits (rank)	26	Protecting minority in
	Score for dealing with construction permits (0–100) Procedures (number)	77.88	Score for protecting minor Extent of disclosure index
	Time (days)	80.6	Extent of director liability
	Cost (% of warehouse value)	0.8	Ease of shareholder suits
	Building quality control index (0–15)	11.2	Extent of shareholder righ Extent of ownership and o
	Getting electricity (rank)	54	Extent of corporate transp
	Score for getting electricity (0–100)	82.15	Devine toward (verily)
	Procedures (number) Time (days)	4.8 89.6	Paying taxes (rank) Score for paying taxes (0-
	Cost (% of income per capita)		Payments (number per yea
		22.9	
	Reliability of supply and transparency of tariffs index (0–8)	22.9 7.2	Time (hours per year)
		7.2	Total tax and contribution
	Reliability of supply and transparency of tariffs index (0–8) Registering property (rank) Score for registering property (0–100)		
	Registering property (rank) Score for registering property (0–100) Procedures (number)	7.2 38 76.87 4.4	Total tax and contribution
	Registering property (rank) Score for registering property (0–100) Procedures (number) Time (days)	7.2 38 76.87 4.4 15.2	Total tax and contribution
	Registering property (rank) Score for registering property (0–100) Procedures (number)	7.2 38 76.87 4.4	Total tax and contribution
	Registering property (rank) Score for registering property (0–100) Procedures (number) Time (days) Cost (% of property value)	7.2 38 76.87 4.4 15.2 2.4	Total tax and contribution Postfiling index (0–100)
	Registering property (rank) Score for registering property (0–100) Procedures (number) Time (days) Cost (% of property value) Quality of land administration index (0–30)	7.2 38 76.87 4.4 15.2 2.4	Total tax and contribution
	Registering property (rank) Score for registering property (0–100) Procedures (number) Time (days) Cost (% of property value) Quality of land administration index (0–30) URUCUAY Ease of doing business rank (1–190) Starting a business (rank)	7.2 38 76.87 4.4 15.2 2.4 17.6	Total tax and contribution Postfiling index (0–100) Latin America & Car Ease of doing business Getting credit (rank)
	Registering property (rank) Score for registering property (0–100) Procedures (number) Time (days) Cost (% of property value) Quality of land administration index (0–30) URUGUAY Ease of doing business rank (1–190) Starting a business (rank) Score for starting a business (0–100)	7.2 38 76.87 4.4 15.2 2.4 17.6 95 89.78	Total tax and contribution Postfiling index (0–100)
	Registering property (rank) Score for registering property (0–100) Procedures (number) Time (days) Cost (% of property value) Quality of land administration index (0–30) URUGUAY Ease of doing business rank (1–190) Starting a business (rank) Score for starting a business (0–100) Procedures (number)	7.2 38 76.87 4.4 15.2 2.4 17.6 95 65 89.78 5	Total tax and contribution Postfiling index (0–100)
	Registering property (rank) Score for registering property (0–100) Procedures (number) Time (days) Cost (% of property value) Quality of land administration index (0–30) URUGUAY Ease of doing business rank (1–190) Starting a business (rank) Score for starting a business (0–100)	7.2 38 76.87 4.4 15.2 2.4 17.6 95 89.78	Total tax and contribution Postfiling index (0–100)
	Registering property (rank) Score for registering property (0–100) Procedures (number) Time (days) Cost (% of property value) Quality of land administration index (0–30) URUCUAY Ease of doing business rank (1–190) Starting a business (rank) Score for starting a business (0–100) Procedures (number) Time (days)	7.2 38 76.87 4.4 15.2 2.4 17.6 95 89.78 5 6.5	Total tax and contribution Postfiling index (0–100)
	Registering property (rank) Score for registering property (0–100) Procedures (number) Time (days) Cost (% of property value) Quality of land administration index (0–30) URUCUAY Ease of doing business rank (1–190) Starting a business (rank) Score for starting a business (0–100) Procedures (number) Time (days) Cost (% of income per capita)	7.2 38 76.87 4.4 15.2 2.4 17.6 95 65 89.78 5 6.5 22.6	Total tax and contribution Postfiling index (0–100)
	Registering property (rank) Score for registering property (0–100) Procedures (number) Time (days) Cost (% of property value) Quality of land administration index (0–30) URUCUAY Ease of doing business rank (1–190) Starting a business (rank) Score for starting a business (0–100) Procedures (number) Time (days) Cost (% of income per capita) Minimum capital (% of income per capita) Dealing with construction permits (rank) Score for dealing with construction permits (0–100)	7.2 38 76.87 4.4 15.2 2.4 17.6 95 65 89.78 5 6.5 22.6 0.0 155 56.44	Total tax and contribution Postfiling index (0–100) Latin America & Car Ease of doing business Getting credit (rank) Score for getting credit (rank) Strength of legal rights in Depth of credit informatio Credit bureau coverage (9 Credit registry coverage (9 Protecting minority im Score for protecting minority
	Registering property (rank) Score for registering property (0–100) Procedures (number) Time (days) Cost (% of property value) Quality of land administration index (0–30) URUGUAY Ease of doing business rank (1–190) Starting a business (rank) Score for starting a business (0–100) Procedures (number) Time (days) Cost (% of income per capita) Minimum capital (% of income per capita) Dealing with construction permits (rank) Score for dealing with construction permits (0–100) Procedures (number)	7.2 38 76.87 4.4 15.2 2.4 17.6 95 65 89.78 6.5 22.6 0.0 155 56.44 21	Total tax and contribution Postfiling index (0–100)
	Registering property (rank) Score for registering property (0–100) Procedures (number) Time (days) Cost (% of property value) Quality of land administration index (0–30) URUCUAY Ease of doing business rank (1–190) Starting a business (rank) Score for starting a business (0–100) Procedures (number) Time (days) Cost (% of income per capita) Minimum capital (% of income per capita) Score for dealing with construction permits (0–100) Procedures (number) Time (days) Score for dealing with construction permits (0–100) Procedures (number) Time (days)	7.2 38 76.87 4.4 15.2 2.4 17.6 95 65 89.78 5.6.5 22.6 0.0 55.4 21 251	Total tax and contribution Postfiling index (0–100)
~	Registering property (rank) Score for registering property (0–100) Procedures (number) Time (days) Cost (% of property value) Quality of land administration index (0–30) URUGUAY Ease of doing business rank (1–190) Starting a business (rank) Score for starting a business (0–100) Procedures (number) Time (days) Cost (% of income per capita) Minimum capital (% of income per capita) Dealing with construction permits (rank) Score for dealing with construction permits (0–100) Procedures (number)	7.2 38 76.87 4.4 15.2 2.4 17.6 95 65 89.78 6.5 22.6 0.0 155 56.44 21	Total tax and contribution Postfiling index (0–100)
~	Registering property (rank) Score for registering property (0–100) Procedures (number) Time (days) Cost (% of property value) Quality of land administration index (0–30) URUCUAY Ease of doing business rank (1–190) Starting a business (rank) Score for starting a business (0–100) Procedures (number) Time (days) Cost (% of income per capita) Minimum capital (% of income per capita) Score for dealing with construction permits (0–100) Procedures (number) Time (days) Cost (% of warehouse value) Building quality control index (0–15)	7.2 38 76.87 4.4 15.2 2.4 17.6 95 89,78 65 89,78 65 89,78 65 22.6 0.0 155 56.4 21 251 1.1 9.0	Total tax and contribution Postfiling index (0–100)
~	Registering property (rank) Score for registering property (0–100) Procedures (number) Time (days) Cost (% of property value) Quality of land administration index (0–30) URUCUAY Ease of doing business rank (1–190) Starting a business (rank) Score for starting a business (0–100) Procedures (number) Time (days) Cost (% of income per capita) Minimum capital (% of income per capita) Dealing with construction permits (nank) Score for dealing with construction permits (0–100) Procedures (number) Time (days) Cost (% of warehouse value) Building quality control index (0–15) Getting electricity (rank)	7.2 38 76.87 4.4 15.2 2.4 17.6 95 689.78 5 6.5 22.6 0.0 155 56.44 21 251 1.1 9.0 55	Total tax and contribution Postfiling index (0–100)
	Registering property (rank) Score for registering property (0–100) Procedures (number) Time (days) Cost (% of property value) Quality of land administration index (0–30) URUCUAY Ease of doing business rank (1–190) Starting a business (rank) Score for starting a business (0–100) Procedures (number) Time (days) Cost (% of income per capita) Minimum capital (% of income per capita) Score for dealing with construction permits (0–100) Procedures (number) Time (days) Cost (% of warehouse value) Building quality control index (0–15)	7.2 38 76.87 4.4 15.2 2.4 17.6 95 89.78 65 89.78 65 89.78 6.5 22.6 0.0 1555 56.4 21 251 1.1 9.0 55 82.12 5	Total tax and contribution Postfiling index (0–100)
~	Registering property (rank) Score for registering property (0–100) Procedures (number) Time (days) Cost (% of property value) Quality of land administration index (0–30) URUCUAY Ease of doing business rank (1–190) Starting a business (rank) Score for starting a business (0–100) Procedures (number) Time (days) Cost (% of income per capita) Minimum capital (% of income per capita) Score for dealing with construction permits (0–100) Procedures (number) Time (days) Cost (% of warehouse value) Building quality control index (0–15) Getting electricity (rank) Score for getting electricity (o–100) Procedures (number) Time (days) Cost (% of warehouse value) Building quality control index (0–15) Getting electricity (rank) Score for getting electricity (rank) Procedures (number) Time (days)	7.2 38 76.87 4.4 15.2 2.4 17.6 95 689.78 5 6.5 22.6 0.0 155 56.44 21 25 56.44 21 1.1 9.0 55 82.12 5 48	Total tax and contribution Postfiling index (0–100)
~	Registering property (rank) Score for registering property (0–100) Procedures (number) Time (days) Cost (% of property value) Quality of land administration index (0–30) URUCUAY Ease of doing business rank (1–190) Starting a business (rank) Score for starting a business (0–100) Procedures (number) Time (days) Cost (% of income per capita) Minimum capital (% of income per capita) Dealing with construction permits (rank) Score for dealing with construction permits (0–100) Procedures (number) Time (days) Cost (% of warehouse value) Building quality control index (0–15) Getting electricity (rank) Score for getting electricity (0–100) Procedures (number) Time (days) Cost (% of income per capita)	7.2 38 76.87 4.4 15.2 2.4 17.6 95 65 89.78 5 6.5 22.6 0.0 155 56.44 21 251 1.1 9.0 55 82.12 5 48 10.7	Total tax and contribution Postfiling index (0–100)
•	Registering property (rank) Score for registering property (0–100) Procedures (number) Time (days) Cost (% of property value) Quality of land administration index (0–30) URUCUAY Ease of doing business rank (1–190) Starting a business (rank) Score for starting a business (0–100) Procedures (number) Time (days) Cost (% of income per capita) Minimum capital (% of income per capita) Score for dealing with construction permits (0–100) Procedures (number) Time (days) Cost (% of warehouse value) Building quality control index (0–15) Getting electricity (rank) Score for getting electricity (o–100) Procedures (number) Time (days) Cost (% of warehouse value) Building quality control index (0–15) Getting electricity (rank) Score for getting electricity (rank) Procedures (number) Time (days)	7.2 38 76.87 4.4 15.2 2.4 17.6 95 689.78 5 6.5 22.6 0.0 155 56.44 21 25 56.44 21 1.1 9.0 55 82.12 5 48	Total tax and contribution Postfiling index (0–100) Latin America & Car Ease of doing business Getting credit (rank) Score for getting credit (0 Strength of legal rights in Depth of credit informatic Credit bureau coverage (9 Credit registry coverage (5 Protecting minority im Score for protecting minon Extent of disclosure index Extent of shareholder suits Extent of shareholder suits Extent of shareholder suits Extent of covmorship and d Extent of covmorship and d Extent of corporate transp Paying taxes (rank) Score for paying taxes (0– Payments (number per year) Total tax and contribution
	Registering property (rank) Score for registering property (0–100) Procedures (number) Time (days) Cost (% of property value) Quality of land administration index (0–30) URUCUAY Ease of doing business rank (1–190) Starting a business (rank) Score for starting a business (0–100) Procedures (number) Time (days) Cost (% of income per capita) Minimum capital (% of income per capita) Dealing with construction permits (rank) Score for dealing with construction permits (0–100) Procedures (number) Time (days) Cost (% of warehouse value) Building quality control index (0–15) Getting electricity (rank) Score for deating electricity (0–100) Procedures (number) Time (days) Cost (% of income per capita) Relability of supply and transparency of tariffs index (0–8) Registering property (rank)	7.2 38 76.87 4.4 15.2 2.4 17.6 95 65 89.78 5 6.5 22.6 0.0 155 56.44 21 251 1.1 9.0 55 82.12 5 82.12 5 48 10.7 6 115	Total tax and contribution Postfiling index (0–100) Latin America & Car Ease of doing business Getting credit (rank) Score for getting credit (0) Strength of legal rights in Depth of credit informatio Credit bureau coverage (? Credit registry coverage (? Protecting minority im Score for protecting minority Extent of disclosure index Extent of disclosure index Extent of disclosure index Extent of disclosure index Extent of shareholder righ Extent of shareholder righ Extent of corporate transp Paying taxes (rank) Score for paying taxes (0– Payments (number per year)
~	Registering property (rank) Score for registering property (0–100) Procedures (number) Time (days) Cost (% of property value) Quality of land administration index (0–30) URUCUAY Ease of doing business rank (1–190) Starting a business (rank) Score for starting a business (0–100) Procedures (number) Time (days) Cost (% of income per capita) Minimum capital (% of income per capita) Month construction permits (rank) Score for dealing with construction permits (0–100) Procedures (number) Time (days) Cost (% of warehouse value) Building quality control index (0–15) Getting electricity (rank) Score for geting electricity (0–100) Procedures (number) Time (days) Cost (% of worehouse value) Building quality control index (0–15) Getting electricity (rank) Score for getting electricity (0–100) Procedures (number) Time (days) Cost (% of income per capita) Reliability of supply and transparency of tariffs index (0–8) Registerin	7.2 38 76.87 4.4 15.2 2.4 17.6 95 89.78 5 6.5 22.6 0.0 155 56.44 21 25 56.44 21 1.1 9.0 55 82.12 5 48 10.7 6	Total tax and contribution Postfiling index (0–100) Latin America & Car Ease of doing business Getting credit (rank) Score for getting credit (0 Strength of legal rights in Depth of credit informatic Credit bureau coverage (9 Credit registry coverage (5 Protecting minority im Score for protecting minon Extent of disclosure index Extent of shareholder suits Extent of shareholder suits Extent of shareholder suits Extent of covmorship and d Extent of covmorship and d Extent of corporate transp Paying taxes (rank) Score for paying taxes (0– Payments (number per year) Total tax and contribution
•	Registering property (rank) Score for registering property (0–100) Procedures (number) Time (days) Cost (% of property value) Quality of land administration index (0–30) URUCUAY Ease of doing business rank (1–190) Starting a business (rank) Score for starting a business (0–100) Procedures (number) Time (days) Cost (% of income per capita) Minimum capital (% of income per capita) Dealing with construction permits (rank) Score for dealing with construction permits (0–100) Procedures (number) Time (days) Cost (% of warehouse value) Building quality control index (0–15) Getting electricity (rank) Score for deating electricity (0–100) Procedures (number) Time (days) Cost (% of income per capita) Relability of supply and transparency of tariffs index (0–8) Registering property (rank)	7.2 38 76.87 4.4 15.2 2.4 17.6 95 65 89.78 6.5 22.6 0.0 155 56.44 21 251 1.1 9.0 55 82.12 5 82.12 5 48 10.7 6 115 57.59 9 66	Total tax and contribution Postfiling index (0–100) Latin America & Car Ease of doing business Getting credit (rank) Score for getting credit (0 Strength of legal rights in Depth of credit informatic Credit bureau coverage (9 Credit registry coverage (5 Protecting minority im Score for protecting minon Extent of disclosure index Extent of shareholder suits Extent of shareholder suits Extent of shareholder suits Extent of covmorship and d Extent of covmorship and d Extent of corporate transp Paying taxes (rank) Score for paying taxes (0– Payments (number per year) Total tax and contribution
~	Registering property (rank) Score for registering property (0–100) Procedures (number) Time (days) Cost (% of property value) Quality of land administration index (0–30) URUCUAY Ease of doing business rank (1–190) Starting a business (rank) Score for starting a business (0–100) Procedures (number) Time (days) Cost (% of income per capita) Minimum capital (% of income per capita) Dealing with construction permits (rank) Score for dealing with construction permits (0–100) Procedures (number) Time (days) Cost (% of warehouse value) Building quality control index (0–15) Getting electricity (rank) Score for income per capita) Reliability of supply and transparency of tariffs index (0–8) Registering property (rank) Score for registering property (nank) Score for registering property (nank) Score for registering property (nank) Score for registering property (calus) Cost (% of income per capita) Reliability of supply and transparency of tariffs index (0–8) Registering property (nank) <td>7.2 38 76.87 4.4 15.2 2.4 17.6 95 89.78 5.6 5.6 5.6 4.6 5.5 22.6 0.0 155 5.6 4.4 21 251 1.1 9.0 55 82.12 5 48 10.7 6 115 57.59 9 6 6 7.5 9 9 6 6 7.5 9 9 9 10.7 1</td> <td>Total tax and contribution Postfiling index (0–100) Latin America & Car Ease of doing business Getting credit (rank) Score for getting credit (0 Strength of legal rights in Depth of credit informatic Credit bureau coverage (9 Credit registry coverage (5 Protecting minority im Score for protecting minon Extent of disclosure index Extent of shareholder suits Extent of shareholder suits Extent of shareholder suits Extent of covmorship and d Extent of covmorship and d Extent of corporate transp Paying taxes (rank) Score for paying taxes (0– Payments (number per year) Total tax and contribution</td>	7.2 38 76.87 4.4 15.2 2.4 17.6 95 89.78 5.6 5.6 5.6 4.6 5.5 22.6 0.0 155 5.6 4.4 21 251 1.1 9.0 55 82.12 5 48 10.7 6 115 57.59 9 6 6 7.5 9 9 6 6 7.5 9 9 9 10.7 1	Total tax and contribution Postfiling index (0–100) Latin America & Car Ease of doing business Getting credit (rank) Score for getting credit (0 Strength of legal rights in Depth of credit informatic Credit bureau coverage (9 Credit registry coverage (5 Protecting minority im Score for protecting minon Extent of disclosure index Extent of shareholder suits Extent of shareholder suits Extent of shareholder suits Extent of covmorship and d Extent of covmorship and d Extent of corporate transp Paying taxes (rank) Score for paying taxes (0– Payments (number per year) Total tax and contribution
•	Registering property (rank) Score for registering property (0–100) Procedures (number) Time (days) Cost (% of property value) Quality of land administration index (0–30) URUCUAY Ease of doing business rank (1–190) Starting a business (rank) Score for starting a business (0–100) Procedures (number) Time (days) Cost (% of income per capita) Minimum capital (% of income per capita) Dealing with construction permits (rank) Score for dealing with construction permits (0–100) Procedures (number) Time (days) Cost (% of warehouse value) Building quality control index (0–15) Getting electricity (rank) Score for getting electricity (0–100) Procedures (number) Time (days) Cost (% of income per capita) Reliability of supply and transparency of tariffs index (0–8) Registering property (rank) Score for registering property (c–100) Procedures (number) Time (days) Cost (% of income per capita) Reliability of supply and transparency of tariffs index (0–8)	7.2 38 76.87 4.4 15.2 2.4 17.6 95 65 89.78 6.5 22.6 0.0 155 56.44 21 251 1.1 9.0 55 82.12 5 82.12 5 48 10.7 6 115 57.59 9 66	Total tax and contribution Postfiling index (0–100) Latin America & Car Ease of doing business Getting credit (rank) Score for getting credit (0 Strength of legal rights in Depth of credit informatic Credit bureau coverage (9 Credit registry coverage (5 Protecting minority im Score for protecting minon Extent of disclosure index Extent of shareholder suits Extent of shareholder suits Extent of shareholder suits Extent of covmorship and d Extent of covmorship and d Extent of corporate transp Paying taxes (rank) Score for paying taxes (0– Payments (number per year) Total tax and contribution

	✓ Reform making it	easier to do business
OECD high income	-	GNI per capit
Ease of doing business score (0–100)	82.65	Population
Getting credit (rank) Score for getting credit (0–100)	32 75.00	Trading across Score for trading
Strength of legal rights index (0–12)	75.00	Time to export
Depth of credit information index (0–8)	8 100.0	Documentary con
Credit bureau coverage (% of adults) Credit registry coverage (% of adults)	0.0	Border complianc Cost to export
	15	Documentary con
Protecting minority investors (rank) Score for protecting minority investors (0–100)	15 75.00	Border complianc Time to import
Extent of disclosure index (0-10)	10	Documentary con
Extent of director liability index (0–10) Ease of shareholder suits index (0–10)	7	Border compliance Cost to import
Extent of shareholder rights index (0–10)	7	Documentary con
Extent of ownership and control index (0–10) Extent of corporate transparency index (0–10)	5 8	Border compliance
		Enforcing contr
Paying taxes (rank) Score for paying taxes (0–100)	23 87.14	Score for enforcin Time (days)
Payments (number per year)	8	Cost (% of claim
Time (hours per year) Total tax and contribution rate (% of profit)	105 30.0	Quality of judicial
Postfiling index (0–100)	71.00	Resolving insol
		Score for resolvin
		Time (years) Cost (% of estate
		Recovery rate (ce
		Strength of insolv
OECD high income Ease of doing business score (0–100)	82.75	GNI per capit Population
Getting credit (rank)	3	Trading across
Score for getting credit (0–100)	95.00	Score for trading
Strength of legal rights index (0–12)	11	Time to export
Depth of credit information index (0–8) Credit bureau coverage (% of adults)	8 100.0	Documentary con Border compliance
Credit registry coverage (% of adults)	0.0	Cost to export
Protecting minority investors (rank)	50	Documentary con Border compliance
Score for protecting minority investors (0-100)	64.67	Time to import
Extent of disclosure index (0–10) Extent of director liability index (0–10)	7.4 8.6	Documentary con Border compliance
Ease of shareholder suits index (0–10)	9	Cost to import
Extent of shareholder rights index (0–10) Extent of ownership and control index (0–10)	4 4.4	Documentary con Border compliance
Extent of corporate transparency index (0–10)	4.4 5.4	border complianc
Paying taxes (rank)	37	Enforcing contr Score for enforcing
Score for paying taxes (0-100)	84.14	Time (days)
Payments (number per year) Time (hours per year)	10.6 175	Cost (% of claim
Total tax and contribution rate (% of profit)	43.8	Quality of judicial
Postfiling index (0–100)	94.04	Resolving insol
		Score for resolvin Time (years)
		Cost (% of estate
		Recovery rate (ce Strength of insolv
Latin America & Caribbean		
Latin America & Caribbean Ease of doing business score (0–100)	62.60	Strength of insolv
Ease of doing business score (0–100) Getting credit (rank)	73	Strength of insolv GNI per capita Population Trading across
Ease of doing business score (0–100)		Strength of insolv GNI per capits Population
Ease of doing business score (0–100) Getting credit (rank) Score for getting credit (0–100) Strength of legal rights index (0–12) Depth of credit information index (0–8)	73 60.00 4 8	Strength of insolv GNI per capit Population Trading across Score for trading Time to export Documentary com
Ease of doing business score (0–100) Getting credit (rank) Score for getting credit (0–100) Strength of legal rights index (0–12) Depth of credit information index (0–8) Credit bureau coverage (% of adults)	73 60.00 4 8 100.0	Strength of insolv GNI per capita Population Trading across Score for trading Time to export Documentary con Border compliance
Ease of doing business score (0–100) Getting credit (rank) Score for getting credit (0–100) Strength of legal rights index (0–12) Depth of credit information index (0–8) Credit bureau coverage (% of adults) Credit registry coverage (% of adults)	73 60.00 4 8 100.0 100.0	Strength of insolv GNI per capit Population Trading across Score for trading Time to export Documentary con Border compliana Cost to export Documentary con
Ease of doing business score (0–100) Getting credit (rank) Score for getting credit (0–100) Strength of legal rights index (0–12) Depth of credit information index (0–8) Credit bureau coverage (% of adults) Credit registry coverage (% of adults) Protecting minority investors (rank)	73 60.00 4 8 100.0 100.0 132	Strength of insolv GNI per capit Population Trading across Score for trading Time to export Documentary con Border complianc Cost to export Documentary con Border complianc
Ease of doing business score (0–100) Getting credit (rank) Score for getting credit (0–100) Strength of legal rights index (0–12) Depth of credit information index (0–8) Credit bureau coverage (% of adults) Credit registry coverage (% of adults) Protecting minority investors (rank) Score for protecting minority investors (0–100) Extent of disclosure index (0–10)	73 60.00 4 8 100.0 100.0 100.0 132 43.33 3	Strength of insolv GNI per capit Population Trading across Score for trading Time to export Documentary con Border compliane Cost to export Documentary con Border compliane Time to import Documentary con
Ease of doing business score (0–100) Getting credit (rank) Score for getting credit (0–100) Strength of legal rights index (0–12) Depth of credit information index (0–8) Credit bureau coverage (% of adults) Credit registry coverage (% of adults) Protecting minority investors (rank) Score for protecting minority investors (0–100) Extent of director liability index (0–10)	73 60.00 4 8 100.0 100.0 132 43.33 3 4	Strength of insolv GNI per capit Population Trading across Score for trading Time to export Documentary con Border complianc Cost to export Documentary con Border complianc Time to import Documentary con Border complianc
Ease of doing business score (0–100) Getting credit (rank) Score for getting credit (0–100) Depth of redit information index (0–8) Credit bureau coverage (% of adults) Credit registry coverage (% of adults) Protecting minority investors (0–100) Extent of disclosure index (0–10)	73 60.00 4 8 100.0 100.0 100.0 132 43.33 3 4 4 8 5	Strength of insolv GNI per capit Population Trading across Score for trading Time to export Documentary con Border compliane Cost to export Documentary con Border compliane Time to import Documentary con Border compliane Cost to import Documentary con
Ease of doing business score (0–100) Getting credit (rank) Score for getting credit (0–100) Strength of legal rights index (0–12) Depth of credit information index (0–8) Credit bureau coverage (% of adults) Credit registry coverage (% of adults) Protecting minority investors (rank) Score for protecting minority investors (0–100) Extent of director liability index (0–10) Extent of shareholder suits index (0–10) Extent of shareholder rights index (0–10) Extent of shareholder rights index (0–10) Extent of shareholder rights index (0–10)	73 60.00 4 8 100.0 100.0 132 43.33 3 4 8 8 5 5 5 5	Strength of insolv GNI per capit Population Trading across Score for trading Time to export Documentary con Border complianc Cost to export Documentary con Border complianc Time to import Documentary con Border complianc
Ease of doing business score (0–100) Getting credit (rank) Score for getting credit (0–100) Strength of legal rights index (0–12) Depth of credit information index (0–8) Credit bureau coverage (% of adults) Credit registry coverage (% of adults) Protecting minority investors (rank) Score for protecting minority investors (0–100) Extent of disclosure index (0–10) Extent of shareholder suits index (0–10) Extent of shareholder suits index (0–10) Extent of conversibility index (0–10) Extent of corporate transparency index (0–10)	73 60.00 4 8 100.0 100.0 132 43.33 3 4 8 5 5 5 1	Strength of insolu GNI per capit Population Trading across Score for trading Time to export Documentary con Border compliane Cost to export Documentary con Border compliane Cost to export Documentary con Border compliane Cost to import Documentary con Border compliane Enforcing contri
Ease of doing business score (0–100) Getting credit (rank) Score for getting credit (0–100) Strength of legal rights index (0–12) Depth of credit information index (0–8) Credit bureau coverage (% of adults) Credit registry coverage (% of adults) Protecting minority investors (rank) Score for protecting minority investors (0–100) Extent of disclosure index (0–10) Extent of onversholder rights index (0–10) Extent of corporate transparency index (0–10) Extent of corporate transparency index (0–10) Paying taxes (rank)	73 60.00 4 8 100.0 100.0 100.0 132 43.33 3 4 8 5 5 5 1 1	Strength of insolv GNI per capit Population Trading across Score for trading Time to export Documentary con Border complianc Cost to export Documentary con Border complianc Cost to import Documentary con Border complianc Cost to import Documentary con Border complianc Cost to import Documentary con Border complianc
Ease of doing business score (0–100) Getting credit (rank) Score for getting credit (0–100) Strength of legal rights index (0–12) Depth of credit information index (0–8) Credit bureau coverage (% of adults) Credit registry coverage (% of adults) Protecting minority investors (rank) Score for protecting minority investors (0–100) Extent of disclosure index (0–10) Extent of shareholder suits index (0–10) Extent of shareholder suits index (0–10) Extent of conversibility index (0–10) Extent of corporate transparency index (0–10)	73 60.00 4 8 100.0 100.0 132 43.33 3 4 8 5 5 5 1	Strength of insolu GNI per capit Population Trading across Score for trading Time to export Documentary con Border compliane Cost to export Documentary con Border compliane Cost to export Documentary con Border compliane Cost to import Documentary con Border compliane Enforcing contri
Ease of doing business score (0–100) Getting credit (rank) Score for getting credit (0–100) Strength of legal rights index (0–12) Depth of credit information index (0–8) Credit bureau coverage (% of adults) Credit registry coverage (% of adults) Protecting minority investors (rank) Score for protecting minority investors (0–100) Extent of disclosure index (0–10) Extent of orbits index (0–10) Extent of corporate transparency index (0–10) Extent of corporate transparency index (0–10) Extent of corporate transparency index (0–10) Extent of spraying taxes (0–100) Paying taxes (rank) Score for paying taxes (0–100) Payments (number per year)	73 60.00 4 8 100.0 100.0 132 43.33 3 4 4 8 5 5 5 1 1 101 101 70.31 70.31 20 163	Strength of insolv GNI per capit Population Trading across Score for trading Time to export Documentary con Border complianc Cost to export Documentary con Border complianc Time to import Documentary con Border complianc Cost to import Documentary con Border complianc Cost to import Documentary con Border complianc Cost to import Documentary con Border complianc
Ease of doing business score (0–100) Getting credit (rank) Score for getting credit (0–100) Strength of legal rights index (0–12) Depth of credit information index (0–8) Credit bureau coverage (% of adults) Protecting minority investors (rank) Score for protecting minority investors (0–100) Extent of disclosure index (0–10) Extent of disclosure index (0–10) Extent of shareholder rights index (0–10) Extent of shareholder rights index (0–10) Extent of orporate transparency index (0–10) Extent of orporate transparency index (0–10) Extent of corporate transparency index (0–10) Extent of paying taxes (rank) Score for paying taxes (0–100) Payments (number per year)	73 60.00 4 8 100.0 100.0 132 43.33 3 4 8 5 5 5 5 1 1 1 101 70.31 20	Strength of insolv GNI per capit Population Trading across Score for trading Time to export Documentary con Border complianc Cost to export Documentary con Border complianc Time to import Documentary con Border complianc Cost to import Documentary con Border complianc Enforcing contri Time (days) Cost (% of daim

65	GNI per capita (US\$) Population	40,530 66,022,273
32	Trading across borders (rank)	30
00 7	Score for trading across borders (0–100)	93.76
8	Time to export Documentary compliance (hours)	4
0.0	Border compliance (hours)	24
0.0	Cost to export Documentary compliance (US\$)	25
15	Border compliance (US\$)	280
00	Time to import	
10 7	Documentary compliance (hours) Border compliance (hours)	2
8	Cost to import	c
7	Documentary compliance (US\$)	0
5 8	Border compliance (US\$)	0
	Enforcing contracts (rank)	32
23 14	Score for enforcing contracts (0–100)	68.69 437
8	Time (days) Cost (% of claim value)	45.7
05	Quality of judicial processes index (0–18)	15.0
).0 00	Resolving insolvency (rank)	14
00	Score for resolving insolvency (0–100)	80.27
	Time (years)	1.0
	Cost (% of estate)	6.0
	Recovery rate (cents on the dollar) Strength of insolvency framework index (0–16)	85.3 11.0
	GNI per capita (US\$)	58,270
75	Population	325,719,178
3	Trading across borders (rank)	36
00	Score for trading across borders (0–100)	92.01
11	Time to export	1.5
8 0.0	Documentary compliance (hours) Border compliance (hours)	1.5 1.5
0.0	Cost to export	
50	Documentary compliance (US\$)	60
50 67	Border compliance (US\$) Time to import	175
.4	Documentary compliance (hours)	7.5
8.6	Border compliance (hours)	1.5
9 4	Cost to import Documentary compliance (US\$)	100
.4	Border compliance (US\$)	175
6.4	Enforcing contracts (rank)	16
37	Score for enforcing contracts (0–100)	72.61
14	Time (days)	420
).6 75	Cost (% of claim value) Quality of judicial processes index (0–18)	30.5 13.8
.8	Quanty of Judicial processes matrix (or 10)	1510
04	Resolving insolvency (rank)	3 90.91
	Score for resolving insolvency (0–100) Time (years)	1.0
	Cost (% of estate)	10.0
	Recovery rate (cents on the dollar) Strength of insolvency framework index (0–16)	81.8 15.0
		15,250
60	GNI per capita (US\$) Population	3,456,750
73	Trading across borders (rank)	152
00	Score for trading across borders (0–100)	57.14
4	Time to export	24
8 0.0	Documentary compliance (hours) Border compliance (hours)	24 96
0.0	Cost to export	
32	Documentary compliance (US\$) Border compliance (US\$)	231 1,038
33	Time to import	1,050
3	Documentary compliance (hours)	72
4	Border compliance (hours)	72 6
4 8 5 5	Border compliance (hours) Cost to import	6
4 8 5	Border compliance (hours) Cost to import Documentary compliance (US\$) Border compliance (US\$)	6 285 500
4 8 5 5 1	Border compliance (hours) Cost to import Documentary compliance (US\$)	6 285
4 8 5 1 01 31	Border compliance (hours) Cost to import Documentary compliance (US\$) Border compliance (US\$) Enforcing contracts (rank) Score for enforcing contracts (0–100) Time (days)	6 285 500 100 56.29 725
4 8 5 1 01 31 20	Border compliance (hours) Cost to import Documentary compliance (US\$) Border compliance (US\$) Enforcing contracts (rank) Score for enforcing contracts (0–100) Time (days) Cost (% of claim value)	6 285 500 100 56.29 725 23.2
4 8 5 1 01 31	Border compliance (hours) Cost to import Documentary compliance (US\$) Border compliance (US\$) Enforcing contracts (rank) Score for enforcing contracts (0–100) Time (days)	6 285 500 100 56.29 725
4 8 5 1 01 31 20 63	Border compliance (hours) Cost to import Documentary compliance (US\$) Border compliance (US\$) Enforcing contracts (rank) Score for enforcing contracts (0–100) Time (days) Cost (% of daim value) Quality of judicial processes index (0–18) Resolving insolvency (rank)	6 285 500 100 56.29 725 23.2 8.0 70
4 8 5 1 01 31 20 63 .8	Border compliance (hours) Cost to import Documentary compliance (US\$) Border compliance (US\$) Enforcing contracts (rank) Score for enforcing contracts (0–100) Time (days) Cost (% of daim value) Quality of judicial processes index (0–18) Resolving insolvency (rank) Score for resolving insolvency (0–100)	6 285 500 100 56.29 725 23.2 8.0
4 8 5 1 01 31 20 63 .8	Border compliance (hours) Cost to import Documentary compliance (US\$) Border compliance (US\$) Enforcing contracts (rank) Score for enforcing contracts (0–100) Time (days) Cost (% of daim value) Quality of judicial processes index (0–18) Resolving insolvency (rank)	6 285 500 100 56.29 725 23.2 8.0 70 52.96

Strength of insolvency framework index (0-16)

9.5

X Change making it more difficult to do business

Note: Most indicator sets refer to a case scenario in the largest business city of an economy, though for 11 economies the data are a population-weighted average for the two largest business cities. For some indicators a result of "no practice" may be recorded for an economy; see the data notes for more details. In starting a business, procedures (number), time (days) and cost (% of income per capita) are calculated as the average of both men and women. For the postfiling index, a result of "no applicable" may be recorded for an economy.

✓ Reform making it easier to do business X Change making it more difficult to do business

UZBEKISTAN Ease of doing business rank (1–190)	76		Europe & Co Ease of doing
Starting a business (rank)	12		Getting cred
Score for starting a business (0–100) Procedures (number)	95.79 3		Score for gettir Strength of leg
Time (days) Cost (% of income per capita)	4 3.1		Depth of credit Credit bureau o
Minimum capital (% of income per capita)	0.0		Credit registry
Dealing with construction permits (rank)	134	~	
Score for dealing with construction permits (0–100) Procedures (number)	61.37 17		Score for protection Extent of disclo
Time (days) Cost (% of warehouse value)	246 3.3		Extent of direct Ease of shareh
Building quality control index (0–15)	11.0		Extent of share Extent of owne
Getting electricity (rank)	35		Extent of corpo
Score for getting electricity (0–100) Procedures (number)	86.05 4	~	Paying taxes
Time (days) Cost (% of income per capita)	88 705.2		Score for payin Payments (num
Reliability of supply and transparency of tariffs index (0-8)	8		Time (hours per Total tax and o
Registering property (rank)	71		Postfiling index
Score for registering property (0–100) Procedures (number)	66.60 9		
Time (days)	46 1.1		
Cost (% of property value) Quality of land administration index (0–30)	18.5		
VANUATU	04		East Asia &
Ease of doing business rank (1–190)	94		Ease of doing
Starting a business (rank) Score for starting a business (0–100)	132 81.52		Getting credi
Procedures (number) Time (days)	7 18		Strength of leg Depth of credit
Cost (% of income per capita)	42.0		Credit bureau o
Minimum capital (% of income per capita)	0.0		Credit registry
Dealing with construction permits (rank) Score for dealing with construction permits (0–100)	147 58.09		Protecting m Score for prote
Procedures (number) Time (days)	14 124		Extent of disclo Extent of direct
Cost (% of warehouse value)	7.3		Ease of shareh
Building quality control index (0–15)	5.0		Extent of share Extent of owne
Getting electricity (rank) Score for getting electricity (0–100)	107 69.05		Extent of corpo
Procedures (number)	4		Paying taxes
Time (days) Cost (% of income per capita)	120 1,035.1		Score for payin Payments (num
Reliability of supply and transparency of tariffs index (0-8)	4		Time (hours per Total tax and o
Registering property (rank)	79		Postfiling index
Score for registering property (0–100) Procedures (number)	65.64 4		
Time (days) Cost (% of property value)	58 7.0		
Quality of land administration index (0-30)	18.5		
VENEZUELA, RB Ease of doing business rank (1–190)	188		Latin Ameri Ease of doing
Starting a business (rank)	190		Getting credi
Score for starting a business (0-100)	25.00		Score for gettin
Procedures (number) Time (days)	20 230		Strength of leg Depth of credit
Cost (% of income per capita) Minimum capital (% of income per capita)	391.3 0.0		Credit bureau o Credit registry
Dealing with construction permits (rank)	152		Protecting m
Score for dealing with construction permits (0-100)	56.88		Score for prote
Procedures (number) Time (days)	11 434		Extent of disclo Extent of direct
Cost (% of warehouse value) Building quality control index (0–15)	3.7 10.5		Ease of shareh Extent of share
			Extent of owne
Getting electricity (rank) Score for getting electricity (0–100)	186 16.85		Extent of corpo
Procedures (number) Time (days)	6 208		Paying taxes Score for payin
Cost (% of income per capita)	17,659.2		Payments (num
Reliability of supply and transparency of tariffs index (0–8)	0		Time (hours per Total tax and o
Registering property (rank) Score for registering property (0–100)	138 51.92		Postfiling index
Procedures (number)	9		
Time (days) Cost (% of property value)	52 2.9		
Quality of land administration index (0–30)	5.5		

urope & Central Asia		GNI
ase of doing business score (0–100)	67.40	Рори
Getting credit (rank)	60	🖌 Tradi
core for getting credit (0–100)	65.00	Score
trength of legal rights index (0–12) Depth of credit information index (0–8)	6 7	Time Docur
redit bureau coverage (% of adults)	42.7	Borde
redit registry coverage (% of adults)	0.0	Cost i
rotecting minority investors (rank)	64	Docur Borde
core for protecting minority investors (0–100)	60.00	Time
xtent of disclosure index (0–10)	8	Docur Borde
xtent of director liability index (0–10) ase of shareholder suits index (0–10)	3 7	Cost i
xtent of shareholder rights index (0–10)	6	Docur
xtent of ownership and control index (0–10) xtent of corporate transparency index (0–10)	5 7	Borde
xtent of colporate transparency index (o 10)	/	Enfo
Paying taxes (rank)	64	Score
core for paying taxes (0—100) ayments (number per year)	76.92 10	Time Cost (
ime (hours per year)	181	Qualit
otal tax and contribution rate (% of profit)	32.1	Deed
ostfiling index (0–100)	48.17	Reso Score
		Time
		Cost (
		Recov Streng
ast Asia & Pacific ase of doing business score (0–100)	62.87	GNI Popu
	32	Tradi
setting credit (rank) core for getting credit (0–100)	75.00	Score
trength of legal rights index (0-12)	11	Time
Pepth of credit information index (0–8) Credit bureau coverage (% of adults)	4 12.2	Docur Borde
Credit registry coverage (% of adults)	0.0	Cost i
		Docur
core for protecting minority investors (rank)	110 50.00	Borde Time
xtent of disclosure index (0–10)	50.00	Docur
xtent of director liability index (0–10)	6	Borde
ase of shareholder suits index (0–10) xtent of shareholder rights index (0–10)	5	Cost i Docur
xtent of ownership and control index (0–10)	2	Borde
xtent of corporate transparency index (0–10)	4	E. f.
aying taxes (rank)	58	Enfor Score
core for paying taxes (0–100)	77.85	Time
'ayments (number per year) ime (hours per year)	31 120	Cost (Qualit
otal tax and contribution rate (% of profit)	8.5	Quain
ostfiling index (0–100)	69.04	Reso
		Score Time
		Cost (
		Recov
atin America & Cavibbaan		Streng
atin America & Caribbean ase of doing business score (0–100)	30.61	GNI Popu
Getting credit (rank)	124	Tradi
core for getting credit (0–100)	40.00	Score
trength of legal rights index (0–12)	1	Time
Pepth of credit information index (0–8) Credit bureau coverage (% of adults)	36.6	Docur Borde
redit registry coverage (% of adults)	0.0	Cost
tratacting minority investors (rank)	180	Docur Borde
core for protecting minority investors (rank)	26.67	Time
xtent of disclosure index (0–10)	3	Docur
xtent of director liability index (0–10) ase of shareholder suits index (0–10)	2	Borde Cost i
xtent of shareholder rights index (0–10)	2	Docur
xtent of ownership and control index (0–10)	3	Borde
xtent of corporate transparency index (0–10)	3	Enfo
aying taxes (rank)	189	Score
core for paying taxes (0–100)	15.35 70	Time Cost (
'ayments (number per year) īme (hours per year)	70	Qualit
otal tax and contribution rate (% of profit)	64.6	
ostfiling index (0–100)	19.72	Reso Score
		Time
		Cost (

isie	er to do business X Change making it more difficu	
	GNI per capita (US\$)	1,980
	Population	32,387,200
~	Trading across borders (rank) Score for trading across borders (0–100)	165 49.79
	Time to export Documentary compliance (hours) Border compliance (hours) Cost to export	96 112
	Documentary compliance (US\$) Border compliance (US\$) Time to import	292 278
	Documentary compliance (hours) Border compliance (hours) Cost to import	174 111
	Documentary compliance (US\$) Border compliance (US\$)	292 278
	Enforcing contracts (rank)	41
	Score for enforcing contracts (0–100) Time (days)	67.26 225
	Cost (% of claim value) Quality of judicial processes index (0–18)	20.5 6.0
	Resolving insolvency (rank)	91
	Score for resolving insolvency (0–100)	45.21
	Time (years) Cost (% of estate)	2.0 10.0
	Recovery rate (cents on the dollar)	37.6
	Strength of insolvency framework index (0–16)	8.0 2,920
	GNI per capita (US\$) Population	2,920
	Trading across borders (rank)	147
	Score for trading across borders (0–100) Time to export	59.13
	Documentary compliance (hours) Border compliance (hours) Cost to export	72 38
	Documentary compliance (US\$) Border compliance (US\$)	190 709
	Time to import Documentary compliance (hours) Border compliance (hours)	48 126
	Cost to import Documentary compliance (US\$) Border compliance (US\$)	183 681
	Enforcing contracts (rank) Score for enforcing contracts (0–100)	136 49.27
	Time (days) Cost (% of claim value) Quality of judicial processes index (0–18)	430 56.0 6.5
	Resolving insolvency (rank) Score for resolving insolvency (0–100)	98 43.10
	Time (years) Cost (% of estate)	2.6 38.0
	Recovery rate (cents on the dollar)	45.2
	Strength of insolvency framework index (0–16)	6.0
	GNI per capita (US\$) Population	8,132 31,977,065
	Trading across borders (rank) Score for trading across borders (0-100) Time to export	187 7.93
	Documentary compliance (hours) Border compliance (hours) Cost to export	528 288
	Documentary compliance (US\$) Border compliance (US\$) Time to import	375 1,250
	Documentary compliance (hours) Border compliance (hours) <i>Cost to import</i>	1,090 240
	Documentary compliance (US\$) Border compliance (US\$)	400 1,500
	Enforcing contracts (rank) Score for enforcing contracts (0–100) Time (days)	148 46.89 720
	Cost (% of claim value) Quality of judicial processes index (0–18)	43.7 7.0
	Resolving insolvency (rank) Score for resolving insolvency (0–100)	165 18.63
	Time (years) Cost (% of estate)	4.0 38.0
	Recovery rate (cents on the dollar) Strength of insolvency framework index (0–16)	5.6 5.0

Note: Most indicator sets refer to a case scenario in the largest business city of an economy, though for 11 economies the data are a population-weighted average for the two largest business cities. For some indicators a result of "no practice" may be recorded for an economy; see the data notes for more details. In starting a business, procedures (number), time (days) and cost (% of income per capita) are calculated as the average of both men and women. For the postfiling index, a result of "no applicable" may be recorded for an economy.

VIETNAM		East Asia & Pacific		GNI per capita (US\$)
Ease of doing business rank (1–190)	69	Ease of doing business score (0–100)	68.36	Population
Starting a business (rank)	104	Getting credit (rank)	32	Trading across borders (rank)
Score for starting a business (0–100)	84.82	Score for getting credit (0–100)	75.00	Score for trading across borders (0-
Procedures (number)	8	Strength of legal rights index (0-12)	8	Time to export
Time (days)	17	Depth of credit information index (0-8)	7	Documentary compliance (hours)
Cost (% of income per capita)	5.9	Credit bureau coverage (% of adults)	29.5	Border compliance (hours)
Minimum capital (% of income per capita)	0.0	Credit registry coverage (% of adults)	54.8	Cost to export Documentary compliance (US\$)
Dealing with construction permits (rank)	21	Protecting minority investors (rank)	89	Border compliance (US\$)
Score for dealing with construction permits (0–100)	79.05	Score for protecting minority investors (0–100)	55.00	Time to import
Procedures (number)	10	Extent of disclosure index (0–10)	7	Documentary compliance (hours)
Time (days)	166	Extent of director liability index (0–10)	4	Border compliance (hours)
Cost (% of warehouse value)	0.7	Ease of shareholder suits index (0–10)	2	Cost to import
Building quality control index (0–15)	12.0	Extent of shareholder rights index (0–10)	7	Documentary compliance (US\$)
Getting electricity (rank)	27	Extent of ownership and control index (0–10) Extent of corporate transparency index (0–10)	6 7	Border compliance (US\$)
Score for getting electricity (0–100)	87.94	Extent of corporate transparency index (0-10)		 Enforcing contracts (rank)
Procedures (number)		 Paying taxes (rank) 	131	Score for enforcing contracts (0-10
Time (days)	31	Score for paying taxes (0-100)	62.87	Time (days)
Cost (% of income per capita)	1,087.3	Payments (number per year)	10	Cost (% of claim value)
Reliability of supply and transparency of tariffs index (0–8)	7	Time (hours per year)	498	Quality of judicial processes index
Devictorium muchantes (cont.)	CO	Total tax and contribution rate (% of profit)	37.8	Deceluing inceluence (coole)
Registering property (rank)	60	Postfiling index (0–100)	49.08	Resolving insolvency (rank)
Score for registering property (0–100)	71.09			Score for resolving insolvency (0–1 Time (years)
Procedures (number) Time (days)	5 53.5			Time (years) Cost (% of estate)
Cost (% of property value)	0.6			Recovery rate (cents on the dollar)
Quality of land administration index (0–30)	14.0			Strength of insolvency framework i
WEST BANK AND GAZA		Middle East & North Africa		GNI per capita (US\$)
Ease of doing business rank (1–190)	116	Ease of doing business score (0–100)	59.11	Population
Starting a business (rank)	171	Getting credit (rank)	22	Trading across borders (rank)
Score for starting a business (0–100)	69.36	Score for getting credit (0–100)	80.00	Score for trading across borders (0
Procedures (number)	10.5	Strength of legal rights index (0–12)	8	Time to export
Time (days)	43.5	Depth of credit information index (0-8)	8	Documentary compliance (hours)
Cost (% of income per capita)	47.0	Credit bureau coverage (% of adults)	0.0	Border compliance (hours)
Minimum capital (% of income per capita)	0.0	Credit registry coverage (% of adults)	21.0	Cost to export
	157	Durate stimm with rite increase (mult)	161	Documentary compliance (US\$)
Dealing with construction permits (rank) Score for dealing with construction permits (0–100)	157 56.15	Protecting minority investors (rank) Score for protecting minority investors (0–100)	161 38.33	Border compliance (US\$) Time to import
Procedures (number)	20	Extent of disclosure index (0–10)	6	Documentary compliance (hours)
Time (days)	108	Extent of director liability index (0–10)	5	Border compliance (hours)
Cost (% of warehouse value)	14.4	Ease of shareholder suits index (0-10)	6	Cost to import
Building quality control index (0-15)	12.0	Extent of shareholder rights index (0–10)	2	Documentary compliance (US\$)
		Extent of ownership and control index (0–10)	1	Border compliance (US\$)
Getting electricity (rank)	85	Extent of corporate transparency index (0–10)	3	
Score for getting electricity (0–100) Procedures (number)	74.16 5	Paying taxes (rank)	107	Enforcing contracts (rank) Score for enforcing contracts (0–10
Time (days)	47	Score for paying taxes (0–100)	68.92	Time (days)
Cost (% of income per capita)	1,614.8	Payments (number per year)	28	Cost (% of claim value)
Reliability of supply and transparency of tariffs index (0-8)	5	Time (hours per year)	168	Quality of judicial processes index
		Total tax and contribution rate (% of profit)	15.3	
Registering property (rank)	84	Postfiling index (0–100)	35.72	Resolving insolvency (rank)
Score for registering property (0–100)	65.04			Score for resolving insolvency (0-1
Procedures (number)	7			Time (years)
Time (days) Cost (% of property value)	35 3.0			Cost (% of estate) Recovery rate (cents on the dollar)
Quality of land administration index (0–30)	14.0			Strength of insolvency framework i
	14.0			
YEMEN, REP. Ease of doing business rank (1–190)	187	Middle East & North Africa Ease of doing business score (0–100)	32.41	GNI per capita (US\$) Population
		5 (,		· ·
Starting a business (rank) Score for starting a business (0–100)	175 67.01	Getting credit (rank) Score for getting credit (0–100)	186 0.00	Trading across borders (rank) Score for trading across borders (0
Procedures (number)	6.5	Strength of legal rights index (0–12)	0.00	Time to export
Time (days)	40.5	Depth of credit information index (0–8)	0	Documentary compliance (hours)
Cost (% of income per capita)	118.8	Credit bureau coverage (% of adults)	0.0	Border compliance (hours)
Vinimum capital (% of income per capita)	0.0	Credit registry coverage (% of adults)	1.3	Cost to export
				Documentary compliance (US\$)
Dealing with construction permits (rank)	186	Protecting minority investors (rank)	132	Border compliance (US\$)
Score for dealing with construction permits (0–100)	0.00	Score for protecting minority investors (0–100)	43.33	Time to import
Procedures (number) Time (days)	no practice no practice	Extent of disclosure index (0–10) Extent of director liability index (0–10)	6 4	Documentary compliance (hours) Border compliance (hours)
Cost (% of warehouse value)	no practice	Ease of shareholder suits index (0–10)	4	Cost to import
Building quality control index (0–15)	no practice	Extent of shareholder rights index (0–10)	5	Documentary compliance (US\$)
5 1		Extent of ownership and control index (0–10)	4	Border compliance (US\$)
Getting electricity (rank)	187	Extent of corporate transparency index (0–10)	4	•
Score for getting electricity (0–100)	0.00			Enforcing contracts (rank)
Procedures (number)	no practice	Paying taxes (rank)	83	Score for enforcing contracts (0–10
Time (days)	no practice	Score for paying taxes (0–100)	74.13	Time (days)
Cost (% of income per capita) Reliability of supply and transparancy of tariffs index (0, 8)	no practice	Payments (number per year)	44 248	Cost (% of claim value)
Reliability of supply and transparency of tariffs index (0–8)	no practice	Time (hours per year) Total tax and contribution rate (% of profit)	248 26.6	Quality of judicial processes index
Registering property (rank)	81	Postfiling index (0–100)	20.0 96.34	Resolving insolvency (rank)
Score for registering property (0–100)	65.18	i ostaling index (o 100/	50.54	Score for resolving insolvency (0–1
Procedures (number)	6			Time (years)
	19			Cost (% of estate)
Time (days) Cost (% of property value) Quality of land administration index (0–30)	1.8 7.0			Recovery rate (cents on the dollar) Strength of insolvency framework i

ler compliance (hours) 56 to import 183 umentary compliance (US\$) ler compliance (US\$) 373 orcing contracts (rank) 62 e for enforcing contracts (0-100) 62.07 (days) 400 (% of claim value) 29.0 ity of judicial processes index (0-18) 7.5 olving insolvency (rank) 133 e for resolving insolvency (0-100) 34.93 5.0 (years) (% of estate) 14.5 very rate (cents on the dollar) 21.3 ngth of insolvency framework index (0-16) 7.5 3,180 per capita (US\$) lation 4,684,777 ling across borders (rank) 54 86.67 e for trading across borders (0-100) to export umentary compliance (hours) 72 ler compliance (hours) 6 to export umentary compliance (US\$) der compliance (US\$) 80 51 to import umentary compliance (hours) 45 er compliance (hours) 6 to import 85 umentary compliance (US\$) er compliance (US\$) 50 rcing contracts (rank) 123 e for enforcing contracts (0-100) 52.51 540 (days) (% of claim value) 27.0 ity of judicial processes index (0-18) 4.0 olving insolvency (rank) 168 for resolving insolvency (0-100) 0.00 (years) no practice (% of estate) no practice overy rate (cents on the dollar) 0.0 ngth of insolvency framework index (0-16) 0.0 per capita (US\$) 791 lation 28,250,420 ling across borders (rank) 189 e for trading across borders (0-100) 0.00 to export umentary compliance (hours) no practice ler compliance (hours) no practice to export umentary compliance (US\$) der compliance (US\$) no practice no practice to import umentary compliance (hours) no practice er compliance (hours) , no practice to import umentary compliance (US\$) no practice er compliance (US\$) no practice rcing contracts (rank) 139 e for enforcing contracts (0–100) 48.52 (davs) 645 (% of claim value) 30.0 ity of judicial processes index (0-18) 4.0 157 olving insolvency (rank) e for resolving insolvency (0–100) (years) 25.89 3.0 (% of estate) 15.0 overy rate (cents on the dollar) 19.1 ngth of insolvency framework index (0–16) 5.0

X Change making it more difficult to do business

2,170 95,540,800

100

50

55

139

290

76

70.83

Note: Most indicator sets refer to a case scenario in the largest business city of an economy, though for 11 economies the data are a population-weighted average for the two largest business cities. For some indicators a result of "no practice" may be recorded for an economy; see the data notes for more details. In starting a business, procedures (number), time (days) and cost (% of income per capita) are calculated as the average of both men and women. For the postfiling index, a result of "not applicable" may be recorded for an economy

Reform making it easier to do business. X Change making it more difficult to do business

ZAMBIA		Sub-Saharan Africa		GNI per capita (US\$)	1,300
Ease of doing business rank (1–190)	87	Ease of doing business score (0–100)	65.08	Population	17,094,130
Starting a business (rank)	102	Getting credit (rank)	3	Trading across borders (rank)	153
Score for starting a business (0–100)	85.07	Score for getting credit (0–100)	95.00	Score for trading across borders (0–100)	56.88
Procedures (number)	7	Strength of legal rights index (0–12)	11	Time to export	
Time (days)	8.5	Depth of credit information index (0–8)	8	Documentary compliance (hours)	96
Cost (% of income per capita)	32.8	Credit bureau coverage (% of adults)	10.9	Border compliance (hours)	120
Minimum capital (% of income per capita)	0.0	Credit registry coverage (% of adults)	0.0	Cost to export	
initiatit capital (70 of income per capita)	0.0	create registry coverage (/o or addras)	0.0	Documentary compliance (US\$)	200
Dealing with construction permits (rank)	70	Protecting minority investors (rank)	110	Border compliance (US\$)	370
		Score for protecting minority investors (0–100)			570
Score for dealing with construction permits (0–100)	71.65		50.00	Time to import	7
Procedures (number)	10	Extent of disclosure index (0–10)	4	Documentary compliance (hours)	72
Time (days)	189	Extent of director liability index (0–10)	6	Border compliance (hours)	120
Cost (% of warehouse value)	2.6	Ease of shareholder suits index (0–10)	7	Cost to import	
Building quality control index (0–15)	10.0	Extent of shareholder rights index (0–10)	5	Documentary compliance (US\$)	175
		Extent of ownership and control index (0–10)	4	Border compliance (US\$)	380
Getting electricity (rank)	128	Extent of corporate transparency index (0-10)	4		
Score for getting electricity (0-100)	61.22			 Enforcing contracts (rank) 	130
Procedures (number)	5	Paying taxes (rank)	17	Score for enforcing contracts (0–100)	50.82
Time (days)	117	Score for paying taxes (0–100)	88.71	Time (days)	611
Cost (% of income per capita)	2,329.1	Payments (number per year)	11	Cost (% of claim value)	38.7
Reliability of supply and transparency of tariffs index (0-8)	4	Time (hours per year)	164	Quality of judicial processes index (0–18)	6.5
		Total tax and contribution rate (% of profit)	15.6		
Registering property (rank)	150	Postfiling index (0–100)	85.94	Resolving insolvency (rank)	99
Score for registering property (0-100)	49.06			Score for resolving insolvency (0-100)	42.42
Procedures (number)	6			Time (years)	1.0
	45				9.0
Time (days)				Cost (% of estate)	
Cost (% of property value)	9.7			Recovery rate (cents on the dollar)	49.8
Quality of land administration index (0–30)	7.0			Strength of insolvency framework index (0–16)	5.0
					~ ~ ~ ~
ZIMBABWE		Sub-Saharan Africa		GNI per capita (US\$)	910
ZIMBABWE Ease of doing business rank (1–190)	155	Sub-Saharan Africa Ease of doing business score (0–100)	50.44	GNI per capita (US\$) Population	910 16,529,904
Ease of doing business rank (1–190)		Ease of doing business score (0–100)		Population	16,529,904
Ease of doing business rank (1–190) Starting a business (rank)	176	Ease of doing business score (0–100) Getting credit (rank)	85	Population Trading across borders (rank)	16,529,904 157
Ease of doing business rank (1–190) Starting a business (rank) Score for starting a business (0–100)	176 66.48	Ease of doing business score (0–100) Getting credit (rank) Score for getting credit (0–100)	85 55.00	Population Trading across borders (rank) Score for trading across borders (0–100)	16,529,904 157
Ease of doing business rank (1–190) Starting a business (rank)	176	Ease of doing business score (0–100) Getting credit (rank)	85	Population Trading across borders (rank)	16,529,904 157
Ease of doing business rank (1–190) Starting a business (rank) Score for starting a business (0–100) Procedures (number)	176 66.48	Ease of doing business score (0–100) Getting credit (rank) Score for getting credit (0–100) Strength of legal rights index (0–12)	85 55.00	Population Trading across borders (rank) Score for trading across borders (0–100) Time to export	16,529,904 157 54.34
Ease of doing business rank (1–190) Starting a business (rank) Score for starting a business (0–100) Procedures (number) Time (days)	176 66.48 9 32	Ease of doing business score (0–100) ✓ Getting credit (rank) Score for getting credit (0–100) Strength of legal rights index (0–12) Depth of credit information index (0–8)	85 55.00 5 6	Population Trading across borders (rank) Score for trading across borders (0–100) Time to export Documentary compliance (hours)	16,529,904 157 54.34 99
Ease of doing business rank (1–190) Starting a business (rank) Score for starting a business (0–100) Procedures (number) Time (days) Cost (% of income per capita)	176 66.48 9 32 110.7	Ease of doing business score (0–100) Getting credit (rank) Score for getting credit (0–100) Strength of legal rights index (0–12) Depth of credit information index (0–8) Credit bureau coverage (% of adults)	85 55.00 5 6 33.6	Population Trading across borders (rank) Score for trading across borders (0–100) Time to export Documentary compliance (hours) Border compliance (hours)	16,529,904 157 54.34 99
Ease of doing business rank (1–190) Starting a business (rank) Score for starting a business (0–100) Procedures (number) Time (days)	176 66.48 9 32	Ease of doing business score (0–100) ✓ Getting credit (rank) Score for getting credit (0–100) Strength of legal rights index (0–12) Depth of credit information index (0–8)	85 55.00 5 6	Population Trading across borders (rank) Score for trading across borders (0–100) Time to export Documentary compliance (hours) Border compliance (hours) Cost to export	16,529,904 157 54.34 99 88
Ease of doing business rank (1–190) Starting a business (rank) Score for starting a business (0–100) Procedures (number) Time (days) Cost (% of income per capita) Minimum capital (% of income per capita)	176 66.48 9 32 110.7 0.0	Ease of doing business score (0−100) ✓ Getting credit (rank) Score for getting credit (0−100) Strength of legal rights index (0−12) Depth of credit information index (0−8) Credit bureau coverage (% of adults) Credit registry coverage (% of adults)	85 55.00 5 6 33.6 7.1	Population Trading across borders (rank) Score for trading across borders (0–100) Time to export Documentary compliance (hours) Border compliance (hours) Cost to export Documentary compliance (US\$)	16,529,904 157 54.34 99 88 81
Ease of doing business rank (1–190) Starting a business (rank) Score for starting a business (0–100) Procedures (number) Time (days) Cost (% of income per capita) Minimum capital (% of income per capita) Dealing with construction permits (rank)	176 66.48 9 32 110.7 0.0 176	Ease of doing business score (0–100) ✓ Getting credit (rank) Score for getting credit (0–100) Strength of legal rights index (0–12) Depth of credit information index (0–8) Credit bureau coverage (% of adults) Credit registry coverage (% of adults) Protecting minority investors (rank)	85 55.00 5 6 33.6 7.1 95	Population Trading across borders (rank) Score for trading across borders (0–100) Time to export Documentary compliance (hours) Border compliance (hours) Cost to export Documentary compliance (US\$) Border compliance (US\$)	16,529,904 157 54.34 99 88 170
Ease of doing business rank (1–190) Starting a business (rank) Score for starting a business (0–100) Procedures (number) Time (days) Cost (% of income per capita) Minimum capital (% of income per capita) Dealing with construction permits (rank) Score for dealing with construction permits (0–100)	176 66.48 9 32 110.7 0.0 176 48.55	Ease of doing business score (0–100) Getting credit (rank) Score for getting credit (0–100) Strength of legal rights index (0–12) Depth of credit information index (0–8) Credit bureau coverage (% of adults) Credit registry coverage (% of adults) Protecting minority investors (rank) Score for protecting minority investors (0–100)	85 55.00 5 6 33.6 7.1 95 53.33	Population Trading across borders (rank) Score for trading across borders (0–100) Time to export Documentary compliance (hours) Border compliance (hours) Cost to export Documentary compliance (US\$) Border compliance (US\$) Time to import	16,529,90 4 157 54.34 99 88 88 170 285
Ease of doing business rank (1–190) Starting a business (rank) Score for starting a business (0–100) Procedures (number) Time (days) Cost (% of income per capita) Minimum capital (% of income per capita) Dealing with construction permits (rank) Score for dealing with construction permits (0–100) Procedures (number)	176 66.48 9 32 110.7 0.0 176 48.55 10	Ease of doing business score (0–100) Getting credit (rank) Score for getting credit (0–100) Strength of legal rights index (0–12) Depth of credit information index (0–8) Credit bureau coverage (% of adults) Credit registry coverage (% of adults) Protecting minority investors (rank) Score for protecting minority investors (0–100) Extent of disclosure index (0–10)	85 55.00 5 6 33.6 7.1 95 53.33 8	Population Trading across borders (rank) Score for trading across borders (0–100) Time to export Documentary compliance (hours) Border compliance (hours) Cost to export Documentary compliance (US\$) Border compliance (US\$) Time to import Documentary compliance (hours)	16,529,90 4 157 54.34 99 88 88 170 285 81
Ease of doing business rank (1–190) Starting a business (rank) Score for starting a business (0–100) Procedures (number) Time (days) Cost (% of income per capita) Minimum capital (% of income per capita) Dealing with construction permits (rank) Score for dealing with construction permits (0–100) Procedures (number) Time (days)	176 66.48 9 32 110.7 0.0 176 48.55 10 208	Ease of doing business score (0–100) Getting credit (rank) Score for getting credit (0–100) Strength of legal rights index (0–12) Depth of credit information index (0–8) Credit bureau coverage (% of adults) Credit registry coverage (% of adults) Protecting minority investors (rank) Score for protecting minority investors (0–100) Extent of disclosure index (0–10) Extent of director liability index (0–10)	85 55.00 33.6 7.1 95 53.33 8 2	Population Trading across borders (rank) Score for trading across borders (0–100) Time to export Documentary compliance (hours) Border compliance (hours) Cost to export Documentary compliance (US\$) Border compliance (US\$) Time to import Documentary compliance (hours) Border compliance (hours)	16,529,90 4 157 54.34 99 88 88 170 285 81
Ease of doing business rank (1–190) Starting a business (rank) Score for starting a business (0–100) Procedures (number) Time (days) Cost (% of income per capita) Minimum capital (% of income per capita) Dealing with construction permits (rank) Score for dealing with construction permits (0–100) Procedures (number)	176 66.48 9 32 110.7 0.0 176 48.55 10	Ease of doing business score (0–100) Getting credit (rank) Score for getting credit (0–100) Strength of legal rights index (0–12) Depth of credit information index (0–8) Credit bureau coverage (% of adults) Credit registry coverage (% of adults) Protecting minority investors (rank) Score for protecting minority investors (0–100) Extent of disclosure index (0–10)	85 55.00 5 6 33.6 7.1 95 53.33 8	Population Trading across borders (rank) Score for trading across borders (0–100) Time to export Documentary compliance (hours) Border compliance (hours) Cost to export Documentary compliance (US\$) Border compliance (US\$) Time to import Documentary compliance (hours)	16,529,90 4 155 54.34 99 88 170 285 81
Ease of doing business rank (1–190) Starting a business (rank) Score for starting a business (0–100) Procedures (number) Time (days) Cost (% of income per capita) Minimum capital (% of income per capita) Dealing with construction permits (rank) Score for dealing with construction permits (0–100) Procedures (number) Time (days) Cost (% of warehouse value)	176 66.48 9 32 110.7 0.0 176 48.55 10 208	Ease of doing business score (0–100) Getting credit (rank) Score for getting credit (0–100) Strength of legal rights index (0–12) Depth of credit information index (0–8) Credit bureau coverage (% of adults) Credit registry coverage (% of adults) Protecting minority investors (rank) Score for protecting minority investors (0–100) Extent of disclosure index (0–10) Extent of director liability index (0–10) Ease of shareholder suits index (0–10)	85 55.00 33.6 7.1 95 53.33 8 2	Population Trading across borders (rank) Score for trading across borders (0–100) Time to export Documentary compliance (hours) Border compliance (hours) Cost to export Documentary compliance (US\$) Border compliance (US\$) Time to import Documentary compliance (hours) Cost to export Cost to export Documentary compliance (US\$) Time to import Documentary compliance (hours) Border compliance (hours) Cost to import	16,529,904 157 54.34 99 88 170 285 81 225
Ease of doing business rank (1–190) Starting a business (rank) Score for starting a business (0–100) Procedures (number) Time (days) Cost (% of income per capita) Minimum capital (% of income per capita) Dealing with construction permits (rank) Score for dealing with construction permits (0–100) Procedures (number) Time (days)	176 66.48 9 32 110.7 0.0 176 48.55 10 208 22.7	Ease of doing business score (0–100) ✓ Getting credit (rank) Score for getting credit (0–100) Strength of legal rights index (0–12) Depth of credit information index (0–8) Credit bureau coverage (% of adults) Credit registry coverage (% of adults) Protecting minority investors (rank) Score for protecting minority investors (0–100) Extent of disclosure index (0–10) Ease of shareholder suits index (0–10) Extent of shareholder rights index (0–10) Extent of shareholder rights index (0–10)	85 55.00 5 6 33.6 7.1 95 53.33 8 2 5 53.33 7	Population Trading across borders (rank) Score for trading across borders (0–100) Time to export Documentary compliance (hours) Border compliance (hours) Cost to export Documentary compliance (US\$) Border compliance (US\$) Time to import Documentary compliance (hours) Border compliance (hours) Documentary compliance (hours) Cost to import Documentary compliance (Nours) Cost to import Documentary compliance (US\$)	16,529,904 157 54.34 99 88 170 285 81 228 150
Ease of doing business rank (1–190) Starting a business (rank) Score for starting a business (0–100) Procedures (number) Time (days) Cost (% of income per capita) Minimum capital (% of income per capita) Dealing with construction permits (rank) Score for dealing with construction permits (0–100) Procedures (number) Time (days) Cost (% of warehouse value) Building quality control index (0–15)	176 66.48 9 32 110.7 0.0 176 48.55 10 208 22.7 10.0	Ease of doing business score (0–100) ✓ Getting credit (rank) Score for getting credit (0–100) Strength of legal rights index (0–12) Depth of credit information index (0–12) Credit bureau coverage (% of adults) Credit registry coverage (% of adults) Protecting minority investors (rank) Score for protecting minority investors (0–100) Extent of disclosure index (0–10) Extent of director liability index (0–10) Extent of shareholder suits index (0–10) Extent of ownership and control index (0–10)	85 55.00 5 6 33.6 7.1 95 53.33 8 2 5 7 7 5	Population Trading across borders (rank) Score for trading across borders (0–100) Time to export Documentary compliance (hours) Border compliance (hours) Cost to export Documentary compliance (US\$) Border compliance (US\$) Time to import Documentary compliance (hours) Cost to export Cost to export Documentary compliance (US\$) Time to import Documentary compliance (hours) Border compliance (hours) Cost to import	16,529,904 157 54,34 99 88 170 285 81 228 81 228
Ease of doing business rank (1–190) Starting a business (rank) Score for starting a business (0–100) Procedures (number) Time (days) Cost (% of income per capita) Minimum capital (% of income per capita) Dealing with construction permits (rank) Score for dealing with construction permits (0–100) Procedures (number) Time (days) Cost (% of warehouse value) Building quality control index (0–15) Getting electricity (rank)	176 66.48 9 32 110.7 0.0 176 48.55 10 208 22.7 10.0 166	Ease of doing business score (0–100) ✓ Getting credit (rank) Score for getting credit (0–100) Strength of legal rights index (0–12) Depth of credit information index (0–8) Credit bureau coverage (% of adults) Credit registry coverage (% of adults) Protecting minority investors (rank) Score for protecting minority investors (0–100) Extent of disclosure index (0–10) Ease of shareholder suits index (0–10) Extent of shareholder rights index (0–10) Extent of shareholder rights index (0–10)	85 55.00 5 6 33.6 7.1 95 53.33 8 2 5 53.33 7	Population Trading across borders (rank) Score for trading across borders (0–100) Time to export Documentary compliance (hours) Border compliance (hours) Cost to export Documentary compliance (US\$) Border compliance (US\$) Time to import Documentary compliance (hours) Border compliance (hours)	16,529,90 4 155 54,34 99 88 17(285 81 225 15(562
Ease of doing business rank (1–190) Starting a business (rank) Score for starting a business (0–100) Procedures (number) Time (days) Cost (% of income per capita) Minimum capital (% of income per capita) Dealing with construction permits (rank) Score for dealing with construction permits (0–100) Procedures (number) Time (days) Cost (% of warehouse value) Building quality control index (0–15) Getting electricity (rank) Score for getting electricity (0–100)	176 66.48 9 32 110.7 0.0 176 48.55 10 208 22.7 10.0 166 44.81	Ease of doing business score (0–100) ✓ Getting credit (rank) Score for getting credit (0–100) Strength of legal rights index (0–12) Depth of credit information index (0–8) Credit bureau coverage (% of adults) Credit registry coverage (% of adults) Protecting minority investors (rank) Score for protecting minority investors (0–100) Extent of disclosure index (0–10) Extent of shareholder suits index (0–10) Extent of shareholder rights index (0–10) Extent of ownership and control index (0–10) Extent of corporate transparency index (0–10)	85 55.00 5 6 33.6 7.1 95 53.33 8 2 5 53.33 8 2 5 7 7 5 5 5	Population Trading across borders (rank) Score for trading across borders (0–100) Time to export Documentary compliance (hours) Border compliance (hours) Cost to export Documentary compliance (hours) Border compliance (US\$) Time to import Documentary compliance (hours) Border compliance (hours) Border compliance (US\$)	16,529,904 157 54.34 99 88 170 285 81 228 150 562 168
Ease of doing business rank (1–190) Starting a business (rank) Score for starting a business (0–100) Procedures (number) Time (days) Cost (% of income per capita) Minimum capital (% of income per capita) Dealing with construction permits (rank) Score for dealing with construction permits (0–100) Procedures (number) Time (days) Cost (% of warehouse value) Building quality control index (0–15) Getting electricity (rank) Score for getting electricity (0–100) Procedures (number)	176 66.48 9 32 110.7 0.0 176 48.55 10 208 22.7 10.0 166 44.81 6	Ease of doing business score (0–100) ✓ Getting credit (rank) Score for getting credit (0–100) Strength of legal rights index (0–12) Depth of credit information index (0–13) Credit bureau coverage (% of adults) Credit registry coverage (% of adults) Protecting minority investors (rank) Score for protecting minority investors (0–100) Extent of disclosure index (0–10) Extent of director liability index (0–10) Extent of shareholder suits index (0–10) Extent of corporate transparency index (0–10) Extent of some ship and control index (0–10) Extent of corporate transparency index (0–10) Extent of corporate transparen	85 55.00 5 6 33.6 7.1 95 53.33 8 2 5 5 7 7 5 5 5	Population Trading across borders (rank) Score for trading across borders (0–100) Time to export Documentary compliance (hours) Border compliance (hours) Docted to export Documentary compliance (US\$) Border compliance (US\$) Border compliance (US\$) Time to import Documentary compliance (hours) Border compliance (hours) Border compliance (hours) Border compliance (hours) Border compliance (loss) Border compliance (loss) Cost to import Documentary compliance (US\$) Border compliance (US\$) Border compliance (US\$) Score for enforcing contracts (rank) Score for enforcing contracts (0–100)	16,529,904 157 54.34 99 88 170 285 88 228 88 228 150 562 156 562 168 39,66
Ease of doing business rank (1–190) Starting a business (rank) Score for starting a business (0–100) Procedures (number) Time (days) Cost (% of income per capita) Minimum capital (% of income per capita) Dealing with construction permits (rank) Score for dealing with construction permits (0–100) Procedures (number) Time (days) Cost (% of warehouse value) Building quality control index (0–15) Getting electricity (rank) Score for getting electricity (0–100) Procedures (number) Time (days) Cost (% of warehouse value) Building quality control index (0–15)	176 66.48 9 32 110.7 0.0 176 48.55 10 208 22.7 10.0 166 44.81 6 6 6 106	Ease of doing business score (0–100) Getting credit (rank) Score for getting credit (0–100) Strength of legal rights index (0–12) Depth of credit information index (0–8) Credit bureau coverage (% of adults) Credit preserver (% of adults) Credit registry coverage (% of adults) Protecting minority investors (rank) Score for protecting minority investors (0–100) Extent of disclosure index (0–10) Extent of disclosure index (0–10) Extent of shareholder rights index (0–10) Extent of covmership and control index (0–10) Extent of corporate transparency index (0–10)	85 55.00 5 33.6 7.1 95 53.33 8 2 5 7 7 5 5 5 7 145 58.71	Population Trading across borders (rank) Score for trading across borders (0–100) Time to export Documentary compliance (hours) Border compliance (hours) Cost to export Documentary compliance (US\$) Border compliance (US\$) Time to import Documentary compliance (hours) Border compliance (hours) Cost to import Documentary compliance (hours) Border compliance (hours) Border compliance (US\$) Score for enforcing contracts (0–100) Time (days)	16,529,904 157 54.34 99 88 170 285 285 285 285 285 285 285 285 295 562 39.66 410
Ease of doing business rank (1–190) Starting a business (rank) Score for starting a business (0–100) Procedures (number) Time (days) Cost (% of income per capita) Minimum capital (% of income per capita) Dealing with construction permits (rank) Score for dealing with construction permits (rank) Score for dealing with construction permits (0–100) Procedures (number) Time (days) Cost (% of warehouse value) Building quality control index (0–15) Getting electricity (rank) Score for getting electricity (0–100) Procedures (number) Time (days) Core for getting electricity (0–100) Procedures (number) Time (days) Cost (% of income per capita)	176 66.48 9 32 110.7 0.0 176 48.55 10 208 22.7 10.0 166 44.81 6 106 2,631.5	Ease of doing business score (0–100) ✓ Getting credit (rank) Score for getting credit (0–100) Strength of legal rights index (0–12) Depth of credit information index (0–8) Credit bureau coverage (% of adults) Credit registry coverage (% of adults) Protecting minority investors (rank) Score for protecting minority investors (0–100) Extent of director liability index (0–10) Extent of director liability index (0–10) Extent of shareholder rights index (0–10) Extent of compare transparency index (0–10) Extent of compare transparency index (0–10) Extent of compare transparency index (0–10) Paying taxes (rank) Score for paying taxes (0–100) Payments (number per year)	85 55.00 5 6 33.6 7.1 95 53.33 8 2 5 5 7 7 5 5 5 145 58.71 51	Population Trading across borders (rank) Score for trading across borders (0–100) Time to export Documentary compliance (hours) Border compliance (hours) Cost to export Documentary compliance (USS) Border compliance (USS) Time to import Documentary compliance (hours) Border compliance (hours) Border compliance (LSS) Time to import Documentary compliance (hours) Border compliance (USS) Cost (% of claim value)	16,529,904 157 54.34 99 88 170 285 81 228 150 562 168 39.66 39.66 410 83.1
Ease of doing business rank (1–190) Starting a business (rank) Score for starting a business (0–100) Procedures (number) Time (days) Cost (% of income per capita) Minimum capital (% of income per capita) Dealing with construction permits (rank) Score for dealing with construction permits (0–100) Procedures (number) Time (days) Cost (% of warehouse value) Building quality control index (0–15) Getting electricity (rank) Score for getting electricity (0–100) Procedures (number) Time (days) Cost (% of warehouse value) Building quality control index (0–15)	176 66.48 9 32 110.7 0.0 176 48.55 10 208 22.7 10.0 166 44.81 6 6 6 106	Ease of doing business score (0–100) ✓ Getting credit (rank) Score for getting credit (0–100) Strength of legal rights index (0–12) Depth of credit information index (0–12) Credit bureau coverage (% of adults) Credit registry coverage (% of adults) Credit registry coverage (% of adults) Protecting minority investors (rank) Score for protecting minority investors (0–100) Extent of disclosure index (0–10) Extent of shareholder suits index (0–10) Extent of shareholder sights index (0–10) Extent of corporate transparency index (0–10) Extent of paying taxes (0–100) Payments (number per year) Time (hours per year)	85 55.00 5 6 33.6 7.1 95 53.33 8 2 5 5 5 5 5 5 5 5 5 5 5 5 5 5 5 145 55.71 242	Population Trading across borders (rank) Score for trading across borders (0–100) Time to export Documentary compliance (hours) Border compliance (hours) Cost to export Documentary compliance (US\$) Border compliance (US\$) Time to import Documentary compliance (hours) Border compliance (hours) Cost to import Documentary compliance (hours) Border compliance (hours) Border compliance (US\$) Score for enforcing contracts (0–100) Time (days)	16,529,904 157 54.34 99 88 170 285 81 228 150 562 168 39.66 39.66 410 83.1
Ease of doing business rank (1–190) Starting a business (rank) Score for starting a business (0–100) Procedures (number) Time (days) Cost (% of income per capita) Minimum capital (% of income per capita) Dealing with construction permits (rank) Score for dealing with construction permits (rank) Score for dealing with construction permits (0–100) Procedures (number) Time (days) Cost (% of warehouse value) Building quality control index (0–15) Getting electricity (rank) Score for getting electricity (0–100) Procedures (number) Time (days) Core for getting electricity (0–100) Procedures (number) Time (days) Cost (% of income per capita)	176 66.48 9 32 110.7 0.0 176 48.55 100 208 22.7 10.0 166 44.81 6 106 2,631.5 0	Ease of doing business score (0–100) ✓ Getting credit (rank) Score for getting credit (0–100) Strength of legal rights index (0–12) Depth of credit information index (0–8) Credit bureau coverage (% of adults) Credit registry coverage (% of adults) Protecting minority investors (rank) Score for protecting minority investors (0–100) Extent of director liability index (0–10) Extent of director liability index (0–10) Extent of shareholder rights index (0–10) Extent of compare transparency index (0–10) Extent of compare transparency index (0–10) Extent of compare transparency index (0–10) Paying taxes (rank) Score for paying taxes (0–100) Payments (number per year)	85 55.00 5 6 33.6 7.1 95 53.33 8 2 5 5 7 7 5 5 5 145 58.71 51	Population Trading across borders (rank) Score for trading across borders (0–100) Time to export Documentary compliance (hours) Border compliance (hours) Cost to export Documentary compliance (USS) Border compliance (USS) Time to import Documentary compliance (hours) Border compliance (hours) Border compliance (LSS) Time to import Documentary compliance (hours) Border compliance (USS) Cost (% of claim value)	16,529,904 157 54.34 99 88 1700 285 81 228 150 562 168 39,66 410 83.1 6.5
Ease of doing business rank (1–190) Starting a business (rank) Score for starting a business (0–100) Procedures (number) Time (days) Cost (% of income per capita) Dealing with construction permits (rank) Score for dealing with construction permits (o–100) Procedures (number) Time (days) Cost (% of warehouse value) Building quality control index (0–15) Getting electricity (rank) Score for getting electricity (0–100) Procedures (number) Time (days) Cost (% of income per capita) Reliability of supply and transparency of tariffs index (0–8)	176 66.48 9 32 110.7 0.0 176 48.55 10 208 22.7 10.0 166 44.81 6 106 2,631.5	Ease of doing business score (0–100) Getting credit (rank) Score for getting credit (0–100) Strength of legal rights index (0–12) Depth of credit information index (0–8) Credit bureau coverage (% of adults) Credit registry coverage (% of adults) Credit registry coverage (% of adults) Protecting minority investors (rank) Score for protecting minority investors (0–100) Extent of disclosure index (0–10) Extent of director liability index (0–10) Extent of shareholder suits index (0–10) Extent of covmership and control index (0–10) Extent of corporate transparency index (0–10) Extent of corporate transparency index (0–10) Extent of comporter transparency index	85 55.00 5 6 33.6 7.1 95 53.33 8 2 5 5 5 5 5 5 5 5 5 5 5 5 5 5 5 145 55.71 242	Population Trading across borders (rank) Score for trading across borders (0–100) Time to export Documentary compliance (hours) Border compliance (hours) Cost to export Documentary compliance (US\$) Border compliance (US\$) Time to import Documentary compliance (hours) Border compliance (US\$) Border compliance (lours) Cost to import Documentary compliance (US\$) Border compliance (US\$) Cost of enforcing contracts (rank) Score for enforcing contracts (0–100) Time (days) Cost (% of claim value) Quality of judicial processes index (0–18)	16,529,904 155 54.34 99 88 170 285 225 150 562 166 39.66 410 83.9 6.5
Ease of doing business rank (1–190) Starting a business (rank) Score for starting a business (0–100) Procedures (number) Time (days) Cost (% of income per capita) Minimum capital (% of income per capita) Dealing with construction permits (rank) Score for dealing with construction permits (0–100) Procedures (number) Time (days) Cost (% of warehouse value) Building quality control index (0–15) Getting electricity (rank) Score for getting electricity (0–100) Procedures (number) Time (days) Cost (% of income per capita) Rotore for getting electricity (0–100) Procedures (number) Time (days) Cost (% of income per capita) Reliability of supply and transparency of tariffs index (0–8) Registering property (rank)	176 66.48 9 32 110.7 0.0 176 48.55 10 208 22.7 10.0 166 44.81 6 06 2,631.5 0 109	Ease of doing business score (0–100) ✓ Getting credit (rank) Score for getting credit (0–100) Strength of legal rights index (0–12) Depth of credit information index (0–12) Credit bureau coverage (% of adults) Credit registry coverage (% of adults) Credit registry coverage (% of adults) Protecting minority investors (rank) Score for protecting minority investors (0–100) Extent of disclosure index (0–10) Extent of shareholder suits index (0–10) Extent of shareholder sights index (0–10) Extent of corporate transparency index (0–10) Extent of paying taxes (0–100) Payments (number per year) Time (hours per year)	85 55.00 5 33.6 7.1 95 53.33 8 2 5 5 7 7 5 5 5 145 58.71 51 242 31.6	Population Trading across borders (rank) Score for trading across borders (0–100) Time to export Documentary compliance (hours) Border compliance (hours) Cost to export Documentary compliance (US\$) Border compliance (US\$) Time to import Documentary compliance (hours) Border compliance (US\$) Time to import Documentary compliance (hours) Border compliance (hours) Border compliance (hours) Border compliance (US\$) Cost for enforcing contracts (nank) Score for enforcing contracts (0–100) Time (days) Cost (% of claim value) Quality of judicial processes index (0–18) Resolving insolvency (rank)	16,529,904 157 54.34 99 88 170 285 81 228 150 562 168 39.66 410 83.1 6.5
Ease of doing business rank (1–190) Starting a business (rank) Score for starting a business (0–100) Procedures (number) Time (days) Cost (% of income per capita) Minimum capital (% of income per capita) Dealing with construction permits (rank) Score for dealing with construction permits (0–100) Procedures (number) Time (days) Cost (% of warehouse value) Building quality control index (0–15) Getting electricity (rank) Score for getting electricity (0–100) Procedures (number) Time (days) Cost (% of income per capita) Reliability of supply and transparency of tariffs index (0–8) Registering property (rank) Score for getting property (o–100)	176 66.48 9 32 110.7 0.0 176 48.55 10 208 22.7 10.0 166 44.81 6 100 2,631.5 0 0 109 58.20	Ease of doing business score (0–100) Getting credit (rank) Score for getting credit (0–100) Strength of legal rights index (0–12) Depth of credit information index (0–8) Credit bureau coverage (% of adults) Credit registry coverage (% of adults) Credit registry coverage (% of adults) Protecting minority investors (rank) Score for protecting minority investors (0–100) Extent of disclosure index (0–10) Extent of director liability index (0–10) Extent of shareholder suits index (0–10) Extent of covmership and control index (0–10) Extent of corporate transparency index (0–10) Extent of corporate transparency index (0–10) Extent of comporter transparency index	85 55.00 5 33.6 7.1 95 53.33 8 2 5 5 7 7 5 5 5 145 58.71 51 242 31.6	Population Trading across borders (rank) Score for trading across borders (0–100) Time to export Documentary compliance (hours) Border compliance (hours) Cost to export Documentary compliance (US\$) Border compliance (US\$) Border compliance (US\$) Border compliance (hours) Border compliance (US\$) Border compliance (hours) Border compliance (US\$) Cost for enforcing contracts (0–100) Time (days) Cost (% of daim value) Quality of judicial processes index (0–18) Resolving insolvency (rank) Score for resolving insolvency (0–100)	16,529,904 155 54,34 99 88 177 285 88 225 156 562 156 39,66 410 83,16 6,5 155 25,34
Ease of doing business rank (1–190) Starting a business (rank) Score for starting a business (0–100) Procedures (number) Time (days) Cost (% of income per capita) Minimum capital (% of income per capita) Dealing with construction permits (rank) Score for dealing with construction permits (o–100) Procedures (number) Time (days) Cost (% of warehouse value) Building quality control index (0–15) Getting electricity (rank) Score for getting electricity (0–100) Procedures (number) Time (days) Cost (% of income per capita) Reliability of supply and transparency of tariffs index (0–8) Registering property (rank) Score for registering property (0–100) Procedures (number)	176 66.48 9 32 110.7 0.0 176 48.55 10 208 22.7 10.0 106 44.81 6 106 2,631.5 0 109 58.20 5	Ease of doing business score (0–100) Getting credit (rank) Score for getting credit (0–100) Strength of legal rights index (0–12) Depth of credit information index (0–8) Credit bureau coverage (% of adults) Credit registry coverage (% of adults) Credit registry coverage (% of adults) Protecting minority investors (rank) Score for protecting minority investors (0–100) Extent of disclosure index (0–10) Extent of director liability index (0–10) Extent of shareholder suits index (0–10) Extent of covmership and control index (0–10) Extent of corporate transparency index (0–10) Extent of corporate transparency index (0–10) Extent of comporter transparency index	85 55.00 5 33.6 7.1 95 53.33 8 2 5 5 7 7 5 5 5 145 58.71 51 242 31.6	Population Trading across borders (rank) Score for trading across borders (0–100) Time to export Documentary compliance (hours) Border compliance (hours) Cost to export Documentary compliance (US\$) Border compliance (US\$) Border compliance (hours) Cost to import Documentary compliance (hours) Border compliance (hours) Cost to import Documentary compliance (hours) Border compliance (US\$) Cost of or enforcing contracts (o=100) Time (days) Cose for resolving insolvency (o=100) Time (vears)	16,529,904 157 54.34 99 88 170 285 81 228 150 562 150 562 150 562 150 562 150 562 39,66 410 83.1 6.5 25,34 3.3
Ease of doing business rank (1–190) Starting a business (rank) Score for starting a business (0–100) Procedures (number) Time (days) Cost (% of income per capita) Minimum capital (% of income per capita) Dealing with construction permits (rank) Score for dealing with construction permits (0–100) Procedures (number) Time (days) Cost (% of warehouse value) Building quality control index (0–15) Getting electricity (rank) Score for getting electricity (0–100) Procedures (number) Time (days) Cost (% of income per capita) Building quality control index (0–15) Getting electricity (rank) Score for getting electricity (0–100) Procedures (number) Time (days) Cost (% of income per capita) Reliability of supply and transparency of tariffs index (0–8) Registering property (rank) Score for registering property (0–100) Procedures (number) Time (days) Score for registering property (0–100) Procedures (number) Time (days)	176 66.48 9 32 110.7 0.0 176 48.55 10 208 22.7 10.0 166 44.81 6 06 2,631.5 0 109 58.20 53.6	Ease of doing business score (0–100) Getting credit (rank) Score for getting credit (0–100) Strength of legal rights index (0–12) Depth of credit information index (0–8) Credit bureau coverage (% of adults) Credit registry coverage (% of adults) Credit registry coverage (% of adults) Protecting minority investors (rank) Score for protecting minority investors (0–100) Extent of disclosure index (0–10) Extent of director liability index (0–10) Extent of shareholder suits index (0–10) Extent of covmership and control index (0–10) Extent of corporate transparency index (0–10) Extent of corporate transparency index (0–10) Extent of comporter transparency index	85 55.00 5 33.6 7.1 95 53.33 8 2 5 5 7 7 5 5 5 145 58.71 51 242 31.6	Population Trading across borders (rank) Score for trading across borders (0–100) Time to export Documentary compliance (hours) Border compliance (hours) Cost to export Documentary compliance (US\$) Border compliance (US\$) Border compliance (LO\$) Border compliance (hours) Border compliance (LO\$) Border compliance (LO\$) Border compliance (hours) Border compliance (hours) Border compliance (hours) Border compliance (LO\$) Border compliance (LO\$) Border compliance (US\$) Score for enforcing contracts (nank) Score for enforcing contracts (0–100) Time (days) Cost (% of estate)	16,529,904 157 54.34 99 88 170 285 81 228 150 562 168 39.66 410 83.1 6.5 159 25.34 3.3 22.0
Ease of doing business rank (1–190) Starting a business (rank) Score for starting a business (0–100) Procedures (number) Time (days) Cost (% of income per capita) Minimum capital (% of income per capita) Dealing with construction permits (rank) Score for dealing with construction permits (o–100) Procedures (number) Time (days) Cost (% of warehouse value) Building quality control index (0–15) Getting electricity (rank) Score for getting electricity (0–100) Procedures (number) Time (days) Cost (% of income per capita) Reliability of supply and transparency of tariffs index (0–8) Registering property (rank) Score for registering property (0–100) Procedures (number)	176 66.48 9 32 110.7 0.0 176 48.55 10 208 22.7 10.0 106 44.81 6 106 2,631.5 0 109 58.20 5	Ease of doing business score (0–100) Getting credit (rank) Score for getting credit (0–100) Strength of legal rights index (0–12) Depth of credit information index (0–8) Credit bureau coverage (% of adults) Credit registry coverage (% of adults) Credit registry coverage (% of adults) Protecting minority investors (rank) Score for protecting minority investors (0–100) Extent of disclosure index (0–10) Extent of director liability index (0–10) Extent of shareholder suits index (0–10) Extent of covmership and control index (0–10) Extent of corporate transparency index (0–10) Extent of corporate transparency index (0–10) Extent of comporter transparency index	85 55.00 5 33.6 7.1 95 53.33 8 2 5 5 7 7 5 5 5 145 58.71 51 242 31.6	Population Trading across borders (rank) Score for trading across borders (0–100) Time to export Documentary compliance (hours) Border compliance (hours) Cost to export Documentary compliance (US\$) Border compliance (US\$) Border compliance (hours) Cost to import Documentary compliance (hours) Border compliance (hours) Cost to import Documentary compliance (hours) Border compliance (US\$) Cost of or enforcing contracts (o=100) Time (days) Cose for resolving insolvency (o=100) Time (vears)	16,529,904 157 54.34 99 88 170 285 81 228 120 562 150 562 150 562 150 410 83.1 6.5 25.34 3.3

Note: Most indicator sets refer to a case scenario in the largest business city of an economy, though for 11 economies the data are a population-weighted average for the two largest business cities. For some indicators a result of "no practice" may be recorded for an economy; see the data notes for more details. In starting a business, procedures (number), time (days) and cost (% of income per capita) are calculated as the average of both men and women. For the postfiling index, a result of "no applicable" may be recorded for an economy.

DOING BUSINESS 2019



-5

Acknowledgments

Data collection and analysis for *Doing Business 2019* were conducted by a team led by Santiago Croci Downes (Program Manager, *Doing Business*) under the general direction of Rita Ramalho (Senior Manager, Global Indicators Group, Development Economics). Overall guidance for the preparation of the report was provided by Shantayanan Devarajan (Senior Director, Development Economics and Acting Chief Economist of the World Bank Group).

The project was managed with the support of Adrian Gonzalez, Nan Jiang, Valentina Saltane and Hulya Ulku. Other team members included Nadine Abi Chakra, Ahmad Famm AlKhuzam, Jean Arlet, Lucia Arnal Rodriguez, Yuriy Valentinovich Avramov, Elodie Mathilde Raymonde Bataille, Erica Bosio, Liliya F Bulgakova, Édgar Chávez, Maria-Magdalena Chiquier, Cyriane Marie Coste, Najah Nina Dannaoui, Marie Lily Delion, Ina Dodica, Varun Eknath, Viktoriya Ereshchenko, Cecile Ferro, Dorina Peteva Georgieva, Pelayo Gonzalez-Escalada Mena, Fatima Al Zahra Abdulrahim Hewaidi, Maksym lavorskyi, Herve Kaddoura, Klaus Adolfo Koch-Saldarriaga, Khrystyna L. Kushnir, Olga Kuzmina, Iryna Lagodna, Nicole Anouk Leger, Joseph Antoine Lemoine, Tiziana Londero, Silvia Carolina Lopez Rocha, Raman Maroz, Tamar Matiashvili, Nikiforos Meletiadis, Margherita Mellone, Nuno Filipe Mendes Dos Santos, Frederic Meunier, Joanna Nasr, Marie-Jeanne

Ndiaye, Albert Nogues i Comas, Nadia Novik, Enrique Orellana Tamez, Rabah Ounissi, Esperanza Pastor Nuñez De Castro, Madwa-Nika Phanord-Cadet, Marion Pinto, Oleksandra Popova, Maria Antonia Quesada Gámez, Parvina Rakhimova, Andrea Nathalie Reyes Benjumea, Julie Anne Ryan, Jayashree Srinivasan, Mihaela Stangu, Erick Tjong, Judit Trasancos Rodriguez, Farrukh Umarov, Yulia Borisovna Valerio, Maria Adelaida Vélez Posada, Rongpeng (Tiffany) Yang, Marilyne Florence Mafoboue Youbi, Inés Zabalbeitia Múgica, Yasmin Zand and Mugiao (Chloe) Zhang. Vadim Abanin, Abigail Adu-Daako, Bassey Bassey Akpan, Alec Michael Albright, Hisham Mohammed J Alhawal, Meer Ako Ali, Ogma Dessirama Bale, Millan Redwan Bederu, Kimberly Krystal Blake, Irina Bondarenko, Damien Matthias Valentin Boucher, Santi Calvo Cano, Haoua Cisse Coulibaly, Dominique Fritz Deshommes, Minori Ito, Eva Solange Labbe, Eric Matthew Larger, Xueyang Li, Songezo Mabece, Vlagyiszlav Makszimov, Angela Marotti de Sciarra, Carolina Nugnes, Adjoua Marie-Pascale Nzi, Alexia Pimbli, Frida Irina Stukanow Dominguez, Bertrand Olivier Teirlinck, Sofia Terragni, Carol Marina Tojeiro, Anthony Paul Winszman, Cai Xu, Deepika Omprakash Yadav and Li Yuan assisted in the months before publication.

The online service of the *Doing Business* database is managed by Rajesh

Ammassamveettil, Varun Doiphode, Ana Cristina Santos Felix, Fengsheng Huang, Arun Chakravarthi Nageswaran, Smita Ramchandra Patil, Kamalesh Sengaonkar, Shrikant Bhaskar Shinde and Vinod Thottikkatu. The *Doing Business 2019* outreach strategy is managed by Indira Chand, with support from World Bank Group communications colleagues at headquarters and around the world.

The team is grateful for the valuable comments provided by colleagues, both within and outside the World Bank Group, and for the guidance provided by World Bank Group Executive Directors. The team would especially like to acknowledge the comments and guidance of Miah Rahmat Ali, Jean Francois Arvis, Shihab Ansari Azhar, Karim Ouled Belayachi, Maurizio Bussolo, Fernando Dancausa, Laura Sagnori Diniz, Simeon Djankov, Makhtar Diop, David Evans, Kenechukwu Maria Ezemenari, Jorge Familiar Calderon, Enrique Fanta Ivanovic, Ana Margarida Fernandes, Manuela V. Ferro, Melissa Fossberg, William John Gain, Caren Grown, Iva I. Hamel, Lucia C. Hanmer, Georgia Harley, Caroline

Heider, Zahid Hussain, Yoichiro Ishihara, Gerard Kambou, Jennifer L. Keller, Claire A. Kfouri, Aphichoke Kotikula, Charles Kunaka, Andres Federico Martinez, Catherine Kadennyeka Masinde, Hideki Matsunaga, Saiyed Shabih Ali Mohib, Mahmoud Mohieldin, Peter J. Mousley, Tatiana Nenova, Akihiko Nishio, Antonio Nucifora, Tigran Parvanyan, William Welsh Paterson, Gael J. R. F. Raballand, Seila Redzepi, Federica Saliola, Hartwig Schafer, Sylvia Solf, Amy L. Stilwell, Andrew H.W. Stone, David M. Theis, Hans Timmer, Julien Vilguin, Alessio Zanelli, Christina Katharina Wiederer and Albert G. Zeufack.

The paying taxes project was conducted in collaboration with PwC, led by Stef van Weeghel.

Bronwen Brown edited the manuscript. Corporate Visions, Inc. designed the report and the graphs.

Doing Business would not be possible without the expertise and generous input of a network of more than 13,800 local partners, including legal experts, business consultants, accountants, freight forwarders, government officials and other professionals routinely administering or advising on the relevant legal and regulatory requirements in the 190 economies covered. Contact details for local partners are available on the *Doing Business* website at http://www.doingbusiness.org.

The names of the local partners wishing to be acknowledged individually are listed below. The global and regional contributors listed are firms that have completed multiple questionnaires in their various offices around the world. **GLOBAL CONTRIBUTORS**

ADVOCATES FOR INTERNATIONAL DEVELOPMENT BAKER MCKENZIE BDO DELOITTE DENTONS DI A PIPER EVERSHEDS SUTHERLAND FΥ GRANT THORNTON GRATA INTERNATIONAL IUS LABORIS—ALLIANCE OF LABOR, EMPLOYMENT, BENEFITS AND PENSIONS LAW FIRMS IOHN W FEOOKS & CO KPMG LEX MUNDI, ASSOCIATION OF INDEPENDENT LAW FIRMS PWC REED SMITH LLP RUSSELL BEDFORD INTERNATIONAL SHEARMAN & STERLING LLP TALAL ABU-GHAZALEH LEGAL (TAG-LEGAL) WHITE & CASE LLP

REGIONAL CONTRIBUTORS

A P MOLLER-MAERSK GROUP AL TAMIMI & COMPANY ARIAS LAW ASHURST LLP ASSOCIATION OF CONSUMER CREDIT INFORMATION SUPPLIERS (ACCIS) BOGA & ASSOCIATES CENTIL LAW DFDL FERRERE ABOGADOS GARCÍA & BODÁN GARRIGUES GIDE LOYRETTE NOUEL MAYER BROWN MIRANDA & ASSOCIADOS NORTON ROSE SCHOENHERR SORAINEN TRANSUNION INTERNATIONAL

ALBANIA

WOLF THEISS Iris Ago GENERAL DIRECTORATE OF TAXATION

Artur Asllani TONUCCI & PARTNERS

Artan Babaramo GENERAL DIRECTORATE OF TAXATION

Ledia Beçi

Renis Bega *HOXHA, MEMI & HOXHA* Boiken Bendo

BENDO LAW, ADVOCATES & LEGAL CONSULTANTS

Armando Bode BOGA & ASSOCIATES

Genc Boga BOGA & ASSOCIATES

Artan Bozo BOZO & ASSOCIATES LAW FIRM

Njazuela Braholli GJIKA & ASSOCIATES

Megi Caushi AVANNTIVE CONSULTING SH.P.K.

Eriona Dobrovoda AECO CONSULTING

Eniana Dupi AECO CONSULTING

Besnik Duraj DRAKOPOULOS LAW FIRM

Ana Dylgjeri BANK OF ALBANIA

Sokol Elmazaj BOGA & ASSOCIATES

Pranvera Fagu (Behushi) ALBANIAN NATIONAL BUSINESS CENTER Dorina Fezollari AVANNTIVE CONSULTING SH.P.K.

Lisjana Fusha ALB BB AUDITING LTD.

Lorena Gega PRICEWATERHOUSECOOPERS AUDIT SH.P.K.

Enida Gerxholli REGISTRY OF SECURITY PLEDGES

Gjergji Gjika GJIKA & ASSOCIATES

Aurela Gjokutaj AL-TAX CENTER

Eduart Gjokutaj AL-TAX CENTER

Valbona Gjonçari BOGA & ASSOCIATES

Klaid Goga DIAMANT LOGISTICS

Shirli Gorenca

KALO & ASSOCIATES Elvis Gosnishti

ALB BB AUDITING LTD.

Mateo Gosnishti ALB BB AUDITING LTD.

Esa Hala

ABKONS

Ergys Hasani GJIKA & ASSOCIATES

Florian Hasko TASHKO PUSTINA—ATTORNEYS

Eris Hoxha ABKONS

Shpati Hoxha HOXHA, MEMI & HOXHA

Elira Hroni KALO & ASSOCIATES

Belinda Ikonomi Evis Jani

GJIKA & ASSOCIATES Brunilda Jegeni REGISTRY OF SECURITY

REGISTRY OF SECURIT PLEDGES

llir Johollari HOXHA, MEMI & HOXHA Bledar Kabashi

MINISTRY OF JUSTICE

Oltion Kaçani GJIKA & ASSOCIATES Miranda Kapllani

BENIMPEX & CO. Aldi Kareco

BOGA & ASSOCIATES Olta Kaziaj

AVANNTIVE CONSULTING SH.P.K.

Qirjako Kocollari DHL

Ilda Koja GENERAL DIRECTORATE OF TAXATION

Flamur Kuçi *ADVICE* Renata Leka

BOGA & ASSOCIATES

^{1. &}quot;PwC" refers to the network of member firms of PricewaterhouseCoopers International Limited (PwCIL), or, as the context requires, individual member firms of the PwC network. Each member firm is a separate legal entity and does not act as agent of PwCIL or any other member firm. PwCIL does not provide any services to clients. PwCIL is not responsible or liable for the acts or omissions of any of its member firms nor can it control the exercise of their professional judgment or bind them in any way. No member firm is responsible or liable for the acts or omissions of any other member firm nor can it control the exercise of another member firm's professional judgment or bind another member firm or PwCIL in any way.

António Manuel da Silva

E ÁGLIAS (IRSEA)

Arcelio Matias

Rui Mayer

CFA

CFΔ

Rute Martins Santos

INSTITUTO REGULADOR DOS

SERVICOS DE ELECTRICIDADE

ARCÉLIO INÁCIO DE ALMEIDA MATIAS—ARDJA-

CUATRÉCASAS, GONÇALVES

BANCO NACIONAL DE ANGOLA

ADCA ADVOGADOS ANGOLA

ENERGY AND WATER MINISTRY

ESCRITÓRIO DE ADVOGADOS

Laurinda Prazeres Cardoso

INSTITUTO REGULADOR DOS

SERVIÇOS DE ELECTRICIDADE

Cláudia Santos Malaquias

MIRANDA & ASSOCIADOS

ANGOLA-ADVOGADOS

Dinamukueno Lukie Sérgio

OLICARGO ANGOLA SA

Beatriz Calcida Soares

Daniela Tavares Nunes

ANGOLA—ADVOGADOS

ABREU ADVOGADOS

PEREIRA, RL (PORTUGAL)

Catarina Neto Fernandes

Vanessa Mendes

Marcos Neto

Janota Nzogi

Júlio Pascoal

Alexandre Pegado

Joaquim Piedade

André Miguel Pitéu

LEAD ADVOGADOS

E ÁGUAS (IRSEA)

Antonio Sanchez

Sandra Saraiva

Bruno Serejo

ASSISTANCE

Tatiana Serrão

FBL ADVOGADOS

Gervásio Simão

GEPLI ANGOLA

Catumbela

Elsa Tchicanha

GABINETE LEGAL

Cristina Teixeira

PWC ANGOLA

Kiluange Tiny

Ricardo Veloso

RICARDO VELOSO &

AVM ADVOGADOS

ANTIGUA & BARBUDA

INTELLECTUAL PROPERTY &

COMMERCE OFFICE (ABIPCO)

INLAND REVENUE DEPARTMENT

ADVOGADOS ASSOCIADOS

António Vicente Marques

ANTIGUA AND BARBUDA

CFA

GABINETE LEGAL

ELA-EXPERT LEGAL

RANSITEX ANGOLA

UNICARGAS

José Quarta

ENDE-FP

ALEXANDRE PEGADO-

ENDE-EP

PRESTAÇÃO DE SERVIÇOS

E CONSULTORIA, LDA

Sara Leka BOGA & ASSOCIATES

Gilda Lika BENDO LAW, ADVOCATES & LEGAL CONSULTANTS

Petraq Lika OSHEE (OPERATORI I SHPERNDARJES SE ENERGJISE ELEKTRIKE)

Arbër Lloshi OPTIMA LEGAL AND FINANCIAL

Tetis Lubonja MINISTRY OF JUSTICE

Marlind Maksuti PRICEWATERHOUSECOOPERS AUDIT SH.P.K.

Andi Memi HOXHA, MEMI & HOXHA

Romeo Merruko KALO & ASSOCIATES

Aigest Milo KALO & ASSOCIATES

Orgita Milo BOGA & ASSOCIATES Krista Moco

ABKONS

Eno Muja BOGA & ASSOCIATES

Ina Mullaj *ABKONS*

Kristo Myridinas PRICEWATERHOUSECOOPERS AUDIT SH.P.K.

Trojan Pavllovski BOGA & ASSOCIATES

Loreta Peci PRICEWATERHOUSECOOPERS AUDIT SH.P.K.

Romina Pere ALB BB AUDITING LTD.

Krisela Qirushi GJIKA & ASSOCIATES

Alban Shanaj TASHKO PUSTINA—ATTORNEYS

Ardjana Shehi AA+ PARTNERS LEGAL & CONSULTING

Elda Shuraja

Jonida Skendaj BOGA & ASSOCIATES

Ketrin Topçiu BOZO & ASSOCIATES LAW FIRM

Rudina Toto CO-PLAN

Alketa Uruçi BOGA & ASSOCIATES

Irv Vaso KALO & ASSOCIATES

Gerhard Velaj BOGA & ASSOCIATES Migena Vrioni

GENER2 Flavia Xhafo KALO & ASSOCIATES

Donald Xhelili FIRST COURT OF TIRANA

Enida Zeneli BOZO & ASSOCIATES LAW FIRM

ALGERIA

Mohamed Nadir Aissani PWC ALGERIA

Samit Ait-Amar CABINET AIT-AMAR Salima Aloui LAW FIRM GOUSSANEM

& ALOUI Arab Aoudj

CABINET D'AUDIT ET DE CONTRÔLE DES COMPTES

Djelloul Aouidette UNION NATIONALE DES TRANSITAIRES ET COMMISSIONNAIRES ALGÉRIENS (UNTCA)

Mohamed Atbi ETUDE NOTARIALE MOHAMED ATBI

Djamila Azzouz CABINET D'AUDIT AZZOUZ---CORRESPONDENT OF RUSSELL BEDFORD INTERNATIONAL Salim Azzouz CABINET D'AUDIT AZZOUZ---CORRESPONDENT OF RUSSELL

BEDFORD INTERNATIONAL Smail Bazizi COMMISSION DE REGULATION

DE L'ELECTRICITE ET DU GAZ Yannil Belbachir FARES GROUP LAW FIRM

Hind Belhachmi

LPA-CGR AVOCATS Hassan Djamel Belloula CABINET BELLOULA

Tayeb Belloula CABINET BELLOULA Abdelghani Benaired

CABINET DU MAÎTRE ABDELGHANI BENAIRED Abdelouahab Benali

TRANSIT MOUHOUB KAMAL Anis Benissad

LANOUAR PARTNERS Aniss Benmeradi CABINET MEGUELLATI

Hind Benmiloud

BENMILOUD AVOCATS Meriem Benmouloud AGENCE NATIONALE DU CADASTRE

Djamila Berkane MINISTRY OF JUSTICE

Rachid Berredane CHAMBRE NATIONALE DES NOTAIRES

Abdelhakim Bettache L'ASSEMBLÉE POPULAIRE COMMUNALE D'ALGER CENTRE Adnage Bouchaib

BOUCHAIB LAW FIRM

Murb Boudali *MINISTÈRE DE L'ÉNERGIE* Hamid Boughenou

BECOME SCP Rachida Boughenou

BECOME SCP Nourdine Bouhatmi MAERSK LOGISTICS

Djoulene Boukedroune THOMPSON & KNIGHT LLP Abderrahmane Bourkaib FID ACCOUNTING SARL Youcef Bouzouad DIRECTION GÉNÉRALE DES DOUANES

Merouane Chabane SOCIÉTÉ DE DISTRIBUTION DE L'ELECTRICITÉ ET DU GAZ D'ALGER (SDA)

Mohand Larbi Ikram Chikhi MLI CHIKHI

Djamel Chorfi

Abdallah Deramchi CABINET D'AUDIT AZZOUZ— CORRESPONDENT OF RUSSELL BEDFORD INTERNATIONAL

Mohamed Riad Deramchi CABINET D'AUDIT AZZOUZ— CORRESPONDENT OF RUSSELL BEDFORD INTERNATIONAL

Said Dib BANQUE D'ALGÉRIE

Ahmed Djouadi LAW FIRM HADJ-HAMOU & DJOUADI—ASSOCIATE OFFICE OF DENTONS Hamil Faidi

STUDIO A

Aouam Fatiha

Omar Fouchane SARL GLOBTAINER LOGISTIQUE ALGERIE

Julien Gontier GIDE LOYRETTE NOUEL, MEMBER OF LEX MUNDI

Mohamed Lahbib Goubi

Khaled Goussanem LAW FIRM GOUSSANEM & ALOUI

Mohamed El-Amine Haddad CABINET DE MAÎTRE AMINE HADDAD

Tidjani Hassan Haddam

Samir Hamouda CABINET D'AVOCATS SAMIR HAMOUDA

Mustapha Hamza HAMZA LAW OFFICE

Issaad M. Hand MINISTÈRE DES FINANCES—DIRECTION GÉNÉRALE DES IMPÔTS

Halim Karabadji SOCIÉTÉ DE DISTRIBUTION DE L'ELECTRICITÉ ET DU GAZ D'ALGER (SDA)

Moussaoui Karim CAISSE NATIONALE DE SÉCURITÉ SOCIALE DES NON SALARIÉS

RE Yamina Kebir LAW OFFICE OF YAMINA KEBIR

Abdelmalek Kherbachene LANOUAR PARTNERS

Samy Laghouati GIDE LOYRETTE NOUEL, MEMBER OF LEX MUNDI

Mohamed Seghir Lakhdari LAKHDARI CABINET D'AVOCATS

Mouenis Lakhdari LAKHDARI CABINET D'AVOCATS

Mohamed Lanouar LANOUAR PARTNERS

Harous Madjid PWC ALGERIA Sandra Mechta CENTRE NATIONAL DU REGISTRE DU COMMERCE

Sofiane Meguellati CABINET MEGUELLATI

Tahar Melakhessou *NOTAIRE MELAKHESSOU* Ayoub Melizi

AMA

Aliane Meziane CABINET SELLOU—CHERNIKH—ALIANE

Mouraia M'hamed MINISTÈRE DE L'ÉNERGIE

Mohamed Mokrane MINISTÈRE DES FINANCES— DIRECTION GÉNÉRALE DU DOMAINE NATIONAI

Hassane Nait Ibrahim SARL GLOBTAINER LOGISTIQUE ALGERIE

Hamid Ould Hocine

Wissam Ramdani FARES GROUP LAW FIRM

Malika Redouani PWC ALGERIA

Rabhi Saddek ACCOUNTANT

Lazhar Sahbani PWC ALGERIA

Abbas Turqui

Nourredine Yahi

CABINET YAHI

Hassan Yassine

ANGOLA

TRANSMIX

Luís Andrade

PWC ANGOLA

PWC PORTUGAI

EDIFER ANGOLA

PWC PORTUGAL

PWC PORTLIGAL

Alwin Leon Das

AVM ADVOGADOS

AFRS PARTNERS

Yuri Ganga

CFA

Alexandre Fernandes

Luís Fraústo Varona

ABREU ADVOGADOS

Rita Lufinha Borges

Alberto Galhardo Simões

MIRANDA & ASSOCIADOS

MIRANDA & ASSOCIADOS

Patricia Dias

Inês Barbosa Cunha

Guilherme Carreira

Luis Filipe Carvalho

ADCA AW FIRM MEMBER

Jaime Carvalho Esteves

FAMS TRANSITÁRIOS I DA

OF DLA PIPER AFRICA GROUP

AVOCAT

Madiha Silini LPA-CGR AVOCATS

Sarah Soubrah-Chouiter THOMPSON & KNIGHT LLP

THOMPSON & KNIGHT LLP

Jeanine Batalha Ferreira

MINISTRY OF LABOR

Vernon Bird SURVEY AND MAPPING DIVISION

Raju Boddu ANTIGUA & BARBUDA CUSTOMS & EXCISE DIVISION

Neil Coates GRANT THORNTON

Nkosi Cochrane DEVELOPMENT CONTROL AUTHORITY

Brian D'Ornellas OBM INTERNATIONAL, ANTIGUA LTD.

John Fuller JOHN E. FULLER & CO.

E. Ann Henry HENRY & BURNETTE

Craig Jacas STAPLETON CHAMBERS

Wendy Jackson MEDICAL BENFITS SCHEME

Colin John Jenkins CJC + ASSOCIATES INC.

Hugh C. Marshall MARSHALL & CO.

David Matthias ANTIGUA BARBUDA SOCIAL SECURITY BOARD

Jason Peters ANTIGUA PUBLIC UTILITIES AUTHORITY (APUA)

Septimus A. Rhudd RHUDD & ASSOCIATES

Stacy A. Richards-Roach *RICHARDS & CO.*

Sharon Simmons

Owren Smith DEVELOPMENT CONTROL AUTHORITY

Frederick Southwell DEVELOPMENT CONTROL AUTHORITY

ARGENTINA

Lucas Abal RIVERA & ASOCIADOS

Ignacio Acedo GONZALEZ & FERRARO MILA

Dolores Acosta MITRANI CABALLERO & RUIZ MORENO

Osvaldo Alonso GOBIERNO DE LA CIUDAD DE BUENOS AIRES

Tomás M. Araya M. & M. BOMCHIL

Nicolás Arida RATTAGAN, MACCHIAVELLO AROCENA & PEÑA ROBIROSA ABOGADOS

Natalia Artmann ALFARO ABOGADOS

Ariadna Artopoulos M. & M. BOMCHIL

María Fernanda Arturi CENTRAL BANK OF ARGENTINA

Alejo Baca Castex G. BREUER

Ricardo Balestra M. & M. BOMCHIL

Gonzalo Carlos Ballester J.P. O'FARRELL ABOGADOS Néstor J. Belgrano *M. & M. BOMCHIL* Martin Boldes

SECRETARÍA GENERAL DEL GOBIERNO DE LA CIUDAD DE BUENOS AIRES

Pilar Etcheverry Boneo MARVAL, O'FARRELL & MAIRAL, MEMBER

OF LEX MUNDI Ignacio Fernández Borzese LUNA REQUENA & FERNÁNDEZ

BORZESE TAX LAW FIRM Laura Huertas Buraglia MITRANI CABALLERO & RUIZ MORENO

Damián Burgio SALAVERRI | BURGIO | WETZLER MALBRÁN

Fabiola Busto Blanco GONZALEZ & FERRARO MILA Adriana Paola Caballero

WIENER SOTO CAPARRÓS Delfina Calabro

ESTUDIO BECCAR VARELA Javier Canosa

CANOSA ABOGADOS Federico Carenzo

LEONHARDT & DIETL Gabriela Carissimo

ALFARO ABOGADOS Mariano E. Carricart

BADENI, CANTILO, LAPLACETTE & CARRICART Gustavo Casir

GONZALEZ & FERRARO MILA Luciano Cativa

LUNA REQUENA & FERNÁNDEZ BORZESE TAX LAW FIRM Hector Osvaldo Chomer

JUZGADO DE PRIMERA INSTANCIA EN LO COMERCIAL Agustín Comastri

G. BREUER

Agueda Crespo UNION INTERNACIONAL DEL NOTARIADO

Roberto H. Crouzel ESTUDIO BECCAR VARELA Gabriel de Albadaleio

ECOVIS ARGENTINA RAMOGNINO, DE ALBALADEJO & ASOCIADOS SC

Oscar Alberto del Río CENTRAL BANK OF ARGENTINA Noelia Aldana Di Stéfano

Noelia Aldana Di Stefano J.P. O'FARRELL ABOGADOS

Dana Eizner SEVERGNINI, ROBIOLA, GRINBERG & TOMBEUR

Pablo Ferraro Mila GONZALEZ & FERRARO MILA

Diego M. Fissore G. BREUER María Victoria Funes

M. & M. BOMCHIL Eduardo Galleazzi

ARCHITECT

Martín Gastaldi ESTUDIO BECCAR VARELA Javier M. Gattó Bicain CANDIOTI GATTO BICAIN & OCANTOS

Giselle Rita Geuna ALFARO ABOGADOS Juan José Glusman PWC ARGENTINA

Gonzalo María Gros J.P. O'FARRELL ABOGADOS

Eduardo Guglielmini MINISTRY OF ENERGY AND MINING

Sandra S. Guillan Federico Guillermo Absi

G. BREUER Maria del Pilar Gutierrez LEONHARDT, DIETL, GRAF & VON DER FECHT

Paula Hertel DIRECCIÓN GENERAL DE REGISTRO DE OBRAS Y CATASTRO (CITY OF BUENOS AIRES)

Gabriela Hidalgo

Fabián Hilal CASELLA & HILAL ABOGADOS

Daniel Intile RUSSELL BEDFORD ARGENTINA—MEMBER OF RUSSELL BEDFORD INTERNATIONAL

Edgardo Isola M. & M. BOMCHIL

Nicolás Jaca Otaño RATTAGAN, MACCHIAVELLO AROCENA & PEÑA ROBIROSA ABOGADOS

Luciano José Nístico J.P. O'FARRELL ABOGADOS

Andrea Junquera CANDIOTI GATTO BICAIN & OCANTOS

Federico Leonhardt LEONHARDT, DIETL, GRAF & VON DER FECHT

Eduardo Lerner ENTE NACIONAL REGULADOR DE LA ELECTRICIDAD (ENRE)

Pilar Lodewyckx Hardy ESTUDIO BECCAR VARELA

Marcelo López INSPECCIÓN GENERAL DE JUSTICIA

Veronica Lopreite AGENCIA GUBERNAMENTAL DE CONTROL

Juan Manuel Magadan *PWC ARGENTINA* Maria Jimena Martinez Costa

MITRANI CABALLERO & RUIZ MORENO

Julián Melis CANDIOTI GATTO BICAIN & OCANTOS

Julián Michel RATTAGAN, MACCHIAVELLO AROCENA & PEÑA ROBIROSA ABOGADOS

María Fernanda Mierez

Diego Minerva MITRANI CABALLERO & RUIZ MORENO

Walter Minetti DAMCO

Jorge Miranda CLIPPERS SA

Pedro Nicholson ESTUDIO BECCAR VARELA Alfredo Miguel O'Farrell MARVAL, O'FARRELL & MAIRAL, MEMBER OF LEX MUNDI Maria Shakespear

ALFARO ABOGADOS

Pablo Staszewski

Ricardo Tavieres

PWC ARGENTINA

María Paula Terrel

Adolfo Tombolini

RUSSELL BEDFORD

INTERNATIONAL

Valentina Toquier

M. & M. BOMCHIL

María Paola Trigiani

ALFARO ABOGÃDOS

M. & M. BOMCHIL

Emilio Beccar Varela

Abraham Viera

PLANOSNET.COM

ESTUDIO BECCAR VARELA

CONSULTORIA MUNICIPAL

Germán Wetzler Malbrán

SALAVERRI | BURGIO |

WETZLER MALBRÁN

Roberto Wiman

ARMENIA

OF ARMENIA

GREEN INGENIERÍA

Joaquín Emilio Zappa

FLECTRIC NETWORKS

Mher Aghabekvan

Sergey Aghinyan

PWC KAZAKHSTAN

Anait Akhumyan MINISTRY OF URBAN

Mike Ahern

DEVELOPMENT

SATI FREIGHT

LEGELATA

Havk Asatrvan

Sedrak Asatryan

Alen Assaturian

URBAN UNIT LLC

Ella Atovan

PWC ARMENIA

David Babayan

Karapet Badalyan

Hrachia Berberyan

AGRARIAN FARMER'S

ASSOCIATION OF ARMENIA

ALL T CONSULTING CJSC

Anushik Baghdasaryan

AVENUE CONSULTING GROUP

LEGAL WAVE LAW OFFICE LTD.

HORIZON 95

Artur Balvan

Makar Arakelvan

FORWARDING CJSC

Amalia Artemyan

Zaruhi Arzuamnyan

YFREVAN MUNICIPALITY

CONCERN-DIALOG LAW FIRM

PARADIGMA ARMENIA CJSC

MINISTRY OF ECONOMY

YEREVAN MUNICIPALITY

J.P. O'FARRELL ABOGADOS

María Victoria Tuculet

ARGENTINA-MEMBER

OF RUSSELL BEDFORD

Federico Sosa

ESTUDIO BECCAR VARELA

ESTUDIO BECCAR VARELA

Maria Florencia Sota Vazquez

STASZEWSKI & ASSOCIATES

Gabriela E. Orsini SENTIDO COMÚN

Laura Piedrahita Abella RIVERA & ASOCIADOS

Alejandro Poletto ESTUDIO BECCAR VARELA

Enrique Pugliano ORGANIZACIÓN VERAZ SA COMERCIAL DE MANDATOS E INFORMES IN AFFILIATION WITH EQUIFAX INC.

María Clara Pujol WIENER SOTO CAPARRÓS

Julio R. Martinez MITRANI CABALLERO & RUIZ MORENO

Rafael Ramognino ECOVIS ARGENTINA RAMOGNINO, DE ALBALADEJO

& ASOCIADOS SC Natalia Rauchberger MITRANI CABALLERO

& RUIZ MORENO

Julio Cesar Rivera

Matías Rivera

RIVERA & ASOCIADOS

SALAVERRI | BURGIO |

WIENER SOTO CAPARRÓS

Julián Andrés Rodríguez

J.P. O'FARRELL ABOGADOS

Teodoro Rodríguez Cáceres

WETZLER MALBRÁN

Gustavo Robino

Sebastián Rodrigo

Ignacio Rodriguez

PWC ARGENTINA

Juan Ignacio Ruiz

Diego Salaverri

ALFARO ABOGADOS

SALAVERRI | BURGIO |

WFTZI FR MAI BRÁN

Luz María Salomón

de Arzuaga DE DIOS & GOYENA

Gonzalo J. Sanchez

Pablo F. Sanchez Costa MARVAL, O'FARRELL

Ignacio Sanchez Vaqueiro

LEONHARDT, DIETL, GRAF

PAJARITO TRADING SRL

LEONHARDT, DIETL, GRAF

ESTUDIO BECCAR VARELA

GONZALEZ & FERRARO MILA

& MAIRAL, MEMBER

OF LEX MUNDI

Ramiro Santurio

& VON DER FECHT

Patricia Sassaroli

Enrique Schinelli

& VON DER FECHT

Carolina Serra

J.P. O'FARRELL ABOGADOS

ABOGADOS CONSULTORES

SANCHEZ, LUPI & ASOCIADOS

Juan Martin Salvadores

G BRELIER

ALFARO ABOGADOS

Federico José Reibestein REIBESTEIN & ASOCIADOS

Juan Manuel Reyes Santa Cruz PLANOSNET.COM CONSULTORIA MUNICIPAL Artur Buduryan *LEGELATA*

Aharon Chilingaryan PARADIGMA ARMENIA CJSC

Arsen Chitchyan THE COLLEGIUM OF BUSINESS-MANAGERS' BANKRUPTCY—SRO

Tatevik Danielyan ARLEX INTERNATIONAL CJSC

Azat Dunamalyan ARSHINBANK CJSC

Aikanush Edigaryan TRANS-ALLIANCE

Gagik Galstyan HORIZON 95

Shoghik Gharibyan *KPMG*

Arsen Ghazaryan UNION OF MANUFACTURERS AND BUSINESSMEN (EMPLOYERS) OF ARMENIA

Hasmik Ghukasyan

Gayane Grigoryan GRANT THORNTON LLP

Mihran Grigoryan AVENUE CONSULTING GROUP

Narek Grigoryan THE STATE COMMITTEE OF REAL PROPERTY CADASTRE OF THE GOVERNMENT OF THE REPUBLIC OF ARMENIA

Tigran Grigoryan AVENUE CONSULTING GROUP

Tigran K. Grigoryan ASSEMBLING AND ARRANGING ENTERPRISE OF ELECTROTECHNICAL EQUIPMENT ELECTROSEVKAMONTAG

Alla Hakhnazaryan LEGELATA

Gevorg Hakobyan ELAWPHANT LAW FIRM

Edgar Hambaryan *KPMG*

Hasmik Harutyunyan PWC ARMENIA

Artak Hovakimyan BIG ENERGO LLC

Arthur Hovhannisyan MINISTRY OF JUSTICE

Vahan Hovsepyan

Andranik Kasaryan YEREVAN MUNICIPALITY

Georgi Khachatryan AVENUE CONSULTING GROUP

Rafik Khachatryan *KPMG*

Sargis Manukyan YEREVAN MUNICIPALITY

Gor Margaryan LEGELATA

Nshan Martirosyan MINISTRY OF URBAN DEVELOPMENT

Lilit Matevosyan PWC ARMENIA

Nshan Matevosyan ARLEX INTERNATIONAL CJSC

Eduard Mesropyan JINJ ENGINEERING AND CONSULTING Hovhannes Mesropyan JINJ ENGINEERING AND CONSULTING

Eleonora Mkrtchyan CENTRAL BANK OF ARMENIA

Lilit Movsisyan STATE REVENUE COMMITTEE OF THE GOVERNMENT OF

THE REPUBLIC OF ARMENIA Rajiv Nagri GLOBALINK LOGISTICS GROUP

Narine Nersisyan

PWC ARMENIA Aram Orbelyan

CONCERN-DIALOG LAW FIRM

Naira Petrosyan PARADIGMA ARMENIA CJSC Sarhat Petrosyan

URBANLAB YEREVAN Suren Petrosyan

SP CONSULTING LLC

Hayk Pogosyan ARSARQTEX LLC

Nare Sahakyan ARSHINBANK CJSC

Thomas Samuelian ARLEX INTERNATIONAL CJSC

Gor Shahbazyan PWC ARMENIA

Maria Stepanyan PROFTAX

Aleksey Sukoyan COURT OF FIRST INSTANCE

Hakob Tadevosyan GRANT THORNTON LLP

Arevik Tarzyan AVITA LLC

Armen Tumanyan INTELEC INTELLIGENT ELECTRICAL SOLUTIONS

Nerses Yeritsyan CENTRAL BANK OF ARMENIA

Hmayak Yezekyan GLOBAL LOGISTICS

Aram Zakaryan ACRA CREDIT BUREAU

AUSTRALIA

HILL SHIRE CITY COUNCIL TREASURY OF AUSTRALIA

Mariam Azzo CLAYTON UTZ, MEMBER OF LEX MUNDI

Michael Barnett

PWC AUSTRALIA Rosanna Bartlett ATTORNEY-GENERAL'S DEPARTMENT

Harold Bolitho KING & WOOD MALLESONS

Lynda Brumm *PWC AUSTRALIA*

Pete Calleja PWC AUSTRALIA

Andrea Castle WHITE & CASE AUSTRALIA Amanda Coneyworth

Ferrier Hodgson MH SDN BHD

Mark Dalby OFFICE OF STATE REVENUE, NSW TREASURY

Kristy Dixon MARQUE LAWYERS Philip Harvey KING & WOOD MALLESONS Morgan Kelly

hyan FERRIER HODGSON OF ARMENIA MH SDN BHD

Nathanael Kitingan MACPHERSON + KELLEY LAWYERS

Felicia Lal MARQUE LAWYERS

Angus Luffman EQUIFAX

John Martin THOMSON GEER

Mitchell Mathas

MATHASLAW

Barnaby Matthews WHITE & CASE AUSTRALIA

Nicholas Mavrakis CLAYTON UTZ, MEMBER OF LEX MUNDI

Mark Maxwell FUSION INDUSTRIES PTY LTD.

Georgia McGrath MAROUE LAWYERS

Aaron McKenzie

MARQUE LAWYERS Gordon McNeil

AGRACOM PTY LIMITED Abdur Mohamed PWC AUSTRALIA

Edmond Park CLAYTON UTZ, MEMBER

OF LEX MUNDI Michael Piotrowicz ATTORNEY-GENERAL'S DEPARTMENT

Wesley Rogers

MARQUE LAWYERS Dean Schiller

FAYMAN INTERNATIONAL PTY. LTD. Ruwan Senanayake

Bob Sparshatt EOUIFAX

Damian Sturzaker MARQUE LAWYERS

Michael Sweeney LEE GREEN & CO.

Simon Truskett CLAYTON UTZ, MEMBER OF LEX MUNDI

Bruce Whittaker ASHURST LLP

Amanda Wu ASHURST LLP

AUSTRIA

MINISTRY FOR SCIENCE, RESEARCH AND ECONOMY ÖFFENTLICHER NOTAR MMAG. DR. ARNO WEIGAND

Thomas Bareder OESTERREICHISCHE NATIONAL BANK

Constantin Benes

Markus Bitterl GRAF & PITKOWITZ RECHTSANWÄLTE GMBH

Ludwig Bittner ÖSTERREICHISCHE NOTARIATSKAMMER Georg Brandstetter BRANDSTETTER, BAURECHT, PRITZ & PARTNER RECHTSANWÄLTE KG ACKNOWLEDGMENTS

Peter Madl SCHOENHERR

AUTHORITY

Johannes Mrazek

Nikolaus Neubauer

Christopher Peitsch

CHSH CERHA HEMPEI

SPIEGELEELD HLAWATI

Thomas Rosenthaler

Edwin Scharf

Georg Schima

MEMBER OF LEX MUNDI

SCWP SCHINDHELM AUSTRIA

SCWP SCHINDHELM AUSTRIA

KUNZ SCHIMA WALLENTIN

MEMBER OF IUS LABORIS

RECHTSANWÄLTE OG,

Stephan Schmalz

Daniel Schmidt

Ernst Schmidt

David Seid

ALPERN & PRINZ

Helmut Sprongl

Thomas Trettnak

AUTHORITY

GRAF & PITKOWITZ

RECHTSANWÄLTE GMBH

AUSTRIAN REGULATORY

CHSH CERHA HEMPEL

SPIEGELEELD HLAWATI

Birgit Vogt-Majarek

RECHTSANWÄLTE OG,

Gerhard Wagner

Lukas A. Weber

Stefan Weileder

GRAF & PITKOWITZ

ALISTRIAN CHAMBER

CENTER FOR ANALYSIS

OF ECONOMIC REFORMS

MINISTRY OF EMERGENCY SITUATIONS, STATE AGENCY

AND COMMUNICATION

FOR CONTROL OVER

Aygun Abbasova

Parviz Abdullayev

PWC AZERBAIJAN

Husnivve Abdullaveva

MINISTRY OF TAXES

Khosrov Agaev

Chingiz Agarzaev

PWC KAZAKHSTAN

AKKORD ASC

Mike Ahern

PARTNERS LTD.

MICHAEL WILSON &

CONSTRUCTION SAFETY

OF COMMERCE

A7FRBAIJAN

AZERSUN

MEMBER OF IUS LABORIS

KSV1870 INFORMATION GMBH

BRAUNEIS KLAUSER PRÄNDL

RECHTSANWÄLTE GMBH

RECHTSANWÄLTE GMBH

Elisabeth Zehetner-Piewald

MEMBER OF LEX MUNDI

KUNZ SCHIMA WALLENTIN

STARLINGER MAYER

BINDER GRÖSSWANG

RECHTSANWÄLTE GMBH

PWC AUSTRIA

AUSTRIAN REGULATORY

Gerhard Muggenhuber

BEV-FEDERAL OFFICE OF

METROLOGY & SURVEYING

221

Manfred Buric FEDERAL MINISTRY OF CONSTITUTIONAL AFFAIRS, REFORM, DEREGULATION AND JUSTICE

Sonja Bydlinski MINISTRY OF JUSTICE

Martin Ebner

SCHOENHERR

Martin Eckel

TAYLORWESSING

PRITZ & PARTNER

Julius Ernst

Tibor Fabian

BEV

RECHTSANWÄLTE KG

BINDER GRÖSSWANG

CHSH CERHA HEMPEL

SPIEGELFELD HLAWATI

MEMBER OF LEX MUNDI

RECHTSANWÄLTE GMBH

Julian Feichtinger

Leopold Ferch

Christina Frist

SCHOENHERR

Ferdinand Graf

Andreas Hable

GRAF & PITKOWITZ

RECHTSANWÄLTE GMBH

RECHTSANWÄLTE GMBH

RECHTSANWÄLTE GMBH

BINDER GRÖSSWANG

Sebastian Haensse

GRAF & PITKOWITZ

AUSTRIAN CHAMBER

Alexander Hofmann

MINISTRY OF FINANCE

RECHTSANWÄLTE GMBH

KAINDL DUERR SCHULLER-

PARTNER CIVIL LAW NOTARIES

BRAUNEIS KLAUSER PRÄNDL

RECHTSANWÄLTE GMBH

MINISTRY OF FINANCE

CHSH CERHA HEMPEL

SPIEGELFELD HLAWATI,

MEMBER OF LEX MUNDI

KOEHLER ANTENREITER &

Amith Gururaj Karanth

Armin Immervoll

Alexander Isola

Rudolf Kaindl

PPC INSULATORS

AUSTRIA GMBH

Margarete Kinz

Alexander Klauser

PWC AUSTRIA

Christian Köttl

Rudolf Krickl

PWC AUSTRIA

Michaela Krist

Georg Lenger

BREEZE PROJECT

AUSTRIA GMBH

GRAF & PITKOWITZ

Herbert Herzig

OF COMMERCE

LAWYER

GRAF & PITKOWITZ

RECHTSANWÄLTE GMBH

ENWC NATLACEN

WAI DERDOREE CANCOLA

Agnes Eigner BRANDSTETTER, BAURECHT,

RECHTSANWÄLTE GMBH

Ilham Ahmedov BAKU ADMINISTRATIVE-FCONOMICAL COURT NO 1

Zulfiya Akchurina GRATA INTERNATIONAL

Iftikhar Akhundov MINISTRY OF TAXES

Azer Alivev

Aykhan Asadov BM MORRISON PARTNERS LLC

Zhala Asgarli MGB LAW OFFICES

Ismail Askerov MGB LAW OFFICES

Jamal Baghirov BM MORRISON PARTNERS LLC

Natavan Baghirova BM MORRISON PARTNERS LLC

Farid Bakhshivev GRATA INTERNATIONAL

Emil Bashirov GRATA INTERNATIONAL

Khavvam Bavramov JUDICIAL SERVICES AND SMART INFRASTRUCTURE PROJECT, WB AND MOJ

Orkhan Beydiyev CASPIAN LEGAL CENTER

Eyyub Fataliyev PWC AZERBAIJAN

Tural Fevzullavev COLLATERAL REGISTRY

Pari Gasımli CASPIAN LEGAL CENTER

Arif Gulivev PWC AZERBAIJAN

Ramin Gurbanov BAKU CITY YASAMAL DISTRICT COURT

Fatima Gurbanova PWC AZERBAIJAN

Elchin Habibov AZERBAIJAN CREDIT BUREAU LLC

Arzu Hajiyeva FΥ

Kamala Hajiyeva FΥ

Seymur Hasanov FINANCIAL MARKETS SUPERVISORY AUTHORITY

Lala Hasanova MGB LAW OFFICES

Kamal Husevnli MGB LAW ÓFFICES

Elmar Husevnov BLUE WATER SHIPPING LTD.

Ruhiyya Isayeva DENTONS

Gadir Ismayilov AZERISHIO OJSC

Delara Israfilova BM MORRISON PARTNERS LLC

Zaki Jabiyev Aladdin A. Jafarov BAKU CITY YASAMAI DISTRICT COURT

Ummi Ialilova GRATA INTERNATIONAL

Anar Janmammadov MGB LAW OFFICES

Bahar Kavuzova PWC AZERBAIJAN Sabina Kerimova DENTONS Elshad Khanalibayli THE STATE COMMITTEE

ON PROPERTY ISSUES Elnur Mammadov

ON PROPERTY ISSUES

Elshad Mammadov THE STATE COMMITTEE

Sahib Mammadov CITIZENS' LABOUR RIGHTS PROTECTION LEAGUE

Zaur Mammadov FΥ

Ilgar Mehti

EKVITA Rauf Memmedov AZERBAIJAN CUSTOMS COMMITTEE

Telman Memmedov MINISTRY OF TAXES

Elkhan Mikayilov SECTOR OF ASSISTANT SERVICE OF THE PRESIDENT OF AZERBAIJAN REPUBLIC ON ECONOMIC REFORMS

Farhad Mirzavev BM MORRISON PARTNERS LLC

Ruslan Mirzayev ADREM ATTÓRNEYS

Zahir Mirzoev MID 17

> Avnur Musayeva EXPERT SM LTD.

Altav Mustafavev ALTAY MUSTAFAYEV LAW & TAX

Ikram Mutallimov BUSINESS SERVICE CENTRE

Farid Nabili CASPIAN LEGAL CENTER

Sabina Orujova DENTONS

Almaz Quliyeva MINISTRY OF TAXES

Mehri Rzayeva BM MORRISON PARTNERS LLC

Leyla Safarova BM MORRISON PARTNERS LLC

Mustafa Salamov BM MORRISON PARTNERS LLC Nazim Shukurov

AUDIT AZERBAIJAN Sona Taghiyeva

DENTONS

Anar A. Umudov ALIBI PROFESSIONAL LEGAL & CONSULTING SERVICES

Kamil Valiyev MGB LAW OFFICES

Ilkin Veliyev MINISTRY OF TAXES

Michael Wilson MICHAEL WILSON & PARTNERS LTD.

Sevil Yahyayeva EKVITA

Javid Yusifov CASPIAN LEGAL CENTER Ulvia Zeynalova-Bockin DENTONS

BAHAMAS, THE

BAHAMAS CUSTOMS RBC ROYAL BANK

Tara A. Archer-Glasgow HIGGS & JOHNSON Sonia Brown

GRAPHITE ENGINEERING LTD. Gregory Cleare

HOLOWESKO PARTNERS LTD. Kimberley Cleare

PWC BAHAMAS Myles Culmer

RÓO Kandice Davis UTILITIES REGULATION &

COMPETITION AUTHORITY Craig G. Delancy

MINISTRY OF WORKS & TRANSPORT

Amos J. Ferguson Jr. FERGUSON ASSOCIATES & PLANNERS

Michael Forsythe IMPORT EXPORT BROKERS LTD.

Wendy Forsythe IMPORT EXPORT BROKERS LTD. Vann P. Gaitor

HIGGS & JOHNSON

Darren Ginns SMG CONSTRUCTION

Craig Gomez

BAKER TILLY GOMEZ Audley Hanna Jr.

HIGGS & JOHNSON Whitney Heastie BAHAMAS POWER AND LIGHT

Evelyn Holowesko HOLOWESKO PYFROM FLETCHER

Christopher Jenkins LENNOX PATON

Juan Lopez KPMG

Edward J. Marshall II GRAHAM THOMPSON ATTORNEYS

Mike Maura APD LIMITED

Wayne R. Munroe MÚNROE & ASSOCIATES

Andrew G.S. O'Brien II GLINTON | SWEETING | O'BRIEN

Lindsy Pinder PINDER'S CUSTOMS **RROKERAGE**

Prince Rahming PWC BAHAMAS

Alvan Rolle ALVAN K. ROLLE & ASSOCIATES CO. LTD.

Rochelle Sealy PWC BAHAMAS

Merrit A. Storr PROVIDENCE LAW

Burlington Strachan

BAHAMAS POWER AND LIGHT Michele Thompson

FY Simon Townend KPMG

Dana C. Wells GRAHAM THOMPSON ATTORNEYS

BAHRAIN

Ahmed Abbas Abdulla HASSAN RADHI & ASSOCIATES Ahmed Abdulla MINISTRY OF WORKS, MUNICIPALITIES AND URBAN PLANNING

Ali Marhoon

MINISTRY OF INDUSTRY, COMMERCE AND TOURISM

& LEGAL CONSULTANTS

KANOO SHIPPING-YUSUF

HASSAN RADHI & ASSOCIATES

BIN AHMED KANOO WLL

Mohamed Qurban

Hassan Ali Radhi

SURVEY AND LAND

REGISTRATION BUREAU

MINISTRY OF WORKS,

MUNICIPALITIES AND

URBAN PLANNING

AGILITY LOGISTICS

Mohamed Toorani

SUPREME JUDICIAL COUNCIL

ASSOCIATION—CHITTAGONG

CHITTAGONG DEVELOPMENT

DHAKA ELECTRICITY SUPPLY

COMPANY LTD. (DESCO)

MINISTRY OF COMMERCE

Ahmed Nadim Abdullah

S.M. Abid Ur Rahman

PUBALI CONSTRUCTION

Munir Uddin Ahamed

Suprim Ahammed

Montakim Ahmed

VERTEX CHAMBERS

A.S. & ASSOCIATES

K.M. Tanjib-Ul Alam

Shajib Mahmood Alam

COUNSELS LAW PARTNERS

Mohamed Nasir Uddin

ACE ADVISORY

Al Mamun

Khan

Faria Ahmad

WAC LOGISTICS LIMITED

RAHMAN RAHMAN HUQ,

AKHTAR IMAM & ASSOCIATES

Junayed Ahmed Chowdhury

AIR SEA GLOBAL FREIGHT LTD.

TANJIB ALAM AND ASSOCIATES

Sayeed Abdullah Al Mamun

KPMG IN BANGLADESH

TANJIB ALAM AND ASSOCIATES

TANJIB ALAM AND ASSOCIATES

FM ASSOCIATES

Darras Abdullah

Akib Adnan

CO. LTD.

Baiju Thomas

DLA PIPER

Aseel Zimmo

BANGIADESH

FORWARDERS

FORWARDERS

AUTHORITY

DHAKA CUSTOMS

AGENTS ASSOCIATION

BANGI ADESH FREIGHT

BANGLADESH FREIGHT

ASSOCIATION—DHAKA

HAYA RASHED AL KHALIFA

Naii Sabt

Bidoor Saif

Manar Swar

Eman Omar ZU'BI & PARTNERS ATTORNEYS

Mahmood Al Asheeri THE BENEFIT COMPANY

Latifa Al Mutawa THE BENEFIT COMPANY MINISTRY OF WORKS.

MUNICIPALITIES AND

Waleed Al Sabbagh

BAHRAIN CUSTOMS

THE BENEFIT COMPANY

& LEGAL CONSULTANTS

Mohamed Al-Ahmadi

MINISTRY OF INDUSTRY,

MINISTRY OF INDUSTRY,

MINISTRY OF INDUSTRY,

COMMERCE AND TOURISM

COMMERCE AND TOURISM

COMMERCE AND TOURISM

HAYA RĂSHED AL KHALIFA

ZU'BI & PARTNERS ATTORNEYS

URBAN PLANNING

Salem Al Outi

Ali Al Sadeg

Noor Al Taraif

Ali Alalawi

Jameel Al-Alawi

Dana Alghareeb

Rehab Al-Hashimi

MINISTRY OF WORKS,

MUNICIPALITIES AND

URBAN PLANNING

Ramzan Alnoaimi

STUDIES INSTITUTE

Shehhaz Ameen

Laverne Bacaser

lenan Banahi

Pivush Bhandari

CONSULTANCY

Laith Damer

INTUIT MANAGEMENT

TALAL ABU-GHAZALEH

TALAL ABU-GHAZALEH

& LEGAL CONSULTANTS

MINISTRY OF WORKS,

MUNICIPALITIES AND

THE BENEFIT COMPANY

HASSAN RADHI & ASSOCIATES

MINISTRY OF INDUSTRY, COMMERCE AND TOURISM

ZU'BI & PARTNERS ATTORNEYS & LEGAL CONSULTANTS

URBAN PLANNING

Jawad HabibJawad

Omar Manassaki

ZU'BI & PARTNERS ATTORNEYS

LEGAL (TAG-LEGAL)

Avman El Ghonem

LEGAL (TAG-LEGAL)

Qays H. Zu'bi

Naima Hassar

Hessa Hussain

Noora Janahi

BDO

Ali Maki

DI A PIPER

AGILITY LOGISTICS

RAHRAIN ECONOMIC

DEVELOPMENT BOARD

Lulwa Alzain

Nada Azmi

FY

JUDICIAL AND LEGAL

Emran Ali LAND REGISTRATION DIRECTORATE, MINISTRY OF LAW, JUSTICE & PARLIAMENTARY AFFAIRS

Mohamed Azaher Ali Khan LAND REGISTRATION DIRECTORATE, MINISTRY OF LAW, JUSTICE & PARLIAMENTARY AFFAIRS

Sayed Anwar Hossain SAYED ANWAR HOSSAIN AND ASSOCIATES

Mohammad Arif Uddin ADVOCATE

Mohamed Asadul Islam DIRECTORATE OF REGISTRATION, MINISTRY OF LAW, JUSTICE AND PARLIAMENTARY AFFAIRS

Jennifer Ashraf

Arunima Dutta Aurni FAROOQ AND ASSOCIATES

Nirod Baran Biswas LAND REGISTRATION DIRECTORATE, MINISTRY OF LAW, JUSTICE & PARLIAMENTARY AFFAIRS

A.S.A. Bari A.S. & ASSOCIATES

Kapil Basu PRICEWATERHOUSECOOPERS PVT. LTD.

Sushmita Basu PRICEWATERHOUSECOOPERS PVT. LTD.

Md. Halim Bepari HAFIZ AND HAQUE SOLICITORS

Asif Bin Anwar GRAYS CHAMBERS

Mir Osman Bin Nasim LAWYER

Nirmal Chandra Sarker INDUSTRIAL ENGINEERING & SERVICES

Paavan Chhabra HEALY CONSULTANTS GROUP PLC

A.H.M. Belal Chowdhury FM ASSOCIATES

Abul Kashem Chowdhury Fahim Chowdhury

PUBALI CONSTRUCTION CO. LTD. M.A. Sami W. Chowdhury

ADVOCARE LAW INTERNATIONAL

Mohammed Chowdhury ANCHOR LOGISTICS

Shabnaz Chowdhury LEX JURIS

Swad Chowdhury CELESTIAL

Titu Dey BT LOGISTICS LTD. Mohannad F. Bhuiyan

GRAYS CHAMBERS Dewan Faisal

A.S. & ASSOCIATES

Imtiaz Farooq AHMED AND FAROOQ LP

Abdullah Faruque FACULTY OF LAW, UNIVERSITY OF CHITTAGONG

Osman Goni OGR LEGAL A.K.M. Fazlul Haque HUSSAIN FARHAD & CO. Mohammad Saiful Haque ACCORD CHAMBERS

Mohammad Harun-or-Rashid REGISTRAR, JOINT STOCK COMPANIES & FIRMS

Muhammad Tanvir Hashem Munim

MUNIM & ASSOCIATES Sk. Abid Hossain

EDISON GROUP Mamorej Hossen DESIGN AND CONSULTANCY SERVICES Faria Huq A.S. & ASSOCIATES

M. Farhad Hussain HUSSAIN FARHAD & CO.

Mohamed Ibrahim Khalil JURAL ACUITY

Tahsin Iftekhar JOINT DISTRICT JUDGE COURT

Rashna Imam AKHTAR IMAM & ASSOCIATES

Quazi Mahmud Iman (Bilu) CFS SERVICES

Ashiq Imran *FIALKA* Arif Imtiaz

Jafar Iqbal LAW OPTIMA

Aminur Islam

LEX JURIS Ashraful Islam RAJUK (CAPITAL CITY DEVELOPMENT AUTHORITY OF BANGLADESH)

Md. Aminul Islam CITY APPAREL-TEX CO.

Md. Monjurul Islam BANGLADESH FRUITS, VEGETABLES & ALLIED PRODUCTS EXPORTERS ASSOCIATION

Md. Saiful Islam LEX COUNSEL

Muhammad Shafiqul Islam REGISTRAR, JOINT STOCK COMPANIES & FIRMS

Maeesha Islam Dhusharima GRAYS CHAMBERS

Abdul Jabbar A.S. & ASSOCIATES Mohammed Jabbar

DBL GROUP

Mohamed Jobaer Iqbal PRONAYON

Ahsanul Kabir KABIR & ASSOCIATES

Meah Mohammed Kausar Alam THE LEGAL EDGE

Jabed Kawsar PRONAYON

Abdul Monem Khan

Ahammed Abdullah Khan ADVOCARE LAW INTERNATIONAL

Anwar A. Khan GENESIS DENIM

Mashfiqul Haque Khan LEX JURIS Md. Mydul H. Khan LEX JURIS Rukhsana Khan

LEX JURIS Suhan Khan ACCORD CHAMBERS

Monsura Khatun BANGLADESH BANK

Mohamed Abdul Kuddus Abid CPDL

Santosh Kumar Pandit REGISTRAR, JOINT STOCK COMPANIES & FIRMS

Dipak Kumar Sarker DIRECTORATE OF REGISTRATION, MINISTRY OF LAW, JUSTICE AND PARLIAMENTARY AFFAIRS

Sarjean Rahman Lian FM ASSOCIATES

Kazi Mahboob A. WAHAB & CO.

Rashi Mittal HEALY CONSULTANTS GROUP PLC

Minhaz Mohamed Shakil INDUSTRIAL ENGINEERING & SERVICES

Md. Moniruzzaman THE LAW COUNSEL

> Ahmed Mustafiz LAND REGISTRATION DIRECTORATE, MINISTRY OF LAW, JUSTICE & PARLIAMENTARY AFFAIRS

Yasmin Nazma LAND REGISTRATION DIRECTORATE, MINISTRY OF LAW, JUSTICE & PARLIAMENTARY AFFAIRS

Mohamed M. Nurul Islam PRONAYON

Bikash Chandra Paul BT LOGISTICS LTD.

Tanvir Quader VERTEX CHAMBERS

Habibur Rahaman A.S. & ASSOCIATES

Al Amin Rahman FM ASSOCIATES

Habiba Rahman SELF FASHION LIMITED

Md. Sayeedur Rahman HUSSAIN FARHAD & CO.

Md. Tameem Rahman Rafinur Rahman

COUNSELS LAW PARTNERS

Shahana Rahman RAHMAN'S CHAMBERS

Mohammed Rakibur Rahman Khan

E-CUBE DESIGN

Rony Deb Nath Rajib KR TECH SOLUTION

Mir Raisa Rakiba Badhan Roy

RAHMAN'S CHAMBERS Ridi Rubaiyat

TANJIB ALAM AND ASSOCIATES Md. Salim Sardar

ADVOCATE Mohammed Shahiduzzaman Kiron

E-CUBE DESIGN

Nazia Sher *OBITER DICTUM* Imran Siddig ACKNOWLEDGMENTS

Jomo Crowther McGlinne

Keisha N. Hyde Porchetta

Hope

ARTEMIS I AW

Nicholas Hughes

BDO BARBADOS

& ASSOCIATES

Marva Kirton

HARRIDYAL-SODHA

CORPORATE AFFAIRS

AND INTELLECTUAL

PROPERTY OFFICE

Taylor Laurayne

I ÉX CARIRRÉAN

Louisa Lewis-Ward

KPMG BARBADOS

Ruan C. Martinez

BIG P. CUSTOMS BROKERS

AND AIR SEA AND LAND

BM + CO.

Percy Murrell

Laurel Odle

TRANSPORT INC.

PWC BARBADOS

Rohan Pennegan

KPMG BARBADOS

David Prestwich

PWC BARBADOS

Alrick Scott

VIRTUS LEGAL

Thavreesha Singh

DAVID KING & CO

Jason Wilkinson

Stephen Worme

BELARUS

Abramov

AURORA

ATTORNEYS-AT-LAW

CARRINGTON & SEALY

POWER COMPANY LTD.

MINISTRY OF ECONOMY

Vyacheslav Anatolyevich

Victoria Akhmetova

ALEINIKOV & PARTNERS

AND SUPERVISION OF

Denis Aleinikov

STATE PROPERTY COMMITTEE

OF THE REPUBLIC OF BELARUS

Vladyko Denis Alexandrovich

DEPÁRTMENT FOR CONTROL

CONSTRUCTION IN MINSK

OF THE STATE COMMITTEE

FOR STANDARDIZATION

Olga Andryjeuskaja

Alexey Anischenko

PETERKA & PARTNERS

JSC BELGAZPROMBANK

Anastasia Belenkevich

ABLE LOGISTICS LLC

PARADA + PARTNERS

Elena Belyakova

FBK BEL-PKF INTERNATIONAL

Tomasz Baranczyk

PWC POLAND

Vladimir Bely

Kirill Viktorovich Bakinovsky

Natalia Anoshka

KPMG

SORAINEN

THE BARBADOS LIGHT AND

LEX CARIBBEAN

Heather Tull

223

THE LAW COUNSEL Sakib Sikder JURAL ACUITY

Shakhawat Sumon SHODESH SHIPPING &

LOGISTIC COMPANY Rupam Talukdar

THE LAWYERS' UNIT Sarwar Uddin

HUSSAIN FARHAD & CO. Abdul Wahab

A. WAHAB & CO. Nurul Wahab

A. WAHAB & CO.

Munshi Mohammad Wakid BANGLADESH BANK

CLARKE GITTENS FARMER

Sabrina Zarin FM ASSOCIATES

BARBADOS

Alicia Archer

ARTEMIS LAW

Patricia Boyce

& CO. LTD.

EVERSON R. ELCOCK

Andrew F. Brathwaite

BCF ATTORNEYS-AT-I AW

De'quan Carmichael

Trevor A. Carmichael

CHANCERY CHAMBERS

POWER COMPANY LTD.

THE BARBADOS LIGHT AND

BIS CUSTOMS SERVICE INC.

KPMG BARBADOS

Adrian Carter

Berkeley Clark

Heather A. Clarke

CORPORATE AFFAIRS

Adrian W Cummins

Rvan Omari Drakes

Gloria Eduardo

PWC BARBADOS

Adrian M. Elcock

& CO. LTD.

& CO. LTD.

Louis Forde

Sharalee Gittens

EVERSON R. ELCOCK

Antonio Elcock EVERSON R. ELCOCK

Andrew C. Ferreira

CHANCERY CHAMBERS

& CLERKS ASSOCIATION

CHANCERY CHAMBERS

Liza A. Harridval-Sodha

TOWN AND COUNTRY

Marianne Greenidge

KPMG BARBADOS

HARRIDYAL-SODHA

& ASSOCIATES

Rudy Headley

DEVELOPMENT

PLANNING OFFICE

BARBADOS CUSTOMS BROKERS

CARRINGTON & SEALY

AND INTELLECTUAL

PROPERTY OFFICE

KPMG BARBADOS

Rosalind Bynoe

Dmitry Bokhan VERKHOVODKO & PARTNERS I I C

Alexander Botian BOROVTSOV & SALEI

Alexander Buzo EGOROV PUGINSKY AFANASIEV & PARTNERS (EPA&P)

Sergey Anatolyevich Cherepok JSC BELGAZPROMBANK

Ivan Ivanovich Cherniy JSC BELGAZPROMBANK

Eugenia Chetverikova PWC BELARUS

Sergey Chistyakov STEPANOVSKI, PAPAKUL & PARTNERS ATTORNEYS-AT-LAW

Aliaksandr Danilevich DANILEVICH & VOLOZHINETS

Svetlana Dashuk VMP VLASOVA MIKHEL AND PARTNERS LAW OFFICE

Sergey Demianenko VERKHOVODKO & PARTNERS LLC

Vadim Dubitski

Svetlana Duhovich NATIONAL BANK OF THE REPUBLIC OF BELARUS

Pavel Dzik JSC DEVELOPMENT BANK OF THE REPUBLIC OF BELARUS

Tatsiana Fadzeyeva BNT LEGAL & TAX

Aleksey Fedorinchik JSC BELGAZPROMBANK Aliaksei Fidzek

PWC BELARUS

Alexei Filinovich TES DKM GROUP IEC ENERGY COMPANY GMBH

Vladimir Mikhailovich Ganzya DEPARTMENT FOR CONTROL AND SUPERVISION OF CONSTRUCTION IN MINSK OF THE STATE COMMITTEE FOR STANDARDIZATION

Pavel Gaponov PETERKA & PARTNERS

Maria Golovko ARZINGER & PARTNERS INTERNATIONAL LAW FIRM

Vladimir Gordienko MINSK CABLE (ELECTRICAL) NETWORK

Nikolai Gorelik ARZINGER & PARTNERS INTERNATIONAL LAW FIRM

Andrei Grigorovich JSC BELGAZPROMBANK

Elena Hmeleva VERKHOVODKO & PARTNERS LLC

Antonina Ivanova ANTONINA IVANOVA LEGAL PRACTICE

Vital Kalyada VVK LEGAL SERVICES

Ulyana Kavalionak BNT LEGAL & TAX

Yurij Kazakevitch RÖDL & PARTNER, BELARUS Dmitry Khalimonchyk SOFTCLUB LLC Evgeny Khodkin YUKON LEGAL COMPANY Mikhail Khodosevich

ARZINGER & PARTNERS INTERNATIONAL LAW FIRM Alexandre Khrapoutski

SYSOUEV, BONDAR, KHRAPOUTSKI SBH LAW OFFICE

Sergey Khromov VERKHOVODKO & PARTNERS LLC

Siarhei Khvastovich ANTI-RECESSIONARY CONSULTING LLC

Ekaterina Kishchuk EGOROV PUGINSKY AFANASIEV & PARTNERS (EPA&P)

Tatiana Klochko LOVTSOV KLOCHKO

& PARTNERS Nina Knyazeva VERKHOVODKO & PARTNERS I I C

Vladimir Kolotov Alexander Kononov GRANT THORNTON

Aleksandr Korniyevich FONDOVYI KAPITAL

INVESTMENT COMPANY Nadezhda Koroleva SYSOUEV, BONDAR,

KHRAPOUTSKI SBH LAW OFFICE Alexander Korsak

ARZINGER & PARTNERS INTERNATIONAL LAW FIRM Ekaterina Kostinevich

BDO Mikhail Y. Kostyukov

ATTORNEY-AT-LAW Yuriy Kozikov BOROVTSOV & SALEI

Julia Krivorot EGOROV PUGINSKY AFANASIEV

& PARTNERS (EPA&P) Maksym Lashkevich

SPRAVA CONSULTING Pavel Leshchynski LESHCHYNSKI SMOLSKI LEGAL OFFICE

Inna Leus MINISTRY OF JUSTICE

Boris Levin POLAR LOGISTICS

Yuliya Liashenko VMP VLASOVA MIKHEL AND PARTNERS LAW OFFICE

Alexander Ließem BNT LEGAL & TAX

Hleb Lliukovich EGOROV PUGINSKY AFANASIEV & PARTNERS (EPA&P)

Valery Lovtsov

LOVTSOV KLOCHKO & PARTNERS Ekaterina Lukyanova

STATE COMMITTEE FOR REAL ESTATE REGISTRATION Svetlana Luzgina BDO

Sergei Makarchuk CHSH CERHA HEMPEL SPIEGELFELD HLAWATI BELARUS Natalya Makhanek GRANT THORNTON Maksim Maksimov VERKHOVODKO & PARTNERS LLC

Viktor Marinitch *RÖDL & PARTNER, BELARUS* Andrei Martinovich

JSC DEVELOPMENT BANK OF THE REPUBLIC OF BELARUS Elena Mashonskava

ARZINGER & PARTNERS INTERNATIONAL LAW FIRM

Sergey Mashonsky ARZINGER & PARTNERS INTERNATIONAL LAW FIRM

Aleksei Mikhailov ARZINGER & PARTNERS INTERNATIONAL LAW FIRM

Anna Miritskaya BNT LEGAL & TAX

Yulia Mironchyk ARZINGER & PARTNERS INTERNATIONAL LAW FIRM

Aleksandr Sergeevich Moiseenko MINSK STATE EXECUTIVE COMMITTEE, BUSINESS REGISTRY

Anastasia Morgun BOROVTSOV & SALEI LAW FIRM SLC

Helen Mourashko *REVERA*

Veronika Mozolevskaia JSC DEVELOPMENT BANK OF THE REPUBLIC OF BELARUS

Valentina Nazaruk MINISTRY OF ARCHITECTURE AND CONSTRUCTION

Saman Negaresh BOROVTSOV & SALEI

Valentina Neizvestnaya RSM BEL AUDIT

Alexey Nesterenko PARADA + PARTNERS

Anatoly Nichkasov MINISTRY OF ARCHITECTURE AND CONSTRUCTION

Dragoslava Nikich DANA HOLDINGS

Aleksandr Nikityuk STEPANOVSKI, PAPAKUL & PARTNERS ATTORNEYS-AT-LAW

Sergey Odintsov SCHNEIDER GROUP

Elena Orda NATIONAL BANK OF THE REPUBLIC OF BELARUS

Anna Orlovich VERKHOVODKO & PARTNERS LLC

Tatiana Ostrovskaya KPMG

Pavel Pankratov BRAND & PARTNER

Galina Grigoryevna Pavlova MINISTRY OF ARCHITECTURE AND CONSTRUCTION

Veronika Pavlovskaya ARZINGER & PARTNERS INTERNATIONAL LAW FIRM

Katsiaryna Pedo REVERA

Veronica Perepelitsa VMP VLASOVA MIKHEL AND PARTNERS LAW OFFICE Alexander Sergeevich Petrash MINSK CITY AGENCY FOR STATE REGISTRATION AND LAND CADASTRE Klim Stashevsky

Vladzimir Sukalo

Alla Sundukova

AND DUTIES

Natalia Talai

KPMG

MINISTRY OF TAXES

ARZINGER & PÁRTNERS

INTERNATIONAL LAW FIRM

VMP VLASOVA MIKHEL AND

PARTNERS I AW OFFICE

TELTSOV AND PARTNERS

Vassily Tarasevich

Dmitriy Teltsov

Dmitry Tihno

PWC BELARUS

Nikita Tolkanitsa

Andrey Tolochko

Elizaveta Trakhalina

Fiodar Tsurko

Dennis Turovets

Ruslan Ulasavets

Pavel Velishkevich

GRANT THORNTON

Irina Veremeichuk

VERKHOVODKO &

laor Verkhovodko

VERKHOVODKO &

PARTNERS LLC

PARTNERS LLC

Dmitry Viltovsky

Ekaterina Zabello

Vadzim Zakreuski

PARTNERS LAW OFFICE

MINISTRY OF ENERGY

Ekaterina Zheltonoga

VERDICT LAW OFFICE

SYSOUEV, BONDAR,

BOROVTSOV & SALEI

BOROVTSOV & SALEI

Hubert André-Dumont

MCGUIREWOODS LLP

Matthias Bastiaen

Mériem Bennari

PIERSTONE BRUSSELS

Maksim Zhukov

Maxim Znak

Nadia Znak

BELGIUM

PWC

ARZINGER & PARTNERS

INTERNATIONAL LAW FIRM

Viktor Vladimirovich Yatsko

ECONOMIC COURT OF MINSK

VMP VLASOVA MIKHEL AND

KHRAPOUTSKI SBH LAW OFFICE

ALLEN & OVERY LLP BELGIUM

& PARTNERS (EPA&P)

TIMIOR

ARZINGER & PARTNERS

INTERNATIONAL LAW FIRM

Nikita Nikolayevich Trosko

Andrei Nikolaevich Tukin

EGOROV PUGINSKY AFANASIEV

RUP BELENERGOSETPROEKT

Sviatlana Valuyeva STEPANOVSKI, PAPAKUL &

PARTNERS ATTORNEYS-AT-LAW

VMP VLASOVA MIKHEL AND PARTNERS LAW OFFICE

REVERA

CHSH CERHA HEMPEL

SPIEGELFELD HLAWATI BELARUS

Igor Petukhov VERKHOVODKO & PARTNERS LLC

Dzina Pinchuk PWC BELARUS

Victor Pleonkin NATIONAL BANK OF THE REPUBLIC OF BELARUS

Vadim Poleschuk CHSH CERHA HEMPEL SPIEGELFELD HLAWATI BELARUS

Valery Porshnev BELENERGO

Tatyana Pozdneeva VMP VLASOVA MIKHEL AND PARTNERS LAW OFFICE

Kirill Prihodko ARZINGER & PARTNERS INTERNATIONAL LAW FIRM

Aleksandr Rusakevich

Olga Rybakovskaya MINISTRY OF ENERGY

Illia Salei BOROVTSOV & SALEI Vassili I. Salei

BOROVTSOV & SALEI

Elena Sapego STEPANOVSKI, PAPAKUL & PARTNERS ATTORNEYS-AT-LAW

Irina Savchenko PETERKA & PARTNERS

Dmitriy Igorevich Semenkevich MINISTRY OF ARCHITECTURE AND CONSTRUCTION

Sergei Senchuk STATE COMMITTEE FOR REAL ESTATE REGISTRATION

MINSK CABLE (ELECTRICAL)

Alexander Petrovich Shilenkov

DEPARTMENT FOR CONTROL

CONSTRUCTION IN MINSK

OF THE STATE COMMITTEE

FOR STANDARDIZATION

Alexander Shkodin

BOROVTSOV & SALEI

Natalia Shulzhenko

SCHNEIDER GROUP

SYSOUEV, BONDAR,

ARZINGER & PARTNERS

LESHCHYNSKI SMOLSKI

NATIONAL BANK OF THE

MINISTRY OF LABOR AND

REPUBLIC OF BELARUS

SOCIAL PROTECTION

INTERNATIONAL LAW FIRM

KHRAPOUTSKI SBH LAW OFFICE

Artur Silivonchvk

Maksim Slepitch

Danila Smolski

LEGAL OFFICE

Vitaliv Sorokin

Igor Starovovtov

Yuliya Shuba

RDO

Vadzim Senkin

Anna Shalimo

PARTNERS II C

VERKHOVODKO &

AND SUPERVISION OF

NFTWORK

Luc Bontinck NATIONAL PLEDGE REGISTRY / BELGIAN FEDERAL PUBLIC SERVICE FINANCES

Patrick Boone PWC

Thierry Bosly WHITE & CASE

Hakim Boularbah LIEDEKERKE WOLTERS WAELBROECK KIRKPATRICK, MEMBER OF LEX MUNDI

Stan Brijs NAUTADUTILH

Sara Cappelle MONARD LAW

François-Guillaume Caspar NAUTADUTILH

Martijn De Meulemeester PWC

Didier De Vliegher NAUTADUTILH

Hélène Deroubaix LOYENS & LOEFF

Camille Dümm NATIONAL BANK OF BELGIUM

David DuPont ASHURST LLP

Jürgen Egger LAGA

Harry Eliaerts

Alain François EUBELIUS ATTORNEYS

Frederick Geldhof MCGUIREWOODS LLP

Pierre-Yves Gillet CABINET D'ARCHITECTE

Conny Grenson

Jean-Luc Hagon NAUTADUTILH

Glenn Hansen LAGA

Julien Hislaire LIEDEKERKE WOLTERS WAELBROECK KIRKPATRICK, MEMBER OF LEX MUNDI

Sophie Jacmain NAUTADUTILH

Robberts Jacobs LOYENS & LOEFF

Evelien Jamaels CROWELL & MORING

Stéphanie Kervyn de Meerendré DEMINOR SA

Laurent Lantonnois WHITE & CASE

Marianne Laruelle Axel Maeterlinck

SIMONT BRAUN Giulia Mauri

PIERSTONE BRUSSELS

Pascale Moreau *PWC*

Koen Panis LOYENS & LOEFF

Emmanuel Plasschaert CROWELL & MORING Johan Poedts

SIBELGA

Aurélie Pollie *NAUTADUTILH* Werner Rens *FEDERAL PUBLIC*

SERVICE FINANCE Eric Schmitz

PWC Frédéric Souchon

PWC Timothy Speelman

MCGUÍREWOODS LLP Bernard Thuysbaert

DEMINOR SÁ Lydia Tsioli

WHITE & CASE Bram Van Cauwenberge

NAUTADUTILH Jan Van Celst

DLA PIPER UK LLP

Gill Van Damme

Bart Van Rossum

Thierry Van Sinay CONSEIL INTERNATIONAL DU NOTARIAT BELGE

Maxime Verheyden EUBELIUS ATTORNEYS

Robert Vermetten TRANSPORT & PROJECT LOGISTICS

LOGISTICS Katrien Vorlat

MONARD LAW Bram Vuylsteke NOTARY BRAM VUYLSTEKE

Tom Wallyn PWC

Luc Weyts CONSEIL INTERNATIONAL DU NOTARIAT BELGE

Dirk Wouters WOUTERS, VAN MERODE & CO. BEDRIJFSREVISOREN BVBA-MEMBER OF RUSSELL BEDFORD INTERNATIONAL Nicola Zenoni

ASHURST LLP

BELIZE

Emil Arguelles ARGUELLES & COMPANY LLC Mikhail Arguelles MIKHAIL ARGUELLES & ASSOCIATES

José A. Bautista PKF INTERNATIONAL

Derek Courtenay Christopher Coye COURTENAY COYE LLP

Ana Maria Espat STRUKTURE ARCHITECTS

Ken Gough Joseph Hamilton WESTRAC LTD.

Russell Longsworth CARIBBEAN SHIPPING AGENCIES LTD.

Andrew Marshalleck BARROW & CO. ATTORNEYS-AT-LAW

Tania Moody BARROW & WILLIAMS Herman Pastor MINISTRY OF LABOUR, LOCAL GOVERNMENT AND RURAL DEVELOPMENT

Estevan Perera ESTEVAN PERERA & COMPANY LLP

Sharon Pitts-Robateau PITTS, PITTS & ASSOCIATES

Aldo Reyes REYES RETREAGE LLP

Wilfred Rhaburn W. RHABURN CONSULTING Saidi Vaccaro ARGUELLES & COMPANY LLC

Darlene Margaret Vernon VERNON & LOCHAN

C. Phillip Waight WAIGHT & ASSOCIATES

Lisa Zayden BDO BELIZE LLP

BENIN

BCEAO Etude Maître

Kotchofa Faïhun GUOCE

JOHN W. FFOOKS & CO.

Modeste Abiala BOLLORÉ TRANSPORT & LOGISTICS

Abdou Kabir Adoumbou CABINET MAÎTRE SAKARIYAOU NOURO-GUIWA

Maxime Ahonako CABINET D'AVOCATS

Désiré H. Aïhou FADESP/UAC

Michel Kouvi Akognon BÉNIN GOLD CASHEW INDUSTRIES

Rafikou Agnila Alabi CABINET MAÎTRE RAFIKOU ALABI

Victor K. Ananouh MINISTÈRE DU CADRE DE VIE ET DU DÉVELOPPEMENT DURABLE

Charles Badou CABINET D'AVOCATS CHARLES BADOU

Magloire Daoudou CABINET DES EXPERTS ASSOCIÉS—CEA SARL

Michel Degbo SOCIÉTÉ BÉNINOISE D'ENERGIE ELECTRIQUE

Moussa-Fils Djibril AGENCE NATIONALE DU DOMAINE ET DU FONCIER (ANDF)

Nadine Dossou Sakponou CABINET ROBERT M. DOSSOU

Rodrigue Dossou-Togbe Djakaridja Fofana PWC CÔTE D'IVOIRE

Hounnou Ghislain Comlan MINISTÈRE DU CADRE DE VIE ET

DU DÉVELOPPEMENT DURABLE Christel A. Gomez

CABINET KEPHA CONSULTANTS Ogoudjé César Guegni CABINET D'AVOCATS CHARLES BADOU William Kodjoh-Kpakpassou TRIBUNAL DE COMMERCE DE COTONOU ACKNOWLEDGMENTS

Ugyen Dorji

UĎ PARTNÉRS

Kencho Galey

CHEMICALS LTD.

Sonam Gyeltshen BHUTAN POWER

CORPORATION I TO

RHUTAN CARRIDE &

Chencho T. Namgay

DRUK HOLDING AND

COMMISSION SECRETARIAT

CHEMICALS LTD.

INVESTMENTS

Tashi Penjor

MINISTRY OF

Parishad Rai

PRIVATE LIMITED

Jamyang Sherab

Neelam Thapa

LEKO PACKERS

Dorji Tshering

Gem Tshering

BHUTAN POWER

Sonam Tshering

BHUTAN POWER

CORPORATION I TD

CORPORATION I TO

CREDIT INFORMATION BUREAU OF BHUTAN

HUMAN RESOURCES

ECONOMIC AFFAIRS

ADUANA NACIONAL

Fernando Aguirre

BUFETE AGUIRRE SOC. CIV.

BUFETE AGUIRRE SOC. CIV.

AUTORIDAD DE SUPERVISIÓN

Richard César Alcócer Garnica

AUTORIDAD DE FISCALIZACIÓN

DEL SISTEMA FINANCIERO

Y CONTROL SOCIAL DE

Daniela Aragonés Cortez

SANJINÉS & ASOCIADOS-

WÜRTH BEDOYA COSTA

A. R. LOGISTICS BOLIVIA

Andrea Valeria Arce Gallardo

FERREIRA URQUIDI ABOGADOS

DU RELS ABOGADOS

ELECTRICIDAD (AE)

ABOGADOS

María Pía Arce

Pamela Armaza

Carolina Aguirre Urioste

MINISTRY OF LABOUR AND

Karma Tshewang

Kinley Wangdi

Sonam Wangdi

Karma Yeshev

MINISTRY OF

BOLIVIA

DE BOLIVIA

PWC BOLIVIA

René Alcázar

VISIT ASIA

BHÚTAN POWER

CORPORATION I TD

Joshua Rasaily

ECONOMIC AFFAIRS

BHUTAN SILICON METAL

CLUES AND COLLEGUE

GARUDA LEGAL SERVICES

Tenzin Namgay

NATIONAL LAND

lit Bdr Labor

BHUTAN CARBIDE &

225

Victorien D. Kougblenou AGENCE NATIONALE DU DOMAINE ET DU FONCIER (ANDF)

Carelle Kounou Alain René Kpetehoto *CABINET ARTECH*

Cassime Lassissi Taïrou Mama

SOCIÉTÉ INTERNATIONALE DE TRANSIT TOURÉ

Severin-Maxime Quenum CABINET SPA BABA BODY, QUENUM ET SAMBAOU

Hugues Sagbadja AGENCE NATIONALE DU DOMAINE ET DU FONCIER (ANDF)

Alexandrine Falilatou Saizonou-Bedie CABINET D'AVOCATS ALEXANDRINE F. SAIZONOLI-BEDIF

Olagnika Salam OFFICE NOTARIAL OLAGNIKA SALAM

Adegbindin Saliou CABINET DES EXPERTS ASSOCIÉS—CEA SARL

AGENCE NATIONALE

DU DOMAINE ET DU

Narcisse Justin Soglo

ORDRE NATIONAL DES

ARCHITECTES ET URBANISTES

Yessoufou Tanda MINISTÈRE DU CADRE DE VIE ET

DU DÉVELOPPEMENT DURABLE

FONCIER (ANDF)

Gilles Togan

BHUTAN

CONSTRUCTION

Manoj Bhujhel

BHUTAN POWER

Sonam Chophel

Chhimi Dema

Samten Dhendup

NATIONAL LAND

Kencho Dorii

LEKO PACKÉRS

Phuntsho Dorii

AND CUSTOMS

BHUTAN POWER

CORPORATION LTD.

Thinley Dorji

SERVICES

CORPORATION LTD.

CREDIT INFORMATION

BHUTAN CONSULTANCY

COMMISSION SECRETARIAT

DEPARTMENT OF REVENUE

BUREAU OF BHUTAN

MAERSK BENIN SA

Joseph Désiré Tokanhan

ARCHITECTES ET URBANISTES

ORDRE NATIONAL DES

Victorin Yehouenou

CABINET DES EXPERTS

ASSOCIÉS—CEA SARL

ASSOCIATION OF BHUTAN

THIMPHU CITY CORPORATION

MINISTRY OF FINANCE

Alidou Sare

Geovanni Armaza R. A. R. LOGISTICS BOLIVIA

Ronald Armaza R. A. R. LOGISTICS BOLIVIA Daniel Arredondo

MORENO BALDIVIESO ESTUDIO DE ABOGADOS

Johnny Arteaga Chavez DIRECCIÓN GENERAL DE TIERRAS DE SANTA CRUZ

Pedro Asturizaga AUTORIDAD DE SUPERVISIÓN DEL SISTEMA FINANCIERO

Leonardo Azurduy Saunero QUINTANILLA, SORIA & NISHIZAWA SOC. CIV.

Raúl A. Baldivia BALDIVIA UNZAGA & ASOCIADOS

Maria del Carmen Ballivián C.R. & F. ROJAS ABOGADOS, MEMBER OF LEX MUNDI

Mauricio Becerra de la Roca Donoso BECERRA DE LA ROCA DONOSO & ASOCIADOS

Hugo Berthin BDO BERTHIN AMENGUAL

& ASOCIADOS Andrea Bollmann

SALAZAR SALAZAR & ASOCIADOS

Iby Bueno SALAZAR SALAZAR & ASOCIADOS

Walter B. Calla Cardenas COLEGIO DEPARTAMENTAL DE ARQUITECTOS DE LA PAZ

Grisett Carrasco Guerra C.R. & F. ROJAS ABOGADOS, MEMBER OF LEX MUNDI

Gunnar Colombo Aguilera FAST TRANSPORT TRADING

Asdrúval Columba Jofre AC CONSULTORES LEGALES

Syntia Cuentas Zeballos SALAZAR SALAZAR & ASOCIADOS

Jose Diaz DM CONSULTORES LEGALES

Jose Luis Diaz Romero SERVICIOS GENERALES

EN ELECTRICIDAD Y CONSTRUCCIÓN (SGEC)

Carlos Ferreira Vásquez FERREIRA URQUIDI ABOGADOS

Sergio Godoy AUTORIDAD DE SUPERVISIÓN DEL SISTEMA FINANCIERO

Alejandra Guevara GUEVARA & GUTIÉRREZ SC

Primitivo Gutiérrez GUEVARA & GUTIÉRREZ SC

Johanna Karen Herrera Rossel Juan Carlos Ibañez Pereyra

Jorge Luis Inchauste GUEVARA & GUTIÉRREZ SC

Rodrigo Jiménez-Cusicanqui FERRERE ABOGADOS

Paola Justiniano Arias SANJINÉS & ASOCIADOS— ABOGADOS

Julio César Landívar Castro GUEVARA & GUTIÉRREZ SC Omar Martinez Velasquez AUTORIDAD DE FISCALIZACIÓN Y CONTROL SOCIAL DE FI FCTRICIDAD (AF)

Oscar Antonio Plaza Ponte Sosa BURO DE INFORMACIÓN

INFOCENTER SA Tito Quinteros

RUSSELL BEDFORD INTERNATIONAL Joaquín Rodríguez

AUTORIDAD DE FISCALIZACIÓN Y CONTROL SOCIAL DE ELECTRICIDAD (AE)

Mariela Rojas Mendieta BURO DE INFORMACIÓN INFOCENTER SA Sergio Salazar-Arce

SALAZAR SALAZAR & ASOCIADOS Sergio Salazar-Machicado SALAZAR SALAZAR

& ASOCIADOS Sandra Salinas

C.R. & F. ROJAS ABOGADOS, MEMBER OF LEX MUNDI

Raúl Sanjinés Elizagoyen SANJINÉS & ASOCIADOS— ABOGADOS

Carla Saracho WBC ABOGADOS SRL

Jorge N. Serrate WÜRTH BEDOYA COSTA DU RELS ABOGADOS

Diego Tamayo WÜRTH BEDOYA COSTA DU RELS ABOGADOS

A. Mauricio Torrico Galindo QUINTANILLA, SORIA & NISHIZAWA SOC. CIV.

BOSNIA AND HERZEGOVINA

Senad Aganović FERK (REGULATORY COMMISSION FOR ENERGY IN THE FEDERATION OF BOSNIA AND HERZEGOVINA)

Goran Babić

Jasmin Bešo FERK (REGULATORY COMMISSION FOR ENERGY IN THE FEDERATION OF BOSNIA AND HERZEGOVINA)

Bojana Bošnjak-London MARIĆ & CO. LAW FIRM

Mubera Brkovic PWC BOSNIA AND HERZEGOVINA

Jakub Butkovic MOFTER—OFFICE FOR COORDINATION OF PAYMENT SYSTEM IN AGR AND RD

Zlatko Čengić UNIONINVEST D.D.

Berina Coko

Slaven Dizdar MARIĆ & CO. LAW FIRM

Višnja Dizdarević MARIĆ & CO. LAW FIRM

Mehmed Drino EKI D.O.O. ZENICA

Amina Dugum Feđa Dupovac ADVOKATSKO DRUŠTVO SPAHO D.O.O. SARAJEVO Dina Grebo CHAMBER OF ECONOMY OF SARAJEVO CANTON

Arijana Hadžiahmetović-Softić MARIĆ & CO. LAW FIRM

Hajrudin Hadzimehanović MINISTRY OF FINANCE Kemal Hadžimusić CHAMBER OF ECONOMY

OF SARAJEVO CANTON Nermina Hadziosmanovich

PWC BOSNIA AND HERZEGOVINA

Lejla Hasanović HUSKIC LAW OFFICE

Zijad Hasović KOMORA REVIZORA FBIH

Amir Husić LAGERMAX AED BOSNA I HERZEGOWINA D.O.O.

Nusmir Huskić HUSKIC LAW OFFICE

Emir Ibisevic DELOITTE ADVISORY SERVICES D.O.O.

Arela Jusufbasić-Goloman LAWYERS' OFFICE TKALCIC-DULIC, PREBANIC & JUSUFBASIC-GOLOMAN

Harun Kahvedžić PUBLIC EMPLOYMENT OFFICE OF ZENICA-DOBOJ CANTON AND UNIVERSITY IN ZENICA

Selma Kahvedžić REGIONAL HOSPITAL OF ZENICA-DOBOJ CANTON

Nedžada Kapidžić *NOTARY* Amila Karic

PKF INTERNATIONAL

Sejda Kruščica-Fejzić JP ELEKTROPRIVREDA BIH PODRUŽNICA ELEKTRODISTRIBUCIJA SARAJEVO

Emil Kučković LRC CREDIT BUREA

Mirsad Madesko ENOVA D.O.O.

Muamer Mahmutovic CHAMBER OF ECONOMY OF SARAJEVO CANTON

Nebojsa Makaric ATTORNEY-AT-LAW OFFICE LAWYERS RUZICA TOPIC, NEBOJSA MAKARIC, SASA TOPIC

Branko Marić MARIĆ & CO. LAW FIRM

Mejrima Memić-Drino PUBLIC EMPLOYMENT OFFICE OF ZENICA-DOBOJ CANTON

Emir Naimkadić JP ELEKTROPRIVREDA BIH PODRUŽNICA ELEKTRODISTRIBUCIJA SARAJEVO

Monija Nogulic FERK (REGULATORY COMMISSION FOR ENERGY IN THE FEDERATION OF BOSNIA AND HERZEGOVINA)

Aida Plivac PWC BOSNIA AND HERZEGOVINA Lejla Popara

Olodar Prebanić LAWYERS' OFFICE TKALCIC-DULIC, PREBANIC & JUSUFBASIC-GOLOMAN We-Bathu Kwele

MAKGALEMELE & CO.

RAHIM KHAN & COMPANY

TECTURA INTERNATIONAL

MAKGALEMELE & CO

Abdool Rahim Mhlanga

Ntandoyakhe Mhlanga

Abel Walter Modimo

Khumo Morupisi

PTY ITD

(PTY) LTD.

Fred Phiri

Karen Phiri

Butler Phirie

PWC BOTSWANA

Hlompho Seikano

Piyush Sharma

Moemedi J. Tafa

Girlie Tobedza

CHIRANIDA

BRA7II

BRAZIL LOG

Ligia A. Riberio

ADVOGADOS

Iuliana Abreu

Antônio Aires

Victor Almeida

Luiz Albieri

PRESIDÊNCIA DA

Tonderai Ruwambara

OSFI-OFFI SWABI & CO.

Walter Mushi

MODIMO & ASSOCIATES

KUA MOSI ENTERPRISES

Petros Mosholombe

BOTSWANA POWER

Robert Mpabanga

Gasenale Nametso

Kwadwo Osei-Ofei

DALGLIESH LINDSAY

GROUP ARCHITECTS

ARMSTRONGS ATTORNEYS

ARCHITECTS INTERNATIONAL

PIYUSH SHARMA ATTORNEYS

ARMSTRONGS ATTORNEYS

MAKGALEMELE & CO

ASSOCIAÇÃO NACIONAL

STIL—SOCIEDADE TÉCNICA

DE INSTALAÇÕES LTDA

RAYES & FAGUNDES

REPÚBLICA DO BRASIL

DEMAREST ADVOGADOS

AI BIFRI F ASSOCIADOS

ROLIM, VIOTTI & LEITE CAMPOS

DOS EXPORTADORES

DE CEREAIS-ANEC

Nilusha Weeraratne

PWC BOTSWANA

SLIGHT SHIFT PTY. LTD.

OSEI-OFEI SWABI & CO.

TRANSUNION BOTSWANA

COLLINS NEWMAN & CO.

CORPORATION

RAHIM KHAN & COMPANY

RAHIM KHAN & COMPANY

Mercia Bonzo Makgalemele

CHIBANDA,

City Mafa

ROTSWANA

CHIBANDA,

Naledi Leepile

PWC BOTSWANA

Queen Letshabo

Đorđe Racković CENTRAL BANK OF BOSNIA AND HERZEGOVINA

Predrag Radovanović MARIĆ & CO. LAW FIRM

Branka Rajicic PRICEWATERHOUSECOOPERS CONSULTING D.O.O.

Sanja Saf UNIONINVEST D.D.

Hasib Salkić JUMP LOGISTICS D.O.O.

Arjana Selimić JP ELEKTROPRIVREDA BIH PODRUŽNICA ELEKTRODISTRIBUCIJA SARAJEVO

Nihad Sijerčić Ivona Soce

FERK (REGULATORY COMMISSION FOR ENERGY IN THE FEDERATION OF BOSNIA AND HERZEGOVINA)

Emir Spaho ADVOKATSKO DRUŠTVO SPAHO D.O.O. SARAJEVO

Mehmed Spaho ADVOKATSKO DRUŠTVO SPAHO D.O.O. SARAJEVO

Selma Spaho Dupova ADVOKATSKO DRUŠTVO SPAHO D.O.O. SARAJEVO

Hamdo Tinjak MINISTRY OF FOREIGN TRADE AND ECONOMIC RELATIONS

Bojana Tkalčić-Djuli LAWYERS' OFFICE TKALCIC-DULIC, PREBANIC & JUSUFBASIC-GOLOMAN

Sasa Topic ATTORNEY-AT-LAW OFFICE LAWYERS RUZICA TOPIC, NEBOJSA MAKARIC, SASA TOPIC

Ružica Topić ATTORNEY-AT-LAW OFFICE LAWYERS RUZICA TOPIC, NEBOJSA MAKARIC, SASA TOPIC

DERK (STATE ELECTRICITY

REVENUE SERVICE (BURS)

Gorata Bontle Kgafela

REGULATORY COMMISSION)

Edin Zametica

BOTSWANA

ROTSWANA UNIFIED

GRK ARCHITECT

Andrew Chifedi

& FREIGHT

One Damane

Vasie Hager

CHIRANDA

PWC BOTSWANA

Akheel linabhai

DESALLAW GROUP

Julius Mwaniki Kanja

MAKGALEMELE & CO.

ANDREWS REMOVAL

MODIMO & ASSOCIATES

Carlos Fernando Brasil Chaves

Marilia Ferreira de Miranda

TABELIÃ DE NOTAS E PROTESTO

Hanna Ferraz

DE SANTA BRANCA

Gabriella Ferreira do

DE LUCA, DERENUSSON,

SCHUTTOFF E AZEVEDO

Alessandra Fonseca de Morais

PINHEIRO NETO ADVOGADOS

Julian Fonseca Peña Chediak

CHEDIAK, LOPES DA COSTA,

CRISTOFARO, MENEZES

CÔRTES ADVOGADOS

FRAGA, BEKIERMAN E

CRISTIANO ADVOGADOS

DEMAREST ADVOGADOS

DEMAREST ADVOGADOS

COSTA E TAVARES PAES

SOCIEDADE DE ADVOGADOS

Rodrigo Garcia da Fonseca

ADVOGADOS ASSOCIADOS

FONSECA E SALLES LIMA

Joseph Harry Eloi Gallardetz

Luiz Carlos Fraga

Rafael Gagliardi

Lucia Garbuglio

Daniel Giacomini

F ZILIO LAW FIRM

Wilson Gimenez

CONTÁBIL SS LTDA

Luiz Marcelo Góis

Uipiquer Gomes

MAZARS BRASIL

Amanda Gomide

Diógenes Goncalves

Renata Goncalves

BRAGA NASCIMENTO

DATAMÉTODO GESTÃO

BARBOSA, MÜSSNICH & ARAGÃO ADVOGADOS

MACHADO ASSOCIADOS

ADVOGADOS E CONSULTORES

PINHEIRO NETO ADVOGADOS

HALLIBURTON PRODUTOS LTDA

Willian Goncalves Ribeiro

Natália Alves Graton

DEMAREST ADVOGADOS

Eduardo Ferraz Guerra

KÖNIG DO BRASIL CARGA

KÖNIG DO BRASIL CARGA

Andrey Guimarães Duarte

CASTRO, BARROS, SOBRAL,

GOMES ADVOGADOS

LEFOSSE ADVOGADOS

Antonio Carlos Guidoni Filho

INTERNACIONAL LTDA

INTERNACIONAL LTDA

GUERRA E BATISTA

ADVOGADOS

Marco Guerra

Raphael Guerra

VELLA PUGLIESE

BUOSI GUIDONI

Luiza Heck

Luis Hiar

PINHEIRO NETO ADVOGADOS

Neto

Guilherme Filardi

PWC BRAZIL

Nascimento

ADVOGADOS

SMX LOGISTICS

Nadio Filho

Maria Lúcia Almeida Prado e Silva DEMAREST ADVOGADOS

Flávia Cristina Altério KLA-KOURY LOPES ADVOGADOS

Leila Alves DE LUCA, DERENUSSON, SCHUTTOFF E AZEVEDO ADVOGADOS

Max Amador DE LUCA, DERENUSSON, SCHUTTOFF E AZEVEDO ADVOGADOS

Mariana Amorim Arruda RAYES & FAGUNDES ADVOGADOS

Ivana Amorim de Coelho Bomfim MACHADO, MEYER, SENDACZ E OPICE ADVOGADOS

Luiza Andrade FAVERET | LAMPERT ADVOGADOS

Victor Arantes PWC BRAZIL

Gabriel Araujo GABRIEL SANTOS ARAUJO SOCIEDADE IND. DE ADVOCACIA

Gianvito Ardito PINHEIRO NETO ADVOGADOS

Thomaz Arruda PINHEIRO NETO ADVOGADOS

Antonia Azambuja MACHADO, MEYER, SENDACZ E OPICE ADVOGADOS

Matheus Azevedo Bastos de Oliveira DEMAREST ADVOGADOS

Josef Azulay BARBOSA, MÜSSNICH & ARAGÃO ADVOGADOS

Bruno Balduccini PINHEIRO NETO ADVOGADOS

Rodrigo Baraldi dos Santos BARALDI ADVOCACIA EMPRESARIAL

Priscyla Barbosa VEIRANO ADVOGADOS

Thiago Barbosa MACHADO ASSOCIADOS ADVOGADOS E CONSULTORES

Matheus Barcelos BARBOSA, MÜSSNICH & ARAGÃO ADVOGADOS

Sergio Basso AES ELETROPAULO

Leonardo Bastos Carvalho LETECH ENGENHARIA

Júlio Henrique Batista GUERRA E BATISTA ADVOGADOS

Roberto Bekierman FRAGA, BEKIERMAN E CRISTIANO ADVOGADOS

Gilberto Belleza BELLEZA & BATALHA C. DO LAGO ARQUITETOS ASSOCIADOS

Marcello Bernardes PINHEIRO NETO ADVOGADOS

Angela Berteli JUNTA COMERCIAL DO ESTADO DE SÃO PAULO Camila Biral Vieira da Cunha Martins DEMAREST ADVOGADOS

Rodrigo Bittencourt ULHÔA CANTO, REZENDE E GUERRA-ADVOGADOS

Alexander Blanco de Oliveira WORLD LINE FREIGHT FORWARDER I TDA

Amir Bocayuva Cunha BARBOSA, MÜSSNICH & ARAGÃO ADVOGADOS

Gianluca Borges DE LUCA, DERENUSSON, SCHUTTOFF E AZEVEDO ADVOGADOS

Mellina Bortoli Caliman PINHEIRO NETO ADVOGADOS

Diana Braga Nascimento Toscani BRAGA NASCIMENTO F ZILIO LAW FIRM

Leonardo Brandão EY SERVIÇOS TRIBUTÁRIOS SS

Natalia Brasil Correa da Silva Natalia Brassaloti VELLA PUGLIESE

Lycia Braz Moreira FRAGA, BEKIERMAN E CRISTIANO ADVOGADOS

BUOSI GUIDONI

Lucas Bretones PINHEIRO NETO ADVOGADOS

Sergio Bronstein VEIRANO ADVOGADOS

João Henrique Brum DOMINGES E. PINHO CONTADORES

Marcus Brumano DEMAREST ADVOGADOS

Frederico Buosi VELLA PUGLIESE

BUOSI GUIDONI Renata C. de Oliveira RAYES & FAGUNDES ADVOGADOS

Luciana Cabral MAZARS BRASIL

Murilo Caldeira Germiniani MACHADO, MEYER, SENDACZ E OPICE ADVOGADOS Raíssa Campelo

PINHEIRO NETO ADVOGADOS Renato Canizares

DEMAREST ADVOGADOS Luiz Henrique Capeli

BRAZILIAN ELECTRICITY REGULATORY AGENCY (ANEEL)

Angelino Caputo e Oliveira ABTRA—ASSOCIAÇÃO BRASILEIRA DE TERMINAIS E RECINTOS

Alexandre de Carvalho

Caroline Carvalho PWC BRAZIL

Roberto Castro MACHADO, MEYER, SENDACZ E OPICE ADVOGADOS

José Chão CONSELHO REGIONAL DE ENGENHARIA DO

ESTADO DE SAO PAULO Décio Claro ADM DO BRASIL LTDA Fabiano Coelho *RECEITA FEDERAL DO BRASIL* Ricardo E. Vieira Coelho

PINHEIRO NETO ADVOGADOS Roberta Coelho de Souza

Batalha DEMAREST ADVOGADOS

Vivian Coelho dos Santos Breder

ULHÔA CANTO, REZENDE E GUERRA-ADVOGADOS

Celso Contin ARAÚJO E POLICASTRO ADVOGADOS

Luiz Felipe Cordeiro CHEDIAK, LOPES DA COSTA, CRISTOFARO, MENEZES CÔRTES ADVOGADOS

Marcel Cordeiro PWC BRAZIL

Bernardo Costa VEIRANO ADVOGADOS

Pedro Costa BARBOSA, MÜSSNICH & ARAGÃO ADVOGADOS

Francisco Coutinho PINHEIRO GUIMARÃES ADVOGADOS

Bruno Henrique Coutinho de Aguiar RAYES & FAGUNDES

ADVOGADOS

Maria Cibele Crepaldi Affonso dos Santos *COSTA E TAVARES PAES*

SOCIEDADE DE ADVOGADOS Marcelo Leonardo Cristiano FRAGA, BEKIERMAN E

CRISTIANO ADVOGADOS Camilla Cunha

BARBOSA, MÜSSNICH & ARAGÃO ADVOGADOS

Giovana Cunha JUNTA COMERCIAL DO ESTADO DE SÃO PAULO

Rodrigo da Costa Dantas Carlos da Costa e Silva Filho VIEIRA, REZENDE E GUERREIRO ADVOGADOS

Pedro da Cunha e Silva de Carvalho *VELLA PUGLIESE BUOSI GUIDONI*

Juliana da Silva DE LUCA, DERENUSSON, SCHUTTOFF E AZEVEDO ADVOGADOS

Gustavo Dalbosco COSTA E TAVARES PAES SOCIEDADE DE ADVOGADOS

Orlando Dalcin PWC BRAZIL

> Sergio de Aguiar SHEARMAN & STERLING LLP

João Luis Ribeiro de Almeida DEMAREST ADVOGADOS

Luis Rodrigo de Almeida VISEU CUNHA ORICCHIO ADVOGADOS

Raphael De Campos Martins PINHEIRO GUIMARÃES ADVOGADOS

Rodrigo de Castro VEIRANO ADVOGADOS Otavio Augusto De Farias Carratu GUERRA E BATISTA ADVOGADOS

Carlos De Jesus GOVERNO FEDERAL

João Claudio De Luca Junior DE LUCA, DERENUSSON, SCHUTTOFF E AZEVEDO ADVOGADOS

Auro de Moraes CONSELHO REGIONAL DE ENGENHARIA DO ESTADO DE SAO PAULO

Beatriz Gross Bueno de Moraes Gomes de Sá DE VIVO, WHITAKER E CASTRO ADVOGADOS

Daniela de Pontes Andrade LOBO & DE RIZZO ADVOGADOS

Gabriela Dell Agnolo de Carvalho

ZEIGLER E MENDONÇA DE BARROS SOCIEDADE DE ADVOGADOS (ZMB)

Gilberto Deon Corrêa Junior SOUTO, CORREA, CESA, LUMMERTZ & AMARAL ADVOGADOS

Eduardo Depassier LOESER E PORTELA ADVOGADOS

Claudia Derenusson Riedel DE LUCA, DERENUSSON, SCHUTTOFF E AZEVEDO ADVOGADOS

Cristiano Dias COSTA E TAVARES PAES SOCIEDADE DE ADVOGADOS

Giselle Dias Rodrigues Oliveira de Barros

Wagner Douglas Dockhorn

Murilo Domene DEMAREST ADVOGADOS

José Ricardo dos Santos Luz Júnior BRAGA NASCIMENTO

E ZILIO LAW FIRM

DE SÃO PAULO

Leticia Duek

Filho

Kledson Cesar dos Santos Turra CONSELHO REGIONAL DE ENGENHARIA E AGRONOMIA

CHEDIAK, LOPES DA COSTA,

Brigida Melo e Cruz Gama

PINHEIRO NETO ADVOGADOS

Maria Edith Dos Santos

ESTADO DE SAO PAULO

PINHEIRO GUIMARÃES

BARBOSA, MÜSSNICH &

MACHADO, MEYER, SENDACZ

ARAGÃO ADVOGADOS

F OPICE ADVOGADOS

RAYES & FAGUNDES

João Paulo F.A. Fagundes

CONSELHO REGIONAL

DE ENGENHARIA DO

Marcelo Flias

ADVOGADOS

Gabriel Esteves

ADVOGADOS

Vanessa Felício VEIRANO ADVOGADOS

Bruna Esch

CRISTOFARO, MENEZES CÔRTES ADVOGADOS Flavio Kelner RAF ARQUITETURA E PLANFIAMENTO I TDA

William Kim SHEARMAN & STERLING LI P

Breno Kingma VIEIRA, REZENDE E GUERREIRO ADVOGADOS

Fernando Koury Lopes KLA-KOURY LOPES ADVOGADOS

Laila Kurati SERASA SA

Everaldo Lacerda 8° OFÍCIO DE NOTAS

Sergio André Laclau VEIRANO ADVOGADOS

Daniel Lago Rodrigues REGISTRO DE IMÓVEIS DE TABOÃO DA SERRA

Claudio Lampert FAVERET | LAMPERT **ADVOGADOS**

André Laza MACHADO ASSOCIADOS ADVOGADOS E CONSULTORES

José Augusto Leal CASTRO, BARROS, SOBRAL, GOMES ADVOGADOS

André Leão COSTA E TAVARES PAES SOCIEDADE DE ADVOGADOS

Alexandre Leite Ribeiro do Valle

VM&L SOCIEDADE DE ADVOGADOS Charles Lenzi

AFS FIFTROPALILO

Karina Lerner BARBOSA, MÜSSNICH & ARAGÃO ADVOGADOS

Caio Lima LEFOSSE ADVOGADOS

Rafael Lins e Silva Nascimento COSTA F TAVARES PAES SOCIEDADE DE ADVOGADOS

Maury Lobo de Athavde CHAVES, GELMAN, MACHADO, GILBERTO E BARBOZA

Letícia Lucas BARALDI ADVOCACIA EMPRESARIAL

Marina Maccabelli DEMAREST ADVOGADOS

Tiago Machado Cortez KLĂ-KOURY LOPES ADVOGADOS

Pedro Maciel LEFOSSE ADVOGADOS

Sandro Maciel Carvalho

Lucilena Madaleno EY SERVIÇOS TRIBUTÁRIOS SS

Renato G.R. Maggio MACHADO, MEYER, SENDACZ E OPICE ADVOGADOS

Gláucia Mara Coelho MACHADO, MEYER, SENDACZ E OPICE ADVOGADOS

Johnatan Maranhão PINHEIRO NETO ADVOGADOS

Manuel Marinho PWC BRAZIL Demades Mario Castro

Ana Marra EY SERVIÇOS TRIBUTÁRIOS SS Renata Martins de Oliveira MACHADO, MEYER, SENDACZ E OPICE ADVOGADOS

Estêvão Massumi Takemura CONSELHO REGIONAL DE ENGENHARIA DO ESTADO DE SAO PAULO

Renata O. de Cavalcante Roberta R. Matheus C. Lobo RAYES & FAGUNDES LEFOSSE ADVOGADOS ADVOGADOS

Sofia Nobrega Reato

FAVERET | LAMPERT

Michael O'Connor

GUERRA E BATISTA

ADVOGADOS

Evany Oliveira

Felipe Oliveira

João Oliveira

VEIRANO ADVOGADOS

VEIRANO ADVOGADOS

Eduardo Ono Terashima

DEMAREST ADVOGADOS

BARALDI ADVOCACIA

Rogério Rabelo Peixoto

BANCO CENTRAL DO BRASIL

CONSELHO REGIONAL DE ENGENHARIA E AGRONOMIA

SOCIEDADE DE ADVOGADOS

NEW-LINK COM. EXT. LTDA

GUERREIRO ADVOGADOS

Antonio Claudio Pinto da

CONSTRUTORA MG LTDA

MACHADO ASSOCIADOS

DEMAREST ADVOGADOS

DEMAREST ADVOGADOS

VEIRANO ADVOGADOS

Antonio Celso Pugliese

Durval Araulo Portela Filho

ADVOGADOS E CONSULTORES

VM&L SOCIEDADE

DE ADVOGADOS

David Orsini

EMPRESARIAL

DE SÃO PAULO

Marcio Pereira Filho

COSTA E TAVARES PAES

Nivio Perez dos Santos

Claudio Pieruccetti

VIEIRA, REZENDE E

Renata Pisaneschi

Renato Poltronieri

Cássia Pizzotti

PWC BRAZIL

Tiago Porto

VELLA PUGLIESE

BUOSI GUIDONI

ADVOGADOS

Ronaldo Rayes

ADVOGADOS

Matheus Rector

ADVOGADOS

Marília Rennó

Ana Paula Rabello

FAVERET | LAMPERT

RAYES & FAGUNDES

PINHFIRO GUIMARÃES

CHEDIAK, LOPES DA COSTA,

CRISTOFARO, MENEZES

CÔRTES ADVOGADOS

VEIRANO ADVOGADOS

Fonseca

Lidia Amalia Oliveira Ferranti

PWC BRAZII

LEITE, TOSTO E BARROS

ADVOGADOS

Vitor Novo

Antonio Henrique Noronha

Gisela Mation MACHADO, MEYER, SENDACZ E OPICE ADVOGADOS

Eduardo Augusto Mattar PINHEIRO GUIMARÃES **ADVOGADOS**

Gustavo Mattos VELLA PUGLIESE BUOSI GUIDONI

Marcelo Mattos VEIRANO ADVOGADOS

Davi Medina Vilela VIEIRA, REZENDE E

GUERREIRO ADVOGADOS Fabíola Meira de Almeida Santos BRAGA NASCIMENTO

F ZILIO LAW FIRM Alovsio Meirelles de Miranda

ULHÔA CANTO, REZENDE E GUERRA-ADVOGADOS Adlilon Melo

PWC BRAZIL Adriano Mendes

ASSIS E. MENDES ADVOGADOS Camila Mendes Vianna Cardoso KINCAID | MENDES VIANNA ADVOGADOS

Luis Gustavo Miranda ROLIM, VIOTTI & LEITE CAMPOS Sartori Molino CONSELHO REGIONAL

DE ENGENHARIA DO ESTADO DE SAO PAULO Leonardo Monçores

ASSOCIAÇÃO DOS REGISTRADORES IMOBILIÁRIOS DO RIO DE JANEIRO

Everton Gabriel Monezzi BRAGA NASCIMENTO E ZILIO LAW FIRM

Álvaro Moraes TRANSBRASA

Guilherme Mota MACHADO, MEYER, SENDACZ E OPICE ADVOGADOS

Luciana Moura Lima LOBO & DE RIZZO **ADVOGADOS**

lan Muniz VEIRANO ADVOGADOS

Fernanda Nakada LOESER E PORTELA **ADVOGADOS**

Marcelo Natale DELOITTE TOUCHE TOHMATSU

Jorge Nemr LEITE, TOSTO E BARROS

Rosy Nery Guimarães RN ARQUITETURA Walter Nimir

ZEIGLER E MENDONÇA DE BARROS SOCIEDADE DE ADVOGADOS (ZMB)

Ligia Ribeiro RĂYES & FAGUNDES ADVOGADOS

Elisa Rezende

Laura Ribeiro Vissotto

Luis Fernando Riskalla LEITE, TOSTO E BARROS ADVOGADOS

Guilherme Rizzo Amaral VEIRANO ADVOGADOS Henrique Rodriques Cima

LOBO & DE RIZZO ADVOGADOS

Fabiana Rodrigues da Fonseca RAYES & FAGUNDES ADVOGADOS

Maria João Rolim ROLIM, VIOTTI & LEITE CAMPOS

José Luiz Rossi SERASA SA

Luciano Rossi PINHEIRO NETO ADVOGADOS

Gustavo Rotta DELOITTE TOUCHE TOHMATSU

Luis Augusto Roux Azevedo DE LUCĂ, DERENUSSON, SCHUTTOFF E AZEVEDO **ADVOGADOS**

Jorge Roylei Kou VELLA PUGLIESE BUOSI GUIDONI

Petrus Ruff PWC BRAZII

Glauco Eduardo Pereira Cortez Cláudio Ruiz BANCO CENTRAL DO BRASIL

> Heber Sacramento PINHEIRO GUIMARÃES **ADVOGADOS**

Isabela Salhani Ferrari MACHADO, MEYER, SENDACZ E OPICE ADVOGADOS

Cristina Salvador BARALDI ADVOCACIA EMPRESARIAL

Rodrigo Sanchez SERAŠA SA

Franklin Santos ADM DO BRASIL LTDA

Priscilla Saraiva ULHÔA CANTO, REZENDE E GUERRA-ADVOGADOS

Denis Sarak BRAGA NASCIMENTO E ZILIO LAW FIRM

João Felipe Sartini FAVERET | LAMPERT ADVOGADOS

Fabiana Schiavon PWC BRAZII

Julia Schulz Rotenberg DEMAREST ADVOGADOS

Sabine Schuttoff DE LUCA, DERENUSSON, SCHUTTOFF E AZEVEDO ADVOGADOS

Frik Sernik VELLA PUGLIESE BUOSI GUIDONI

Juliane Serrano EY SERVIÇOS TRIBUTÁRIOS SS

Donizetti Antonio Silva DAS CONSULTORIA

Antonio Laercio Silva Rehem PRESIDÊNCIA DA REPÚBLICA FEDERATIVA DO BRASIL

Michel Sigueira Batista VIEIRA, REZENDE E GUERREIRO ADVOGADOS Isadora Soares de Almeida Varella CHAVES, GELMAN, MACHADO,

GII BERTO E BARBOZA

Eduardo de Abreu Sodré RAYES & FAGUNDES ADVOGADOS

Lívia Sousa Borges Leal DEMAREST ADVOGADOS

Walter Stuber WALTER STUBER CONSULTORIA JURÍDICA

Adriano Sutto VEIRANO ADVOGADOS

Rodrigo Takano MACHADO, MEYER, SENDACZ E OPICE ADVOGADOS

Celina Teixeira 18° OFICIO DE NOTAS

Rodrigo Teixeira LOBO & DE RIZZO ADVOGADOS

Verônica Teixeira PWC BRAZIL

Paulo Teixeira Fernandes ROLIM, VIOTTI & LEITE CAMPOS Carlos Augusto Texeira da

Ticiana Valdetaro Bianchi

CRISTOFARO, MENEZES

Luiz Fernando Valente De

PINHEIRO NETO ADVOGADOS

CÔRTES ADVOGADOS

Christiane Valese

ADVOGADOS

PWC BRAZIL

RAYES & FAGUNDES

Beatriz Vasconcellos

Ronaldo C. Veirano

VEIRANO ADVOGADOS

DEMAREST ADVOGADOS

MAR & MAR ENGENHARIA

PINHEIRO NETO ADVOGADOS

Victoria Villela Boacnin

Eduardo Vital Chaves

RAYES & FAGUNDES

Rafael Vitelli Depieri

VEIRANO ADVOGADOS

Rayes & Fagundes Advogados

BRUNFI DARUSSALAM

José Carlos Wahle

ADVOGADOS

Flavio Yoshida

ARKITEK IBRAHIM

BDO CHARTERED

ACCOUNTANTS BRUNEI

Zainon Abang LANDS DEPARTMENT,

Amiruddin Abdul Aziz

ARKITEK A717

MINISTRY OF DEVELOPMENT

Maria Tereza Vellano

AES ELETROPAULO

Ademilson Viana

Marcelo Viegas

CHEDIAK, LOPES DA COSTA,

Gisele Trindade VELLA PUGLIESE BUOSI GUIDONI

Juliana Turini

VELLA PUGLIESE

BUOSI GUIDONI

Ayala

Paiva

Nur Shahreena Abdullah TABUNG AMANAH PEKERJA

Saharana Ahmad LANDS DEPARTMENT, MINISTRY OF DEVELOPMENT

Hajah Norajimah Haji Aji DEPARTMENT OF LABOR, MINISTRY OF HOME AFFAIRS

Erma Ali Rahman REGISTRY OF COMPANIES & BUSINESS NAMES

Ekaterina Azizova HEALY CONSULTANTS GROUP PLC

Nadiah Azmansham ENERGY AND INDUSTRY DEPARTMENT

Mohammed Roaizan bin Haji Johari AUTORITI MONETARI BRUNEI DARUSSALAM

Kasmat Bin Hj Kaling NBT (BRUNEI)

Mahri Bin Hj Latif GEMILANG LATIF ASSOCIATES

Jonathan Cheok CHEOK ADVOCATES & SOLICITORS

Robin Cheok

Danny Chua BRUNEI TRANSPORTING COMPANY

Wong Chung Hong W. CHUNG HONG SDN BHD

Saiful Adilin Edin REGISTRY OF COMPANIES & BUSINESS NAMES

Nina Jasmine Haji Bahrin AUTORITI MONETARI BRUNEI DARUSSALAM

Norzanah Hambali LANDS DEPARTMENT, MINISTRY OF DEVELOPMENT

Hj Abdullah Hj Ahmad *ABDULLAH AHMAD*

ARCHITECTS Hjh Siti Radhiah Hj Mohd Yusof AUTORITI MONETARI

BRUNEI DARUSSALAM Norizzah Hazirah Hj Awg Hussin

DEPARTMENT OF LABOR, MINISTRY OF HOME AFFAIRS

Zuleana Kassim LEE CORPORATEHOUSE ASSOCIATES

Farah Kong AUTORITI MONETARI BRUNEI DARUSSALAM

Kin Chee Lee LEE CORPORATEHOUSE ASSOCIATES

Simon Leong LKA KONSULT SDN BHD

Kathy Lim C H WILLIAMS TALHAR & WONG SDN BHD

Kelvin Lim RIDZLAN LIM ADVOCATES & SOLICITORS

Muhammad Billy Lim Abdul Aziz ARKITEK REKAJAYA

Adhfarul Maz Adanan TABUNG AMANAH PEKERJA Ghazalin Mokti LANDS DEPARTMENT, MINISTRY OF DEVELOPMENT

Harold Ng CCW PARTNERSHIP

Ahmad Norhayati SEPAKAT SETIA PERUNDING ENGINEERING CONSULTANT

Andrew Ong Teck Wee CCW PARTNERSHIP E-Rue Peng

Dayang Hajah Rahayu Dato Paduka Haji Abdul Razak DARUSSALAM ASSETS SDN BHD

Veronica K. Rajakanu ZULS PARTNERS LAW OFFICE Wong Shu Ah

BMS ENGINEERING & PARTNERS SDN BHD

Vuonna Sim

Shran Singh GLAMCO AVIATION SDN Aidah Suleiman

AUTORITI MONETARI BRUNEI DARUSSALAM

Bernard Tan Thiam Swee Amanda Ting

Ting Tiu Pheng ARKITEK TING

Cecilia Wong TRICOR (B) SDN BHD

Belinda Yeo Soon Teck Yu PETAR PERUNDING SDN BHD Zulina Zainal Abidin

ROYAL CUSTOMS AND EXCISE DEPARTMENT

BULGARIA

Svetlin Adrianov PENKOV, MARKOV & PARTNERS

Venelin Aleksiev *LEGALEX LAW OFFICE* Petko Angelov

GUGUSHEV & PARTNERS Stefan Angelov

V CONSULTING BULGARIA Martin Atanasov

SOFIA MUNICIPALITY Ina Bankovska KINKIN & PARTNERS

Anelia Batleva

LEGALEX LAW OFFICE Mileslava Bogdanova-Misheva TSVETKOVA BEBOV KOMAREVSKI

Svilena Bogdantchova ORBIT

Christopher Christov PENEV LLP

Nikolay Cvetanov PENKOV, MARKOV & PARTNERS

Ralitza Damyanova DELCHEV & PARTNERS LAW FIRM

Maria Danailova DANAILOVA, TODOROV AND PARTNERS LAW FIRM

Emil Delchev DELCHEV & PARTNERS LAW FIRM Kostadinka Deleva GUGUSHEV & PARTNERS Valeria Dieva

KALAIDJIEV & GEORGIEV George Dimitrov

DIMITROV, PETROV & CO. Alexandra Doytchinova

SCHOENHERR[®] Silvia Dulevska

BULGARIAN NATIONAL BANK Genadi Enchev

BULGARIAN ASSOCIATION OF SHIP BROKERS AND AGENTS Zornitsa Genova

CEZ DISTRIBUTION BULGARIA AD, MEMBER OF CEZ GROUP

Ralitsa Gougleva DJINGOV, GOUGINSKI, KYUTCHUKOV & VELICHKOV

Katerina Gramatikova DOBREV & LYUTSKANOV

Anastasiya Grunova TSVETKOVA BEBOV KOMAREVSKI

Hristian Gueorguiev DINOVA RUSEV & PARTNERS

Stefan Gugushev GUGUSHEV & PARTNERS

Orlin Hadjiiski PWC BULGARIA

Hristina Hristova DHL EXPRESS BULGARIA

Velyana Hristova PENKOV, MARKOV & PARTNERS

Krasimira Ignatova PWC BULGARIA

lliya lliev PRIMORSKA AUDIT COMPANY—MEMBER OF RUSSELL BEDFORD INTERNATIONAL

Ginka Iskrova PWC BUI GARIA

Rossen Ivanov ARSOV, NATCHEV, GANEVA

Miglena Ivanova PWC BUI GARIA

Vesela Kabatliyska DINOVA RUSEV & PARTNERS

Angel Kalaidjiev KALAIDJIEV & GEORGIEV

Mina Kapsazova PWC BULGARIA

Desislava Karpulska PWC BULGARIA

Ivelin Kiosev ELECTROGETZ LTD.

Hristina Kirilova KAMBOUROV & PARTNERS

Violeta Kirova BOYANOV & CO.

Rebeka Kleytman WOLF THEISS

Nikolay Kolev BOYANOV & CO. Rada Koleva

PWC BULGARIA

Ilya Komarevski TSVETKOVA BEBOV KOMAREVSKI

Yavor Kostov ARSOV, NATCHEV, GANEVA Yordan Kostov YORDAN KOSTOV LAW OFFICE Zisis Kotsias ORBIT ACKNOWLEDGMENTS

Boiko Sekiranov

Julian Spassov

Krum Stanchev

Pencho Stanchev

Roman Stovanov

PENKOV, MARKOV

Donka Stoyanova

Yordan Terziev

Kalovan Todorov

Svilen Todorov

I AW FIRM

Toma Tomov

Dilyana Tsoleva

Georgi Tzvetkov

Jasmina Uzova

Miroslav Varnaliev

Mariana Velichkova

TSVETKOVA BEBOV

Nedyalka Vylcheva

Monika Yaneva

Iliyana Zhoteva

OF RUI GARIA

BCEAO

RÉGISTRY AGENCY

BURKINA FASO

CREDITINFO VOLO

Pierre Abadie

Arsène Bazi

AB ENERGIE

Boukary Boly

DU FASO (SEFA)

SCPA THEMIS-B

Vincent Kabore

AGORA BURKINA

Armand Kpoda

SCPA THEMIS-B

CABINET KAM ET SOME

CARINET PIERRE ARADIE

SOCIÉTÉ D'EXPORTATION

Dieudonne Bonkoungou

DIRECTION DES GREFFES

MINISTÈRE DE LA JUSTICE,

LA PROMOTION CIVIQUE

Sansan Césaire Kambou

CABINET D'ARCHITECTURE

DES DROITS HUMAINS ET DE

DELCHEV & PARTNERS

KALAIDJIEV & GEORGIEV

Komarevski

I AW FIRM

WOLF THEISS

KIŃKIN & PARTNERS

DJINGOV, GOUGINSKI,

KYUTCHUKOV & VELICHKOV

UNIMASTERS LOGISTICS PLC

DIMITROV, PETROV & CO.

Vessela Tcherneva-Yankova

ARSOV, NATCHEV, GANEVA

Aleksandrina Terziyska

GUGUSHEV & PARTNERS

DANAILOVA, TODOROV

TODOROV & DOYKOVA

DOBREV & LYUTSKANOV

AND PARTNERS LAW FIRM

V CONSULTING BULGARIA

FLIA PLC

Nina Stoeva

& PARTNERS

SOFIA MUNICIPALITY

MCGREGOR & PARTNERS

DIMITROV, PETROV & CO.

LEGALEX LAW OFFICE

229

Dilyana Krasteva DINOVA RUSEV & PARTNERS

Boris Krastevitch DANAILOVA, TODOROV AND PARTNERS LAW FIRM

Stephan Kyutchukov DJINGOV, GOUGINSKI, KYUTCHUKOV & VELICHKOV

Teodora Lalova PENEV LLP

Nina Lazarova REGISTRY AGENCY OF BULGARIA

Jordan Manahilov BULGARIAN NATIONAL BANK

Ivan Marinov DELCHEV & PARTNERS LAW FIRM

Elena Marinova BULGARIAN NATIONAL BANK

Magi Markova SBA BULGARIAN LTD.

Dimitrinka Metodieva GUGUSHEV & PARTNERS

DINOVA RUSEV & PARTNERS

ARSOV, NATCHEV, GANEVA

DIMITROV, PETROV & CO.

Elitsa Nikolova-Dimitrova

Nadezhda Palankova

Maria Pashalieva

Teodora Popova

Bozhko Poryazov

DELCHEV & PARTNERS

DJINGOV, GOUGINSKI,

KINKIN & PARTNERS

Silvia Ribanchova

Konstantin Rizov

Andrea Ruzheva

Aneta Sarafova

SOFIA MUNICIPALITY

DANAILOVA, TODOROV

AND PARTNERS LAW FIRM

KYUTCHUKOV & VELICHKOV

GYUROV & RIZOV LAW OFFICE

DINOVA RUSEV & PARTNERS

& PARTNERS

Ilian Petkov

PENEV LLP

LAW FIRM

Ivan Punev

Nikolay Radev

SCHOENHERR

Milen Rusev

ISPDD

PENKOV, MARKOV

GUGUSHEV & PARTNERS

Slavi Mikinski LEGALEX LAW OFFICE Yordan Minkov

Yordanka Mravkova

REGISTRY AGENCY

Vladimir Natchev

Yordan Naydenov

Alexander Nikolov

BOYANOV & CO.

Hristo Nihrizov

ORBIT

ORBIT

OF RUI GARIA

Eloi Nombré UNION NATIONALE DES PRODUCTEURS D'ANACARDE

Mamadou Ouattara CHAMBRE DE COMMERCE ET D'INDUSTRIE DU BURKINA FASO (CCI BF)

André Ouedraogo CABINET BONKOUNGOU

Madina Ouedraogo BUREAU D'ASSISTANCE À LA CONSTRUCTION (BAC) SARL

Martin Ouedraogo UNION INTERNATIONALE DF NOTARIAT

N. Henri Ouedraogo DIRECTION GÉNÉRALE DES IMPÔTS

Oumarou Ouedraogo CABINET OUEDRAOGO

Thierry Ismael Ouedraogo DIRECTION GÉNÉRALE DU TRÉSOR ET DE LA COMPTABILITÉ PUBLIQUE

Yassia Ouedraogo LICORAM

Roger Omer Ouédraogo ASSOCIATION PROFESSIONNELLE DES TRANSITAIRES & COMMISSIONNAIRES EN DOUANE AGRÉES

Sawadogo W. Pulchérie MINISTÈRE DE LA JUSTICE-TRIBLINAL D'INSTANCE DE OUAGADOUGOU

Hermann Lambert Sanon GROUPF HAGE

Boureima Sawadogo CABINET SANOU SÕUNGALO

Moussa Ousmane Sawadogo DIRECTION GÉNÉRALE DES IMPÔTS

Abdoul Aziz Son CABINET PIERRE ABADIE

Hyppolite Tapsoba MINISTÈRE DE LA JUSTICE— TRIBUNAL D'INSTANCE DF OUAGADOUGOU

Alassane Tiemtore AUTORITÉ DE RÉGULATION DU SOUS-SECTEUR DE L'ELECTRICITÉ (ARSE)

Aude Andrée Marie Toé CABINET D'AVOCATS ME FRANCELINE TOÉ-BOUDA

Franceline Toé-Bouda CARINET D'AVOCATS ME FRANCELINE TOÉ-BOUDA

Yacouba Traoré COMMUNE DE OUAGADOUGOU

Bouba Yaquibou SCPA YAGUIBOU & ASSOCIÉS

BURUNDI

AGENCE DE PROMOTION DES INVESTISSEMENTS

Cyprien Bigirimana MINISTÈRE DE LA JUSTICE

Adolphe Birehanisenge PSD

Jean-Marie Bukware GUICHET UNIQUE DE CRÉATION D'ENTREPRISE

Léonard Gacuko MINISTÈRE DE LA JUSTICE Joseph Gitonyotsi Ange-Dorine Irakoze RUBEYA & CO. ADVOCATES

Brice Irakoze TRUST IURIS CHAMBERS

Richard Kaderi AFRICAN PROMOTION COMPANY (APROCO)

Josélyne Kaneza BURUNDI LEGAL SPACE

Désiré Manirakiza CONSORTIUM DES COOPÉRATIVES DE CAFÉICULTEURS (COCOCA)

Ben Ali Massoundi BGMB Anatole Miburo

CABINET DE MAÎTRE ANATOLE MIBLIRO

Vera Mutoni TRUST JURIS CHAMBERS Yvan Mutoni

TRUST JURIS CHAMBERS Horace Ncutiyumuheto NCUTI LAW FIRM &

CONSULTANCY Adelaïde Ndayirorere BANOUE DE LA RÉPUBLIQUE

DU BURUNDI Désiré Ndayizeye I AWYFR

Francoise Ngozirazana SOGESTAL

Samuel Nibitanga SOGESTAL KIRIMIRO

Emery Ninganza CHRISTIAN AID

Régine-Mireille Niyongabo RUBEYA & CO. ADVOCATES

Audace Niyonzima OFFICE BURUNDAIS

DES RECETTES Elliot Nieiimana TRUST JURIS CHAMBERS

Laurent Nkurikiye BUCOFCO

Janvier Nsengiyumva J&P GENERAL COMPANY Gilbert Ntiyankundiye GCFA

Patrick-Didier Nukuri BURUNDI LEGAL SPACE

Déogratias Nzemba AVOCAT À LA COUR

Hubert Jacques Nzigamasabo ABUTIP

Willy Rubeya RUBEYA & CO. ADVOCATES

Benjamin Rufagari GPO PARTNERS BURUNDI, A CORRESPONDENT FIRM OF DELOITTE

Fabien Segatwa ETUDE ME SEGATWA Gabriel Sinarinzi

CABINET ME GABRIEL SINARINZI

CABO VERDE

Tiago Albuquerque Dias DELOITTE Bruno Andrade Alves PWC PORTUGAL

MUNICIPALITY OF PRAIA

José Manuel Andrade NÚCLEO OPERACIONAL DA SOCIEDADE DE INFORMAÇÃO Luís Filipe Bernardo

Constantino Cabral

MTCV CABO VERDE Susana Caetano PWC PORTUGAI

Paulo Câmara SÉRVULO & ASSOCIADOS

Ilídio Cruz ILIDIO CRUZ & Associados—Sociedade DE ADVOGADOS RL

Paulo David UBAGO GROUP-FRESCOMAR, SA

Manuel de Pina SAMP—SOCIEDADES DE ADVOGADOS

Daniel Delgado INLOGISTICS-AGÊNCIA DE NAVEGAÇÃO E TRANSITÁRIOS SA

Dúnia Delgado PWC PORTUGAL

Jorge Lima Delgado Lopes CONSULTOR GOVERNAÇÃO **FI FTRÓNICA**

Amanda Fernandes ILIDIO CRUZ & ASSOCIADOS—SOCIEDADE DE ADVOGADOS RL

Brites Fernandes PMAR CABO VERDE

Solange Furtado Sanches SF&LB, SOCIEDADE DE ADVOGADOS, RL

Tomás Garcia Vasconcelos DELOITTE

Joana Gomes Rosa ADVOCACIA—CONSULTORIA

António Goncalves CV LEXIS ADVOGADOS

Ana Cristina Hopfer Almada D. HOPFFER ALMADA & ASSOCIADOS

Avdesh Kumar JMD TRADING, LDA

Mirco Lima PISO—SOC. DE IMOBILIÁRIA E CONTRUÇÕES, LDA

Teresa Livramento Monteiro DULCE LOPES, SOLANGE LISBOA RAMOS, TERESA LIVRAMENTO MONTEIRO-SOCIEDADE DE ADVOGADOS

Ana Cristina Lopes Semedo BANCO DE CABO VERDE

João Medina EDGE—INTERNATIONAL LAWYERS

Wanderleya Nascimento SAMP-SOCIEDADES DE ADVOGADOS

Alexandra Nunes PWC PORTUGAI

João Pereira FPS

Luis Quinta BINTER CABO VERDE SA Rita Ramos

LAND REGISTRY Rafael Rocha Fernandes José Rui de Sena AGÊNCIA DE DESPACHO ADUANFIRO FERREIRA E SENA LDA Lanre Smith BOM SPEC, LDA Armindo Sousa FPS

Sang Kimchheang

ACLEDA BANK PLC

SECURED TRANSACTIONS

Kunthy Koy KN LEGAL CONSULTING

KN LEGAL CONSULTING

(CAMBODIA) CO. LTD.

P&A ASIA LAW OFFICE

HR INC. (CAMBODIA) CO. LTD.

Sieng Komira

FILING OFFICE

Neam Koy

Chanra Kuoch

Alex Larkin

VDR I OI

Pises Mao

DFDL MEKONG

Souhuoth Leng

Samvutheary Mao

Sadao Matsubara

ARBITRATION COUNCIL

SOK XING & HWANG

ARBITRATION COUNCIL

SOK SIPHANA & ASSOCIATES

CONSULTANTS

Nimmith Men

FOUNDATION

Seilakboth Mom

Sophanny Mom

ΕΟΙ ΙΝΙΔΑΤΙΟΝ

Nith Niteyana

Clint O'Connell

Sokhour Oeng

PWC CAMBODIA

Sothearoath Oeur

(CAMBODIA) CO. LTD.

R&T SOK & HENG LAW OFFICE

ACLEDA BANK PLC

CREDIT BURFAU

Sophea Om

Lungdy Ouk

Song Phannou

ACIEDA BANK PLC

Sokvirak Pheang

PWC CAMBODIA

GENERAL DEPARTMENT

SOK SIPHANA & ASSOCIATES

Seng Piseth

OF TAXATION

Sok Ren Polina

Pagnavattey Pon

(CAMBODIA) CO. LTD.

P&A ASIA LAW OFFICE

(CAMBODIA) CO. LTD.

SOK SIPHANA & ASSOCIATES

R&T SOK & HENG I AW OFFICE

CREDIT RUREAU

Robert Porter

VDB LOI

∆llen Prak

Borapyn Py

DEDI MEKONG

Matthew Rendall

Navinth Rethda

Chris Robinson

DFDL MFKONG

Somarith Sam

ELECTRICITÉ DU

CAMBODGE (EDC)

(CAMBODIA) CO. LTD.

DFDL MEKONG (CAMBODIA) CO. LTD.

HBSLAW

HML LAW GROUP &

José Spinola FPS

Frantz Tavares INOVE—CONSULTORES EMPRESARIAIS

Liza Vaz DIRECÃO NACIONAL DE RECEITAS DO ESTADO

Leendert Verschoor PWC PORTUGAL

CAMBODIA

SCIARONI & ASSOCIATES TROIS S (CAMBODGE)

LOGISTICS SOLUTION Seng Bun Huy

MAR ASSOCIATES Buth Bunsayha

ACLEDA BANK PLC

Michel Cassagnes ARCHETYPE GROUP CAMBODIA Sokpheng Chao

HBS LAW Eaknguon Chea

HRSIAW

Ouk Chittra

ELECTRICITÉ DU

Sothea Chrek

CREDIT BUREAU

Sandra D'Amico

Martin Desautels

(CAMBODIA) CO. LTD.

HML LAW GROUP &

DFDL MEKONG

Monyrith Eng

CONSULTANTS

Javier Esquivel

Darwin Hem

Pagnawat Heng

P&A ASIA LAW OFFICE

KPMG CAMBODIA LTD.

SOK XING & HWANG

SOK XING & HWANG

HML LAW GROUP &

Sophorne Kheang

(CAMBODIA) CO. LTD.

RNG LEGAL

Porse Heng

Max Howlett

Hans Hwang

Xing Jiajia

Leap Kang

CONSULTANTS

DFDL MEKONG

(CAMBODIA) CO. LTD.

HR INC. (CAMBODIA) CO. LTD.

SOK SIPHANA & ASSOCIATES

ARCHETYPE GROUP CAMBODIA

CAMBODGE (EDC)

Phanin Cheam MUNICIPALITY OF PHNOM PENH BUREAU OF URBAN AFFAIRS

Heng Chhay R&T SOK & HENG LAW OFFICE

Sao Elen Chhe SOK SIPHANA & ASSOCIATES Kem Saroeung SECURED TRANSACTIONS FILING OFFICE

Neak Seakirin NEAK LAW OFFICE

Dara Sen SOK SIPHANA & ASSOCIATES Leung Seng

VDB LOI

Samyith Seng HR INC. (CAMBODIA) CO. LTD.

Chanraksa Soeung P&A ASIA LAW OFFICE

Lor Sok SOK XING & HWANG

Suy Sokha HR INC. (CAMBODIA) CO. LTD. Sum Sokhamphou

Saran Song AMRU RICE (CAMBODIA) CO. LTD.

Neou Sonika SOK SIPHANA & ASSOCIATES

Tiv Sophonnora R&T SOK & HENG LAW OFFICE

Samnangvathana Sor DFDL MEKONG (CAMBODIA) CO. LTD.

Sinoun Sous DFDL MEKONG (CAMBODIA) CO. LTD.

Nget Sovannith P&A ASIA LAW OFFICE

David Symansky HR INC. (CAMBODIA) CO. LTD.

Kang Thavy DFDL MEKONG (CAMBODIA) CO. LTD.

Heng Thy PWC CAMBODIA

Hem Tola HR INC. (CAMBODIA) CO. LTD.

Bakleang Try HBS LAW

Victoria Varela DFDL MEKONG (CAMBODIA) CO. LTD.

Daniel Wein DFDL MEKONG (CAMBODIA) CO. LTD.

Potim Yun VDB LOI

Sophal Yun DFDL MEKONG (CAMBODIA) CO. LTD.

CAMEROON

ENEO CAMEROUN

ETUDE ME ETOKE Stanley Abane

THE ABENG LAW FIRM

Armelle Silvana Abel Piskopanis MONDE JURIDIQUE ET FISCAL (MOJUFISC)

Roland Abeng THE ABENG LAW FIRM

Tocke Adrien DGI CAMEROON (DIRECTION GÉNÉRALE DES IMPÔTS DU CAMEROUN)

Elisabeth Ajamen BEAC SIÈGE Oscar Alegba LAWYER Marie Viviane Ambella Bikoula TAMFU & CO. LAW FIRM Rosine Pauline Amboa MONDE JURIDIQUE ET FISCAL (MOJUFISC) Queenta Asibong THE ABENG LAW FIRM

Cyrano Atoka CABINET FRANCINE NYOBE

Louis Désiré Côme Awono ARCHI BUSINESS SARL

Lolita Bakala Mpessa CAMEROUN AUDIT INTERNATIONAL (CAC

INTERNATIONAL) Jean-Marie Vianney Bendégué IG/MINDCAF

Pierre Bertin Simbafo BICEC

Sidonie Biog CABINET FRANCINE NYOBE Eric Biwole AGROGIC

Xavier Martial Biwoli Ayissi CABINET FRANCINE NYOBE

Isidore Biyiha GUICHET UNIQUE DES OPERATIONS DU COMMERCE

EXTERIEUR-GIE Miafo Bonny Bonn BONNY BONN ENTERPRISES

David Boyo BOYO & PATIMARK LLP

Fabien Bungong TAMFU & CO. LAW FIRM

David Bwemba WEST AFRIA MARINE SOLUTIONS

Paul Marie Djamen MOBILE TELEPHONE NETWORKS CAMEROON (MTN)

Aurélien Djengue Kotte CABINET EKOBO

Laurent Dongmo JING & PARTNERS

William Douandji ARCHITECT AND PARTNERS Ebot Elias Arrey

ARC CONSULTÁNTS LTD. Marie Marceline Enganalim ETUDE ME ENGANALIM

MARCELINE Cédric Enyime

VANTURE CONSULTING Lucien Essomba CHAMBRE D'AGRICULTURE

OUEST Hyacinthe Clément Fansi

Ngamou NGASSAM, FANSI & MOUAFO AVOCATS ASSOCIÉS

Isabelle Fomukong CABINET D'AVOCATS FOMUKONG

Blaise Fondja *BUREC*

> Edwin Fongod Sorelle Fonssouo Mogo JING & PARTNERS

Nicaise Ibohn Bata THE ABENG LAW FIRM Paul T. Jing JING & PARTNERS Charles Kooh

THE ABENG LAW FIRM Jean-Aime Kounga

THE ABENG LAW FIRM Merlin Arsene Kouogang

SOCIÉTÉ QUIFEUROU Michel-Antoine Mben

NGASSAM, FANSI & MOUAFO AVOCATS ASSOCIÉS

Jacques Mbongue Eboa CABINET D'AVOCATS GÉRARD WOLBER

Ivan Mélachéo VANTURE CONSULTING

Mungu Mirabel THE ABENG LAW FIRM

A.D. Monkam ETUDE DE NOTAIRE WO'O

Danielle Moukouri D. MOUKOURI & PARTNERS LAW FIRM

Marcelin Yoyo Ndoum ETUDE DE NOTAIRE WO'O

Bernard Ngaibe THE ABENG LAW FIRM

Virgile Ngassam Njiké NGASSAM, FANSI & MOUAFO AVOCATS ASSOCIÉS

Bénédicte Ngoso CABINET FRANCINE NYOBE

Dieu le Fit Nguiyan UNIVERSITÉ DE DOUALA

Marie-Andrée Ngwe CABINET MAÎTRE MARIE ANDRÉE NGWE

Urbain Nini Teunda

George Njangtang CONTEC SARL

Benga Nomen Christopher EXPRESS CARGO

Christian Obama MONDE JURIDIQUE ET FISCAL (MOJUFISC)

Carine Obama Fossey MONDE JURIDIQUE ET FISCAL (MOJUFISC)

Jacob Oben JING & PARTNERS

Jasmine Ouethy MUEKE A DOUALA

Yasmine Passam

llias Poskipanis MONDE JURIDIQUE ET FISCAL (MOJUFISC)

Bolleri Pym UNIVERSITÉ DE DOUALA

Claude Simo CL AUDIT ET CONSEI

Tristel Richard Tamfu Ngarka TAMFU & CO. LAW FIRM Lise Tchamejieu Tchoudenou

TAMFU & CO. LAW FIRM Gael Tchouba

CITADEL LAW FIRM Chrétien Toudjui AFRIQUE AUDIT CONSEIL BAKER TILLY Bergerele Reine Tsafack Dongmo MONDE JURIDIQUE ET FISCAL (MOJUFISC) ACKNOWLEDGMENTS

BLAKE, CASSELS & GRAYDON,

Matthew Merkley BLAKE, CASSELS & GRAYDON, MEMBER OF LEX MUNDI

BLAKE CASSELS & GRAYDON

MEMBER OF LEX MUNDI

MEMBER OF LEX MUNDI

Mike Maodus

James McClary

Garth Murray

Ronald Nobrega

DUMOULIN LLP

Fric Paton

PWC CANADA

Yonatan Petel

Martin Pinard

PWC CANADA

BENNETT JONES LLP

FASKEN MARTINEAU

BLAKE, CASSELS & GRAYDON,

MEMBER OF LEX MUNDI

Sharon Vogel SINGLETON URQUHART

MEMBER OF LEX MUNDI

SHIBLEY RIGHTON LLP

CENTRAL AFRICAN

Andrew Wang BLAKE, CASSELS & GRAYDON,

Sved Shah

Kay She

John Tobin

TORYS LLP

Shane Todd

DUMOULIN LLP

Peter van Diik

PWC CANADA

Eleanor Vaughan OSLER. HOSKIN &

REYNOLDS VOGEL

Andrea White

REPUBLIC

GUICHET UNIOUE

Flisabeth Aiamen

DES ARCHITECTES

ENERCA (ENERGIE

CENTRAFRICAINE)

CABINET NOTAIRE

Jacques Eboule

SDV LOGISTICS

Laurent Hankoff

ENERCA (ENERGIE

Vincent Kotuba Kaunzy-Kossin

OFFICE NOTARIAL DE MAÎTRE

Théodore Lawson AUDIT RÉVISION COMPTABLE

CABINET LAWSON & ASSOCIÉS

KOTUBA KAUNZY-KOSSIN

CENTRAFRICAINE)

DORAZ-SERFEESSENET

Blaise Banguitoumba

BEAC SIÈGÉ

DE FORMALITÉS DES

ENTREPRISES (GUFE)

Jean Christophe Bakossa

L'ORDRE CENTRAFRICAIN

Emile Doraz-Serefessenet

HARCOURT LLP

Rebecca Torrance

MCMILLAN LLP

FASKEN MARTINEAU

William Northcote

SHIBLEY RIGHTON LLP

CORPORATIONS CANADA

BENNETT JONÉS LLP

231

Tanwie Walson Emmanuel TALAL ABU-GHAZALEH ORGANIZATION (TAG-ORG)

CANADA

TRANSUNION CANADA WHITE & CASE LLP

Robert Anton OSLER, HOSKIN & HARCOURT LLP

David Bish TORYS LLP

Paul Boshyk MCMILLAN LLP

Heather Cameron WHITE & CASE

Tairroyn Childs BLAKE, CASSELS & GRAYDON, MEMBER OF LEX MUNDI

John Craig FASKEN MARTINEAU DUMOULIN LLP

David Dell

Isabelle Foley

Robert Frazer

Paul Gasparatto

Attila Gaspardy

PWC CANADA

Talia Gordner

Sabina Han

DUMOULIN LLP

PWC CANADA

A. Max Jarvie

MCMILLAN LLP

Avneet Jaswal

DUMOULIN LLP

MCMILLAN LLP

Joshua Kochath

Kyle Lambert

Eric Leinveer

Jon A. Levin

Alex Liszka

DUMOULIN LLP

IBI GROUP INC.

IBI GROUP INC.

MCMILLAN LLP

COMAGE CONTAINER LINES

BLAKE, CASSELS & GRAYDON,

MEMBER OF LEX MUNDI

FASKEN MARTINEAU

Catherine MacInnis

Andrew Kent

Sheldon Hotzwik

John J. Humphries

TORONTO CITY HALL

FASKEN MARTINEAU

Kim Deochand CORPORATIONS CANADA

CORPORATIONS CANADA

MEMBER OF LEX MUNDI

ONTARIO ENERGY BOARD

Christopher Gillespsie

GILLESPIE-MUNRO INC.

BLANEY MCMURTRY LLP

FASKEN MARTINEAU

Salima Fakirani BLAKE, CASSELS & GRAYDON, MEMBER OF LEX MUNDI

BLAKE, CASSELS & GRAYDON,

Jean Paul Maradas Nado *MINISTÈRE DE L'URBANISME* Timothee M'beto

TTCI

Serge Médard Missamou CLUB OHADA RÉPUBLIQUE CENTRAFRICAINE

Mauricette Monthe-Psimhis CABINET D'AVOCATS & IURISTES ASSOCIÉS

Yves Namkomokoina TRIBUNAL DE COMMERCE DE BANGUI

Marcellin Ngondang MINISTÈRE DES FINANCES— DIRECTION GÉNÉRALE DES

IMPÔTS ET DES DOMAINES Jean Baptiste Nouganga BUREAU COMPTABLE

FISCAL—CABINET NOUGANGA Rigo-Beyah Parse

CÁBINET PARSE Arielle Razafimahefa

JOHN W. FFOOKS & CO.

Venant Paul Sadam CABINET D'AVOCATS & JURISTES ASSOCIÉS

Bruno Sambia AGENCE CENTRAFRICAINE POUR LA FORMATION PROFESSIONNELLE ET L'EMPLOI (A.C.F.P.E.)

Bandiba Max Symphorien CLUB OHADA RÉPUBLIQUE CENTRAFRICAINE

Volana Sandra Zakariasy JOHN W. FFOOKS & CO.

CHAD

Abdelkerim Ahmat BOLLORÉ LOGISTICS ET TRANSPORT

Elisabeth Ajamen BEAC SIÈGE

Thomas Dingamgoto CABINET THOMAS DINGAMGOTO

Mahamat Ousman Djidda ARCHITECTURAL

Germain Djomian ETUDE ME DJOMIAN GERMAIN

Francis Kadjilembaye CABINET THOMAS DINGAMGOTO

Prosper Kemayou TRANSIMEX TCHAD SA

Mahamat Kikigne Gisèle Madji PRICEWATERHOUSECOOPERS TAX & LEGAL SARL

Béchir Madet OFFICE NOTARIAI

Toudjoum M. Massiel OFFICE NOTARIAL

Simeon Mbailassem

Theodore Mossengar PRICEWATERHOUSECOOPERS TAX & LEGAL SARL

Adam Moustapha SERVICES DES DOMAINES ET DE LA CONSERVATION FONCIÈRE

Abakar Adam Nassour STMT (GROUPE SNER)

Hayatte N'Djiaye PROFESSION LIBÉRALE Josue Ngadjadoum LAWYER Guy Emmanuel Ngankam

PRICEWATERHOUSECOOPERS TAX & LEGAL SARL Issa Ngarmbassa

ETUDE ME ISSA NGAR MBASSA Joseph Pagop Noupoué

EY JURIDIQUE ET FISCAL TCHAD Nissaouabé Passang ETUDE ME PASSANG

Anselme Patipéwé Njiakin EY JURIDIQUE ET FISCAL TCHAD

Diane Sobmeka Pofinet SOCIÉTÉ CIVILE PROFESSIONNELLE

PADARE & GONFOULI Tahina Nathalie Rajaonarivelo JOHN W. FFOOKS & CO.

Arielle Razafimahefa JOHN W. FFOOKS & CO.

Ahmat Senoussi ARCHITECTURAI

Abakar Ousman Sougui DIRECTION DE LA PROMOTION ECONOMIQUE ET DU SECTEUR PRIVÉ

Ledoux Tchiapi EXPERTS MAC

Nadine Tinen Tchadgoum PRICEWATERHOUSECOOPERS TAX & LEGAL SARL

IAX & LEGAL SARL Masrangue Trahogra CABINET D'AVOCATS ASSOCIÉS

Mahamat Tahir Youssouf Nahar GUICHET UNIQUE DE

CRÉATION D'ENTREPRISE Patedjore Zoukalne

MINISTÈRE DE L'URBANISME, DE L'HABITAT, DES AFFAIRES FONCIÈRES ET DES DOMAINES

CHILE

COLEGIO DE INGENIEROS DE CHILE

Leticia Acosta Aguirre REDLINES GROUP

María Paz Aguirre CHIRGWIN LARRETA PEÑAFIEL

Manuel Alcalde *CAREY Y CÍA LTDA* Richard Alvarado Carrasco

ILS CHILE Luis Avello

PWC CHILE Jorge Belmar Fuentes BBL ARQUITECTOS

Jorge Benitez Urrutia URREJOLA Y CIA

María José Bernal PHILIPPI PRIETOCARRIZOSA FERRERO DU & URÍA

Mario Bezanilla ALCAÍNO ABOGADOS

Marcelo Cáceres Jara CACERESTUDIO ARQUITECTURA

Raimundo Camus Varas YRARRÁZAVAL, RUIZ-TAGLE, GOLDENBERG, LAGOS & SILVA

Jerónimo Carcelén CARCELÉN, DESMADRYL, GUZMÁN &TAPIA

Michel Laurie PWC CHILE

Héctor Carrasco SUPERINTENDENCIA DE BANCOS E INSTITUCIONES FINANCIERAS DE CHILE

María Jesus Carrasco URENDA, RENCORET, ORREGO Y DÖRR

Juan Luis Castellon NÚÑEZ MUÑOZ ABOGADOS Isaac Cea

ICEA PROYECTOS E INSTALACIONES ELECTRICAS Andrés Chirgwin

CHIRGWIN LARRETA PEÑAFIEL Gonzalo Cordero

MORALES, BESA & CÍA LTDA

Francisca Corti CAREY Y CÍA LTDA

Angélica de la Carrera CAREY Y CÍA LTDA

Francisco De Sarratea

Jorge Donoso ENEL DISTRIBUCIÓN CHILE SA

Gonzalo Errázuriz URENDA, RENCORET, ORREGO Y DÖRR

ORREGO Y DÖRR Matías Errázuriz

URENDA, RENCORET, ORREGO Y DÖRR Gonzalo Falcón

CAREY Y CÍA LTDA Claudio Farias Ibanez

ARQUITECTO A DOMICILIO Pablo Fuentes

PWC CHILE Cristián Garcia-Huidobro BOLETÍN DE INFORMACIONES

Silvio Geroldi Iglesias

GEROARQ Marcelo Giovanazzi

ALCAÍNO ABOGADOS Diego González

MORALES, BESA & CÍA LTDA

Xavier Guijón MENA Y GUIJÓN

Cristian Hermansen Rebolledo ACTIC CONSULTORES

Daniela Hirsch ALBAGLI ZALIASNIK ABOGADOS

Javier Hurtado CÁMARA CHILENA DE LA CONSTRUCCIÓN

Fernando Jamarne Banduc ALESSANDRI ATTORNEYS AT LAW

Javiera Kunstmann PHILIPPI PRIETOCARRIZOSA FERRERO DU & URÍA

Tomás Landeta URENDA, RENCORET, ORREGO Y DÖRR

Ignacio Larraín PHILIPPI PRIETOCARRIZOSA FERRERO DU & URÍA

Paulina Lasen CARCELÉN, DESMADRYL, GUZMÁN &TAPIA

Veronica Latorre B. CORPORACIÓN DE DESARROLLO TECNOLÓGICO Michel Laurie Jose Luis Letelier CARIOLA DIEZ PEREZ-COTAPOS Rose Marie Longhi Hugo Sánchez Ramírez

PHILIPPI PRIETOCARRIZOSA

Rodrigo Sanhueza Torres

MORALES, BESA & CÍA LTDA

SUPERINTENDENCIA

REEMPRENDIMIENTO

Andrés Sanfuentes

FERRERO DU & URÍA

Francisco Selamé

URENDA, RENCORET, ORREGO Y DÖRR

FERRERO DU & URÍA

Oscar Silva Álvarez

MAGASICH & CÍA

Alan Smith

SMITH Y CÍA

Mario Tapia

Carlos Torres

CAMRO

NIFDMANN

Antonia Vial

Tomás Vidal

GUZMÁN & TAPIA

REDLINES GROUP

Albert D. Valbuena G.

Francisca Valenzuela

SUPERINTENDENCIA

REEMPRENDIMIENTO

CARFY Y CÍA LTDA

Gonzalo Villazon

DE INSOLVENCIA Y

QUINTANILLA & BUSEL

Nicolás Velasco Jenschke

CARIOLA DIEZ PEREZ-COTAPOS

NÚÑEZ MUÑOZ ABOGADOS

Tomás Wolff Alemparte

FERRERO DU & URÍA

GUERRERO OLIVOS

Jean Paul Zalaquett

BEIJING CHAOYANG

REFORM COMMISSION

BELIING GATE POWER

ENGINEERING CO. LTD.

BEIJING HUASHANG

TONGXIANG POWER

SUPPLY INSTALLATION

ENGINEERING CO. LTD.

BEIJING JINGDIAN ELECTRIC

BEIJING MINGYAO TONGDA

POWER DESIGN CO. LTD.

POWER ENGINEERING

BEIJING SHIJINGSHAN

ACCIDENT EMERGENCY

DISTRICT ELECTRIC

COMMAND OFFICE

DESIGN CO. LTD.

Barbara Zlatar

CHINA

Sergio Yávar

PHILIPPI PRIFTOCARRIZOSA

Arturo Yrarrázaval Covarrubias

YRARRÁZAVAL, RUIZ-TAGLE,

GOLDENBERG LAGOS & SILVA

ENFL DISTRIBUCIÓN CHILE SA

CARIOLA DIEZ PEREZ-COTAPOS

DISTRICT DEVELOPMENT AND

PHILIPPI PRIETOCARRIZOSA

Luis Fernando Silva Ibañez

CARCELÉN, DESMADRYL,

YRARRÁZAVAL, RUIZ-TAGLE,

GOLDENBERG, LAGOS & SILVA

PWC CHILE

Andrés Siles

Marcela Silva

DE INSOLVENCIA Y

QUINTANILLA & BUSEL NIEDMANN Marcos Magasich Airola

MAGASICH & CÍA Raul Montero

ALESSANDRI ATTORNEYS AT LAW

Oscar Andres Moraga Campos DISPROYEC SPA

Jessica Morales PHILIPPI PRIETOCARRIZOSA FERRERO DU & URÍA

Carmen Morales Melzer CAMRO Raúl Muñoz Prieto

RED RAMSA Egon Neumann

N & V CONSULTING Pablo Novoa Fernández

Rodrigo Nuñez

Alberto Oltra

Sergio Orrego

ORREGO Y DÖRR

URENDA, RENCORET,

Gerardo Ovalle Mahns

Orlando Palominos

CAREY Y CÍA LTDA

CAREY Y CÍA LTDA

FERRERO DU & URÍA

URENDA, RENCORET, ORREGO Y DÖRR

URENDA, RENCORET, ORREGO Y DÖRR

CHIRGWIN LARRETA PEÑAFIEL

Gonzalo Rencoret

Ricardo Reves

Ignacio Riffo

. NIFDMANN

JR ARQUITECTOS

Macarena Riquelme

Mariela Riquelme

Aleiandra Risso

CARFY Y CÍA I TDA

CARFY Y CÍA LTDA

FERRERO DU & URÍA

QUINTANILLA & BUSEL

Edmundo Roias García

RAÍCES Y COMERCIO

CONSERVADOR DE BIENES

Nelson Contador Rosales

PHILIPPI PRIFTOCARRIZOSA

NELSON CONTADOR Y

FERRERO DU & URÍA

CIA ABOGADOS

Jaime Salinas

María Isabel Rojas

NIFDMANN

DE SANTIAGO

Constanza Rodriguez PHILIPPI PRIETOCARRIZOSA

OUINTANILLA & BUSEL

PHILIPPI PRIETOCARRIZOSA

Alberto Pulido A.

Felipe Rencoret

Daniela Pfeffer

Jessica Power

YRARRÁZAVAL, RUIZ-TAGLE,

MORALES, BESA & CÍA LTDA

GOLDENBERG, LAGOS & SILVA

CAMPOS DE CHILE

CARIOLA DIEZ PEREZ-COTAPOS

DHL GLOBAL FORWARDING

BEIJING XIĂNG TÔNG METAL PROCESSING PLANTS

BEIJING XIDU REAL ESTATE DEVELOPMENT CO. LTD.

DEHENG LAW OFFICES DONGJIE GROUP

HUAIROU DEVELOPMENT AND REFORM COMMISSION

MENTOUGOU DISTRICT DEVELOPMENT AND REFORM COMMISSION

MENTOUGOU DISTRICT SHANTYTOWN TRANSFORMATION AND

CONSTRUCTION CENTER SHANGHAI DONGSONG HEAITHCARE &

TECHNOLOGY CO. LTD.

Shanghai HuaShui TooRan Certified Tax Agent Office

Shanghai Jialiang CPAs Limited

Shanghai Origin Supply Chain Management Co. Ltd.

Shanghai XunNiu Investment Management Co. Ltd.

SHINEWING INTERNATIONAL

Bing Bai CHINA IPPR INTERNATIONAL ENGINEERING COMPANY LIMITED

Russell Brown LEHMANBROWN

Shuhuai Cai FANGDA PARTNERS

Xiaomeng Cai SINOTRANS AIR TRANSPORTATION DEVELOPMENT CO. LTD.

Gui Ying Cao BEIJING PINGGU DISTRICT DEVELOPMENT AND REFORM COMMISSION

Qiang Chai CHINA INSTITUTE OF REAL ESTATE APPRAISERS AND AGENTS

Cong Chen SHANGHAI XIANGSHAN CERTIFIED TAX AGENCY CO. LTD.

Elliott Youchun Chen JUNZEJUN LAW OFFICES

Holly Chen KUANGZHENG CPAS lian Chen

Jie Chen

JUNHE LAW OFFICE Jie Chen

SHANGHAI LINFANG CERTIFIED PUBLIC ACCOUNTANTS CO. LTD.

Jun Chen SHANGHAI CITY DEVELOPMENT LAW FIRM

Mingqing Chen JUNHE LAW OFFICE

Shijie Chen SHANGHAI CONSTRUCTION ENGINEERING MANAGEMENT CO. LTD.

Shuo Chen JIN MAO PARTNERS Summit F. Chen DENTONS CHINA Xiaofeng Chen BEIJING HUANZHONG & PARTNERS Xinping Chen

ZHÖNĞ LUN LAW FIRM Neelesh Datir

ALBIEA Yingjie Deng PU DONG LAW OFFICE

Michael Diaz Jr. DIAZ, REUS & TARG, LLP

Yuyuan Ding JUNHE LAW OFFICE, MEMBER OF LEX MUNDI

Zhitong Ding CREDIT REFERENCE CENTER OF PEOPLE'S BANK OF CHINA

Tony Dong KING & WOOD MALLESONS Aivin Du BOSS & YOUNG

ATTORNEYS-AT-LAW Lijing Du

JUNHE LAW OFFICE Yifeng Fang SHANGHAI LINFANG CERTIFIED PUBLIC ACCOUNTANTS CO. LTD.

Yuan Fang GENERAL ADMINISTRATION OF CUSTOMS

Herbert Fei Hongbo *PU DONG LAW OFFICE* Hui Fena

MIYUN DISTRICT MUNICIPAL MANAGEMENT COMMITTEE

Yandong Fon BEIJING HOSPITAL

Rorrym Gao ANGELA WANG & CO. Yuan Gao EAST & CONCORD PARTNERS

Xiangwen Ge JINGTIAN & GONGCHENG

Bing Gong Sherry Gong *HOGAN LOVELLS*

Feng Guan KING & WOOD MALLESONS

James Guan KING & WOOD MALLESONS Chun Guo

WALTON DESIGN & CONSULTING ENGINEERING

Li Han HARDEN, WELLS & SMITH

Shuquan He SHANGHAI UNIVERSITY Chen Heng EAST CHINA ENERGY

REGULATORY BUREAU

Zhang Hongyuan KING & WOOD MALLESONS Xuefei (Faye) Hou BMW CHINA AUTOMOTIVE TRADING LTD.

Jin Hu SHANGHAI MUNICIPAL REAL ESTATE REGISTRATION BUREAU

Ke Hu JINGTIAN & GONGCHENG Ziyan Huang JUNHE LAW OFFICE, MEMBER OF LEX MUNDI

Wilson Huo ZHONG LUN LAW FIRM

Hui li CHINA IPPR INTERNATIONAL ENGINEERING COMPANY LIMITED

Nuo Ji FANGDA PARTNERS

Haiyu Jiang ChinA IPPR INTERNATIONAL ENGINEERING COMPANY LIMITED

Liangdong Jiang BEIJING YONGLIAN WEIYE ELECTRICITY CONSTRUCTION COMPANY

Xinyan Jiang JINGTIAN & GONGCHENG

Xin Jin KING & WOOD MALLESONS

Zheyuan Jin SHANGHAI CITY

DEVELOPMENT LAW FIRM Yu Jingsi

BEIJING KANGDA LAW FIRM Tao Jingzhou

DECHERT LLP

Jiang Junlu KING & WOOD MALLESONS

He Keren ZHONG LUN LAW FIRM

Kenneth Kong LLINKS LAW OFFICES

Ioana Kraft EUROPEAN UNION CHAMBER OF COMMERCE IN CHINA Eunice Kuo

DELOITTE Kay Lau

ANGELA WANG & CO. Xiaoying Le

FANGDA PARTNERS Huixin (Fiona) Lee

WHITE & CASE

Zhèng Lee CENTRAL MILITARY COMMISSION ADMINISTRATION BUREAU

Jack Kai Lei KUNLUN LAW FIRM

Alex Li FANGDA PARTNERS

Audry Li ZHONG LUN LAW FIRM

Baojie Li BEIJING NEWST SECRETARY ACCOUNTING CO. LTD.

Bin Li CREDIT INFORMATION SYSTEM BUREAU, PEOPLE'S BANK OF CHINA

Chuan Li TIANJIN JINTONG CUSTOMS BROKER CO. LTD.

David (Dawei) Li STE INTERNATIONAL LOGISTICS CO. LTD.

Dingnan Li SHANGHAI LINFANG CERTIFIED PUBLIC ACCOUNTANTS CO. LTD. Juan Li CHINA INSTITUTE OF REAL ESTATE APPRAISERS AND AGENTS ACKNOWLEDGMENTS

Miles Ma

Xiao Mingwei

Matthew Mui

PWC CHINA

Jinlin Nan

Peter Ng

Lei Niu

Peng Pan

Wang Pei

MALLESONS

Rongqiang Peng

Xuanting Qi FANGDA PARTNERS

ZHONG LUN LAW FIRM

Dan Qiao BEIJING ZHONGRUIYUEHUA

TAX ADVISORY CO. LTD.

CHINA COUNCIL FOR

THE PROMOTION OF

DENTONS CHINA

INTERNATIONAL

Yan (Cindy) Ren

Cindy Rong

INTEL CHINA

Juan Shang

Liang Shao

Junjie Shi

Tina Shi

lian Sun

LANTAI PARTNERS

Hong (Helen) Shi

FANGDA PARTNERS

SHANGHAI JIAYOU ELECTRIC POWER CO.

MAYER BROWN JSM

Zhongchun Song

SHANGHAI CITY

Ruiqiu Song KING & WOOD MALLESONS

DEVELOPMENT LAW FIRM

MANAGEMENT CENTER,

NATIONAL ENERGY

JUNHE LAW OFFICE

Zhuochao Sun

ADMINISTRATION

Xiaobo Sun

OF CUSTOMS

Yufan Sun

ELECTRIC POWER RELIABILITY

GENERAL ADMINISTRATION

EAST-CONCORD PARTNERS

Wenxin (Crystal) Qu

LOGISTICS COMPANY

BEIJING BOYUEJINCHENG

ADP TIANJIN INTERNATIONAL

TRANSPORTATION CO. LTD.

SHANGHAI MUNICIPAL ELECTRIC POWER COMPANY

INTERNATIONAL TRADE

Anthony Qiao

Yang Oin

Frank Ou

PWC CHINA

Xiaochen Ni

FANGDA PARTNERS

SHANGHAI ECONOMIC AND

INFORMATION COMMISSION

ZHONG LUN LAW FIRM

EUROPEAN UNION CHAMBER

KINĞ & WOOD MALLESONS

BEIJING SHUNYI DISTRICT DEVELOPMENT AND REFORM

COMMISSION POWER OFFICE

OF COMMERCE IN CHINA

ZHONG LUN LAW FIRM

KING & WOOD AND

233

Qing Li JUNHE LAW OFFICE Rachel Li

ZHONG LUN LAW FIRM Raymond Li

SHANGHAI AMASSFREIGHT LOGISTIC CO. LTD.

Shuai Li JINKOPOWER CO. LTD.

Ying Li TIANJIN JINTONG CUSTOMS BROKER CO. LTD.

Zhi Qiang Li JIN MAO PARTNERS

Bixiao Li W&C LAW FIRM

Todd Liao MORGAN, LEWIS & BOCKIUS LLP

Lin Lin SHANGHAI XINGYA CUSTOMS BROKERS CO. LTD.

Meifeng Lin BEIJING GUANGDING LAW FIRM

Michael Lin PINSENT MASONS

Kuang Lingquing EAST & CONCORD PARTNERS

Ellen Liu MAYER BROWN JSM

Grace Liu RUSSELL BEDFORD HUA-ANDER CPAS—MEMBER OF RUSSELL REDEORD INTERNATIONAL

Jingtao Liu ZHONG LUN LAW FIRM

JUNHE LAW OFFICE,

JUNHE LAW OFFICE

MEMBER OF LEX MUNDI

KING & WOOD MALLESONS

KING & WOOD MALLESONS

INTERATIONAL TRADE CO. LTD.

CHANCE & BRIDGE PARTNERS

SHANGHAI XINGYA CUSTOMS

Nina Liu

Rui Liu

Shibo Liu

Tianren Liu

Yanvan Liu

Yunchun Liu

Lucy Lu

WHITE & CASE

KUNLUN LAW FIRM

Shao Hong Lu DENTONS CHINA

SHANGHAI ZHOUHE

Xiaomin Luo PENGYUAN CREDIT

SERVICES CO. LTD.

BROKERS CO. LTD.

JUNHE LAW OFFICE

Xiaofang Lu

Frank Luo

Peixin Luo

Sha Luo

Xin Luo

Hongli Ma

Keer Liu KING & WOOD MALLESONS Peng Tan FANGDA PARTNERS

Gongyuan Tang JUNZEJUN LAW OFFICES

Li Tang BEIJING JINCHENGTONGDA LAW FIRM

Thomas Tang JUNZEJUN LAW OFFICES

Xiuming Tao JUNZEJUN LAW OFFICES

Terence Tung MAYER BROWN JSM

Vivien Wei Tuo DENTONS CHINA

Angela Wang ANGELA WANG & CO.

Ariel Wang CHANCE & BRIDGE PARTNERS

Dora Wang MORGAN, LEWIS & BOCKIUS LLP

Guoqi Wang RUSSELL BEDFORD HUA-ANDER CPAS—MEMBER OF RUSSELL BEDFORD INTERNATIONAL

Hongyue Wang ZF CHASSIS SYSTEM (BEIJING) CO. LTD.

Jessica Wang J & BACH INTERNATIONAL LOGISTICS CO. LTD.

Jiannan Wang CHINA RAILWAY URBAN CONSTRUCTION GROUP CO. LTD.

Jinghua Wang JUNHE LAW OFFICE

Junwei Wang CHINA CONSTRUCTION THIRD ENGINEERING BUREAU CO I TD

Keke Wang *W&H*

Lian Wang SHANGHAI XINZHU REAL ESTATE CO. LTD.

Lihua Wang JUNHE LAW OFFICE

Lingqi Wang FANGDA PARTNERS

Rock Wang FANGDA PARTNERS

Shuning Wang JUNHE LAW OFFICE

Shutong Wang BEIJING ZHONGRUIYUEHUA TAX ADVISORY CO. LTD.

Sterling Wang SHANGHAI JUNTAI ENTERPRISE CONSULTANCY AND MANAGEMENT CO. LTD.

Thomas Wang BOSS & YOUNG ATTORNEYS-AT-LAW

Xiaolei Wang CREDIT REFERENCE CENTER OF PEOPLE'S BANK OF CHINA

Xuehua Wang BEIJING HUANZHONG & PARTNERS

Yufang Wang FANGDA PARTNERS

Xiaoyong Wáng BEIJING JINKE JINBI REAL ESTATE CO. LTD. Tan Weihong GUANTAO LAW FIRM Charles Wu GRANDALL LAW FIRM

Cheng Wu SHANGHAI AUTOMOBILE IMPORT & EXPORT CO. LTD.

Jiayin Wu BOSS & YOUNG ATTORNEYS-AT-LAW

Yanping Wu MANDO (BEIJING) AUTOMOTIVE CHASSIS SYSTEM CO. LTD.

Jin Xhexian ZHONG LUN LAW FIRM

Lily Xiao BOSS & YOUNG ATTORNEYS-AT-LAW

Lin Xiaoyu BEIJING ZHW LAW FIRM

Sun Xiaozhe GRANDALL LAW FIRM

Chengning Xie CC INTERNATIONAL CONSULTING LIMITED

Qiurong Xie ZHONG YIN LAW FIRM

Xiaosong Xie BEIJING HUANZHONG

& PARTNERS Xiaohong Xiong

PENGYUAN CREDIT SERVICES CO. LTD.

Bruce Xu KPMG ADVISORY (CHINA) LIMITED

Guojian Xu BOSS & YOUNG ATTORNEYS-AT-LAW

Hang Xu FANGDA PARTNERS

Jin Xu BEIJING JIANFANG WEIYE CONSTRUCTION ENGINEERING CO. LTD.

Joyce Xu ZHONG LUN LAW FIRM

Lisa Xu SHANGHAI GREATMICRO LOGISTICS TECHNOLOGY CO. LTD.

Yinghai Xu SINOTRANS SHANGHAI INTERNATIONAL FORWARDING CO. LTD

FORWARDING CO. LTD. Yuan Xu

SHANDONG STARMEN CO. LTD. Zhengbin Xu J & BACH INTERNATIONAL

LOGISTICS CO. LTD. Lily Yang SHANGHAI AMASSFREIGHT

LOGISTIC CO. LTD. Ming Yang BEIJING JINGDIAN ELECTRIC POWER ENGINEERING DESIGN CO. LTD. Qin Yang

KUNLUN LAW FIRM Tianyao Yang LEHMANBROWN

Xiaoya Yang BEIJING HYUNDAI MOTOR COMPANY Yu Ning Yang Yuan Yang

CREDIT REFERENCE CENTER OF PEOPLE'S BANK OF CHINA Yue Yang

ARCHITECTURAL DESIGN AND RESEARCH INSTITUTE OF TONGJI UNIVERSITY

Qiang Yao DONGBANG CHEMICAL (SHANGHAI) CO. LTD.

Xiuchao Yin DENTONS CHINA

Jun Ying SHANGHAI XINHAI CUSTOMS BROKERS COMPANY

Minjian You CO-EFFORT LAW FIRM

Chengzh Yu GRANDALL LAW FIRM

Hang Yu SIEMENS CHINA

Paula Yu GRANDALI LAW FIRM

Weifeng David Yu

Jianan Yuan JUNHE LAW OFFICE

Qiong Yuan JUNHE LAW OFFICE

Tony Zang SHANGHAI DAKING GLOBAL

LOGISTICS CO. LTD. Ming (Owen) Zhai

QINGDAO BONDEX LOGISTICS CO. LTD. Biao Zhang

Biao Zhang TIANJIN CHANNELTON LOGISTICS CO. LTD.

Gavin Zhang ZHONG LUN LAW FIRM

Jessica Zhang PWC CHINA

Jing Zhang SHANGHAI RECODE SUPPLY CHAIN MANAGEMENT CO. LTD.

Kitty Zhang PWC CHINA

Lei Zhang SHANGHAI AMASSFREIGHT LOGISTIC CO. LTD.

Tao (Tom) Zhang GENERAL ADMINISTRATION OF CUSTOMS

Xin Zhang GLOBAL LAW OFFICE

Yi Zhang KING & WOOD MALLESONS

> Young Zhang BEIJING XINHAI CUSTOMS CLEARANCE CO. LTD.

Zhengliang Zhang SHANGHAI ASIAN DEVELOPMENT INTERNATIONAL TRANSPORT PUDONG CO. LTD. (ADP)

Xingjian Zhao DIAZ, REUS & TARG, LLP

Fei Zheng JUNHE LAW OFFICE, MEMBER OF LEX MUNDI

Mei Zheng VOLKSWAGEN GROUP IMPORT (CHINA) CO. LTD. Chen Zhong ADMINISTRATION FOR INDUSTRY AND COMMERCE OF XICHENG DISTRICT (MOVABLE REGISTRATION) Aurora Barroso Charry

Claudia Benavides Galvis

PARRA RODRÍGUEZ

ABOGADOS SAS

BAKER MCKENZIE

REAL CARGA LTDA

REAL CARGA LTDA

Andres Bernal

Diana Bernal

Javier Blel Bitar

PWC COLOMBIA

MUÑOZ TAMAYO

POSSE HERRERA RUIZ

CAVELIER ABOGADOS

Omar Sebastián Cabrera

& ASOCIADOS

Martha Bonnet

PWC COLOMBIA

CAMACOL

Samuel Cano

JOSÉ LLOREDA

DE COMERCIO

Darío Cárdenas

Natalia Caroprese

САМАСНО & СО.

& CÁRDENAS

JOSÉ LLOREDA

Carlos Carvaial

JOSÉ LLOREDA

САМАСНО & СО.

CODENSA SA ESP

Elvin Chirivi

CAMACOL

Felipe Cuberos

Lyana De Luca

BAKER MCKENZIE

Javier Díaz Molina

DE COMERCIO

PHILIPPI PRIETOCARRIZOSA

FERRERO DU & URÍA

BRIGARD & URRUTIA,

MEMBER OF LEX MUNDI

ASOCIACIÓN NACIONAL

EXTERIOR—ANALDEX

DENTONS CÁRDENAS

BRIGARD & URRUTIA,

Luis Gallo Medina

GALLO MEDINA

Wilman Garzón

ABOGADOS SA

Juliana Gomez

CODENSA SA ESP

Paola Garzón Montes

GÓMEZ-PINZÓN ZULETA

PHILIPPI PRIETOCARRIZOSA

FERRERO DU & URÍA

& CÁRDENAS

Dagoberto Esquivia Agames

DIRECCIÓN DE IMPUESTOS

Y ADUANAS NACIONALES

Carlos Fradigue-Méndez

MEMBER OF LEX MUNDI

ABOGADOS ASOCIADOS

Juan Camilo Fandiño-Bravo

Maria Fernanda Diaz Chacon

Luis Miguel Carvajal

САМАСНО & СО.

Carolina Camacho

POSSE HERRERA RUIZ

Maria Paula Camacho

Juan Diego Cano Garcia

ASOCIACIÓN NACIONAL

EXTERIOR-ANAL DEX

DENTONS CÁRDENAS

Joe Ignacio Bonilla Gálvez

Juan Pablo Bonilla Sabogal

Junpeng Zhong ZHONG LUN LAW FIRM Fred Zhou

JLCD LAW

Rong Zhou JINTAI LAW FIRM Tian Lin Zhou

DENTONS CHINA

Wen Zhou BEIJING WEIHENG LAW FIRM Xiujuan Zhōu BEIJING CHAOYANG POWER INDUSTRIAL

DEVELOPMENT CO. LTD. Christina Zhu

HOGAN LOVELLS Kevin Zhu

DELOITTE

Kewei Zhu BEIJING ZHENGDONG ELECTRONIC POWER GROUP CO. LTD

Li Zhu GLOBAL LAW OFFICE

Ning Zhu CHANCE & BRIDGE PARTNERS

Simon Zhu SIMMONS & SIMMONS LLP

Weina Zhu *DENTONS CHINA* Wenhui Zhu

William 7hu

Chen Ziming

ENGINEERING

Delong Zou

Rov Zou

COMPANY LIMITED

JUNHE LAW OFFICE

HÓGAN LOVELLS

COLOMBIA

FINCE LTDA

Enrique Álvarez

JOSÉ LLOREDA

САМАСНО & СО.

Santiago Arango

САМАСНО & СО.

RUSSELL BEDFORD

INTERNATIONAL

ABOGADOS SA

Cesar Barajas

PARRA RODRÍGUEZ

Luis Alfredo Barragán

BRIGARD & URRUTIA,

Santiago Barrientos

PARRA RODRÍGUEZ

ABOGADOS SAS

MEMBER OF LEX MUNDI

ABOGADOS SAS

COLOMBIA—MEMBER OF RUSSELL BEDEORD

Patricia Arrázola-Bustillo

GÓMEZ-PINZÓN ZULETA

JOSÉ LLOREDA

PU DONG LAW OFFICE

CONSULTING CO. LTD.

SHANGHAI DAYAN INVESTMENT

CHINA IPPR INTERNATIONAL

FEDERACIÓN NACIONAL DE

CAFETEROS DE COLOMBIA

Alexandra Arbeláez Cardona

Giovanni Andres Gomez Camelo ASOCIACIÓN NACIONAL DE COMERCIO EXTERIOR—ANALDEX

Carlos Jair Gómez Guzmán PARRA RODRÍGUEZ ABOGADOS SAS

Hugo Gonzalez CAVELIER ABOGADOS

Sandra Liliana Gutiérrez RUSSELL BEDFORD COLOMBIA—MEMBER OF RUSSELL BEDFORD INTERNATIONAL

Santiago Gutiérrez JOSÉ LLOREDA CAMACHO & CO.

William Rene Gutierrez Oregon INSTITUTO COLOMBIANO AGROPECUARIO

Thomas Holguin BRIGARD & URRUTIA, MEMBER OF LEX MUNDI

Carlos Mario Lafaurie Escorce PWC COLOMBIA

Nubia Lamprea CODENSA SA ESP

Jorge Lara-Urbaneja LARA CONSULTORES

Margarita Llorente Carreño AMARILO SA

Ernesto López DENTONS CÁRDENAS & CÁRDENAS

William Marín PRODUCTOS FAMILIA

Alejandro Medina PHILIPPI PRIETOCARRIZOSA FERRERO DU & URÍA

Juan Camilo Medina Contreras PWC COLOMBIA

Juan Felipe Morales Acosta JOSÉ LLOREDA CAMACHO & CO.

Luis Gabriel Morcillo-Méndez BRIGARD & URRUTIA, MEMBER OF LEX MUNDI

Milton Ariel Moreno PWC COLOMBIA

Juan Carlos Moreno Peralta RODRÍGUEZ, RETAMOSO & ASOCIADOS SAS

Francisco Javier Morón López PARRA RODRÍGUEZ ABOGADOS SAS

Adriana Carolina Ospina Jiménez BRIGARD & URRUTIA, MEMBER OF LEX MUNDI

Juan Guillermo Otero Gonzalez BAKER MCKENZIE

Daniel Palomino Vieira PARRA RODRÍGUEZ ABOGADOS SAS

Daniel Pardo POSSE HERRERA RUIZ

Álvaro Parra PARRA RODRÍGUEZ ABOGADOS SAS

Daniela Carolina Pérez Mahecha PARRA RODRÍGUEZ ABOGADOS SAS Daniel Posse *POSSE HERRERA RUIZ* Maria Angelica Pulido

GÓMEZ-PINZÓN ZULETA ABOGADOS SA

Natalia Eugenia Quijano Uribe CODENSA SA ESP Alvaro Ramírez DENTONS CÁRDENAS

& CÁRDENAS Carlos Arturo Riaño

CONFECAMARAS Irma Isabel Rivera BRIGARD & URRUTIA, MEMBER OF LEX MUNDI

Cristina Robayo Herrera PARRA RODRÍGUEZ ABOGADOS SAS

Luis Carlos Robayo Higuera RUSSELL BEDFORD COLOMBIA—MEMBER OF RUSSELL BEDFORD INTERNATIONAL

Laura Rodriguez CAVELIER ABOGADOS

Adrián Rodríguez LEWIN & WILLS ABOGADOS

Bernardo Rodríguez Ossa PARRA RODRÍGUEZ ABOGADOS SAS

Liliana Rodríguez Retamoso RODRÍGUEZ, RETAMOSO & ASOCIADOS SAS

Sonia Elizabeth Rojas Izaquita GALLO MEDINA ABOGADOS ASOCIADOS

Ricardo Saldarriaga

CAMACHO & CO. Nader Samih PRODUCTOS FAMILIA

Paula Samper Salazar GÓMEZ-PINZÓN ZULETA ABOGADOS SA

ABOGADOS SA Felipe Sanclemente BAKER MCKENZIE

Raúl Alberto Suárez Arcila SUÁREZ ARCILA & ABOGADOS ASOCIADOS

Diana Talero SUPERINTENDENCY OF CORPORATION

Gustavo Tamayo Arango JOSÉ LLOREDA CAMACHO & CO.

Olga Viviana Tapias RUSSELL BEDFORD COLOMBIA—MEMBER OF RUSSELL BEDFORD INTERNATIONAL

Paola Tapiero TRADE LEADER

Faunier David Toro Heredia CODENSA SA ESP

Maria Alejandra Torres Castañeda GALLO MEDINA ABOGADOS ASOCIADOS

Natalia Tovar Ibagos EXPERIAN COLOMBIA SA

Nataly Traslaviña PARRA RODRÍGUEZ ABOGADOS SAS

Maria Camila Valdés GALLO MEDINA ABOGADOS ASOCIADOS Carolina Vargas Arévalo AGENCIA DE ADUANAS MIRCANA SA NIVEL 1

Daniel Vargas Umaña *EXPERIAN COLOMBIA SA* Frank Velandia

TECLOGIC LTDA Patricia Vergara

GÓMEZ-PINZÓN ZULETA ABOGADOS SA

Lilalba Vinasco INSTITUTO COLOMBIANO AGROPECUARIO

Alirio Virviescas NOTARÍA 41 DE BOGOTÁ

Claudia Vital PARRA RODRÍGUEZ ABOGADOS SAS

Alessandra Volpe GÓMEZ-PINZÓN ZULETA ABOGADOS SA

Valentina Wagner Gutierrez PARRA RODRÍGUEZ ABOGADOS SAS

Santiago Wills LEWIN & WILLS ABOGADOS

Adriana Zapata CAVELIER ABOGADOS

Natalia Zuleta DENTONS CÁRDENAS & CÁRDENAS

Ximena Zuleta DENTONS CÁRDENAS & CÁRDENAS

COMOROS

BANQUE CENTRALE DES COMORES

CABINET D'AVOCATS SAÏD IBRAHIM

Hilmy Aboud-Said COMORES CARGO INTERNATIONAL

Zainoudine Ahamada MINISTÈRE DE L'ÉCONOMIE FT DU COMMERCE

Aida Ahmed Yahaia I2A SOCIETE IMMOBILIERE DES COMORES

Moissi Ali ENERGIE COMOROS

Omar Said Allaoui ECDI

Mouzaoui Amroine MOUVEMENT DES ENTREPRENEURS COMORIENNES (MODEC)

Youssouf Ibn Ismael Aticki BARREAU DE MORONI

Assoumani Hassani MINISTÈRE DE L'ÉCONOMIE ET DU COMMERCE

Kabasse Ibrahima MINISTÈRE DE L'ÉCONOMIE ET DU COMMERCE

Haroussi Idrissa TRIBUNAL DE PREMIERE INSTANCE DE MORONI

Madiane Mohamed Issa CABINET D'AVOCAT BAHASSANI

Aïcham Itibar UCCIA—UNION DES CHAMBRES DE COMMERCE, D'INDUSTRIE, ET D'AGRICULTURE DES COMORES Ma-Nzeza (Donat) Mandiangu I M CONSULTING—COMORES ACKNOWLEDGMENTS

Jose Engbanda Mananga

CRÉATION D'ENTREPRISE

CABINET IRÉNÉE FALANKA

Aime Gustave Kabengele

GUICHET UNIQUE DE

Evariste Esimba

Irénée Falanka

Amisi Herady

GUICHET UNIQUE DE

CRÉATION D'ENTREPRISE

Lydie Isengingo Luanzo

BARREAU DE KINSHASA/

Joseph Kaboba Ilunga

DIRECTION GÉNÉRALE DES IMPÔTS (DGI), MINISTÈRE

Parfait-Didier Kabongo

NTN & PARTNERS SCRL

Baruch Kabuta Kapwa

Edouard Kalemdi Bighusa

Christian Kamyunze Manango

CABINET MATADI ET ASSOCIÉS

CABINET DETA-CHRIST

Eddy Kapepula Kanya AVOCAT

Alexis Kapongo PELESA AND ASSOCIATES

Donatien Kassevet Kalume

CABINET LUBALA & ASSOCIÉS

Pascal Katanga MINISTÈRE DES AFFAIRES

REGISTRE COMMERCE ET

Clement Kayambe Muza

Dominique Kazvumba

CABINET MASAMBA

Dieudonné Kfuma

Cvnthia Kikata

Laura Kokolo

COMEXAS

CABINET D'ÁVOCAT MUZA

CABINET KHUMA ET BEKOMBE

BANOUE CENTRALE DU CONGO

Alphonse Kitoko Gbede

SOCIÉTÉ D'EXPLOITATION

INTÉGRAL DU COMMERCE

Marc Kongomayi Mulumba

Phistian Kubangusu Makiese

DU GUICHET UNIQUE

EXTÉRIEUR (SEGUCE)

Beni Guy Komanda

SOCIÉTÉ NATIONALE

D'ELECTRICITÉ (SNEL)

CARINET MASAMBA

Fénelon Kyangaluka

SPÉCIALES (STS)

SOCIÉTÉ DE TECHNIQUES

CABINET DETA-CHRIST

Benoit Kapila

I AW FIRM

FONCIÈRES

Muzandu

SDV LOGISTICS

AXCESS-CONGO

Robert Katambu

Onezime Kaunda

CREDIT IMMOBILIER

CABINET NGALIEMA

Rene Kala Konga

KLAM & PARTNERS AVOCATS

KPMG

Nkole

MATETE

Ida Jiazet

DES FINANCES

Mukadi

235

Mohamed Maoulida AUDIT CONSEIL-INTERNATIONAL

Farahati Moussa MOUVEMENT DES ENTREPRENEURS COMORIENNES (MODEC)

Azad Mze CABINET D'AVOCATS MZE

Ibrahim A. Mzimba CABINET MZIMBA AVOCATS

Marco Raymond

Abdillah Mohamed Soihiri KILNIC SERVICES

Salimou Yahaya TRIBUNAL DE PREMIERE INSTANCE DE MORONI

CONGO, DEM. REP.

PWC Albert-Blaise Akoka DELOITTE RDC

Michel Alenda KLAM & PARTNERS AVOCATS

Dieudonne Asani Afangu SOCIÉTÉ NATIONALE D'ELECTRICITÉ (SNEL)

Urbain Babongeno HENNO LAW FIRM

Nathalie Banza

Carlos Banza Kabemba YAV & ASSOCIATES

Fernando Barbosa SOCIÉTÉ D'EXPLOITATION DU GUICHET UNIQUE INTÉGRAL DU COMMERCE EXTÉRIEUR (SEGUCE)

Romain Battajon DALDEWOLF

Jonathan Bononge ROCAT SARL

Guillaume Bononge Litobaka ROCAT SARL

Eric Bukasa SESANGA & ASSOCIÉS Claude Cherubala

CABINET CHIKURU & ASSOCIÉS

PELESA AND ASSOCIATES

Edmond Cibamba Diata

WAFWANA & ASSOCIÉS

Kankenga Daniel

CONSORTIUM DE

CABINET OWENGA

Claude Dipo

ET DE L'HABITAT

DES FINANCES

Prosper Djuma Bilali

CABINET MASAMBA

losé Meilleur Ekofo

DIRECTION GÉNÉRALE DES

IMPÔTS (DGI), MINISTÈRE

Holly Embonga Tomboli

CHIKURU & ASSOCIÉS

CABINET EMERY MUKENDI

CONSTRUCTION D'ELECTRICITÉ

ET MULTI SERVICE (COCEM)

Jacques Dibemba Tshimanga

MINISTÈRE DE L'URBANISME

VARCONN

Nicaise Chikuru

Munyiogwarha

Alain Cianyi

LAW FIRM

Levy Lendo M'Vangi GREENSTUDIO & PARTNERS

Patrick Lenge Kabwita COMMERCIAL COURT (TRIBUNAL DE COMMERCE DE KINSHASA/MATETE)

Jean-Marie Lepriya Molenge CABINET NGALIEMA

Desiré Likolo

Ilan Liongi Ilankaka CABINET MASAMBA

Guy Loando M.

Jean-Pierre Kevin Lofumbwa DELOITTE RDC

Faustin Lokuma Mbela

Emmanuel Lubala Mugisho CABINET LUBALA & ASSOCIÉS

Vital Lwanga Bizanbila CABINET VITAL LWANGA

Aubin Mabanza KLAM & PARTNERS AVOCATS

Béatrice Mabanza KLAM & PARTNERS AVOCATS

Ir. Adolphe Mabulena Massamba MINISTÈRE DE L'URBANISME

ET DE L'HABITAT Yves Madre

DELOITTE RDC

Serge Mangungu DHL GLOBAL

Ted Matunga BMCG

Blaise Mbatshi BMCG

Dominique Migisha TELECONSEIL CONGO

Marie-Thérèse Moanda KLAM & PARTNERS AVOCATS

Patou Monkinda Molanga PROCREDIT BANK

Dodo Mombo EGEC

Gerard Mugangu Kulimushi MINISTÈRE DES AFFAIRES FONCIÈRES

Céléstine Mukalay Kionde CABINET DU PRÉSIDENT DE LA RÉPUBLIQUE

Kinongo Mukemu CENTRE CONGOLAIS POUR LE DÉVELOPPEMENT DURABLE (CODED)

Kennedy-Pierre Mukendi-Mukepesha MINISTÈRE DE L'URBANISME ET DE L'HABITAT

Vaval Mukobo CABINET NGALIEMA

Eliance Muloji Wa Mbuyi CABINET NGALIEMA

Jean-Pierre Mulumba Mukengeshayi COMMERCIAL COURT (TRIBUNAL DE COMMERCE DE KINSHASA/MATETE)

Hilaire Mumvudi Mulangi MINISTÈRE DE L'URBANISME ET DE L'HABITAT

Kisolokele Mvete GUICHET UNIQUE DE CRÉATION D'ENTREPRISE Philippe Mvita Kabasele BANQUE CENTRALE DU CONGO Jean-Paul Mvuni Malanda CABINET NGALIEMA

Roger Dikuenda Mwamba DIRECTION GÉNÉRALE DES IMPÔTS (DGI), MINISTÈRE DES FINANCES

Nicaise Navanga

Matadi Nenga Gamanda CABINET MATADI ET ASSOCIÉS

Eric Ngabo Kalesh NTN & PARTNERS SCRL

Emmanuel Ngalamulume Kalala NTN & PARTNERS SCRL

Joseph Ngalamulume Lukalu CABINET YOKO ET ASSOCIÉS Zéphyrin Ngaliema Mukoko

CABINET NGALIEMA

Patrick Ngandu Ndjangu CABINET NGALIEMA

Felly Ngobila *KLAM & PARTNERS AVOCATS* Placide Nkala Basadilua

GUICHET UNIQUE DE CRÉATION D'ENTREPRISE Bernard Nsimba Bilandu

CABINET MASAMBA

Victorine Bibiche Nsimba Kilembe CABINET YOKO ET ASSOCIÉS

Tresor Nsuadi SOCIÉTÉ D'EXPLOITATION DU GUICHET UNIQUE INTÉGRAL DU COMMERCE EXTÉRIEUR (SEGUCE)

Papy Nzita Lendo *ATEE*

Abdoulaye G. Ouane KLAM & PARTNERS AVOCATS

Emile Lambert Owenga Odinga CABINET OWENGA

Destin Pelete LA GENERALE DE SERVICES LA FONTAINE

Joseph Plesers GTM

Xavier Pollet COMEXAS

Stephane Ramquet COMEXAS

Mike Sadek *ELICOM*

Freddy Mulamba Senene MULAMBA & ASSOCIATES LAW FIRM

Moise Tangala CABINET IRÉNÉE FALANKA

Bernard Tambagendite Tetaniaba SOCIÉTÉ NATIONALE D'ELECTRICITÉ (SNEL)

Patience Tombola GREENSTUDIO & PARTNERS

William Tsasa KLAM & PARTNERS AVOCATS Christian Tshibanda Mulunda

NTN & PARTNERS SCRL Antoine Tshibuabua Mbuyi

SOCIÉTÉ NATIONALE D'ELECTRICITÉ (SNEL) Dieudonné Tshibum Mbaz DIRECTION GÉNÉRALE DES IMPÔTS (DGI), MINISTÈRE DES FINANCES

Arthur Beyako Tukebele SOCIÉTÉ NATIONALE D'ELECTRICITÉ (SNEL)

Seraphin Umba YAV & ASSOCIATES

Albert Wumba ASPEN CONGO

Pierre Dieudonne Yansenga Lumeka CABINET YOKO ET ASSOCIÉS

CONGO, REP.

FRANCK EXPORT CONGO Elisabeth Ajamen BEAC SIÈGE

Patrice Bazolo PWC

> Prosper Bizitou PWC

Alexis Debi *PWC*

Lydie Diawara SNE (SOCIÉTÉ NATIONALE D'ELECTRICITÉ)

Mathias Essereke CABINET D'AVOCATS MATHIAS ESSEREKE

Joe Pépin Foundoux

Alexis Vincent Gomes CABINET D'AVOCATS GOMES Moïse Kokolo

PWC Christian Eric Locko BRUDEY, ONDZIEL GNELENGA, LOCKO CABINET D'AVOCATS

Jean-Pierre Kevin Lofumbwa DELOITTE RDC

Salomon Louboula *ETUDE NOTARIALE LOUBOULA* Felix Makosso Lassi

CABINET NOTARIAL LASSI Jay Makoundou

PŴC

Thierry Mamimoue CABINET D'AVOCATS GOMES Ado Patricia Marlene Matissa

CABINET NOTARIAL MATISSA Benic Mbanwie Sarr

PWC Francoise Mbongo

CABINET MBONGO Firmin Moukenque

CABINET MOUKENGUE

MINISTÈRE DE LA CONSTRUCTION, DE L'URBANISME, DE LA VILLE ET DU CADRE DE VIE

Esther Nanette Note CHAMBRE DES NOTAIRES DU CONGO

Aimé Pambou BOLLORÉ TRANSPORTS & LOGISTIQUES

Andre François Quenum CABINET ANDRE FRANCOIS QUENUM Arielle Razafimahefa JOHN W. FFOOKS & CO. Alain Vdbrigghe COPLOM

Jean Jacques Youlou Volana Sandra Zakariasy

JOHN W. FFOOKS & CO. Alpha Zinga Moko PWC Kattia Madrigal Hernández

CÁMARA COSTARRICENSE

DE LA CONSTRUCCIÓN

Johan Mena Cubero

INSTITUTO NACIONAL DE

VIVIENDA Y LIRRANISMO

Andrés Mercado Castro

GESTORÍA DE DESARROLLO

Eduardo Montoya Solano

SUPERINTENDENCIA GENERAL

DE ENTIDADES FINANCIERAS

EXPERTIS GHP ABOGADOS

OLLER AROGADOS

OLLER AROGADOS

INMOBILIARIO GDI SA

PROYECTOS ICC SA

Ana Cristina Mora

Juan Manuel Mora

RE&R ARAGADOS

Ricardo Murillo

Cecilia Naranjo

Juan Carlos Navarro

OLLER AROGADOS

TRANSMARES COSTA RICA

EXPERTIS GHP ABOGADOS

LEX COUNSEL

Pedro Oller

Mauricio París

Natasha Perez

Roger Petersen

P LAW GROUP

Mario Rodriguez

Karla Rojas

LEX COUNSEL

Mauricio Salas

BLP ABOGADOS

BLP ABOGADOS

Julia Sánchez

Luis Sánchez

OF LEX MUNDI

LEX COUNSEL

Alonso Vargas

Eugenio Vargas

Marianela Vargas

PWC COSTA RICA

OLLER ABOGADOS

Rodrigo Zapata

Jonathan Villegas Alvarado

GESTORÍA DE DESARROLLO

INMOBILIARIO GDI SA

Guillermo Emilio Zúñiga

EXPERTIS GHP ABOGADOS

Abril Villegas

SOCIACO

González

LEXINCORP

Luis Sibaja

I EXINCORP

LEXINCORP

Alberto Salas Salinas

FACIO & CAÑAS, MEMBER

Alvaro Quesada Loría

AGUILAR CASTILLO LOVE

TRANSMARES COSTA RICA

GESTORÍA DE DESARROLLO

Juliana Salamanca Valderrama

BDG BUILDING PROJECTS SA

INMOBILIARIO GDI SA

Miguel Ruiz Herrera

LEXINCORP

SOCIACO

Mario Miranda

Jaime Molina

Pamela Meza

COSTA RICA

BATALLA SALTO LUNA TRANSUNION

Luis Acuna

ASESORES LEGALES EN PROPIEDAD INDUSTRIAL

Mariana Alfaro CORDERO & CORDERO ABOGADOS

Paula Amador PWC COSTA RICA

Arnoldo André LEXINCORP

Carlos Arias OLLER ABOGADOS

PWC COSTA RICA

RIP AROGADOS

Juan Carreras

LEX COUNSEL

ASÉIUR

Luis Diego Barahona

Alejandro Bettoni Traube

Eduardo Calderón-Odio

G LOGISTICS COSTA RICA SA

Giorginella Carranza

Sofia Carreras Nunez

OLLER ABOGADOS

Adriana Castro

BLP ABOGADOS

SOCIACO

Margot Chinchilla

Alejandra Dobles

PRÓYECTOS ICC SA

OLLER ABOGADOS

Irene Fernández

LEX COUNSEL

Nancy Flores

ASEJUR

Roberto Esquivel Cerdas

Dieter Gallop Fernández

Miquel Golcher Valverde

COLEGIO DE INGENIEROS

Karla González-Bolaños

Paola Gutiérrez Mora

Mario Gutiérrez Quintero

COLEGIO DE INGENIEROS

Randall Zamora Hidalgo

Elvis Jiménez Gutiérrez

SUPERINTENDENCIA GENERAL

DE ENTIDADES FINANCIERAS

ELECTRICISTAS, MECÁNICOS

E INDUSTRIALES

BLP ABOGADOS

LEX COUNSEL

LEX COUNSEL

Mario Guzman

DESAROLLOS EVJ

lorge Hernández

E INDUSTRIALES

COSTA RICA ABC

ELECTRICISTAS, MECÁNICOS

G LOGISTICS COSTA RICA SA

Carlos Araya CENTRAL LAW—QUIROS ABOGADOS Jafet Zúñiga Salas SUPERINTENDENCIA GENERAL DE ENTIDADES FINANCIERAS

CÔTE D'IVOIRE

BARRY CALLEBAUT

BCEAO CABINET EXPERTISES

CREDITINFO VOLO EACOCE SARL

EOLIS

MINISTÈRE DE L'AGRICULTURE ET DU DÉVELOPPEMENT RURAL SABKA

SACO

Narcisse Aka COUR COMMUNE DE JUSTICE ET D'ARBITRAGE (CCJA) DE L'OHADA

Alice Anthony Diomande CABINET FADÍGA, KACOUTIÉ & ANTHONY DIOMANDE

Me Bah Ibrahima Bemba IFX WAY

Alexandre Bairo KSK SOCIÉTÉ D'AVOCATS

Francoise Mariame Bedie GROUPEMENT PROFESSIONNEL DES EXPORTATEURS DE CAFÉ ET DE CACAO

Abou Berte TIFRI

Binde Binde AFRICA TRANS-LOGISTICS INTERNATIONAL

Liliane Boa DFI OITTE

Joseph Bonlong AUDI-CI

Michel Kizito Brizoua-Bi ASSOCIATION DES CABINETS D'AVOCATS D'AFFARIES AFRICAINS

Kacou Jean Brou TRIBUNAL DE COMMERCE ABIDJAN

Lassiney Kathann Camara CLK AVOCATS

Thierry Court TIFRI

Arsène Dablé SCPA DOGUÉ-ABBÉ YAO & ASSOCIÉS

Mireille Debrimou CABINET FIDECA

Zirignon Constant Delbe MINISTÈRE DE L'AGRICULTURE ET DU DÉVELOPPEMENT RURAL

Albert Diadhiou COCOA TRADE IVOIRE

Assiata Diakité ZEF SÉCURITÉ

Cheick Diop CABINET DU DOCTEUR CHEICK DIOP AVOCATS

Yolande Doukoure Séhinabou DSY ARCHITECTE

Dorothée K. Dreesen ETUDE MAÎTRE DREESEN

Salomon Ekra NESTLE (COTE D'IVOIRE)

JOHN W. FFOOKS & CO. Zinda Sawadogo KSK SOCIÉTÉ D'AVOCATS

Esmel Emmanuel Essis Wanvague Sekongo SNATP GROUP CÔTE D'IVOIRE-CEPICI

GUICHET UNIQUE DE

I 'INVESTISSEMENT EN

GUICHET UNIQUE DE

L'INVESTISSEMENT EN

CÔTE D'IVOIRE-CEPICI

Claude-Andrée Groga

CABINET JEAN-FRANÇOIS

Ramatou Fall

CHAUVEAU

Barnabe Kabore

Sylvestre Kipre

Noël Koffi

ĆARINET PLURIEX CI

Angaman Koaudio

KSK SOCIÉTÉ D'AVOCATS

CABINET NOËL Y. KOFEL

Yocoli Grâce Konan

SCPA DOGUÉ-ABBÉ

CABINET D'AVOCATS

ADIARATOU KONE

ETUDE DE MAÎTRE

KONE MAHOUA

Youssouf Koné

GROUPEMENT PROFESSIONNEL

ORAKYZEMA ARCHITECTOURA

DES EXPORTATEURS DE

CAFÉ ET DE CACAO

Antoine Koné Yoha

Marc Arthur Kouacou

Beni Ngouan Kouame SITRAV SARL

PWC CÔTE D'IVOIRE

KSK SOCIÉTÉ D'AVOCATS

KSK SOCIÉTÉ D'AVOCATS

MOUVEMENT DES PETITES

Desire Racine M'Bengue

ET MOYENNES ENTREPRISES

Blaise Kouassi Kouadio

MAZARS CI

Gilles Kouamé

David Kouassi

SIFI D

DELOITTE

Marylene Kouassi

Micheline Koudou

Roger Laubhouet

DE CÔTE D'IVOIRE

ATELIER M-RAUD

Roger M'Bengue

ATELIER M-RĂUD

Djimasna N'Doningar

COUR COMMUNE DE

(CCJA) DE L'OHADA

Georges N'Goan CABINET N'GOAN,

Isabelle Niamkev

Madou Ouattara

COCOA TRADE IVOIRE

Sandra Andrianina

CLK AVOCATS

Deborah Paint

Rakotomalala

TIFRI

ASMAN & ASSOCIÉS

ILISTICE ET D'ARRITRAGE

Franck Lokrou

CONDICAE

YAO & ASSOCIÉS

Adiaratou Kone

Mahoua Kone

Isabelle Sokolo-Boni BILE-AKA, BRIZOUA-BI & ASSOCIÉS

Mamadou Sylla LABORATOIRE DU BATIMENT ET DES TRAVAUX PUBLICS

Gwénaelle Teruin CARINET IFAN-FRANCOIS CHAUVEAU

Koffi Noël Yao CARINET YZAS BAKER TILLY

Volana Sandra Zakariasy IOHN W. FFOOKS & CO.

Seydou Zerbo SCPA DOGUÉ-ABBÉ YAO & ASSOCIÉS

CROATIA

HEP DISTRIBUTION SYSTEM OPERATOR I TD

PWC CROATIA Ivona Andelovic

ODVJETNIČKO DRUŠTVO GLINSKA & MIŠKOVIĆ D.O.O.

Škugor Ante LAW FIRM BOŽIĆ, ILIĆ, ŽAJA AND PARTNERS LTD.

Luka Antunovic LAW OFFICE IVAN ŽUPAN AND MELITA BABIĆ

Andrea August AGENCY FOR INVESTMENTS

AND COMPETITIVENESS Zoran Avramović MINISTRY OF JUSTICE

Petra Balaž ČAČIĆ & PARTNERS LAW FIRM

Hrvoie Bardek BARDEK, LISAC, MUŠEC, SKOKO D.O.O. IN COOPERATION WITH CMS REICHROHRWIG HAINZ RECHTSANWÄLTE GMBH

Mariia Bartoluci LAW FIRM LEKO I PARTNERI

Bojan Bizic FIŃA

Zoran Bohaček CROATIAN BANKING ASSOCIATION

Martina Bosak LAW FIRM LEKO I PARTNERI

Željka Bregeš COMMERCIAL COURT

Dalibor Briski **GRANT THORNTON**

Mijo Brković HROK D.O.O.

Rajka Bunjevac CROATIAN CHAMBER OF ARCHITECTS

Belinda Čačić ČAČIĆ & PARTNERS LAW FIRM

Danijel Cajkovac MINISTRY OF FINANCE TAX ADMINISTRATION

Biserka Čmrlec-Kišić CROATIAN NOTARIES CHAMBER

Eva Cotman LOTUS ARCHITECTI

Iva Crnogorac DIVJAK, TOPIĆ & BAHTIJAREVIĆ Ivan Ćuk **VUKMIR & ASOCIATES**

Saša Divjak DIVJAK, TOPIĆ & BAHTIJAREVIĆ

Luka Dorotic MADIRAZZA & PARTNERS

Mladen Dragičević LAW FIRM DRAGIČEVIĆ & PARTNERS

Mirta Dusparić CROATIAN BANK FOR RECONSTRUCTION AND

DEVELOPMENT Božidar Feldman

MATIC, FELDMAN & HERMAN LAW FIRM

Miroslav Filipovic ARHITEKTI FILIPOVIC

Ivan Franc ZAGORJE-TEHNOBETON D.D.

Mirela Fučkar MINISTRY OF JUSTICE Tomislava Furčić LAW OFFICE FURCIC

lvan Gjurgjan GJURGJAN & ŠRIBAR RADIĆ LAW FIRM

Marta Glasnovic EY SAVIFTOVANIE D.O.O.

Dino Gliha ČAČIĆ & PARTNERS LAW FIRM Krešimir Golubić GOLMAX D O O

Anja Grbeš MÁCEŠIĆ & PARTNERS LTD.

lva Grgić BARDEK, LISAC, MUŠEC, SKOKO D.O.O. IN COOPERATION WITH CMS REICHROHRWIG HAINZ RECHTSANWÄLTE GMBH

Sonja Herceg CROATIAN BANK FOR RECONSTRUCTION AND DEVELOPMENT

Sandra Hutter CROATIAN ENERGY REGULATORY AGENCY

Branimir Iveković IVEKOVIĆ LAW OFFICE

Tina Jakupak COMMERCIAL COURT

Irina Jelčić HANŽEKOVIĆ & PARTNERS LTD., MEMBER OF LEX MUNDI

Tamara Jelić Kazić ODVJETNIČKO DRUŠTVO BARDEK, LISAC, MUŠEC, SKOKO D.O.O. IN COOPERATION WITH CMS

REICH-ROHRWIG HAINZ Zofi Jeric AZ PROJEKT

Maja Josipovic ZAGREB COMMERCIAL COURT Saša Jovičić

WOLF THEISS Ana Junaković

LAKTIC & PARTNERS LAW FIRM LTD. Doroteja Jurcic

LAW FIRM DRAGIČEVIĆ & PARTNERS

Josipa Jurčić PRÁLJAK & SVIĆ Tena lurišić ODVJETNIČKO DRUŠTVO GUNSKA & ΜΙŠΚΟΛΙĆ D O O

ACKNOWLEDGMENTS

237

Petra Jurković Mutabžija CROATIAN BANK FOR RECONSTRUCTION AND DEVELOPMENT

Andrijana Kastelan ŽURIĆ I PARTNERI D.O.O.

Irina Konjic MINISTRY OF FINANCE, TAX ADMINISTRATION

Linda Križić DIVJAK, TOPIĆ & BAHTIJAREVIĆ

Anita Krizmanić MACESIC & PARTNERS LTD.

Ivan Krnic PRALJAK & SVIĆ

Ivan Kusalić LAW OFFICE IVAN KUSALIĆ

Dubravka Lacković BARDEK, LISAC, MUŠEC, SKOKO D.O.O. IN COOPERATION WITH CMS REICHROHRWIG HAINZ RECHTSANWÄLTE GMBH

Dinko Lauš LAURA D.O.O.

Sandra Lauš LAURA D.O.O.

Ana Lubura

Miran Mačešić

Josip Madirazza

Mihaela Malenica

Ivan S. Maleš

Ivana Manovelo

STATE GEODETIC

ADMINISTRATION

Josip Martinić

WOLF THEISS

Daniiel Meštrić

VARAŽDIN COUNTY

AND PARTNERS LTD.

AND PARTNERS LTD.

FINANCIAL AGENCY-

HITRO.HR CENTER

Branka Niemann

ECOVIS

Jelena Orlic

WOLF THEISS

Filip Milak

Andrea Mršić

Zeljana Muslim

Tin Matić

Danko Markovinović

Ivan Ljubic CROATIAN CHAMBER OF ARCHITECTS

GARK KONZALTING D.O.O.

MACESIC & PARTNERS LTD.

MADIRAZZA & PARTNERS

ODVJETNIČKO DRUŠTVO

VIDAN ATTORNEYS-AT-LAW

GLINSKA & MIŠKOVIĆ D.O.O.

MAĆEŠIĆ & PARTNERS LTD.

Ivana Markovinovic Zunko

TIN MATIĆ LAW OFFICE

Ema Menđušić Škugor

VEDRIŠ & PARTNERS LAW FIRM

DIVJAK, TOPIĆ & BAHTIJAREVIĆ

Fran Mihaljević LAW FIRM BOŽIĆ, ILIĆ, ŽAJA

CROATIAN NOTARIES CHAMBER

LAW FIRM BOŽIĆ, ILIĆ, ŽAJA

Ivan Branimir Pavicic BDV LEGAL

Andrea Pavlek GJURGJAN & ŠRIBAR RADIĆ LAW FIRM

Tomislav Pedišić VUKMIR & ASOCIATES

Josip Peric LAW FIRM BOŽIĆ, ILIĆ, ŽAJA AND PARTNERS I TD

Tatjana Pinhak MINISTRY OF JUSTICE

Ivan Pižeta ŠAVORIĆ & PARTNERS

Miroslav Plašćar ŽURIĆ I PARTNERI D.O.O.

Igor Poljanić ŠAVORIĆ & PARTNERS

Lucija Popov CROATIAN NOTARIES CHAMBER

Branimir Puskarić KORPER & PARTNERI LAW FIRM

Hrvoje Radić GJURGJAN & ŠRIBAR RADIĆ LAW FIRM

Sanja Rodek LAW FIRM LEKO I PARTNERI

Luka Salar ODVJETNIČKO DRUŠTVO GLINSKA & MIŠKOVIĆ D.O.O. Boris Šavorić

ŠAVORIĆ & PARTNERS

Zvonko Sedmak MINISTRY OF FINANCE, TAX ADMINISTRATION

Slaven Šego ŠEGO LAW OFFICE

Zvonimir Sever CROATIAN CHAMBER OF CIVIL ENGINEERS

Katarina Simac ODVJETNIČKO DRUŠTVO GLINSKA & MIŠKOVIĆ D.O.O.

Dušanka Šimunović CROATIAN CHAMBER OF ARCHITECTS

Ana-Marija Skoko BARDEK, LISAC, MUŠEC, SKOKO D.O.O. IN COOPERATION WITH CMS REICHROHRWIG HAINZ REICHRSANWÄLTE GMBH

Valentina Šokec KORPER & PARTNERI LAW FIRM

Alan Soric ALAN SORIC & ALEKSANDRA TOMEKOVIC DUNDA LAW OFFICE

Morena Šoštarić GJURGJAN & ŠRIBAR RADIĆ LAW FIRM

Gordana Spehar Hafizovic MINISTRY OF CONSTRUCTION AND PHYSICAL PLANNING

Irena Šribar Radić GJURGJAN & ŠRIBAR RADIĆ LAW FIRM

Bernardica Stipic MINISTRY OF FINANCE, TAX ADMINISTRATION

Jana Štrangarević ČAČIĆ & PARTNERS LAW FIRM

Vatroslav Subotic MINISTRY OF LABOUR AND PENSION SYSTEM Ivana Sučević-Sorić *MELIN* Goranka Šumonja Laktić

LAKTIC & PARTNERS LAW FIRM LTD. Marin Svić

PRALJAK & SVIĆ Tin Težak

MADIRAZZA & PARTNERS

Branko Toncic CARGO PARTNERS—ABC EUROPEAN AIR & SEA CARGO Luka Urbac

ODVJETNIČKO DRUŠTVO GLINSKA & MIŠKOVIĆ D.O.O. Hrvoje Vidan

VIDAN ATTORNEYS-AT-LAW Matea Vidiak

LAW FIRM LEKO I PARTNERI

MINISTRY OF JUSTICE

Mario Vrdoljak WOLE THEISS

Laurenz Vuchetich

BDV LEGAL Marin Vuković

DIVJAK, TOPIĆ & BAHTIJAREVIĆ Petar Živković

DIVJAK, TOPIĆ & BAHTIJAREVIĆ Jelena Zjacic MAĆEŠIĆ & PARTNERS LTD.

Bosiljko Zlopaša CUSTOMS DIRECTORATE OF CROATIA

Andrej Žmikić DIVJAK, TOPIĆ & BAHTIJAREVIĆ LAW FIRM

Ivan Zornada WOLF THEISS Anamaria Zuvanic ODVJETNIČKO DRUŠTVO GLINSKA & MIŠKOVIĆ D.O.O.

CYPRUS

P.G. ECONOMIDES & CO. LIMITED

PAPAPHILIPPOU & CO. ADVOCATES AND LEGAL CONSULTANTS

Achilleas Amvrosiou ARTEMIS BANK INFORMATION SYSTEMS LTD.

Andreas Andreou CYPRUS GLOBAL LOGISTICS Marios Andreou

PWC CYPRUS Chrvso Antoniou

ALEXANDROS ECONOMOU LLC Ioannis Antoniou

Ioanna Apostolidou MINISTRY OF FINANCE, TAX DEPARTMENT

Katia Argyridou PWC CYPRUS

Anita Boyadjian INFOCREDIT GROUP LTD. Georgia P. Charalambous

DELOITTE Harry S. Charalambous KPMG

Hadjinicolaou Christina MINISTRY OF FINANCE, TAX DEPARTMENT Antonis Christodoulides PWC CYPRUS

Constantinos Christofides

Christiana Christou SOCIAL INSURANCE SERVICES, MINISTRY OF LABOUR, WELFARE AND SOCIAL INSURANCE

Kypros Chrysostomides DR. K. CHRYSOSTOMIDES & CO. LLC

Chryso Dekatris DR. K. CHRYSOSTOMIDES & CO. LLC

Achilleas Demetriades LELLOS P. DEMETRIADES LAW OFFICE LLC

Chrysses Demetriades CHRYSSES DEMETRIADES & CO. LLC

Eleni Droussioti DR. K. CHRYSOSTOMIDES & CO. LLC

Alexandros Economou ALEXANDROS ECONOMOU LLC

Lefteris S. Eleftheriou CYPRUS INVESTMENT PROMOTION AGENCY

Anna Fantarou MINISTRY OF FINANCE, TAX DEPARTMENT

Elena Frixou ARTEMIS BANK INFORMATION SYSTEMS LTD.

Phedra Gregoriou MINISTRY OF JUSTICE AND PUBLIC ORDER

Michael Grekas KPMG

Marios Hadjigavriel ANTIS TRIANTAFYLLIDES & SONS LLC

Costas Hadjimarcou LEPTOS ESTATES

Andreas Ioannides ELECTRICITY AUTHORITY OF CYPRUS

Elena Ioannides DR. K. CHRYSOSTOMIDES & CO. LLC

Eleftheria Ioannou MINISTRY OF ENERGY, COMMERCE, INDUSTRY AND TOURISM

Georgios Karrotsakis INSOLVENCY SERVICE, DEPARTMENT OF REGISTRAR OF COMPANIES AND OFFICIAL RECEIVER

Christia-Lydia Kastellani DR. K. CHRYSOSTOMIDES & CO. LLC

Maria Katsikidou ALEXANDROS ECONOMOU LLC

Harris Kleanthous DELOITTE

Spyros G. Kokkinos DEPARTMENT OF REGISTRAR OF COMPANIES AND OFFICIAL RECEIVER

Christina Kotsapa ANTIS TRIANTAFYLLIDES & SONS LLC

Kyriacos Kouros MINISTRY OF INTERIOR— TECHNICAL SERVICES Theodoros Kringou FIRST CYPRUS CREDIT BUREAU Georgia Theodorou

Stelios Triantafyllides

Vasiliki Triantafyllides

OFFICIAL RECEIVER

TAX DEPARTMENT

Chrysilios Vassiliou

DELOITTE

& SONS LLC

Vasos Yiazos

& SONS LLC

KPMG ČESKÁ

Jan Andruško

WHITE & CASE

SCHOENHERR

Lukáš Balada

Libor Basl

Jan Beres

Rudolf Bicek

SCHOENHERR

Matyas Bokuvka

WHITE & CASE

David Borkovec

David Bujgl

Jan Capek

Jiří Chejn

Pavel Cirek

Vladimír Čížek

GLATZOVÁ & CO

Martin Dančišin

GLATZOVÁ & CO.

Kamila Daňková

Pavel Dejl KOCIÁN ŠOLC BALAŠTÍK,

ADVOKÁTNÍ KANCELÁŘ, S.R.O.

WHITE & CASE

SCHOENHERR

Jiří Culka

Ivan Chalupa

EΥ

PWC CZECH REPUBLIC

ADVOKÁTNÍ KANCELÁŘ

ADVOKÁTNÍ KANCELÁŘ

ADVOKÁTNÍ KANCELÁŘ

Denisa Assefová

BAKER MCKENZIE

Tomáš Běhounek

BNT ATTORNEYS-AT-LAW

KOCIÁN ŠOLC BALAŠTÍK,

ADVOKÁTNÍ KANCELÁŘ, S.R.O.

SQUIRE PATTON BOGGS V.O.S.

SQUIRE PATTON BOGGS V.O.S.

SQUIRE PATTON BOGGS V.O.S.

ENERGY REGULATOR OFFICE

MUNICIPALITY OF PRAGUE 1,

TRADE LICENSING DEPARTMENT

REPUBLIKA, S.R.O.

Andrie Tsima MINISTRY OF FINANCE,

Christiana Vassiliou Miliou

ANTIS TRIANTAFYLLIDES

MINISTRY OF INTERIOR-

ANTIS TRIANTAFYLLIDES

TECHNICAL SERVICES

Olga-Maria Zenon

CZECH REPUBLIC

ANTIS TRIANTAFYLLIDES

Tryfonas Tryfonos DEPARTMENT OF REGISTRAR OF COMPANIES AND

ANTIS TRIANTAFYLLIDES

PWC CYPRUS

& SONS LLC

& SONS LLC

Nicholas Ktenas ELIAS NEOCLEOUS & CO. LLC

Andrie Kypridemou INSOLVENCY SERVICE, DEPARTMENT OF REGISTRAR OF COMPANIES AND OFFICIAL RECEIVER

Maria Kyriacou ELIAS NEOCLEOUS & CO. LLC

Olga Lambrou MOUAIMIS & MOUAIMIS LLC

Andreas Lelekis CHRYSSES DEMETRIADES & CO. LLC

Margarita Liasi *KPMG*

Antonis Loizou ANTONIS LOIZOU & ASSOCIATES

Achilleas Malliotis ELIAS NEOCLEOUS & CO. LLC

Michalis Marcou ELECTRICITY AUTHORITY OF CYPRUS

George V. Markides KPMG

Pieris M. Markou DELOITTE

Zoe Mina DELOITTE

Efrosini Monou ELIAS NEOCLEOUS & CO. LLC

Varnavas Nicolaou

Georgios Papadopoulos

Christos Papamarkides

Andriana Patsalosavvi

MINISTRY OF INTERIOR-TECHNICAL SERVICES

CYPRUS STOCK EXCHANGE

LELLOS P. DEMETRIADES

Chrysilios Pelekanos

PWC CYPRUS

Ioanna Petrou

PWC CYPRUS

Maria Petsa

Haris Satsias

Louiza Shiali

PWC CYPRUS

& SONS LLC

LAW OFFICE LLC

Ioanna Siammouti

Eliza Stasopoulou

Stefanos Stefani

Athina Stephanou

TAX DEPARTMENT

Electra Theodorou

Anna Stylianou

SYSTEMS LTD.

MINISTRY OF FINANCE.

ARTEMIS BANK INFORMATION

ALEXANDROS ECONOMOU LLC

ANTIS TRIANTAFYLLIDES

CYPRUS STOCK EXCHANGE

GENESIS LOGISTICS LTD.

M. ELIADES & PARTNERS LLC

PWC CYPRUS

DEL OITTE

Michalis Mouaimis MOUAIMIS & MOUAIMIS LLC

Panayotis Mouaimis Mouaimis & Mouaimis II C Svatava Dokoupilova CZECH OFFICE FOR SURVEYING, MAPPING AND CADASTRE

Kristýna Domokošová WHITE & CASE

Tereza Dosedělová DVOŘÁK HAGER & PARTNERS

Dagmar Dubecka KOCIÁN ŠOLC BALAŠTÍK, ADVOKÁTNÍ KANCELÁŘ, S.R.O.

Jiří Dvořák GRANT THORNTON ADVISORY

Tereza Erényi PRK PARTNERS S.R.O. ADVOKÁTNÍ KANCELÁŘ, MEMBER OF LEX MUNDI

Vojtěch Faltus DVOŘÁK HAGER & PARTNERS

Eva Gebhartová WHITE & CASE

Mirjana Gray WHITE & CASF

Michal Hanko BUBNIK, MYSLIL & PARTNERS

Marie Hasíková

Martin Hofman CRIF—CZECH CREDIT BURFAU AS

Vít Horáček LEGALITÉ ADVOKÁTNÍ KANCELÁŘ S.R.O.

Ondřej Hromádko MUNICIPALITY OF PRAGUE 1, TRADE LICENSING DEPARTMENT

David Ilczyszyn WHITE & CASE

Ivo Janda WHITE & CASE

Juraj Juhás GLATZOVÁ & CO.

Ludvik Juřička HAVEL & PARTNERS S.R.O., ADVOKÁTNÍ KANCELÁŘ

Lucie Kačerová KOCIÁN ŠOLC BALAŠTÍK, ADVOKÁTNÍ KANCELÁŘ, S.R.O.

Petr Kalensky WHITE & CASE

Jan Klas CZECH ASSOCIATION OF ENERGY SECTOR EMPLOYERS Martina Kneiflová

EY Jan Kovar

CRIF—CZECH CREDIT BUREAU AS

Jan Krampera DVOŘÁK HAGER & PARTNERS

Petr Kucera CRIF—CZECH CREDIT BUREAU AS

Bohumil Kunc NOTARIAL CHAMBER OF THE CZECH REPUBLIC—NOTÁŘSKÁ KOMORA ČESKÉ REPUBLIKY

Petr Kusy MINISTRY OF FINANCE

Petr Kvapil KVAPIL & ŠULC

Lukas Lejcek BDP-WAKESTONE S.R.O. Jakub Lichnovský PRK PARTNERS S.R.O. ADVOKÁTNÍ KANCELÁŘ, MEMBER OF LEX MUNDI

David Linek KOCIÁN ŠOLC BALAŠTÍK, ADVOKÁTNÍ KANCELÁŘ, S.R.O.

Adela IKelnerova MINISTRY OF FINANCE Tomáš Mach

WHITE & CASE Daniela Machova NOTARIAL CHAMBER OF THE

CZECH REPUBLIC—NOTÁŘSKÁ KOMORA ČESKÉ REPUBLIKY Peter Maysenhölder

BNT ATTORNEYS-AT-LAW Veronika Meriavá

WHITE & CASE David Musil PWC CZECH REPUBLIC

Barbora Nedvědová WHITE & CASE

Radim Neubauer NOTARIAL CHAMBER OF THE CZECH REPUBLIC—NOTÁŘSKÁ KOMORA ČESKÉ REPUBLIKY

Veronika Odrobinova DVOŘÁK HAGER & PARTNERS

Athanassios Pantazopoulos IKRP ROKAS & PARTNERS AND DR. A. PANTAZOPOULOS

David Plch WHITE & CASE Štěpán Radkovský CZECH NATIONAL BANK

Tomáš Richter CLIFFORD CHANCE

Michal Rohacek FINANÖNİ SPRAVA—GENERAL FINANCIAL DIRECTORATE Jaroslav Schulz INCZ CZ, S.R.O.

Mike Silin DHL CZECH REPUBLIC

Tomáš Škrha Dana Sládečková CZECH NATIONAL BANK

Petr Smerkl WHITE & CASE

Aleš Smetanka KOCIÁN ŠOLC BALAŠTÍK, ADVOKÁTNÍ KANCELÁŘ, S.R.O.

Kristýna Solomonová MUNICIPALITY OF PRAGUE 1, TRADE LICENSING DEPARTMENT

Petra Stupkova PRK PARTNERS S.R.O. ADVOKÁTNÍ KANCELÁŘ, MEMBER OF LEX MUNDI

Marek Švehlík ŠVEHLÍ & MIKULÁŠ ADVOKÁTI, S.R.O.

Sarka Tlaskova NOTARIAL CHAMBER OF THE CZECH REPUBLIC—NOTÁŘSKÁ KOMORA ČESKÉ REPUBLIKY

Teresa Vaculikova WHITE & CASE

Daniel Vejsada PRK PARTNERS S.R.O. ADVOKÁTNÍ KANCELÁŘ, MEMBER OF LEX MUNDI

Aneta Vermachová MINISTRY OF JUSTICE Jiri Vlastnik VEJMELKA & WÜNSCH, S.R.O. Stanislav Votruba PREDISTRIBLICE

Luděk Vrána

VRÁNA & PARTNERS Andrea Vrbkova

VEJMELKA & WÜNSCH, S.R.O. Jonathan Weinberg

WHITE & CASE Tomas Zach KOCIÁN ŠOLC BALAŠTÍK,

ADVOKÁTNÍ KANCELÁŘ, S.R.O.

DENMARK

JUMBO TRANSPORT A/S Elsebeth Aaes-Jørgensen NORRBOM VINDING, MEMBER OF IUS LABORIS

Bo Andersen REVISION KØBENHAVN I/S

Peter Bang PLESNER

Thomas Bang DLA PIPER DENMARK LAW FIRM PIS

Amanda Bruyant-Langer BECH-BRUUN LAW FIRM

Jacob Christensen PLESNER

Joan Cordtz PWC DENMARK

Frants Dalgaard-Knudsen PLESNER

Pia Dalziel MILLER ROSENFALCK LLP

Helle Feldborg ROVSING & GAMMELJORD

> Magnus Gorridsen Fischer DLA PIPER DENMARK LAW FIRM P/S

Martin Fjeldhøj KROMANN REUMERT, MEMBER OF LEX MUNDI

Anne Birgitte Gammeljord ROVSING & GAMMELJORD

Henrik Groos ACCURA ADVOKATPARTNERSELSKAB

Louise Ingholt Gaarn Svendsen PLESNER

Jens Steen Jensen KROMANN REUMERT, MEMBER OF LEX MUNDI

Hans-Peter Jørgensen GORRISSEN FEDERSPIEL

Trine Kahr BRUUN & HJEJLE

Christian Kjølbye PLESNER

Kamilla Krebs KROMANN REUMERT, MEMBER OF LEX MUNDI

Mikkel Stig Larsen KROMANN REUMERT, MEMBER OF LEX MUNDI

Susanne Schjølin Larsen KROMANN REUMERT, MEMBER OF LEX MUNDI

Lise Lauridsen BECH-BRUUN LAW FIRM

Jesper Avnborg Lentz GORRISSEN FEDERSPIEL Josephine Lorentsen BECH-BRUUN LAW FIRM ACKNOWLEDGMENTS

Houssein Mahamoud Barreh

SERVICE DES DOMAINES ET DE

I A CONSERVATION FONCIÈRE

Ali Omar Chirwa DIRECTION DE L'HABITAT

ET DE L'URBANISME

Nagat Wadie Daoud

Deka Moussa Dawaleh

Jean Phillipe Delarue

SOCIÉTÉ MARITIME

SOCIÉTÉ MARITIME

AVOCAT À LA COUR

Hassan Mohamed Eque

DIRECTION LEGISLATION

& CONTENTIEUX DE LA

Félix Emok N'Dolo

GROUPE CHE

Guillaume Fines

ROUGE (BCI MR)

Fahmi Fouad

Djama Guelleh

Said Guelleh Darar

GUICHET UNIOUE

SELECT

ET L'INDUSTRIE—MER

ÉLECTRICITÉ DE DJIBOUTI

MINISTÈRE DU BUDGET

Amina Houssein Guirreh

Bahar Mahamoud Hassan

MULTI-PURPOSE PORT)

CABINET D'AVOCAT MAITRE ABDOULKADER

HASSAN MOUHOUMED

Moustafa Houssein Ali

ELECTRICITÉ DE DIIBOUTI

CAC INTERNATIONAL BANK

Abdoulkader Hassan

Mouhoumed

Ramiss Houmed

Zeinab Kamil Ali

Sabrine Kassim Ali

Francoise Larisse

SOFRACOR SARI

GUICHET UNIOUE

Ismael Mahamoud

Nima Mahamoud

INISTANCE

Alain Martinet

UNIVERSITÉ DE DJIBOUTI

TRIBUNAL DE PREMIÈRE

CARINET MAHAMOUD

CARINET D'AVOCATS

MARTINET & MARTINET

Marie-Paule Martinet

CARINET D'AVOCATS

MARTINET & MARTINET

Fatouma Mahamoud Hassan

Madina M. Bourhan

CABINFT ZK

HLB DJIBOUTI

PORT AUTHORITY (DORALEH

DIRECTIONS DES IMPÔTS

BANQUE POUR LE COMMERCE

L. SAVON & RIES

Ali Dini

I SAVON & RIFS

Bruno Detroyat

GROUPE MARILL

GUICHET UNIOUE

Sofia Curradi

Habib Barkat Daoud

BANQUE CENTRALE

DF DIIROUTI

239

Pelle Lykke Rørbæk ROVSING & GAMMELJORD Kasper Lykkegaard Sorensen SPEDMAN GLOBAL

LOGISTICS AB Thomas Maaberg Hansen PLESNER

Robert Mikelsons

Anne Møller

PWC DENMARK Jesper Mortensen PLESNER

Andreas Nielsen BRUUN & HJEJLE

Klaus Okholm PWC DENMARK

Jim Øksnebjerg

ADVOKATPARTNERSELSKABET HORTEN Carsten Pedersen

BECH-BRUUN LAW FIRM Simone Faerge Pedersen

KROMANN REUMERT, MEMBER OF LEX MUNDI

Steen Rosenfalck MILLER ROSENFALCK LLP

Kim Seibera

Jens Sørensen

Jane Stampe

PLESNER

PWC DFNMARK

PWC DENMARK

Kim Trenskow

Anders Worsøe

MAGNUSSON

DJIBOUTI

Søren Toft Bjerreskov

KROMANN REUMERT,

MEMBER OF LEX MUNDI

BANK OF AFRICA MER ROUGE

Mohamed Abayazid Houmed

Mohamed Abdi Hassan

Khaire Abdillahi Daher

MINISTÈRE DU BUDGET

OFFICE DJIBOUTIEN DE LA

COMMERCIALE (ODPIC)

MINISTÈRE DU BUDGET

Wahid Daher Aden

Anissa Ali

Guedi

PROPRIÉTÉ INDUSTRIELLE ET

Mohamed-Kadar Abdoulkader

Ahmed Abdourahman Cheik

Habon Abdourahman Cher

PORT AUTHORITY (DORALEH MULTI-PURPOSE PORT)

PORT AUTHORITY (DORALEH MULTI-PURPOSE PORT)

PORT AUTHORITY (DORALEH

Abdourahman Aouad Izzi

MINISTÈRE DU BUDGET

MULTI-PURPOSE PORT)

Sadik Ali Ismael

CABINET ZK

Ouloufa Ismail Abdo

CABINET ARKIMED

Kenneth Skouv Dvinge KROMANN REUMERT, MEMBER OF LEX MUNDI Gouled Mohamed MINISTÈRE DE L'ENERGIE, CHARGE DES RESSOURCES NATURELLES

Habib Ibrahim Mohamed DIRECTION DE L'HABITAT ET DE L'URBANISME

Abdoulrazak Mohamed Ali ETUDE NOTARIALE GADILEH

Ibrahim Mohamed Omar CABINET CECA

Jean Montagne CABINET D'AVOCATS MONTAGNE

Rahma Omar Kamil GUICHET UNIQUE

Mahdi Osman DIRECTION DES DOMAINES ET DE LA CONSERVATION FONCIÈRE

Hisam Abas Rabache DIRECTION DES DOMAINES ET DE LA CONSERVATION FONCIÈRE

Abdallah Ali Rirache RIRACHE GROUP

Mohamed Robleh Djama CABINET D'AVOCAT ROBLEH

Ayman Said AVOCAT

Djihad Said Ali NOTARY

Aicha Youssouf Abdi CABINET CECA

DOMINICA

Kertist Augustus WATERFRONT AND ALLIED WORKERS UNION

David Bruney Yakima Cuffy DE FREITAS & DE FREITAS AND JOHNSON

Lisa de Freitas DE FREITAS & DE FREITAS AND JOHNSON

Casey Destang GRANT THORNTON

Gina Dyer DYER & DYER

Henry Dyer DYER & DYER

Evelina E-M. Baptiste MAGISTRATE COURT

Marvlyn Estrado KPB CHARTERED ACCOUNTANTS

Nathaniel George DOMLEC

Rhoda Joseph INVEST DOMINICA AUTHORITY

Justinn Kase INDEPENDENT REGULATORY COMMISSION

Glen Khan INDEPENDENT REGULATORY COMMISSION

Shaarme Laville MILLENNIUM FREIGHT SERVICES

Frankie Lowe DOMLEC

Michelle Matthew NATIONAL CO-OPERATIVE CREDIT UNION LIMITED Severin McKenzie MCKENZIE ARCHITECTURAL & CONSTRUCTION SERVICES INC.

Erick Mendes MINISTRY OF NATIONAL SECURITY, LABOUR AND IMMIGRATION

Richard Peterkin GRANT THORNTON Eugene G. Royer EUGENE G. ROYER

EUGENE G. ROYER CHARTERED ARCHITECT Kondwani Williams

WILLIAMS & HORSFORD Pearl Williams

SUPREME COURT REGISTRY

YEARWOOD CHAMBERS

DOMINICAN REPUBLIC

DIAZ REUS & TARG LLP Juan Alcalde OMG

Melba Alcántara HEADRICK RIZIK ALVAREZ & FERNÁNDEZ

Merielin Almonte MERIELIN ALMONTE ESTUDIO LEGAI

Patricia Álvarez MEDINA GARRIGÓ ABOGADOS

Eduardo Rodríguez Apolinario DIRECCIÓN GENERAL DE ADUANAS

Tamara Aquino JJ ROCA & ASOCIADOS

Lissette Balbuena STEWART TITLE

DOMINICANA SA Jennifer Beauchamps JIMÉNEZ CRUZ PEÑA

Luis Eduardo Bernard Medrano GONZÁLEZ TAPIA ABOGADOS

Laura Bobea MEDINA GARRIGÓ ABOGADOS

Felipe Branagan ARCOPLAN SRL ARQUITECTURA

Y URBANISMO Ana Isabel Cáceres TRONCOSO Y CACERES

Eileen Jiménez Cantisano HEADRICK RIZIK ALVAREZ & FERNÁNDEZ

Marvin Cardoza DIRECCIÓN GENERAL DE

IMPUESTOS INTERNOS Roberto Carvajal Polanco CARVAJAL POLANCO & ASOCIADOS SRL

Milvio Coiscou Castro COISCOU & ASOCIADOS

José Colón EDESUR

Maribel Concepción Hidalgo SUPERINTENDENCIA DE BANCOS Pamela Contreras

JJ ROCA & ASOCIADOS

Leandro Corral GUZMÁN-ARIZA

Rachel Cortes HEADRICK RIZIK ALVAREZ & FERNÁNDEZ

Esther Cruz JJ ROCA & ASOCIADOS José Cruz Campillo *JIMÉNEZ CRUZ PEÑA* Sarah de León Perelló

HEADRICK RIZIK ALVAREZ & FERNÁNDEZ Raúl De Moya

ARQUITECTURA & PLANIFICACIÓN

Alessandra Di Carlo PELLERANO & HERRERA, MEMBER OF LEX MUNDI

Rosa Díaz JIMÉNEZ CRUZ PEÑA

Maria Soledad Diaz Perez RAMIREZ SUZAÑA & ASOCIADOS

Rafael Dickson Morales DMAC | DESPACHO JURIDICO

Ruben Edmead MARÍTIMA DOMINICANA

Michel El-Hage Christian Esquea Mota ESOUEA & VALENZUELA

ABOGADOS Zenon Felipe

MARÍTIMA DOMINICANA Fernando Fernandez

TOTAL LOGISTICS FREIGHT Aleiandro Fernández de Castro

PWC DOMINICAN REPUBLIC

Mary Fernández Rodríguez HEADRICK RIZIK ALVAREZ & FERNÁNDEZ

Leoncio García ELECTROMECÁNICA GARCIA SRL

Alvaro Garcia Taveras ESQUEA & VALENZUELA ABOGADOS

Sandra Priscila Goico Berroa SEIBEL, DARGAM HENRÍQUEZ & HERRERA

Víctor Gómez HEADRICK RIZIK ALVAREZ & FERNÁNDEZ

Pablo González Tapia GONZÁLEZ TAPIA ABOGADOS

Paloma Grullón PELLERANO & HERRERA, MEMBER OF LEX MUNDI

Nicauris Gutiérrez TRANSUNION DOMINICAN REPUBLIC

Vicmary Guzmán TRANSUNION DOMINICAN REPUBLIC

Fabio Guzmán-Ariza GUZMÁN-ARIZA

José A. Hernández

Paula Hernández Mera GONZÁLEZ TAPIA ABOGADOS

Marlene Herrera COISCOU & ASOCIADOS

Luis Eduardo Jimenez JIMÉNEZ CRUZ PEÑA

Luis J. Jiménez *JIMÉNEZ CRUZ PEÑA*

Carlos Jorge ARCOPLAN SRL ARQUITECTURA Y URBANISMO

José M. López *LOPESA*

> Paola Mañón Taveras SEIBEL, DARGAM HENRÍQUEZ & HERRERA

Fernando Marranzini HEADRICK RIZIK ALVAREZ & FERNÁNDEZ Wilfredo Senior

MANAGEMENT &

CONSTRUCTION

Elizabeth Silfa

& FERNÁNDEZ

Manuel Silverio

Manuel Tapia

Ramon Tapia

Juan Teieda

OMG

EDESUR

Tammy Villar

MINISTERIO DE

Chery Zacarías

FCUADOR

Pablo Aquirre

PWC ECUADOR

María Isabel Aillón

Mariella Baguerizo

Esteban Baquero

FERRERE ABOGADOS

Luis Cabezas-Klaere

P&P ABOGADOS

Castillo

Juan José Campaña del

María Gabriela Cando

Antonella Cordero-Porras

Lucía Cordero Ledergerber

FALCONI PUIG ABOGADOS

EMPRESA ELECTRICA DE QUITO

Fernando Del Pozo Contreras

GALLEGOS, VALAREZO & NEIRA

Andrea Fernández de Córdova

FERRERE ABOGADOS

FERRERE ABOGADOS

David Corneio

PWC ECUADOR

Augusto Curillo

Juan Carlos Darquea

FERRERE ABOGADOS

FERRERE ABOGADOS

FERRERE ABOGADOS

Paola Gachet

Diego Cabezas-Klaere

MEMBER OF LEX MUNDI

Chiluisa

OBRAS PUBLICAS Y

Laura Troncoso

Robert Valdez

SCHAD CONSULTING

JIMÉNEZ CRUZ PEÑA

Vilma Veras Terrero

JIMÉNEZ CRUZ PEÑA

Gisselle Valera Florencio

Dilcia Villanueva Villanueva

COMUNICACIONES, MOPC

Claudio Mesias Agama

MEDÍNA GARRIGÓ ABOGADOS

EMPRESA ELECTRICA DE QUITO

PÉREZ, BUSTAMANTE Y PONCE,

EQUIFAX ECUADOR BURÓ DE

INFORMACIÓN CREDITICIA C.A.

CABEZAS & CABEZAS-KLAERE

CAREZAS & CAREZAS-KI AERE

JIMÉNEZ CRUZ PEÑA

DR RAMON TAPIA

DR. RAMON TAPIA

ESPINAL & ASSOCIATES

ESPINAL & ASSOCIATES

PWC DOMINICAN REPUBLIC

Melissa Silie

LEXCO, ENGINEERING,

HEADRICK RIZIK AI VAREZ

MEDINA GARRIGÓ ABOGADOS

Jesús Geraldo Martínez Alcántara SUPERINTENDENCIA DE BANCOS

Vanessa Mateo JJ ROCA & ASOCIADOS

Fabiola Medina MEDINA GARRIGÓ ABOGADOS

Laura Medina *JIMÉNEZ CRUZ PEÑA*

Ligia Melo MEDINA GARRIGÓ ABOGADOS

Rodolfo Mesa Chávez MESA & MESA ABOGADOS

Rafael Morel TOTAL LOGISTICS FREIGHT

Rita Mota HEADRICK RIZIK ALVAREZ & FERNÁNDEZ

HEADRICK RIZIK ALVAREZ

DIRECCIÓN GENERAL DE IMPUESTOS INTERNOS

Apolinar Muñoz

Natia Núñez

& FERNÁNDEZ

Pamela Ogando

Ramón Ortega

Ana Patricia Ossers

JIMÉNEZ CRUZ PEÑA

JIMÉNEZ CRUZ PEÑA

Misdania Paulino

Kaulynam Peralta

EDESI IR

Souffront

DF ADUANAS

Julio Pinedo

Aimée Prieto

ASOCIADOS

ASOCIADOS

Suzaña

PRIFTO CABRERA &

Savra J. Ramirez

PRIETO CABRERA &

RAMIREZ SUZAÑA

Jose Antonio Reyes

AGEPORT, AGENTES Y

JJ ROCA & ASOCIADOS

HEADRICK RIŽIK ALVAREZ

ESTIBADORES PORTUARIOS

& ASOCIADOS

Aida Ripoll

Jaime Roca

GUZMÁN-ARIZA

Naomi Rodríguez

& FFRNÁNDFZ

Mariel Romero

Katherine Rosa

Juan Rosario

Felicia Santana

JIMÉNEZ CRUZ PEÑA

JJ ROCA & ASOCIADOS

FDFSUR

EDESUR

Henry Pastrano Lluberes

FENWAL INTERNATIONAL, INC.

Luisa Ericka Pérez Hernández

Angel Emmanuel Perez

PWC DOMINICAN REPUBLIC

Alejandro Miguel Ramírez

DIRECCIÓN GENERAI

SUPERINTENDENCIA DE BANCOS

PW/C

SCHAD CONSULTING

Martín Galarza Lanas PUENTE SÁENZ & GALARZA ATTORNEYS-AT-LAW, CIA LTDA

Arturo Griffin Valdivieso PÉREZ, BUSTAMANTE Y PONCE, MEMBER OF LEX MUNDI

Pedro José Hajj Ferri FERRERE ABOGADOS

Rubby Lucero CABEZAS & CABEZAS-KLAERE

María Isabel Machado FALCONI PUIG ABOGADOS

Zulay Munoz Zurita P&P ABOGADOS

Francisco Javier Naranjo Grijalva NARANJO & ASOCIADOS FEDLEX

Wendy Noboa FERRERE ABOGADOS

Wolfgang Oberer SCHRYVER

Letty Ordoñez EMPRESA PÚBLICA DE MOVILIDAD Y OBRAS PÚBLICAS

Jose Parrales CAMICON CÁMARA DE LA INDUSTRIA DE LA CONSTRUCCIÓN

Ciro Pazmiño Yánez P&P ABOGADOS

Ciro Pazmiño Zurita P&P ABOGADOS

Rodrigo Martin Pesantes Sáenz PÉREZ, BUSTAMANTE Y PONCE, MEMBER OF LEX MUNDI

Bruno Pineda-Cordero PÉREZ, BUSTAMANTE Y PONCE, MEMBER OF LEX MUNDI

Patricia Ponce Arteta BUSTAMANTE & BUSTAMANTE

Sandra Reed-Serrano PÉREZ, BUSTAMANTE Y PONCE, MEMBER OF LEX MUNDI

Santiago Reyes Mena SANTIAGO REYES MENA—ABOGADO

Daniel Robalino-Orellana FERRERE ABOGADOS

Montserrat Sanchez FERRERE ABOGADOS

Leonardo Sempértegui SEMPÉRTEGUI ONTANEDA ABOGADOS

Juan Carlos Villao MARGLOBAL

Manuel Zurita MZ SISTEMAS ELECTRICOS Y ELECTRONICOS

EGYPT, ARAB REP.

ISLAND AGENCIES AND SERVICES

READYMADE GARMENTS EXPORT COUNCIL

Naguib Abadir NACITA CORPORATION Mohamed Abd El Hamid

AM LAW FIRM Omar Abd el Salam

AL KAMEL LAW OFFICE Mohamed Abd ElMalek KARIM ADEL LAW OFFICE Mohamed Abd El-Sadek INTERNATIONAL CENTER FOR LAW, INTELLECTUAL PROPERTY AND ARBITRATION (ICLIPA) Avman Abdallab Hoda Attia

MINISTRY OF TRANSPORT

FEDERATION OF EGYPTIAN

CHAMBERS OF COMMERCE

Mohamed Salah Badour

CENTRAL BANK OF EGYPT

AL KAMEL LAW OFFICE

AL ALAMEYA COMPANY

Joseph Sami Boutros

Helena Constantine

Mohamed Darwish

Menna El Abdeeny

MINISTRY OF INDUSTRY

AND FOREIGN TRADE

Abdallah El Adly

Mariam El Alaily

Youmna El Fouly

BUREAU I-SCORE

PWC EGYPT

ANDERSEN TAX &

LEGAL IN EGYPT

Adel Ebraheim

AAW CONSULTING ENGINEERS

EL SAID DARWISH & PARTNERS

KHODEIR, NOUR, & TAHA LAW

FIRM, IN ASSOCIATION WITH

Mohamed Refaat El Houshi

AL TAMIMI & COMPANY

TALAL ABU-GHAZALEH LEGAL (TAG-LEGAL)

THE EGYPTIAN CREDIT

KARIM ADEL LAW OFFICE

MINISTRY OF JUSTICE

SARWAT A. ŚHAHID LAW FIRM

Mohamed Azzam

Tarek Badawy

Shaban Baker

Wagih Barakat

Hagir Beshir

AM LAW FIRM Hoda Abdel Saleh

KARIM ADEL LAW OFFICE Mohamed Abdel-Aziz Azab SOUTH CAIRO ELECTRICITY DISTRIBUTION COMPANY

Mohamed Abdelgawad SHARKAWY & SARHAN LAW FIRM

Hanan Abdelgawad Aly ECG ENGINEERING CONSULTANTS GROUP SA

Ahmed Abdelhamid ARAB AGRICULTURAL PRODUCTION CO. Mohamed Abdellatif

ABDELLATIF LAW OFFICE Ramy Mohamed Abdelrahman

SCHNEIDER ELECTRIC Sherine Abdullah EGYPTIAN ELECTRICITY UTILITY

AND CONSUMER PROTECTION Nermine Abo El Atta

MINISTRY OF INDUSTRY AND FOREIGN TRADE

Ahmed Abou Ali HASSOUNA & ABOU ALI

Gamal A. Abou Ali HASSOUNA & ABOU ALI

Omneya Abouhabaga SHALAKANY LAW OFFICE, MEMBER OF LEX MUNDI

Mohamed Adel

MY IP GLOBAL

MY IP GLOBAL

Ahmed Adib

Mona Adel

Sherif Abusnea MINISTRY OF HOUSING AND URBAN COMMUNITIES

KHODEIR, NOUR, & TAHA LAW

FIRM IN ASSOCIATION WITH

AL TAMIMI & COMPANY

Sara Afify GENERAL AUTHORITY

Mohamed Aggag

Haidy Ahmed

MINISTRY OF JUSTICE

SHALAKANY LAW OFFICE,

MINISTRY OF HOUSING AND

MEMBER OF LEX MUNDI

Vivian Ahmed Hassan

URBAN COMMUNITIES

CENTRAL BANK OF EGYPT

CAIRO ECONOMIC COURT

Abd Fl Wahab Alv Ibrahim

ABD EL WAHAB SONS

AL KAMEL LAW OFFICE

Amr Ibrahim As Sarwy

SARWY & SARWY LAW FIRM

Mahmoud Alzavat

AI 7AYAT I AW ÉIRM

Ahmed Amin

Saved Ammar

SCOPE

Ashraf Al Wakeel

Mahmoud AlFeki

Ashraf Alkafrawy

FOR INVESTMENT GAFI

Medhat El Kady *KADMAR*

> Hassan El Maraashly AAW CONSULTING ENGINEERS

Mohamed El Rafie ALLIANCE LAW FIRM

Sarah El Saghir TALAL ABU-GHAZALEH LEGAL (TAG-LEGAL)

Mohamed El Sayed CAIRO ECONOMIC COURT

Ramy El Sayed Fawzy GENERAL AUTHORITY FOR INVESTMENT GAFI

Marwa El Shaarawy SHARKAWY & SARHAN LAW FIRM

Sara El Shaarawy IBRACHY LEGAL CONSULTANCY

Mostafa El Shafei IBRACHY LEGAL CONSULTANCY

Yasmine El Shahed SHALAKANY LAW OFFICE, MEMBER OF LEX MUNDI

Aly El Shalakany SHALAKANY LAW OFFICE, MEMBER OF LEX MUNDI

Emad El Shalakany SHALAKANY LAW OFFICE, MEMBER OF LEX MUNDI

Khaled El Shalakany SHALAKANY LAW OFFICE, MEMBER OF LEX MUNDI

Sherry El Shalakany SHALAKANY LAW OFFICE, MEMBER OF LEX MUNDI Khaled El Sharkawy SARWAT A. SHAHID LAW FIRM Mohamed El Sherbini

SARWAT A. SHAHID LAW FIRM Ahmed El-Swirky NORTHAM CONSULTANTS

Passant El Tabei PWC EGYPT

Farida El-Bakry SHALAKANY LAW OFFICE, MEMBER OF LEX MUNDI

Ashraf Elibrachy IBRACHY LEGAL CONSULTANCY

Amr Elsayed CAIRO ECONOMIC COURT

Reem El-Tahawy HEGAZI LAW

Karim Emam

PWC EGYPT Saber Emam

CENTRAL BANK OF EGYPT

Mahmoud Esmail *HEGAZI LAW*

Ahmed Essam IBRACHY LEGAL CONSULTANCY

Shahdan Essam TALAL ABU-GHAZALEH LEGAL (TAG-LEGAL)

Hoda Etman SAFTWAT & PARTNERS

Lena Ezat *HEGAZI LAW*

Mariam Fahmy SHALAKANY LAW OFFICE, MEMBER OF LEX MUNDI

Omar Farid ALLIANCE LAW FIRM

Hazem Fathi HASSOUNA & ABOU ALI Leila Fouad

DELOITTE

Shereen Fouad EGYPTIAN ELECTRICITY HOLDING COMPANY

Ismail Gaber GENERAL ORGANIZATION OF EXPORT & IMPORT CONTROL

Samir Ghareeb Al-Nahas MINISTRY OF LOCAL DEVELOPMENT

Karim Adel Kamel Ghobrial KARIM ADEL LAW OFFICE

Karim Ghorab ALLIANCE LAW FIRM

Rabih Halabi BLOM BANK EGYPT

Karim Hamdy THE EGYPTIAN CREDIT BUREAU I-SCORE

Hassan Hanaly MINISTRY OF JUSTICE

Hany Hanna

COURT OF CASSATION Nagy Hany

YOUSSRY SALEH & PARTNERS Nafisa Mahmoud Hashem MINISTRY OF HOUSING AND

URBAN COMMUNITIES Sherif Hashem SHEARMAN & STERLING LLP

Mohab Hassan

HELMY, HAMZA & PARTNERS, MEMBER FIRM OF BAKER MCKENZIE INTERNATIONAL Tarek Hassib AL KAMEL LAW OFFICE

ACKNOWLEDGMENTS

241

Ahmed Hatem LEVARI IN ASSOCIATION WITH PITMANS LLP

Farah Hazem AM LAW FIRM

Sherif Hefni LEVARI IN ASSOCIATION WITH PITMANS LLP

Mostafa Helmy IBRACHY LEGAL CONSULTANCY

Omneia Helmy FACULTY OF ECONOMICS AND POLITICAL SCIENCE, CAIRO UNIVERSITY

Taher Helmy Helmy, HAMZA & PARTNERS, MEMBER FIRM OF BAKER MCKENZIE INTERNATIONAL

Sara Hinton Mohamed Hisham Hassan

MINISTRY OF INVESTMENT

EGYPTIAN GLOBAL LOGISTICS

SHALAKANY LAW OFFICE,

REGULATORY AUTHORITY

YOUSSRY SALEH & PARTNERS

Mehiar Joulji SARWAT A. SHAHID LAW FIRM

MEMBER OF LEX MUNDI

Abdel Hamid Ibrahim

EGYPTIAN FINANCIAL

Badawy Ibrahim

Maha Ibrahim

Mona Ibrahim

Saif Allah Kadry

AND PARTNERS

Mohamed Kafafi

BUREAU I-SCORE

Ahmed Kamal

SOLIMAN, HASHISH

THE EGYPTIAN CREDIT

MINISTRY OF JUSTICE

Omar Sherif Kamal El Din

SHALAKANY LAW OFFICE,

MEMBER OF LEX MUNDI

AL KAMEL LAW OFFICE

AL KAMEL LAW OFFICE

MINISTRY OF INDUSTRY

AND FOREIGN TRADE

Mohamed Kamel

Rasheed Kamel

Ghada Kandil

Ahmed Khairy COURT OF APPEAL

Taha Khaled

Dina Khattab

Mohanad Khaled

BDO KHALED & CO.

BDO KHALED & CO.

ALLIANCE LAW FIRM

Ashraf Maamoun Faraq

Sherif Latif Makar

SHERINII GROUP

BOSCH CENTER

AND INDUSTRY

Gomaa M. Madny

MINISTRY OF TRADE

DSV

PWC EGYPT

Badawi Hozaien HOZAIEN LAW OFFICE Haytham Hussein

Nada Hussein

Tamer Magdy Molokhia EGYPT & EUROPE INTERNATIONAL LEGAL CONSULTING

Ibrahim Maher DLA MATOUK BASSIOUNY (PART OF DLA PIPER GROUP)

Ahmed Maher Badr Afifi CAIRO COURT OF APPEAL

Lamia Mahgoub PWC EGYPT

Mustafa Makram BDO KHALED & CO.

Mariam Matrey EGYPT SURVEYING AUTHORITY

Abouelela Mohamed ORIENTAL WEAVERS

Ahmed Mohamed GENERAL ORGANIZATION OF EXPORT & IMPORT CONTROL

Marwa Mohamed MINISTRY OF JUSTICE

Hoda Mohamed Etman

Ola Mohammed Hassan TALAL ABU-GHAZALEH LEGAL (TAG-LEGAL)

Eman Moheyeldin HASSOUNA & ABOU ALI

Mariam Mohsen SHALAKANY LAW OFFICE, MEMBER OF LEX MUNDI Alia Monieb

SHARKAWY & SARHAN

Hossam Mostafa Ali HOSSAM AVOCAT

Alfred Mourice MINISTRY OF FINANCE

Marina Mouris IBRACHY & DERMARKAR LAW FIRM

Khaled Mousa GENERAL AUTHORITY FOR ROADS, BRIDGES AND LAND TRANSPORT (GARBLT)

Karim Nabil IBRACHY LEGAL CONSULTANCY

Khaled Nofal MINISTRY OF FINANCE

Omar Sami El Tazy AM LAW FIRM

Hazem Hassan Osman Mokbel BLOM BANK EGYPT

Omima Ragab *HEGAZI LAW*

Khaled Mahmoud Ragheb MENA ASSOCIATES, MEMBER OF AMERELLER RECHTSANWÄLTE

Said Ramadan Arafa EGYPTIAN FINANCIAL REGULATORY AUTHORITY

Ingy Rasekh MENA ASSOCIATES, MEMBER OF AMERELLER RECHTSANWÄLTE

Moatasem Rashed ORIENTAL WEAVERS

Tarek Fouad Riad KOSHERI, RASHED & RIAD

Bishoy Safwat KARIM ADEL LAW OFFICE

Sherif Safwat SAFWAT AND PARTNERS LEGAL CONSULTANTS Nasser Said GREATER CAIRO WATER COMPANY

Ahmed Salah Hassan YOUSSRY SALEH & PARTNERS Youssry Saleh

YOUSSRY SALEH & PARTNERS Ahmed Salem

MISR SPINNING AND WEAVING COMPANY

Zeinab Samir AL KAMEL LAW OFFICE

Sara Samy TALAL ABU-GHAZALEH LEGAL (TAG-LEGAL)

Muhammad Omar Sarwy CHUBB

Heba Sedky BLOM BANK EGYPT

Mohamed Serry SERRY LAW OFFICE

Khalil Shaat MUNICIPALITY OF GREATER CAIRO

Doaa M. Shabaan INTERNATIONAL CENTER FOR LAW, INTELLECTUAL PROPERTY

AND ARBITRATION (ICLIPA) Abdallah Shalash ABDALLAH SHALASH & CO.

Ramy Shalash ABDALLAH SHALASH & CO.

Mohammad Shamroukh MINISTRY OF JUSTICE

Mostafa Shawky LEVARI IN ASSOCIATION WITH PITMANS LLP

Omar Sherif SHERIF SAAD LAW OFFICES FOR LEGAL & INTERNATIONAL CONSULTATIONS

Sharif Shihata SHALAKANY LAW OFFICE, MEMBER OF LEX MUNDI

Zeinab Shohdy KHODEIR, NOUR, & TAHA LAW FIRM, IN ASSOCIATION WITH AL TAMIMI & COMPANY

Mohamed Fakhry Shousha EGYPTIAN FINANCIAL REGULATORY AUTHORITY

Sylvia Sidrak ANDERSEN TAX & LEGAL IN EGYPT

Shaimaa Solaiman CHALLENGE LAW FIRM

Frédéric Soliman SOLIMAN, HASHISH AND PARTNERS

Gamalat Tabat MINISTRY OF FINANCE

Sameh Tabban ABDELLATIF LAW OFFICE

Mamdouh Taha GENERAL ORGANIZATION OF EXPORT & IMPORT CONTROL

Noha Taher MINISTRY OF FINANCE

Randa Tharwat NACITA CORPORATION Mahmoud Wahba

AL KAMEL LAW OFFICE Haidy Waheed AM LAW FIRM Hossam Younes MINISTRY OF TRADE AND INDUSTRY

Sara Youness TALAL ABU-GHAZALEH LEGAL (TAG-LEGAL)

Amr Youssef IBRACHY LEGAL CONSULTANCY Sandra Youssef Herv

AM LAW FIRM

MENA ASSOCIATES, MEMBER OF AMERELLER RECHTSANWÄLTE

Darah Zakaria SHARKAWY & SARHAN LAW FIRM

Mona Zobaa MINISTRY OF INVESTMENT AND INTERNATIONAL COOPERATION

EL SALVADOR

LEÓN SOL ARQUITECTOS Francisco Armando Arias Rivera ARIAS Mauricio Bernal

AES EL SALVADOR Abraham Bichara

AES EL SALVADOR Alexander Cader

PWC Felix Canizales

ARIAS

Claudia Castellanos LA OFICINA DE PLANIFICACIÓN DEL ÁREA METROPOLITANA DE SAN SALVADOR (OPAMSS)

Christian Castro AES EL SALVADOR

Eduardo Iván Colocho Catota INNOVATIONS & INTEGRATED SOLUTIONS, SA DE CV

Luis Alfredo Cornejo Martínez CORNEJO & UMAÑA, LTDA DE CV—MEMBER OF RUSSELL BEDFORD INTERNATIONAL

Celina Cruz LA OFICINA DE PLANIFICACIÓN DEL ÁREA METROPOLITANA DE

SAN SALVADOR (OPAMSS) David Ernesto Claros Flores GARCÍA & BODÁN

Enrique Escobar LEXINCORP

Guillermo Escobar LEXINCORP

Roberta Gallardo de Cromeyer ARIAS

Emma Galvez GEMMA LOGISTICS

Jacqueline Galvez GEMMA LOGISTICS

Edwin Gálvez AES EL SALVADOR Carlos Jose Guerrero

INMUEBLES SA Gerardo Guidos

EXPERTIS Guillermo Guidos

EXPERTIS Antonio Guirola Moze

LEXINCORP

Erwin Alexander Haas Quinteros MH LEGAL ABOGADOS

Luis Roberto Hernández Arita HERNÁNDEZ ARITA INGENIEROS Rene Rodas

I AWYFR

GEMMA LOGISTICS

Otto Rodríguez Salazar

Kelly Beatriz Romero

NASSAR ABOGADOS

Mario Enrigue Sáenz

SÁENZ & ASOCIADOS

CONSORTIUM CENTRO

AMÉRICA ABOGADOS

ASOCIACIÓN SALVADOREÑA

Mauricio Antonio Urrutia

Julio César Vargas Solano

SUPERINTENDENCIA DEL

SISTEMA FINANCIERO

GARCÍA & BODÁN

Rodríguez

IMAGESA

FY

Edward Zuñiga

Karla Elizabeth Zelava

SUPERINTENDENCIA DEL

FOUATORIAL GUINFA

SEGESA (SOCIEDAD

DE ELECTRICIDAD DE

Elisabeth Ajamen

BEAC SIÈGÉ

Maria Araújo

& ASSOCIADOS

CENTÚRION LLP

CENTURION LLP

Marcel Jeutsop

CENTURION LLP

Jose Mbara

Frida Ndong

Nchama

DF RATA

Mangue

Angel Mba Abeso

Keseena Chengadu

N.J. Ayuk

GUINEA ECUATORIAL)

VDA-VIEIRA DE ALMEIDA

Sinforiano Ngomi Elomba

PWC EQUATORIAL GUINEA

PWC EQUATORIAL GUINEA

OFICINA DE ESTUDIOS-ATEG

Paulino Mbo Obama

Ponciano Mbomio Nvó

GABINETE JURIDICO DE

PONCIANO MBOMIO NVO

K5 FREEPORT OIL CENTRE

Angel Francisco Ela Ngomo

JUZGADO DE INSTRUCCION

Desiderio Nvono Mangue

PWC EQUATORIAL GUINEA

MALABO MUNICIPALITY

Antonio Ondo Obiang

ARAB CONTRACTORS CO.

Nanda Nzambi

SISTEMA FINANCIERO

Jaime Salinas

Oscar Samour

Ernesto Sánchez

Alonso V. Saravia

DE INGENIEROS Y

Oscar Torres

aura Urrutia

AROUITECTOS (ASIA)

GARCÍA & BODÁN

ARIAS

GARCÍA & RODÁN

Francisco Hurtado LOPEZ HURTADO SA

Benjamín Valdez Iraheta Ligia Maria Lazo Ventura

LAZO ARQUITECTOS ASOCIADOS Thelma Dinora Lizama

de Osorio SUPERINTENDENCIA DFI

SISTEMA FINANCIERO Mario Lozano

ARIAS

Grisel Mancia SUPERINTENDENCIA DEL SISTEMA FINANCIERO

Cecilia Martinez GEMMA LOGISTICS

Francisco Martínez ROMERO PINEDA & ASOCIADOS, MEMBER OF LEX MUNDI

Guillermo Massana ATCASAL ASOCIACIÓN DE TRANSPORTISTAS DE CARGA DE EL SALVADOR

Luis Rodrigo Medina

MH LEGAL ABOGADOS

MH LEGAL ABOGADOS

Luis Alonso Medina Lopez

Astrud María Meléndez de

ASOCIACIÓN PROTECTORA

SALVADOR (PROCREDITO)

Antonio R. Méndez-Llort

Raúl Alberto García Mirón

BUFETE GARCÍA MIRÓN & CÍA

Kenhy Alexandra Montenegro

ALL WORLD CARGO, SA DE CV

DE CRÉDITOS DE EL

ROMERO PINEDA &

OF LEX MUNDI

Ricardo Molina

Fernando Montano

NASSAR ABOGADOS

M. REPRESENTACIONES

Moises Orlando Pacas M.

ATCASAL ASOCIACIÓN

DE TRANSPORTISTAS DE

Geraldine Palma

Sergio Perez

LEXINCORP

Evelvn Rico

Emilio Rivera

SIDÍSA

PWC

AES EL SALVADOR

AES EL SALVADOR

Adriana Portillo

CARGA DE EL SALVADOR

Ana Patricia Portillo Reyes

LATAMLEX—GUANDIQUE

Carlos Roberto Rodríguez

CONSORTIUM CENTRO

AMÉRICA AROGADOS

SEGOVIA OUINTANII I A

Mario Moran

Jose Navas

NOVITAS

ARIAS

ASOCIADOS, MEMBER

Hernandez

Chávez

Zenika Sanogho PWC EQUATORIAL GUINEA

ERITREA

Senai Andemariam BERHANE GILA-MICHAEL LAW FIRM

Berhane Gila Michael BERHANE GILA-MICHAEL LAW FIRM

Mewael Tekle DEPARTMENT OF ENERGY

ESTONIA

ADVOKAADIBÜROO NOVE OÜ

Oliver Ämarik ADVOKAADIBÜROO SORAINEN AS

Aet Bergmann BNT ATTORNEYS-AT-LAW ADVOKAADIBÜROO OÜ

Nikita Divissenko TGS BALTIC

Ülleke Eerik ESTONIAN LAND BOARD

Alger Ers AE PROJEKTI INSENER

Carri Ginter ADVOKAADIBÜROO SORAINEN AS

Kristine Jarve DELOITTE ADVISORY AS

Andres Juss ESTONIAN LAND BOARD

Erica Kaldre HOUGH, HUTT & PARTNERS OÜ

Sander Kärson TGS BALTIC

Katre Kasepold ESTONIAN LOGISTICS AND FREIGHT FORWARDING ASSOCIATION

Raimo Klesment NJORD

Edward Kostjuk HOUGH, HUTT & PARTNERS OÜ Villu Kõve

ESTONIAN SUPREME COURT

Tanja Kriisa PWC ESTONIA

Paul Künnap ADVOKAADIBÜROO SORAINEN AS

Arvo Kuusik HOUGH, HUTT & PARTNERS OÜ

Liisu Lell DELOITTE ADVISORY AS

Martti Lemendik METAPRINT LTD.

Hannes Lentsius PWC ESTONIA

Berit Loog MINISTRY OF JUSTICE

Karin Madisson ADVOKAADIBÜROO SORAINEN AS

Annika Mägipõld ESTONIAN TAX AND CUSTOMS BOARD

Ants Mailend ADVOKAADIBÜROO SORAINEN AS

Kaps Meelis ELEKTRILEVI OÜ Ege Metsandi CREDITINFO EESTI AS

Maris Milpak *ADVOKAADIBÜROO SORAINEN AS* Sandra-Kristin Noot

ELLEX RAIDLA ADVOKAADIBÜROO OÜ Arne Ots

ELLEX RAIDLA ADVOKAADIBÜROO OÜ

Olavi Ottenson DELOITTE ADVISORY AS

Kirsti Pent LAW OFFICE FORT

Kaitti Persidski ESTONIAN CHAMBER OF NOTARIES

Jelizaveta Rastorgujeva NJORD LAW FIRM

Martin-Johannes Raude ELLEX RAIDLA ADVOKAADIBÜROO OÜ

Tõnu Roosve ELEKTRILEVI OÜ

Piret Saartee CENTRE OF REGISTERS & INFORMATION SYSTEMS

Katrin Sarap NJORD LAW FIRM Häli Sokk

ADVOKAADIBÜROO SORAINEN AS

Lisette Suik ADVOKAADIBÜROO SORAINEN AS

SORAINEN AS Nele Suurmets

ADVOKAADIBÜROO SORAINEN AS Maris Tamp PWC ESTONIA

Maria Teder ELLEX RAIDLA ADVOKAADIBÜROO OÜ

Triin Toom ADVOKAADIBÜROO

SORAINEN AS Veikko Toomere

NJORD LAW FIRM Silvia Urgas

TGS BALTIC Kai Vainola

ADVOKAADIBÜROO SORAINEN AS Ingmar Vali CENTRE OF REGISTERS & INFORMATION SYSTEMS

Hannes Vallikivi DFRI ING

Paul Varul TGS BALTIC Peeter Viirsalu

TGS BALTIC Kaija Vill

ELĖKTRILEVI OÜ

ESWATINI

Samkelo Chauca KOBLA QUASHIE AND ASSOCIATES

M. Pendulo Pepe Dlamini P.M. DLAMINI ATTORNEYS Veli Dlamini INTERFREIGHT PTY, LTD, Earl John Henwood HENWOOD & COMPANY Andrew Linsey

PWC SWAZILAND Mangaliso Magagula MAGAGULA & HLOPHE

Gugu Mahlinza SWAZILAND REVENUE AUTHORITY

Gabsile Maseko ROBINSON BERTRAM

Thabiso Masina DEEDS REGISTRY

Sabelo Masuku HOWE MASUKU NSIBANDE ATTORNEYS Steve Mitchell

MMA Kenneth J. Motsa

ROBINSON BERTRAM Nozipho Msibi FEDERATION OF SWAZILAND EMPLOYERS AND CHAMBER OF COMMERCE

Kobla Quashie KOBLA QUASHIE AND ASSOCIATES

José Rodrigues RODRIGUES & ASSOCIATES

Sydney Simelane SURVEYOR GENERAL DEPARTMENT, MINISTRY OF NATURAL RESOURCES AND ENERGY

Pieter Smoor INTEGRATED DEVELOPMENT CONSULTANTS (IDC)

John Thomson MORMOND ELECTRICAL CONTRACTORS

Manene Thwala THWALA ATTORNEYS

Joseph Waring WARING ATTORNEYS

Patricia Zwane TRANSUNION ITC SWAZILAND PTY. LTD.

ETHIOPIA

MIZAN CONSULTANCY & ACCOUNTANCY SERVICE TARGET BUSINESS CONSULTANT

Dagnachew Tesfaye Abetew DAGNACHEW TESFAYE AND MAHLET MESGANAW I AW OFFICE

Tegene Adise CITY ADMINISTRATION OF ADDIS ABABA— CONSTRUCTION BUREAU

Wegderes Agonafir WEGDERES NIGUSIE CHARTERED CERTIFIED ACCOUNTANT & CERTIFIED AUDIT FIRM

Siraj Ahmed PACKFORD INTERNATIONAL

Ato Melese Aleka CONSTRUCTION PERMIT AND CONTROL AUTHORITY

Girma Alemu Mengesha ASSEFA & ASSOCIATES

Assefa Ali Beshir ASSEFA & ASSOCIATES Wendwesen Alula CITY ADMINISTRATION OF ADDIS ABABA— CONSTRUCTION BUREAU ACKNOWLEDGMENTS

MEHRTEAB LEUL & ASSOCIATES

Mehrteab Leul

Michael Mamo

ADDIS EXPORTER

Misrak Mengehsa

Alem Mengsteab

ETHIOPIAN GENERAL

Habtewold Menkir

ACCOUNTANT'S (UK)

Dula Merera

LAW OFFICE

Titus Mukora

Yonas Mulatu

PWC KENYA

Tariku Oljira

Habte Petros

Nigussie Seid

Meklit Seifu

Biruh Setargew

Mekdes Shiferaw

LOGISTIC SERVICES

ASSETKEY PLC

DELNESSAHOU

Fasil Tadesse

Mesfin Tafesse

Meskelu Tamrat

OF ADDIS ABABA-

Kenawak Tave

FLK TRADING PLC

MESFIN TAFESSE AND

CITY ADMINISTRATION

MESFIN TAFESSE AND

NET ENGINEERING

CONSULTANCY

CONSTRUCTION BUREAU

ASSOCIATES LAW OFFICE

Solomon Demissie Tegegn

ASSOCIATES LAW OFFICE

Menelik Solomon DASHEN BANK S.C.

Delnessahou Tadesse

TADESSE—COUNSELOR

AND ATTORNEY-AT-LAW

Kebede Shai

PWC

YICHALAL TRANSIT

FORWARDING PLC

SERVICE AND FREIGHT

ETHIOPIA REVENUES AND

DELNESSAHOU TADESSE—COUNSELOR

AND ATTORNEY-AT-LAW

ETHIOPIA REVENUES AND

GREEN INTERNATIONAL

Getu Shiferaw Deme

Wondwossen Sintayehu

CUSTOMS AUTHORITY (ERCA)

MEHRTEAB LEUL & ASSOCIATES

CUSTOMS AUTHORITY (ERCA)

Mekdes Mezgebu

MESFIN TAFESSE AND

Nuredin Mohammed

MESFIN TAFESSE AND

ASSOCIATES LAW OFFICE

DAYE BENSA EXPORT PLC

ASSOCIATES LAW OFFICE

AUTHORIZED AUDITORS

Mahlet Mesganaw Getu

DAGNACHEW TESFAYE AND MAHLET MESGANAW

INSTALLATION SUPPLY

Getnet Yawkal Mebratu

GETNET YAWKAL LAW OFFICE

PACKFORD INTERNATIONAL

HABTEWOLD MENKIR AND

CO CHARTERED CERTIFIED

243

Ashenafi Tarekegn Asfaw

Shumet Asmamaw CITY ADMINISTRATION OF ADDIS ABABA— CONSTRUCTION BUREAU

Sisay Asres FLK TRADING PLC

Yodit Assefa THE MOTOR & ENGINEERING COMPANY

Ato Awoke Asfaw AWOKE ASFAW AUTHORIZED ACCOUNTING

Atkilit Bekele MESFIN TAFESSE AND

ASSOCIATES LAW OFFICE Fekadu Bekele ETHIOPIA REVENUES AND

CUSTOMS AUTHORITY (ERCA) Nega Binalfew BINALFEW LAW FIRM

Hanna Betachew Birhanu

MEHRTEAB LEUL & ASSOCIATES Semere Wolde Bonger NATIONAL BANK OF ETHIOPIA

Hailu Burayu LAWYER

Dawit Daniel HD ETHIOPIAN COFFEE

Addis Demeke

OF ADDIS ABABA-

CITY ADMINISTRATION

Nebiyu Desta Nebiyu

CITY ADMINISTRATION

Fekadu Gebremeskel

CONSTRUCTION BURFAU

Simon Getachew Kassaye

FEKADU PETROS LEGAL SERVICE

TRANS ETHIOPIA PLC-TEPLCO

TRANS ETHIOPIA PLC-TEPLCO

Temesgen Fridaw

OF ADDIS ABABA-

Berhane Ghebrav

& ASSOCIATES

Varad Guta

Nuru Hassen

Dawit Hundesa

OF ADDIS ABABA-

Apollo Karumba

Ato Kassim Fite

Wouhih Kehede

WOUHIB KEBEDE

AND ASSOCIATES

DASHEN BANK S.C.

Yosef Kebede

Belav Ketema

PWC KENYA

CITY ADMINISTRATION

CONSTRUCTION BUREAU

STATE OF OROMIA URBAN LAND TENURE REGISTRATION

BELAY KETEMA LAW OFFICE

& INFORMATION AGENCY

BERHANE GHEBRAY

Asheber Hailesilassie

PWC

CONSTRUCTION BUREAU

TRADING PLC Wondowosen Degefa ETHIOPIA REVENUES AND CUSTOMS AUTHORITY (ERCA) Gaim Yibrah Tesema GAIM YIRRAH

Seyoum Yohannes Tesfay GETS LAW OFFICE

Gizeshwork Tessema GIZE PLC

Wossenveleh Tigu MESFIN TAFESSE AND ASSOCIATES LAW OFFICE

Getahun Walelgn MESFIN TAFESSE AND ASSOCIATES LAW OFFICE

Fasil Woldeyohannes GIRMA AND FASIL AUDIT SERVICE PARTNERSHIP

Tameru Wondmagegnehu Getahun Worku I AW/YFR

Mekidem Yehives MESFIN TAFESSE AND ASSOCIATES LAW OFFICE

Demeke Zegeve CITY ADMINISTRATION

OF ADDIS ABABA-CONSTRUCTION BUREAU Sintayehu Zeleke

FEDERAL HIGH COURT

FUI

Eddielin Almonte PWC FIJI

Lisa Apted KPMĠ

Nicholas Barnes MUNRO LEYS

Jone Cavubati FIII EXPORT COUNCIL

Rhea Chand MUNRO LEYS

Sangeeta Chand MINISTRY OF JUSTICE

Suresh Chandra MC LAWYERS

William Wylie Clarke HOWARDS LAWYERS

Visvanath Das FIJI REVENUE AND CUSTOMS SERVICE

Anthony Frazier Dilip Jamnadas

JAMNADAS AND ASSOCIATES

Jerome Kado PWC FIII

Mohammed Afzal Khan KHAN & CO. BARRISTERS & SOLICITORS

Emily King MUNRO LEYS

Peter Ian Knight CROMPTONS SOLICITORS

Madhulesh Lakhan WILLIAMS & GOSLING LTD.

Tamiana Low MUNRO LEYS

Hemendra Nagin SHERANI & CO.

Jon Orton ORTON ARCHITECTS

Pradeep Patel BDO

Ramesh Prasad Lal CARPENTERS SHIPPING

Mele Rakai SHERANI & CO. Rahul Ral CARPENTERS SHIPPING Janet Raman

MUNRO LEYS Jagindar Singh CARPENTERS SHIPPING

James Sloan SIWATIBAU & SLOAN

Narotam Solanki PWC FIII Jone Vuli WESTPAC BANKING

CORPORATION

FINLAND

Manne Airaksinen ROSCHIER ATTORNEYS LTD. Timo Airisto

WHITE & CASE Petri Avikainen

WHITE & CASE

Hillevi Ekstrom OY NIKLASHIPPING LTD.

Esa Halmari HEDMAN PARTNERS

Johanna Haltia-Tapio HANNES SNELLMAN ATTORNEYS LTD.

Seppo Havia DITTMAR & INDRENIUS

Harri Hirvonen PWC FINI AND

Henni Hokkanen EVERSHEDS ATTORNEYS LTD.

Jussi Hulkkonen FINNISH NATIONAL BOARD OF CUSTOMS

Pekka Jaatinen CASTRÉN & SNELLMAN ATTORNEYS LTD.

luuso lokela SUOMEN ASIAKASTIETO OY

Mika Karppinen HANNES SNELLMAN

ATTORNEYS LTD. Katariina Kasi EVERSHEDS ATTORNEYS LTD.

Marta Kauppinen HANNES SNELLMAN ATTORNEYS LTD.

Lalli Knuutila FINNISH PATENT AND

REGISTRATION OFFICE Milla Kokko-Lehtinen PWC FINLAND

Lisa Koskela DITTMAR & INDRENIUS

Jukka-Pekka Kunnari ROSCHIER ATTORNEYS LTD.

Pia Laaksonen WHITE & CASE

Kaisa Lamppu PWC FINLAND

Jaakko Maijala

Patrik Lindfors LINDFORS & CO. ATTORNEYS-AT-LAW LTD.

Patrick Lindgren LAW OFFICE ADVOCARE

RUSSELL BEDFORD INTERNATIONAL

Olli Mäkelä HANNES SNELLMAN ATTORNEYS LTD.

Kimmo Mettälä KROGERUS ATTORNEYS LTD. Linda Miettinen EVERSHEDS ATTORNEYS LTD.

Mia Mokkila ROSCHIER ATTORNEYS LTD. Ilari Mustonen

CASTRÉN & SNELLMAN ATTORNEYS LTD.

Janne Nurminen ROSCHIER ATTORNEYS LTD.

Emma Nyyssölä WHITE & CASE

Julia Parikka HANNES SNELLMAN ATTORNEYS LTD.

Sampsa Pekkinen ROSCHIER ATTORNEYS LTD.

Arttur Puoskari

WHITE & CASE Mikko Rajala BIRD & BIRD ATTORNEYS LTD.

Vuokko Rajamäki ROSCHIER ATTORNEYS LTD.

Krista Rekola WHITE & CASE

Ingrid Remmelgas ROSCHIER ATTORNEYS LTD.

Jasse Ritakallio LINDFORS & CO. ATTORNEYS-AT-LAW LTD.

Mikael Ruotsi HEDMAN PARTNERS

Petri Seppälä PWC FINLAND

Nikolas Sjöberg KROGERUS ATTORNEYS LTD.

Tuomo Tanttu PWC FINLAND

Toivo Utso HELSINKI ENTERPRISE AGENCY

Tuuli Vapaavuori-Vartiainen EVERSHEDS ATTORNEYS I TD

Seija Vartiainen PWC FINLAND

Marko Vuori KROGERUS ATTORNEYS LTD.

Anu Waaralinna ROSCHIER ATTORNEYS LTD.

Gunnar Westerlund ROSCHIER ATTORNEYS LTD.

FRANCE

ALLEZ & ASSOCIÉS GTF MAIRIE DE PARIS

UNION FRANCAISE DE L'ÉLECTRICITÉ

Nadhia Ameziane DENTONS

Bruno Amigues AMIGUES AUBERTY JOUARY POMMIER

Yves Ardaillou RERSAY ASSOCIES

Anne-Valérie Attias-Assouline PWC SOCIÉTÉ D'AVOCATS

Julien Bellapianta ATS INTERNATIONAL

Hervé Beloeuvre FIDLICIAIRE RELOFUVRE FT ASSOCIÉS

Anis Benissad I ANOLIAR PARTNERS Florence Bequet-Abdou PWC SOCIÉTÉ D'AVOCATS Eva Kopelman

Ruben Koslar

Paul Lafuste

VEIL JOURDE

JEANTET AARPI

Mohamed Lanouar

LANOUAR PARTNERS

Daniel Arthur Laprès

AVOCAT À LA COUR

PWC SOCIÉTÉ D'AVOCATS

D'APPEL DE PARIS

Annie Le Berre

Alann Le Guillou

WHITE & CASE

Elsa Lourdeau

DENTONS

MAYER BROWN

INTERNATIONAL LLP

Wladimir Mangel

INTERNATIONAL LLP

MATHEZ TRANSPORTS

INTERNATIONAUX SA

BANOUF DF FRANCE

INTERNATIONAL LLP

Nathalie Nègre-Eveillard

PWC SOCIÉTÉ D'AVOCATS

Catherine Ottaway HOCHE SOCIÉTÉ D'AVOCATS

GIDE LOYRETTE NOUEL

MEMBER OF LEX MUNDI

Nathalie Morel

MAYER BROWN

WHITE & CASE

Michel Nisse

Hugo Pascal

Arnaud Pelpel

PEIPEI AVOCATS

Thomas Philippe

MAYER BROWN

INTERNATIONAL LLP

Jean-Francois Riffard

Nicolas Rontchevsky

DE DROIT

AVOCAT ET PROFESSEUR

AGRÉGÉ DES FACULTÉS

Pierre-Yves Rossignol

SCP GRANRUT AVOCATS

GIDE LOYRETTE NOUEL,

MEMBER OF LEX MUNDI

Philippe Roussel Galle

Abibatou Samb-Diouck

ETUDE SAMB-DIOUCK

Pierre-Nicolas Sanzey

Emmanuel Schulte

BERSAY ASSOCIES

Maxime Simonnet

DENTONS

STEPHENSON HARWOOD

Michael Samol

JEANTET AARPI

WHITE & CASE

Laure Sans

Guillaume Rougier-Brierre

UNIVERSITÉ PARIS DESCARTES

UNIVERSITE CLERMONT

Marie-Hélène Pinard-Fabro

AUVERGNE, ECOLE DU DROIT

PWC SOCIÉTÉ D'AVOCATS

Corinne Millot-Dumazert

MAYER BROWN

Frédéric Mercier

Alexandre Majbruch

GIDE LOYRETTE NOUEL, MEMBER OF LEX MUNDI

Pierre Binon BANQUE DE FRANCE

ANDREW BOOTH ARCHITECT

Andrew Booth

Nicolas Bréham

IVCH LAW

Frédéric Cauvin

Jean-Pierre Clavel

Stephan de Groër

Jean-Paul Decorps

Guillaume Delord

INTERNATIONAL LLP

Djaffer Doulache

Segolene Dufetel

INTERNATIONAL LLP

Jean-Marc Dufour

SOLVEIG AVOCATS

PWC SOCIÉTÉ D'AVOCATS

PWC SOCIÉTÉ D'AVOCATS

CONSEIL SUPÉRIEUR DU

Philippe Durand

Benoit Fauvelet

Ingrid Fauvelière

JEANTET AARPI

Ivan Féron

Louis Feuillée

WHITE & CASE

Nataline Fleury

ASHURST LLP

Lionel Galliez

NOTARIAT (PARIS)

Nassim Ghalimi

VEIL JOURDE

Régine Goury

MAYER BROWN

Francois Grenie

Kevin Grossmann

Mahmoud Hassen

JEANTET AARPI

CABINET HERNÉ

JOBERT & ASSOCIÉS

Philippe Jouary AMIGUES AUBERTY

JOUARY POMMIER

LANOUAR PARTNERS

Abdelmalek Kherbachene

Pierre Herné

Marc lobert

I AWYFR

CABINET GROSSMANN

Karl Hepp de Sevelinges

INTERNATIONAL LLP

BANQUE DE FRANCE

INTERNATIONAL

Odile Dupeyré

FRANCE ECOMMERCE

MAYER BROWN

CABINET RCA

MAYER BROWN

ETUDE MAÎTRE JEAN-

JEANTET AARPI

PAUL DECORPS

RTF INTERNATIONAL

ELECTRICITÉ RÉSEAU

DISTRIBUTION FRANCE

Patricia Cadet-Racinoux

Isabelle-Victoria Carbuccia

PWC SOCIÉTÉ D'AVOCATS

SCP JEAN-PIERRE CLAVEL

Isabelle Smith Monnerville SMITH D'ORIA

Lionel Spizzichino WILLKIE FARR & GALLAGHER LLP

Antoine Tadros WHITE & CASE

Pierre Tarrade CONSEIL SUPÉRIEUR DU NOTARIAT (PARIS)

Antoine Tsekenis SMITH D'ORIA

Jean-Marc Valot BEYLOUNI CARBASSE GUÉNY VALOT VERNET

Frederic Varin FRÉDÉRIC VARIN ET CLAUDIA VARIN NOTAIRES ASSOCIÉS

François Vergne GIDE LOYRETTE NOUEL, MEMBER OF LEX MUNDI

Déborah Viaud HOCHE SOCIÉTÉ D'AVOCATS Ronène Zana

PWC SOCIÉTÉ D'AVOCATS

Stephane Zecevic LES NOTAIRES DU QUAI VOLTAIRE

GABON

BOLLORE TRANSPORT & LOGITICS GABON

CONSERVATION DE LA PROPRIETÉ FONCIÈRE ET DES HYPOTHÈQUES

MAIRIE DE LIBREVILLE

MUNICIPALITÉ DE LIBREVILLE Ahmat Abdoulsalam

ACCOUNTING MANAGEMENT

Y.A. Adetona CABINET FIDEXCE

Angéla Adibet DELOITTE JURIDIQUE ET FISCAL

Elisabeth Ajamen BEAC SIÈGE Marcellin Massila Akendengue

SOCIÉTÉ D'ENERGIE ET D'EAU DU GABON (SEEG)

Madeleine Berre DELOITTE JURIDIQUE ET FISCAL

Jean-Pierre Bozec PROJECT LAWYERS

Nicolas Chevrinais EY FFA JURIDIQUE ET FISCAL Regine D'Almeida Mensah

OHADA LEGIS

Samuella Do Rego PRICEWATERHOUSECOOPERS TAX & LEGAL SA

Anaïs Edzang Pouzere PRICEWATERHOUSECOOPERS TAX & LEGAL SA

Gilbert Erangah ETUDE MAÎTRE ERANGAH

Augustin Fang CABINET AUGUSTIN FANG

Anne Gey Bekale ETUDE MAÎTRE GEY BEKALE

Louis Pascal Mbighi *MINISTÈRE DE L'ECONOMIE*

Jean-Joel Mebaley DESTINY EXECUTIVES ARCHITECTS—AGENCE DU BORD DE MER Davy Mendoume *MINISTÈRE DE L'ECONOMIE* Marc Mihindou

FEAG CABINET D'EXPERTISE COMPTABLE

Yannick Mokanda MINISTÈRE DE L'ECONOMIE

Abel Mouloungui ETUDE MAÎTRE ABEL MOULOUNGUI

Clotaire N'dong MINISTÈRE DE L'ECONOMIE, DU COMMERCE, DE L'INDUSTRIE ET DU TOURISME

François Nguema Ebane CABINET ATELIER 5A

Patrick Nzambe DIRECTION GÉNÉRALE DES DOUANES ET DROITS INDIRECTS

Jean Serge Ogoula CELLULE E-TAXES

Fulgence Ongama TRIBUNAL DE PREMIÈRE INSTANCE DE LIBREVILLE

Laurent Pommera PRICEWATERHOUSECOOPERS TAX & LEGAL SA

Hantamalala Rabarijaona JOHN W. FFOOKS & CO.

Valene Ramses RAMSES Christophe Adrien Relongoué PRICEWATERHOUSECOOPERS TAX & LEGAL SA Christian Solofosaona FEAG CABINET D'EXPERTISE COMPTABLE Ines Vaz PRICEWATERHOUSECOOPERS

TAX & LEGAL SA Laetitia Yuinang OLAM INTERNATIONAL

OLAWINNTENNATIONAL

GAMBIA, THE

Victoria Andrews FARAGE ANDREWS LAW PRACTICE

Malick Bah NATIONAL ENVIRONMENT AGENCY

Janko Bass DT ASSOCIATES, INDEPENDENT CORRESPONDENCE FIRM OF DELOITTE TOUCHE TOHMATSU LIMITED

Abdul Aziz Bensouda AMIE BENSOUDA & CO. Amie N.D. Bensouda

AMIE BENSOUDA & CO. Odzangbateh Nutifafa Dake

PWC GHANA Ida Denise Drameh IDA D. DRAMEH & ASSOCIATES

Loubna Farage FARAGE ANDREWS LAW PRACTICE

Dzidzedze Fiadjoe PWC GHANA

Sarane Hydara MAHFOUS ENGINEERING CONSULTANTS

Momodou Jallow *AMIE BENSOUDA & CO.* Lamin S. Jatta

ACCORD ASSOCIATES

Kebba Jobe DABANI ELECTRICAL ENTERPRISE

PERTISE Sulayman M. Joof S.M. JOOF AGENCY

> Basiru Kareem DT ASSOCIATES, INDEPENDENT CORRESPONDENCE FIRM OF DELOITTE TOUCHE

TOHMATSU LIMITED Abdoullah Konateh MAHFOUS ENGINEERING

CONSULTANTS George Kwatia PWC GHANA

Patricia Leers A-LAW INTERNATIONAL LAW FIRM

Anna Njie AMIE BENSOUDA & CO.

Clement Okey PWC GHANA

> Baboucarr Owl NATIONAL WATER AND ELECTRICITY COMPANY LTD.

Sydney Riley OFFICE LEGAL CHAMBERS

Janet Ramatoulie Sallah-Njie TORODO CHAMBERS

Aji Penda B. Sankareh DT ASSOCIATES, INDEPENDENT CORRESPONDENCE FIRM OF DELOITTE TOUCHE TOHMATSU LIMITED

Bakary Sanneh DEPARTMENT OF PHYSICAL PLANNING AND HOUSING

Famara Singhateh A-LAW INTERNATIONAL LAW FIRM

Salieu Taal TEMPLE LEGAL PRACTITIONERS

GEORGIA

Sandro Bakhsoliani INSTA LLC

David Bardavelidze OCEANNET GEORGIA LTD.

Lasha Beraia RUSTAVI METALLURGICAL PLANT

Levan Berdzenishvili GEORGIAN TRANS EXPEDITION LTD.

Tatia Berekashvili MINISTRY OF ECONOMY AND SUSTAINABLE DEVELOPMENT

Nino Berianidze MINISTRY OF ECONOMY AND SUSTAINABLE DEVELOPMENT

Revaz Beridze MCGILL

Sandro Bibilashvili BGI LEGAL

Arsen Bortsvadze AMPER CO. ENERGY SOLUTIONS

Anna Chikovani DECHERT GEORGIA LLC

Ekaterine Danelia NODIA, URUMASHVILI & PARTNERS

Valerian Davitaia GEORGIAN STOCK EXCHANGE Rusudan Dochviri TELASI Khatia Esebua *ALLIANCE GROUP HOLDING* Mariam Gabashvili ACKNOWLEDGMENTS

Elnur Mammadov

DECHERT GEORGIA LLC

ASSOCIATED (LPA) LLC

LAW OFFICE MIGRIAULI

GEORGIA REVENUE SERVICE

Giorgi Mikautadze

TBILISI CITY COURT

Tamar Morchiladze

Kakhaber Nariashvili

NODIA, URUMASHVILI

Tamta Nutsubidze

BEGIASHVILI & CO.

Maia Okruashvili

GEORGIAN LEGAL

Tamta Otiashvili

George Paresishvili

Simon Parsons

PWC GEORGIA

Nathia Sakhokia

NATIONAL BUREAU

OF ENFORCEMENT

Levan Samanishvili

Mikheil Sarjveladze

Edvard Shermadini

GEORGIAN FARMERS'

Manzoor Shah

ASSOCIATION

Tea Sonishvili

Giorgi Tavartkiladze

Tamara Tevdoradze

GIANTI LOGISTICS

Tamar Tvildiani

Kote Ukleba

Samson Uridia

Ana Utsunashvili

OF ENFORCEMENT

Zviad Voshakidze

TELASI

NATIONAL BUREAU

Vakhtang Tsintsadze

Antonina Tselovalnikova

MINISTRY OF ECONOMY AND

SUSTAINABLE DEVELOPMENT

ELECTRICAL SERVICE GROUP

GEORGIA REVENUE SERVICE

TOYOTA CAUCASUS LLC

Irina Sigua

DFI OITTF

BGI LEGAL

MINISTRY OF JUSTICE

OCEANNET GEORGIA LTD

GLOBALINK LOGISTICS GROUP

GEORGIA REVENUE SERVICE

MINISTRY OF ECONOMY AND

SUSTAINABLE DEVELOPMENT

LIMITED LAW OFFICES

PARTNERSHIP LAW FIRM

MINISTRY OF ECONOMY AND

GEORGIAN STOCK EXCHANGE

SUSTAINABLE DEVELOPMENT

Sophie Natroshvili

Nicola Mariani

Elene Mebonia

LEGAL PARTNERS

Salome Meladze

Roin Migriauli

& PARTNERS

la Mikhelidze

BGI LEGAL

BĠI LEGAL

Lasha Nodia

& PARTNERS

BGI LEGAL

245

MCGILL Teymuraz Gamrekelashvili TFI ASI

Archil Giorgadze DECHERT GEORGIA LLC

Givi Giorgadze

INVESTORS COUNCIL

Denis Glushak VENI LTD.

Lasha Gogiberidze

Marika Gogoladze NOTARY CHAMBER OF GEORGIA

Alexander Gomiashvili JSC CREDIT INFO GEORGIA

Goga Gujejiani

Nana Gurgenidze LEGAL PARTNERS ASSOCIATED (LPA) LLC Eter Iosebidze

Tamar likia

DECHERT GEORGIA LLC George Jugeli

INVESTORS COUNCIL David Kakabadze GEORGIAN LEGAL PARTNERSHIP LAW FIRM

MINISTRY OF ECONOMY AND

SUSTAINABLE DEVELOPMENT

Grigol Kakauridze

Nikoloz Kakauridze

MONTAGE GEORGIA

NATIONAL AGENCY OF PUBLIC REGISTRY

GEORGIA REVENUE SERVICE

ALLIANCE GROUP HOLDING

Irakli Kandashvili

Mari Khardziani

Ani Khoielani

Dachi Kinkladze

Nino Kotishadze

LEGAL PARTNERS

Nino Kvinikadze

NODIA. URUMASHVILI

Aieti Kukava

& PARTNERS

Danelia Lasha

AZIMUTI I TD

Ela Lekishvili

Irakli Lekishvili

Tea Loladze

MCGILI

TOYOTA CAUCASUS LLC

MINISTRY OF ECONOMY AND

SUSTAINABLE DEVELOPMENT

Mirab-Dmitry Lomadze

Sofia Machaladze

Amiran Makaradze

LIMITED LAW OFFICES

REGIASHVILL & CO

Irakli Mamaladze

TEGETA MOTORS

F-CHAIN

ASSOCIATED (LPA) LLC

BGI LEGAL

AZIMUTI LTD.

David Kakhiani

GERMANY

DIAZ REUS & TARG LLP STROMNETZ BERLIN GMBH Cihangir Agdemir

Christoph Auchter SHEARMAN & STERLING LLP

Marc Bäumer REED SMITH LLP

REED SMITH LLP

Anna-Lena Baur GSK STOCKMANN + KOLLEGEN

Francis Bellen REED SMITH LLP

Henning Berger WHITE & CASE

Jennifer Bierly GSK STOCKMANN + KOLLEGEN

Justus Binder REED SMITH LLP

Ulrike Elisabeth Bischof REED SMITH LLP

Heiko Büsing PRICEWATERHOUSECOOPERS LEGAL AKTIENGESELLSCHAFT RECHTSANWALTSGESELLSCHAFT

Thomas Büssow PWC GERMANY

Christiane Conrads PRICEWATERHOUSECOOPERS LEGAL AKTIENGESELLSCHAFT RECHTSANWALTSGESELLSCHAFT

Helge Dammann PRICEWATERHOUSECOOPERS LEGAL AKTIENGESELLSCHAFT RECHTSANWALTSGESELLSCHAFT

Sercan Özer Demiral KIRKLAND & ELLIS LLP

Duc Anh Do ARVIGOR TRADING & CO. GMBH

Andreas Eckhardt PRICEWATERHOUSECOOPERS LEGAL AKTIENGESELLSCHAFT RECHTSANWALTSGESELLSCHAFT

Sigrun Erber-Faller NOTARE ERBER-FALLER UND VORAN

Johann-Friedrich Fleisch KANZLEI FLEISCH

Alexander Freiherr von Aretin GRAF VON WESTPHALEN RECHTSANWÄLTE PARTNERSCHAFT

Simon Grieser REED SMITH LLP

Jane Grinblat REED SMITH LLP

Andrea Gruss MERGET + PARTNER

Klaus Günther OPPENHOFF & PARTNER

Marc Alexander Häger OPPENHOFF & PARTNER

Robin Halbow PWC GERMANY

Sebastian Harder PRICEWATERHOUSECOOPERS LEGAL AKTIENGESELLSCHAFT RECHTSANWAITSGESELISCHAFT

Maximilian Heufelder KIRKLAND & ELLIS LLP

Tina Hoffmann MAYER BROWN LLP Götz-Sebastian Hök Dr. HÖK STIEGLMEIER & PARTNER

Elke Holthausen-Dux MOCK PARTNERSCHAFT VON RECHTSANWÄLTEN MBB

Ralph Hummel AVOCADO RECHTSANWÄLTE

Markus Jakoby JAKOBY RECHTSANWÄLTE Volker Kammel

REED SMITH LLP

Johann Klein BEEH & HAPPICH GMBH— MEMBER OF RUSSELL BEDFORD INTERNATIONAL

Alexander Kollmorgen K&L GATES LLP Jörg Kraffel

WHITE & CASE Iris Kruse REED SMITH LLP Ernst-Otto Kuchenbrandt DELITSCHE BUNDESBANK

Baerbel Kuhlmann *EY* Claudia Kuhn

REED SMITH LLP

Andreas Lange MAYER BROWN LLP

Peter Limmer NOTARE DR. LIMMER & DR. FRIEDERICH

Steffen Lindemann MAYER BROWN LLP Kevin Löffler

SHEARMAN & STERLING LLP Andreas Löhdefink

SHEARMAN & STERLING LLP Sacha Lürken KIRKLAND & ELLIS LLP

Roland Maaß LATHAM & WATKINS LLP

Nora Matthaei AVOCADO RECHTSANWÄLTE

Werner Meier SIMMONS & SIMMONS LLP

Frank Mizera REED SMITH LLP

Marius Moeller PWC GERMANY

Rositsa Nacheva KIRKLAND & ELLIS LLP

Wolfgang Nardi KIRKLAND & ELLIS LLP

Martin Ostermann MAGMA ARCHITECTURE

Dirk Otto DENK RECHTSANWAELTE

Nadine Pieper MAYER BROWN LLP John Piotrowski

JAKOBY RECHTSANWÄLTE Moritz Pottek

PRICEWATERHOUSECOOPERS LEGAL AKTIENGESELLSCHAFT RECHTSANWALTSGESELLSCHAFT Anselm Reinertshofer

MAYER BROWN LLP

REED SMITH LLP Sebastian Reinsch

JANKE & REINSCH Malte Richter Martina Rothe ASHURST LLP John-Patrick Scherer

LATHAM & WATKINS LLP Philip Schmidt REED SMITH LLP

Justus Schmidt-Ott RAUE LLP

Volker Schwarz

HEUSSEN RECHTSANWALTSGESELLSCHAFT MBH

Mike Silin DHL CZECH REPUBLIC

Kai Sebastian Staak PRICEWATERHOUSECOOPERS LEGAL AKTIENGESELLSCHAFT RECHTSANWALTSGESELLSCHAFT

Kolja Stehl SHEARMAN & STERLING LLP

> Karl-Thomas Stopp MOCK PARTNERSCHAFT VON RECHTSANWÄLTEN MBB

Jürgen Streng MAYER BROWN INTERNATIONAL LLP

Stephan Strothenke TOMIK-PARTNER MBB

Tobias Taetzner PWC GERMANY

Heiko Vogt PANALPINA WELTTRANSPORT GMBH

Urte von Raczeck SCHUFA HOLDING AG

Christopher Wagner PRICEWATERHOUSECOOPERS LEGAL AKTIENGESELLSCHAFT RECHTSANWAITSGESELISCHAFT

Carla Anna Barbara Weinhardt WHITE & CASE

Matthias Weissinger SHEARMAN & STERLING LLP

Hartmut Wicke NOTARE DR. WICKE UND HERRI FR

Marco Wilhelm MAYER BROWN LLP

Victoria Willcox-Heidner TOMIK-PARTNER MBB Thomas Winkler

DOMUS AG—MEMBER OF RUSSELL BEDFORD INTERNATIONAI

Stefan Wirsch LATHAM & WATKINS LLP

Gerlind Wisskirchen CMS HASCHE SIGLE

Uwe Witt PRICEWATERHOUSECOOPERS LEGAL AKTIENGESELLSCHAFT RECHTSANWALTSGESELLSCHAFT

GHANA

Solomon Ackom GRIMALDI GHANA LTD.

George Kingsley Acquah John Acquah *GRIMALDI GHANA LTD.*

Lily Acquaye JLD & MB LEGAL CONSULTANCY

Marc Addae MELMAC ELECTRICALS Larry Adjetey LAW TRUST COMPANY Stella Adu-Donkor

GYANDOH ASMAH & CO. Eric Afful-Baiden

METRO WORKS DEPARTMENT Sena Agbekoh Kimathi Kuenyehia

KIMATHI & PÁRTNERS

Susan-Barbara Kumapley

BENTSI-ENCHILL, LETSA

& ANKOMAH, MEMBER

Eric Nii Yarboi Mensah

Abena Ntrakwah-Mensah

Elikem Nutifafa Kuenyehia

Wordsworth Odame Larbi

Kwadwo Ntrakwah

NTRAKWAH & CO

NTRAKWAH & CO.

ENSAFRICA

CONSULTANT

Joyce Odoi

ENSAFRICA

Reginald Odoi

Sam Okudzeto

BANK OF GHANA

DEPARTMENT

Benjamin Quaye

Shirley Somuah

& SOLICITORS

Ivv Tetteh

NTRAKWAH & CO.

Theophilus Tawiah

Patience Puorideme

PHYSICAL PLANNING

Cynthia Jumu Quarcoo

CQ LEGAL & CONSULTING

Laryea Quartey BAKER TILLY ANDAH + ANDAH

CHARTERED ACCOUNTANTS

MINISTRY OF LAND AND

NATURAL RESOURCES OF

THE REPUBLIC OF GHANA

NOBISFIELDS BARRISTERS

Ebenezer Teye Agawu

AGENCIES LIMITED

AGENCIES LIMITED

Thecla Wricketts

OF LEX MUNDI

OPERATOR SA

GREECE

M.C. Vasnani

CONSOLIDATED SHIPPING

CONSOLIDATED SHIPPING

BENTSI-ENCHILL, LETSA

& ANKOMAH, MEMBER

Manolis Amariotakis

HELLENIC ELECTRICITY

Sophia Ampoulidou

Eve Athanasekou

HELLENIC NOTARY

POTAMITIS-VEKRIS

ELIAS PARASKEVAS

ATTORNEYS 1933

ASSOCIATION

Amalia Balla

Elli Bereti

DISTRIBUTION NETWORK

DRAKOPOULOS LAW FIRM

Evangelos Angelopoulos

E. ANGELOPOULOS LAW OFFICE

METRO WORKS DEPARTMENT

KIMATHI & PARTNERS

Mike Oppong Adusah

SAM OKUDZETO & ASSOCIATES

SAM OKUDZETO & ASSOCIATES

OF LEX MUNDI

Mary Kwarteng

George Kwatia

PWĆ GHANA

PWC GHANA

AB & DAVID

Benjamin Agbotse H & G ARCHITECTS AND CONSULTANTS

Irene Agyenim-Boateng AB & DAVID

George Ahiafor XDSDATA GHANA LTD.

Cecilia Akyeampong PHYSICAL PLANNING DEPARTMENT

Jonathan Amable BENTSI-ENCHILL, LETSA & ANKOMAH, MEMBER OF LEX MUNDI

Mellisa Amarteifio SAM OKUDZETO & ASSOCIATES

Nene Amegatcher SAM OKUDZETO & ASSOCIATES

Ishmael Amuzu-Quaidoo PWC GHANA Kennedy Paschal Anaba

LAWFIELDS CONSULTING

Wilfred Kwabena

Sylvester Appiah

LANDS COMMISSION

Adwoa S. Asamoah-Addo

NANA AKUOKU SARPONG

Fred Asiamah-Koranteng

GYANDOH ASMAH & CO.

XDSDATA GHANA I TD.

XDSDATA GHANA I TD

Thomas Blankson

C. Kwesi Buckman

Amanda Clinton

Rachel Dagadu

Ras Afful Davis

Christina Furler

PWC GHANA

Jerrv Dei

ENSAFRICA

ARCHI-DEV CONSULT

CLINTON CONSULTANCY-

COMPLIANCE SPECIALISTS

BUSINESS REGULATORY

Kwasi Danso Amoah

KIMATHI & PARTNERS

Diana Asonaba Dapaah

SAM OKUDZETO & ASSOCIATES

CLIMATE SHIPPING & TRADING

SAM OKUDZETO & ASSOCIATES

FURLER ARCHITECTS LTD.

Abeku Gyan-Quansah

Rhoda Gyepi-Garbrah

Matilda Idun-Donkor

REINDORF CHAMBERS

KIMATHI & PARTNERS

Amenu Kuenyehia

BOUYGUES CONSTRUCTION

NTRAKWAH & CO.

Roland Horsoo

Anim-Odame

ENSAFRICA

& PARTNERS

Kofi Asmah

Isaac Bening

BANK OF GHANA

George Bersis POTAMITIS-VEKRIS

Dimitris Bimpas IME GSEVEE

Ira Charisiadou CHARISIADOU LAW OFFICE

Viktoria Chatzara *IKRP ROKAS & PARTNERS* Theodora Christodoulou

KLC LAW FIRM Alkistis Christofilou

IKRP ROKAS & PARTNERS

Leda Condoyanni HELLENIC CORPORATE GOUVERNANCE COUNCIL

Eleni Dikonimaki TEIRESIAS SA—BANK INFORMATION SYSTEMS

Panagiotis Drakopoulos DRAKOPOULOS LAW FIRM

Nikolaos Drosos HELLENIC ELECTRICITY DISTRIBUTION NETWORK OPERATOR SA

Elisabeth Eleftheriades KG—KYRIAKIDES GEORGOPOULOS LAW FIRM

Christina Faitakis KARATZAS & PARTNERS LAW FIRM

Katerina Filippatou C. PAPACOSTOPOULOS & ASSOCIATES

Sophia Fourlari COURT OF FIRST INSTANCE

George Frangistas GEFRA

Spyros G. Pilios GENESIS WORLD TRANS

Gerasimos Georgopoulos GENIKO EMBORIKO MITROO—GEMI

Antonis Giannakodimos ZEPOS & YANNOPOULOS LAW FIRM, MEMBER OF LEX MUNDI

Antonios Gkiokas PWC GREECE

Christos Goulas KREMALIS LAW FIRM, MEMBER OF IUS LABORIS

Aikaterini Grivaki PWC GREECE

Effie Ioannou PANHELLENIC EXPORTERS ASSOCIATION (PEA)

Charalampos G. Karampelis KG—KYRIAKIDES GEORGOPOULOS LAW FIRM

Catherine Karatzas KARATZAS & PARTNERS

Rita Katsoula POTAMITIS-VEKRIS

Dionysios Kazaglis SARANTITIS LAW FIRM

Anna Kazantzidou VAINANIDIS ECONOMOU & ASSOCIATES LAW FIRM

Anastasia Kelveridou KG—KYRIAKIDES GEORGOPOULOS LAW FIRM

Georgia Konstantinidou DRAKOPOULOS LAW FIRM

Lena Kontogeorgou NOTARY Zafiria Kosmidou KARATZAS & PARTNERS

Alexia Kourti HELLENIC ELECTRICITY DISTRIBUTION NETWORK OPERATOR SA

Vasiliki (Cecilia) Kousouri KG—KYRIAKIDES GEORGOPOULOS LAW FIRM Dimitrios Kremalis KREMALIS LAW FIRM.

MEMBER OF IUS LABORIS Irene C. Kyriakides KG—KYRIAKIDES

GEORGOPOULOS LAW FIRM Aggeliki Makri KARATZAS & PARTNERS

Evangelos Margaritis DRAKOPOULOS LAW FIRM

Emmanuel Mastromanolis ZEPOS & YANNOPOULOS LAW FIRM, MEMBER OF LEX MUNDI

Alexandros N. Metaxas SARANTITIS LAW FIRM

Afroditi Milidou KARATZAS & PARTNERS

Athena Moraiti STRATOS—MORAITI— STAMELOS LAW OFFICES

Marilisa Myrat KARATZAS & PARTNERS

Anthony Narlis CALBERSON SA

Anastasia Oikonomopoulou KLC LAW FIRM

Kyriakos Oikonomou MINISTRY OF JUSTICE

Athina Palli ZEPOS & YANNOPOULOS LAW FIRM, MEMBER OF LEX MUNDI

Elena Papachristou ZEPOS & YANNOPOULOS LAW

FIRM, MEMBER OF LEX MUNDI Christina Papanikolopoulou ZEPOS & YANNOPOULOS LAW

FIRM, MEMBER OF LEX MUNDI Stavros Papantonis

ACTION AUDITING SA—MEMBER OF RUSSELL BEDFORD INTERNATIONAL Martha Papasotiriou

UNITYFOUR Dimitris E. Paraskevas ELIAS PARASKEVAS ATTORNEYS 1933

Christos Paraskevopoulos KARATZAS & PARTNERS

Orestis Pastelas KLC LAW FIRM Marios Petropoulos

KREMALIS LAW FIRM, MEMBER OF IUS LABORIS

George Polychronakis INCOFRUIT-HELLAS Stathis Potamitis

POTAMITIS-VEKRIS Vicky Psaltaki

SARANTITIS LAW FIRM Mary Psylla

PWC GREECE Paraskevi Res IKRP ROKAS & PARTNERS Orestis Rouchotas SARAKINOS LAW

w

Vassiliki Salaka KARATZAS & PARTNERS Ioannis Sarakinos

SARAKINOS LAW Nikolaos Siakantaris UNITYFOUR

Konstantinos Siakoulis GENIKO EMBORIKO MITROO—GEMI

Chrysovalantou Stampouli KREMALIS LAW FIRM, MEMBER OF IUS LABORIS

Alexia Stratou KREMALIS LAW FIRM, MEMBER OF IUS LABORIS

Georgios Thanopoulos IME GSEVEE

Athanasios Thoedorou John Tripidakis

JOHN TRIPIDAKIS & ASSOCIATES LAW FIRM

Kimon Tsakiris KG—KYRIAKIDES GEORGOPOULOS LAW FIRM

Efthymia Tsaplari KREMALIS LAW FIRM, MEMBER OF IUS LABORIS

Antonios Tsavdaridis IKRP ROKAS & PARTNERS

Panagiota Tsinouli KG—KYRIAKIDES GEORGOPOULOS LAW FIRM

Panagiota D. Tsitsa NOTARY PANAGIOTA TSITSA

Alexia Tzouni POTAMITIS-VEKRIS

Giorgos Vavatsioulas ZEPOS & YANNOPOULOS LAW FIRM, MEMBER OF LEX MUNDI Konstantinos Vlachakis

NOTARY Sofia Xanthoulea JOHN TRIPIDAKIS & ASSOCIATES LAW FIRM

Fredy Yatracou PWC GREECE

GRENADA

DANNY WILLIAMS & CO. GRENADA ELECTRICITY SERVICES LTD.

PHYSICAL PLANNING UNIT

W.R. Agostini W.R. AGOSTINI & CO.

Raymond Anthony RAYMOND ANTHONY & CO.

James Bristol

HENRY, HENRY & BRISTOL Michelle Emmanuel-Steele VERITAS LEGAL

Melissa Garraway SEON & ASSOCIATES

Kim George KIM GEORGE & ASSOCIATES

Carlyle Glean Jr. GLEAN'S CONSTRUCTION & ENGINEERING CO.

Cyrus Griffith LABOUR DEPARTMENT

Annette Henry MINISTRY OF LEGAL AFFAIRS

Keith Hosten HOSTEN'S (ELECTRICAL SERVICES) LTD. Ernie James MINISTRY OF ECONOMIC DEVELOPMENT, PLANNING, TRADE, COOPERATIVES AND INTERNATIONAL BUSINESS ACKNOWLEDGMENTS

Emanuel Callejas

CARRILLO & ASOCIADOS

Natalia Callejas Aquino

AGUILAR CASTILLO LOVE

Rodrigo Callejas Aquino

CARRILLO & ASOCIADOS

BANCO PROMERICA

Delia Cantoral

FΥ

FΥ

Jose Francisco Asensio Camey

Juan Carlos Castillo Chacón

AGUILAR CASTILLO LOVE

Maria Mercedes Castro

Juan Carlos Chavarría

luan Luis De la Roca

REGISTRO MERCANTIL

RUIZ SKINNER-KLEE & RUIZ

ORGANISMO INTERNACIONAL

REGIONAL DE SANIDAD

AGROPECUARIA (OIRSA)

Claudia Lavinia Figueroa

REGISTRO GENERAL

GUATEMALA (RGP)

Lauriano Figueroa

Eduardo Font

Rafael Garavito

BUFETE GARAVITO

QIL+4 ABOGADOS SA

REGISTRO GENERAL

GUATEMALA (RGP)

Y ASOCIADOS LTD.

Pamela Jimenez

Eva Maria Lima

Federico Linares

Andres Lowenthal

QIL+4 ABOGADOS SA

QIL+4 ABOGADOS SA

Juan Andrés Marroquín

CARRILLO & ASOCIADOS

César Enrique Marroquín

Marco Antonio Martinez

SUPERINTENDENCIA DE BANCOS

GUATEMALA

Ruy Llanera

Fernández

López

FEGSA

CPS LOGISTICS

Luis Pedro Martínez

REGISTRO GENERAL

GUATEMALA (RGP)

DE LA PROPIEDAD DE

Ricardo Mendez Tello

QIL+4 ABOGADOS SA

Magbis Mardoqueo Méndez

MUNICIPALIDAD DE

BANCO G&T CONTINENTAL

COMERICAL AMERICANA DE

CONSTRUCCIONES (CONAME)

María Isabel Luján Zilbermann

DF I A PROPIEDAD DE

Carlos Guillermo Herrera

Siomara Arevalo Iralda de

PKF ARÉVALO PEREZ, IRALDA

SYMMETRIC

Paola Haase

Gutierrez

ARIAS I AW

ARIAS LAW

Elisa Lacs

DE LA PROPIEDAD DE

Juan Pedro Falla

GARCÍA & BODÁN

247

Cheney Joseph TROPICAL SHIPPING

Gaius Archaelaus Joseph GRANT JOSEPH & CO. MEMBER OF LEX MUNDI

Henry Joseph PKF INTERNATIONAL

Alicia C. Lawrence SAMUEL PHILLIP & ASSOCIATES

Alison Carvel Lett CUSTOMS

Gail Ann Newton GRENADA PORT AUTHORITY

Rene Parkes

Karen Samuel SAMUEL PHILLIP & ASSOCIATES

Safiya Sawney TRADSHIP INTERNATIONAL

Valentino Sawney TRADSHIP INTERNATIONAL

Michael Stephen

Alana Twum-Barimah

Shireen Wilkinson

& WILKINSON

GUATEMALA

PROTECTORA DE

Leonel Alarcon

Pedro Aragón

ARÍAS

Alburez

GRUPO SANTA FE

CRÈDITO COMERCIAL

INSTAELECTRA XPRESS

ARAGÓN & ARAGÓN

José Alejandro Arévalo

Hugo Arévalo Perez

Y ASOCIADOS LTD.

Elías Arriaza Sáenz

Cindy Arrivillaga

ARIAS LAW

Morales

Axel Beteta

Edgar Bran

CONSORTIUM-RACSA

Rodrigo Barillas Garcia

NOVALES ABOGADOS

Jorge Rolando Barrios

BONILLA, MONTANO,

TORIELLO & BARRIOS

REGISTRO GENERAL

GUATEMALA (RGP)

BANCO PROMERICA

Génesis Burgos

Carlos Cabrera

DE LA PROPIEDAD DE

CARRILLO & ASOCIADOS

CARRILLO & ASOCIADOS

CENTRAL LAW (GUATEMALA)

Elmer Erasmo Beltetón

Erwin Ronaldo Alvarez Urbina

Jorge Luis Arenales de la Roca

SUPERINTENDENCIA DE BANCOS

PKF ARÉVALO PEREZ, IRALDA

SUPREME COURT REGISTRY

WILKINSON, WILKINSON

David R. Sinclair SINCLAIR ENTERPRISES LIMITED

INLAND REVENUE DEPARTMENT

Pedro Mendoza Montano IURISCONSULTI ABOGADOS Y NOTARIOS

Jorge Luis Molina del Cid ARIAS

Edvin Montoya LEXINCORP

Ernesto Morales

Maria Fernanda Morales Pellecer MAYORA & MAYORA SC

Carlos Ortega

MAYORA & MAYORA SC Jorge A. Osoy

MUNICIPALIDAD DE GUATEMALA

Erick Palomo REGISTRO GENERAL DE LA PROPIEDAD DE GUATEMALA (RGP)

Claudia Pereira MAYORA & MAYORA SC

Mélida Pineda

Edi Orlando Pineda Ramírez SUPERINTENDENCIA DE BANCOS

Rafael Pinto MAYORA & MAYORA SC

Gabriela Posadas OIL+4 ABOGADOS SA

Manuel Ramírez EY

Diego Ramírez Bathen GRUPO ICC

Carla Beatriz Ramirez Cabrera DÍAZ-DURÁN & ASOCIADOS CENTRAL LAW

Evelyn Rebuli QIL+4 ABOGADOS SA

Ada Celeste Rios Cruz De Sandoval REGISTRO DE GARANTIAS MOBILIARIAS

Cristina Rodríguez CONSORTIUM—RACSA

Alfredo Rodríguez Mahuad CONSORTIUM—RACSA

Jose Rosales GARCÍA & BODÁN

Luis Alfonso Ruano CGW

Ricardo Santa Cruz Rubi AGEXPORT

Alejandro Solares QIL+4 ABOGADOS SA

Claudia Solares REGISTRO DE GARANTIAS MOBILIARIAS

Klamcy Solorzano MUNICIPALIDAD DE GUATEMALA

Ximena Tercero ARIAS LAW

Arelis Yariza Torres de Alfaro SUPERINTENDENCIA DE BANCOS

Augusto Valenzuela ASOCIACIÓN IBEROAMERICANA DE DERECHO DEL TRABAJO Y DE LA SEGURIDAD SOCIAL— GUILLERMO CABANELLAS

María Fernanda Valenzuela Chapetón VALENZUELA HERRERA & ASOCIADOS Rodrigo Valladares REGISTRO MERCANTIL Juan Carlos Varela Ruano

BUFETE VARELA & ASSOCIADOS Elmer Vargas

ΡΑCΗΕCΟ CΟΤΟ

Ivar Vega RV INSTALACIONES Rudy Villatoro AGUILAR CASTILLO LOVE

Marlon Virula EY

> Kristin Volcipella MAYORA & MAYORA SC

Rogelio Zarceño Gaitán SIGNATURELEX

Federico Zelada CONSORTIUM—RACSA

GUINEA

Diabaté Abass *MINISTÈRE DES TRAVAUX PUBLICS* Yves Constant Amani

CABINET D'AVOCATS BAO & FILS

Pierre Kodjo Avode SYLLA & PARTNERS

Ayelama Bah NOTAIRE AYELAMA BAH

Soulaimane Balde NIMBA CONSEIL SARL

Mamdou Bombi Baldi

Mamadou Barry MINISTÈRE DE LA CONSTRUCTION, DE L'URBANISME ET HABITAT Mody Sory Barry

DIRECTION NATIONALE DES IMPÔTS

Mouhamed Lamine Bayo APIP GUINÉE—AGENCE DE PROMOTION DES INVESTISSEMENTS PRIVÉS

Ismaila Camara MAERSK LOGISTICS SA

Issa Camara DIRECTION NATIONALE DES IMPÔTS

Mamadouba Sanoussy Camara CABINET D'ETUDE SANOUSSY

Souleymane Camara Francis Charles Haba CABINET BABADY ET

FRANCIS SCPA Eric Benjamin Colle TOPAZ MULTI-INDUSTRIES SARL

Fatoumata Condé APIP GUINÉE—AGENCE DE PROMOTION DES INVESTISSEMENTS PRIVÉS

Gabriel Curtis APIP GUINÉE—AGENCE DE PROMOTION DES INVESTISSEMENTS PRIVÉS

Diallo Alpha Oumar Dabola ORDRE NATIONAL DES ARCHITECTES Zakaria Diakité

Ahmadou Diallo CHAMBRE DES NOTAIRES Mamadou Aliou Diallo GROUPE MAD Youssouf Diallo CHAMBRE DES NOTAIRES

Hann Dienaba Keita APIP GUINÉE—AGENCE DE PROMOTION DES INVESTISSEMENTS PRIVÉS

Kabine Doumbouya MINISTÈRE DE LA CONSTRUCTION, DE L'URBANISME ET HABITAT

Barry Fatoumata CABINET ARCHI PLUS

Mohamed Lamine Fofana APIP GUINÉE—AGENCE DE PROMOTION DES INVESTISSEMENTS PRIVÉS

Naby Moussa Fofana BANQUE CENTRALE DE GUINÉE (BCRG)

Soukeina Fofana BANQUE CENTRALE DE GUINÉE (BCRG)

Guy Laurent Fondjo AFRILAND FIRST BANK

Joachim Gbilimou AVOCAT

Morike Kaba BOLLORÉ LOGISTICS

Saran Madigbè Kaba SYLLA & PARTNERS

Fara Anselme Kamano ADMINISTRATION DES GRANDS PROJETS ET DES MARCHÉS PUBLICS

Diawara Karamokoba APIP GUINÉE—AGENCE DE PROMOTION DES INVESTISSEMENTS PRIVÉS

Aribot Karim DIRECTION NATIONALE DES IMPÔTS

Namory Keita DIRECTION NATIONALE DES IMPÔTS

Mariama Ciré Keita Diallo

Jean Wogbo Koivogui APIP GUINÉE—AGENCE DE PROMOTION DES INVESTISSEMENTS PRIVÉS

Houssein Kolda NIMBA CONSEIL SARL

Maténin Kourouma APIP GUINÉE—AGENCE DE PROMOTION DES INVESTISSEMENTS PRIVÉS

Nounké Kourouma ADMINISTRATION DES GRANDS PROJETS ET DES MARCHÉS PUBLICS

Boua Kouyaté SECRÉTARIAT DU DIALOGUE PERMANENT PUBLIC-PRIVÉ

Gbamon Kpoulomou TRIBUNAL DE PREMIÈRE INSTANCE DE MAFANCO

Pierre Lamah COMMISSION NATIONALE OHADA DE GUINÉE

Soumah Mohamed Lamine Sidiki

Kaba Mady ORDRE NATIONAL DES ARCHITECTES

Kaba Moriba CABINET D'AVOCAT KABA MORIBA Raffi Raja *CABINET KOÛMY* Dramé Rougui

Mamadou Saliou Baldé MINISTÈRE DE LA CONSTRUCTION, DE L'URBANISME ET HABITAT Ismael Mendes de Medina

TSK LEGAL ADVOGADOS

Halen Armando Napoco

EOUITAS-ADVOCACIA &

CONSULTORIA JURIDICA

ASSOCIADOS—SOCIEDADE

CENTRO DE FORMALIZAÇÃO

DE ADVOGADOS, SP, RL

DE ADVOGADOS, SP. RL

PINTO PEREIRA & ASSOCIADOS

Carlos Pinto Pereira

ARQUIDIS ESTUDOS

Fernando Tavares

Fernando Teixeira

ORDEM NACIONAL DOS AROUITECTOS

Gabriel Umabano

E JURISCONSULTOS

NOEL'S ELECTRICAL &

Wiston Beckles

FRASER, HOUSTY

ATTORNEYS-AT-LAW

CORREIA & CORREIA LTD.

D & J SHIPPING SERVICES

GUYANA POWER & LIGHT INC.

HUGHES FIELDS & STOBY

Kalam Azad Juman-Yassin

GUYANA POWER & LIGHT INC.

RAM & MCRAE CHARTERED

Clarence Antony Nigel Hughes

HUGHES FIELDS & STOBY

Desmond Correia

Lucia Desir-John

BHW ARCHITECTS

Renford Homer

Nigel Hughes

ASSOCIATION

Kashir Khan

GUYANA OLYMPIC

KHANS CHAMBERS

Rhonda La Fargue

Rakesh Latchana

ACCOUNTANTS

Edward Luckhoo

Harry Noel Narine

PKF INTERNATIONAL

LUCKHOO & LUCKHOO

Orin Hinds

& YFARWOOD

Marcel Bobb

ENGINEERING SERVICES

CORREIA & CORREIA LTD.

RODRIGUES ARCHITECTS LTD.

GUYANA

DIGICOM

TRANSMAR SERVICES I DA

TSK LEGAL ADVOGADOS

Tony Luis Pires

Dickson Seidi

E PROJECTOS

Eduardo Pimentel

Ana Pinelas Pinto

GB LEGAL—MIRANDA

ALLIANCE

Ruth Monteiro

Rosário Paixão

MIRANDA &

DE EMPRESAS

MIRANDA & ASSOCIADOS—SOCIEDADE

E JURISCONSULTOS

David Sandouno BUREAU DES TRAVAUX TOPOGRAPHIQUES

Youssouf Soumahoro

Ibrahim Sow AFRIMARINE SARL

Mohamed Sidiki Sylla SYLLA & PARTNERS

Mohamed Lamine Touré BANQUE CENTRALE DE GUINÉE (BCRG)

Fatoumata Yari Soumah Yansane OFFICE NOTARIAL

GUINEA-BISSAU

BCEAO

CREDITINFO VOLO Duarte Amaral da Cruz MC&A—SOCIEDADE DE ADVOGADOS RL

Luís Antunes LUFTEC—TÉCNICAS ELÉCTRICAS LDA

Tiago Bastos AICEP PORTUGAL GLOBAL

Malam Cassama PRIVATE SECTOR REHABILITATION AND

AGRO-INDUSTRIAL DEVELOPMENT PROJECT Januario Pedro Correia

BANCO DA ÁFRICA

BANCO DA ÁFRICA

OCCIDENTAL

OCCIDENTAL

Aminata Djalo

MADJENS SARL

Mamadjan Djalo

MADJENS SARL

DE EMPRESAS

Monica Indamy

Octávio Lopes

ALLIANCE

Neil Gomes Pereira

CENTRO DE FORMALIZAÇÃO

BISSAU FIRST INSTANCE COURT,

Suzette Maria Lopes da Costa

Graça CONSERVATÓRIA DO REGISTO

COMMERCIAL DIVISION

GB LEGAL-MIRANDA

PREDIAL, COMERCIAL

TRANSMAR SERVICES LDA

Duarte Marques da Cruz

E AUTOMÓVEL

Gregorio Malu

Miguel Mango

AUDI-CONTA LDA

MC&A—SOCIEDADE

Vítor Marques da Cruz

EQUITAS-ADVOCACIA &

CONSULTORIA JURIDICA

MC&A—SOCIEDADE

DE ADVOGADOS RL

Marciano Mendes

DE ADVOGADOS RL

Seco Dafe

Charles Ogle MINISTRY OF LABOUR, HUMAN SERVICES AND SOCIAL SECURITY

Carolyn Paul AMICE LEGAL CONSULTANTS INC.

Christopher Ram RAM & MCRAE CHARTERED

ACCOUNTANTS Ronald Roberts INDEPENDENT CONTRACTOR

Ryan Ross GUYANA POWER & LIGHT INC.

Judy Semple-Joseph CREDITINFO GUYANA

ATTORNEY-AT-LAW

Asa Stuart Shepherd HUGHES FIELDS & STOBY

Josephine Whitehead

Horace Woolford

GUYANA POWER & LIGHT INC.

Roger Yearwood BRITTON, HAMILTON & ADAMS

HAITI

BANQUE DE LA RÉPUBLIQUE D'HAÏTI

Theodore Achille III UNOPS

Marc Kinson Antoine ADEKO ENTERPRISES

Larissa Bogat CABINET LISSADE

Erica Bouchereau Godefroy BROWN LEGAL GROUP

Jean Baptiste Brown BROWN LEGAL GROUP

Martin Camille Cangé ELECTRICITÉ D'HAÏTI

Diggan d'Adesky D'ADESKY IMPORT EXPORT SA Jean-Joseph Exume

VANDAL & VANDAL Svlvie Handal

HUDICOURT-WOOLLEY Nadyne M. Joseph

UNIBANK Christopher Khawly CABINET LISSADE

Luigi Mahfoud

Dieuphète Maloir SAM CONSTRUCTION

Joel Nexil AIR COURRIER & SHIPPING

Jean Yves Noël NOËL, CABINET D'EXPERTS-COMPTABLES

Joseph Paillant BUCOFISC

Micosky Pompilus CABINET D'AVOCATS CHALMERS

Cassandra Reimers CARIFRESH SA

Margarette Antoine Sanon CABINET MARGARETTE ANTOINE SANON

Michel Succar CABINET LISSADE Salim Succar CABINET LISSADE Sibylle Theard Mevs THEARD & ASSOCIES

> Antoine Turnier FIRME TURNIER—COMPTABLE PROFESSIONNELS AGRÉÉS CONSEILS DE DIRECTION

VANDAL & VANDAL

HONDURAS

CNBS—COMISIÓN NACIONAL DE BANCOS Y SEGUROS COMISIÓN NACIONAL DE ENERGÍA GARCÍA & BODÁN

TRANSLINION

Mario Aguero ARIAS LAW

Daniel Aguilera TRANSCOMA

Edward Aguilera TRANSCOMA

Olvin Aguilera

Vanessa Aguilera TRANSCOMA

Juan José Alcerro Milla AGUILAR CASTILLO LOVE

Valmir Araujo OPERADORA PORTUARIA CENTROAMERICANA

José Simón Azcona INMOBILIARIA ALIANZA SA

Vanessa Borjas HONDURAS LOGISTIC

Thomas Brown PCS CENTRAL AMERICA

Andrea Casco BUFETE CASCO & ASOCIADOS

Jorge Omar Casco BUFETE CASCO & ASOCIADOS Tania Vanessa Casco BUFETE CASCO & ASOCIADOS

Natalie Ann Cooper Umaña INVERSIONES CELAQUE SA

Alejandra Cruz CASCO-FORTIN, CRUZ & ASOCIADOS

Jorge Erazo PCS CENTRAL AMERICA

Jose Luis Haya ARQUITECNIC

Jesús Humberto Medina-Alva CENTRAL LAW

Juan Carlos Mejía Cotto INSTITUTO DE LA PROPIEDAD Iván Alfredo Vigíl Molina

ABOGADO Ramón E. Morales PWC HONDURAS

Gabriela Padilla CASCO-FORTIN, CRUZ & ASOCIADOS

Dino Rietti ARQUITECNIC

> Ruth Lorena Rivera GRUPO VESTA

PWC HONDURAS

José Rafael Rivera Ferrari CONSORTIUM LEGAL Milton Gabriel Rivera Urguía Enrique Rodriguez Burchard AGUILAR CASTILLO LOVE Fanny Rodríguez del Cid ARIAS LAW

René Serrano ARIAS LAW

Juan Sinclair EMPRESA NACIONAL DE ENERGÍA ELÉCTRICA

Melissa Torres HONDURAS LOGISTIC Mariano Turnes

OPERADORA PORTUARIA CENTROAMERICANA

Lizzeth Villatoro CASCO-FORTIN, CRUZ & ASOCIADOS

Mauricio Villeda Jr. GUTIERREZ FALLA & ASOCIADOS

Caroll Vilorio AGUILAR CASTILLO LOVE

Roberto Williams CASCO-FORTIN, CRUZ & ASOCIADOS

Mario Rubén Zelaya ENERGÍA INTEGRAL S. DE RL DE CV

Benito Arturo Zelaya Cálix LEXINCORP

HONG KONG SAR, CHINA

KPMG HONG KONG William Barber REED SMITH RICHARDS BUTLER Agnes Chan FY

Albert P.C. Chan THE HONG KONG POLYTECHNIC UNIVERSITY

Bryan Chan SQUIRE PATTON BOGGS

Nick Chan SQUIRE PATTON BOGGS

Vashi Chandiramani EXCELLENCE INTERNATIONAL

Jacqueline Chiu MAYER BROWN JSM

Tony Chu VICTON REGISTRATIONS LTD.

Jimmy Chung RUSSELL BEDFORD HONG KONG—MEMBER OF RUSSELL BEDFORD INTERNATIONAL

Jorge Forton DUN & BRADSTREET (HK) LTD Wilson Fung

MAYER BROWN JSM

Delpha Ho *REED SMITH RICHARDS BUTLER* Keith Man Kei Ho

WILKINSON & GRIST

JLA-ASIA

Kelvin Ip RONALD LU & PARTNERS (HK) LTD.

Kwok Leung Kan MERRY CHINA ASIA LIMITED

Kathy Kun EY Ying Wah Kwok INLAND REVENUE DEPARTMENT, HKSAR Peter Kwon Ashurst Hong Kong Billy Lam ACKNOWLEDGMENTS

HONG KONG ASSOCIATION

OF FREIGHT FORWARDING

King Wai Leonard Chan

TRANSUNION LIMITED

Christopher Whiteley

ASHURST HONG KONG

& LOGISTICS LTD. (HAFFA)

Paul Tsui

II A-ASIA

Neona Wang

Charlton Wong

COMPANY LIMITED

Fergus Wong PWC HONG KONG

REED SMITH RICHARDS BUTLER

Martin Wong THE OFFICIAL RECEIVER'S OFFICE OF THE SPECIAL

ADMINISTRATIVE REGION

WELLDONE ENGINEERING

RUSSELL BEDFORD HONG

BEDFORD INTERNATIONAL

Jenny Yeung EFFICIENCY OFFICE UNDER

EFFICIENCY OFFICE UNDER

THE INNOVATION AND

TECHNOLOGY BUREAU

THE INNOVATION AND

TECHNOLOGY BUREAU

COMPANIES REGISTRY

NATIONAL TAX AND

CUSTOMS ADMINISTRATION

Balázs Balog RÉTI, ANTALL, VÁRSZEGI

& PARTNERS LAW FIRM

SZENT-IVÁNY KOMÁROMI

Farkas Bársony PRICEWATERHOUSECOOPERS

EVERSHEDS SUTHERLAND

Shirley Yeung

Kwok Kuen Yu

HUNGARY

DVM GROUP

Dora Balogh

SÁNDOR SZEGEDI

HUNGARY I TD

Gábor Baruch

Sándor Békési

PARTOS & NORI FT

ÓBUDA-ÚJLAK ZRT

ÓBUDA-ÚJLAK ZRT

Zsuzsanna Cseri CSERI & PARTNERS

ÓBŪDA-ÚJLAK ZRT

PARTOS & NOBLET HOGAN LOVELLS

SZECSKAY ATTORNEYS-AT-LAW

HOGAN LOVELLS

Sándor Benkei

Hédi Bozsonyik

Sárosi Csanád

LAW OFFICES

Varga Emese

Fanni Farkas

BARUCH LAW OFFICE

KONG—MEMBER OF RUSSFI

SHANDONG STARMEN CO. LTD.

OF HONG KONG

Ping Fai Wong

CO. LTD.

Yuan Xu

Erica Xiong

AECOM ASIA

Lillian Wong

249

MAYER BROWN JSM Kai Chiu Lam CLP POWER HONG

KONG LIMITED Tiffany Lam WHITE & CASE

Eva Lau The LAND REGISTRY OF HONG KONG

Ka Shi Lau BCT FINANCIAL LIMITED (BCTF)/ BANK CONSORTIUM TRUST COMPANY LIMITED (BCTC)

Tiffany Lau PWC HONG KONG

Charles Lee PWC HONG KONG

Gina Lee TRANSUNION LIMITED

Charles Leung REED SMITH RICHARDS BUTLER

Pal Leung EFFICIENCY OFFICE, INNOVATION AND TECHNOLOGY BUREAU, HKSARG

SOLICITORS & NOTARIES

ASHURST HONG KONG

SHINEWING SPECIALIST

ADVISORY SERVICES LIMITED

REED SMITH RICHARDS BUTLER

RUSSELL BEDFORD HONG KONG—MEMBER OF RUSSELL

REED SMITH RICHARDS BUTLER

METOPRO ASSOCIATES LIMITED

DUN & BRADSTREET (HK) LTD.

BEDFORD INTERNATIONAL

Kok Leong Ngan

KONG LIMITED

Martinal Ouan

Hin Han Shum

Holden Slutsky

Keith Tam

Tammie Tam

II A-ASIA

Anita Tsang

William Tsang

PACIFIC CHAMBERS

MAYER BROWN JSM

Yuk Ting Fiona Fok

PWC HONG KONG

Y H TSANG & CO.

TRANSUNION LIMITED

Lawrence Tsong

SQUIRE PATTON BOGGS

Jeremy Or

CLP POWER HONG

Samuel Li

Jennv Liu

David Lui

Terry LK Kan

AFCOM ASIA

Psyche S.F. Luk

LOW & KONG

Angel Ng

Mat Ng

JLA-AŠIA

James Ngai

COMPANY LIMITED

FAIRBAIRN CATLEY

SAMUEL LI & CO

Tamas Feher JALSOVSKY LAW FIRM Gvula Gábriel

BOGSCH & PARTNERS Laszlo Gaspar FBIS ARCHITECTS

Mihály Gerhát PRICEWATERHOUSECOOPERS HUNGARY LTD.

Ervin Gombos GMBS KFT

Tamás Halmos PARTOS & NOBLET HOGAN LOVELLS

Dóra Horváth RÉTI, ANTALL, VÁRSZEGI & PARTNERS LAW FIRM

Végh István DR. VEGH ISTVAN LAW OFFICE Andrea Jádi Németh

BPV | JÁDI NÉMETH ATTORNEYS-AT-LAW

Atilla Jambor Dr. JÁMBOR ATTILA LAW OFFICE

Pattantyús Judit ÓBUDA-ÚJLAK ZRT

Ferenc Kalla GTF KFT

Gábor Kertész BDO HUNGARY

Andrea Kladiva CSERI & PARTNERS LAW OFFICES

Gábor Kószó PARTOS & NOBLET HOGAN LOVELLS

Csaba Kovács ELMŰ HÁLÓZATI KFT

Gergely Kovács BOGSCH & PARTNERS

Tamas Locsei PRICEWATERHOUSECOOPERS HUNGARY LTD

Kinga Mekler SÁNDOR SZEGEDI SZENT-IVÁNY KOMÁROMI EVERSHEDS SUTHERI AND

László Mohai MOHAI LAW OFFICE

Noemi Nacsa GMBS KFT

Gyorgy Nadas UNIVERSITY OF DEBRECEN

Viktor Nagy BISZ CENTRAL CREDIT INFORMATION PLC

Sándor Németh SZECSKAY ATTORNEYS-AT-LAW

Christopher Noblet PARTOS & NOBLET HOGAN LOVELLS

Örs Pénzes

Sipka Péter UNIVERSITY OF DEBRECEN

Eszter Piller PRICEWATERHOUSECOOPERS HUNGARY LTD.

Henriett Rabb UNIVERSITY OF DEBRECEN

Rita Rado CSERI & PARTNERS LAW OFFICES Richard Safcsak BISZ CENTRAL CREDIT INFORMATION PLC

lstván Sándor KELEMEN, MESZAROS, SANDOR & PARTNERS

Zsófia Siegler BDO HUNGARY Zsuzsanna Szabó

SÁNDOR SZEGEDI SZENT-IVÁNY KOMÁROMI EVERSHEDS SUTHERLAND

Szilvia Szeleczky BUDAPEST 1ST DISTRICT MUNICIPALITY

Ágnes Szent-Ivány SÁNDOR SZEGEDI SZENT-IVÁNY KOMÁROMI EVERSHEDS SUTHERI AND

Angéla Szőke BDO HUNGARY Jenő Szöllősy ICT EURÓPA FINANCE LTD.

Adám Tóth DR. TÓTH ÁDÁM KÖZIFGYZŐI IRODA

Daniel Veres JALSOVSKY LAW FIRM

József Vizer RSM HUNGARY TAX AND FINANCIAL ADVISORY SERVICES PLC

Miklós Weiczer PARTOS & NOBLET HOGAN LOVELLS

Marton Leo Zaccaria UNIVERSITY OF DEBRECEN

ICELAND

REYKJAVIK MUNICIPAL BUILDING CONTROL OFFICER Benedikt Egill Árnason LOGOS, MEMBER OF LEX MUNDI Guðrún Birgisdóttir

LOGIA LAW OFFICE Dadi Bjarnason

LAGAHVOLL SLF Karen Bragadóttir TOLLSTJÓRI—DIRECTORATE

OF CUSTOMS Margret Anna Einarsdottir JÓNATANSSON & CO.

LEGAL SERVICES Eymundur Einarsson ENDURSKOÐUN OG

RÁÐGJÖF EHF Ásta Margrét Eiríksdóttir BBA LEGAL

Ólafur Eiríksson LOGOS, MEMBER OF LEX MUNDI

> Hjörtur Grétarsson *REGISTERS ICELAND* Anna Björg Guðjónsdóttir

BBA LEGAL Gudrun Gudmundsdottir JÓNAR TRANSPORT

Marta Guðrún Blöndal COURT OF ARBITRATION OF THE ICELAND CHAMBER OF COMMERCE

Halldor Karl Halldorsson FJELDSTED & BLÖNDAL LEGAL SERVICES Reynir Haraldsson JÓNAR TRANSPORT

Hörður Davíð Harðarson TOLLSTJÓRI—DIRECTORATE OF CUSTOMS

Jón Ingi Ingibergsson PWC ICELAND

Aðalsteinn E. Jónasson LEX LAW OFFICES

Hróbjartur Jónatansson JóNATANSSON & CO. LEGAL SERVICES

Jóhanna Áskels Jónsdóttir PWC ICELAND

Axel Ingi Magússon JÓNATANSSON & CO. LEGAL SERVICES

Bjorn Mar Olafsson *PWC ICELAND* Kristián Pálsson

JÓNAR TRANSPORT

Ásgeir Á. Ragnarsson BBA LEGAL

Jóhann Tómas Sigurðsson LAGAHVOLL SLF

Rúnar Svavar Svavarsson VEITUR, DISTRIBUTION-ELECTRICAL SYSTEM

Jón Þórarinsson CREDITINFO ICELAND

Helgi Þór Þorsteinsson LEX LAW OFFICES

Steinþór Þorsteinsson TOLLSTJÓRI—DIRECTORATE OF CUSTOMS

Agla Eir Vilhjálmsdóttir COURT OF ARBITRATION OF THE ICELAND CHAMBER OF COMMERCE

Jon Vilhjalmsson EFLA CONSULTING ENGINEERS

INDIA

AUM ARCHITECTS BRIHANMUMBAI CUSTOM BROKERS ASSOCIATION

Consulta Juris

GEO-CHEM LABS SGS INDIA

Shree Gayatri Organic AND Herbal Products

Ajay Abad SKP BUSINESS CONSULTING LLP Alfred Adebare

LEXCOUNSEL

Ca Surabhi Agarwal SS KOTHARI MEHTA & CO. Kritika Agarwal

MAJMUDAR & PARTNERS

Vivek Kumar Agarwal LUTHRA & LUTHRA LAW OFFICES

Amish Agashiwala ARCHITECT

Omprakash Agrawal NAGARKOT FORWARDERS PVT. LTD.

Saloni Agrawal NAGARKOT FORWARDERS PVT. LTD.

Subhash Agrawal JAWARHARLAL NEHRU CUSTOMS HOUSE Nishant Ahlawat NISHANT AHLAWAT LAW OFFICES

Yogesh Bhattarai

TRII FGAI

Parag Bhide

Nidhi Bothra

SECRETARIES

Sudeen D. Cecil

Leena Chacko

K K Chadha

ARCHITECT

KNM & PARTNERS

Harshala Chandorkar

Anju Bajaj Chandra

DEI HI DISTRICT COURT

J. SAGAR ASSOCIATES,

Jvoti Chaudhari

ADVOCATE

Aseem Chawla

PHOENIX LEGAL

Chandni Chawla

SINGH & ASSOCIATES,

ADVOCATES AND SOLICITORS

PHOENIX LEGAL

Maniula Chawla

PHOENIX LEGAL

Priyanka Choksi

DÉSAI & DIWANJI

Poorvi Chothani

Balbir Singh Dalal

NISHANT AHLAWAT

Subodh Dandwate

SKP BUSINESS CONSULTING LLP

LAWQUEST

LAW OFFICES

Neelesh Datir

Krunal Davda

Amin Davani

Sunil Deole

DEOLE BROS.

Raiesh Dere

Anand Desai

DSK LEGAL

Milan Desai

Nimish Desai

Vishwang Desai

DESAI & DIWANJI

KOCHHAR & CO.

Roshnek Dhalla

Ashok Dhingra

Akarshita Dhawan

O.P. KHAITAN & CO.

ASHOK DHINGRA ASSOCIATES

LITTLE & CO.

Pushkar Deshpande

AMBICA CARGO

FORWARDERS PVT. LTD.

lav Desai

ARYA OFFSHORE

SERVICES PVT. LTD.

NHD FORWARDERS PVT. LTD.

NHD FORWARDERS PVT. LTD.

ΔI RIFΔ

Daizy Chawla

Prashant Chauhan

Sravani Channapragada

ADVOCATES & SOLICITORS

I EGASIS SERVICES PRIVATE

TRANSUNION CIBIL LIMITED

KHAITAN & CO.

VINOD KOTHARI & CO.

PRACTICING COMPANY

AMARCHAND & MANGALDAS & SURESH A. SHROFF & CO.

Uday Singh Ahlawat AHLAWAT & ASSOCIATES

Sidhant Ajmera KNM & PARTNERS

Vinod Ambavat AMBAVAT JAIN & ASSOCIATES LLP

Abhishek Anand D.S. LEGAL

Bharat Anand O.P. KHAITAN & CO.

Harshit Anand TRILEGAL

Nand Gopal Anand JURIS CORP

Pravin Anand ANAND AND ANAND

Kalyan Arambam I.L.A. PASRICH & COMPANY

Rajeev Awasthi AWASTHI AND ASSOCIATES

Tarun Baidya VARDHAMAN CUSTOMS CLEARING & FORWARDING AGENCIES

Shashi Bala MUNICIPAL CORPORATION OF GREATER MUMBAI

P. V. Balasubramaniam BFS LEGAL

Pallavi Banerjee J. SAGAR ASSOCIATES, ADVOCATES & SOLICITORS

Pritam Banerjee DEUTSCHE POST DHL GROUP

Neeraj Bansal

PORT TRUST

KPMG

Sanchit Bansal

Hardeep Batra

Neeraj Bhagat

Gargi Bhagwat

AND COMPANY

M.L. Bhakta

KANGA & CO

Amit Bhandari

CONSULTANCY

Aiav Bhargava

M.P. Bharucha

Ankit Bhasin

Moksha Bhat

TRILEGAL

PWC INDIA

AZB & PARTNERS

Dina Bhattachariee

LTD.—TRANSONIC

Saurav Bhattacharya

Sukanya Bhattacharya

LUTHRA & LUTHRA LAW OFFICES

TRANSONIC IDEAS PVT

CUSTOMIZATIONS PVT. LTD.

Pradeep Bhandari

INTUIT MANAGEMENT

Ó.P. KHAITAN & CO.

BHARUCHA & PARTNERS

VAISH ASSOCIATES ADVOCATES

DIVEKAR BHAGWAT

CENTRAL BOARD OF

EXCISE & CUSTOMS

NEERAJ BHAGAT & CO.

JAWAHARI AL NEHRU

Vikas Mehta

Sachin Menon

Akash Mishra

Sharad Mishra

Shivani Mishra

Saurabh Misra

& ASSOCIATES,

Ritika Modee

Hemal Modi

O. Mohandas

Priyanka Mongia

Aditya Mukherjee

INFRA PVT ITD

Priyanka Naik

Rakesh Nair

Rajiv Nakhare

Ratnakar Nama

Vaibhav Nautival

SERVICES PVT. LTD.

Harendar Neel

Shiju P.V.

Satish Padhi

ARCHITECT

Ravi Nath

Krishnan Muthukumar

SUDIT K PAREKH AND CO

RÉLIANCE INFRASTRUCTURE LTD.

TRIDHAATU REALTY &

RAKESH ELECTRICALS

RAJINDER NARAIN & CO.

INDUS ENVIRONMENTAL

J. SAGAR ASSOCIATES

Harshakumar Nikam

ADVOCATES & SOLICITORS

DEPARTMENT OF GOODS AND

SERVICES TAX, GOVERNMENT

OF MAHARASHTRA, INDIA

INDIA LAW OFFICES LLP

O.P. KHAITAN & CO.

Siddharth Paliwal

KNM & PARTNERS

Divvanshu Pandev

J. SAGAR ASSOCIATES.

INDUS ENVIRONMENTAL

SERVICES PVT. LTD.

TATA POWER DELHI

MNRD & ASSOCIATES

Amir Z. Singh Pasrich

I.L.A. PASRICH & COMPANY

DISTRIBUTION LTD.

Raiiv Paralkar

DEOLE BROS.

Kunal Pareek

Rakesh Parik

ADVOCATES & SOLICITORS

Ankita Pandey

TRII FGAI

Aiav Pant

PHOENIX LEGAL

Avikshit Moral

JURIS CORP

BFS LEGAL

LITTLE & CO

SHARP & TANNAN

SAURABH MISRA

INTERNATIONAL LAWYERS

SINGHANIA & PARTNERS LLP

GROUP-MEMBER OF RUSSFI

BEDFORD INTERNATIONAL

NEO MULTIMEDIAN

NEO MUITIMEDIAN

KPMG

TRII FGAI

PRADEEP TRADERS

Farida Dholkawala DESAI & DIWANJI Mayank Francis Dias

INDEPENDENT LAWYER

Michael Dias NDEPENDENT LAWYER

Pranav Diesh SINGHANIA & PARTNERS LLP Samir D'Monte

SDMARCHITECTS

Maulik Doshi SKP BUSINESS CONSULTING LLP

Atul Dua ADVAITA LEGAI

Rahul Dubey INFINI JURIDIQUE

Ferdinand Duraimanickam BFS LEGAL

Harshit Dusad JURIS CORP

Dheeresh K. Dwivedi APJ-SLG LAW OFFICES

Shahana Farah INFINI JURIDIQUE

Mark Fernandes SYLVESTER FORWARDERS PVT. LTD.

Stuti Galiya KHAITAN & CO.

Abhiraj Gandhi KHAITAN & CO.

Pushpa V. Ganediwala CITY CIVIL AND SESSIONS COURT, MUMBAI

Disha Ganjoo K N J PARTNERS

Rahul Garg PWC INDIA

Sarthak Garg PHOENIX LEGAL

Rajeev Kumar Gera GERA & ASSOCIATES

Arup Ghosh TATA POWER DELHI DISTRIBUTION LTD.

Manoj Gidwani SKP BUSINESS CONSULTING LLP

Prabhakar Giri VARDHAMAN CUSTOMS CLEARING & FORWARDING AGENCIES

Girish S. Godbole GIRISH GODBOLE, ADVOCATE HIGH COURT, MUMBAI

Deevyyaa Goel LEGUM AMICUSS

Harshavardhan Goel TRILEGAL

Rajesh Gosalia HIMATLAL TRIBHOVANDAS SHAH & CO.

Kartik Goswani NEW LIGHT ELECTRIC CO.

Gourav Goyal NEERAJ BHAGAT & CO.

Arani Guha TRANSONIC IDEAS PVT. LTD.—TRANSONIC CUSTOMIZATIONS PVT. LTD.

Anil Kumar Gulati DEPARTMENT OF JUSTICE, MINISTRY OF LAW AND JUSTICE

Sunny Gulati SKP BUSINESS CONSULTING LLP FACTUM LEGAL Ankit Gupta GUPTA ANKIT & CO.

Arun Gupta FACTUM LEGAL

Akash Gupta

Atul Gupta TRILEGAL

Deepika Gupta GUPTA ANKIT & CO.

Nikhil Gupta CITY CIVIL AND SESSIONS COURT, MUMBAI Pulkit Gupta

EY Sameer Gupta

PHOENIX LEGAL Sudhanshu Gupta

SINGHANIA & PARTNERS LLP Prakash Hamirwasia SKP BUSINESS CONSULTING LLP Bhanu Harish

SINGHANIA & PARTNERS LLP Kinjal R. Hingoo RASIK P HINGOO ASSOCIATES

Akil Hirani MAJMUDAR & PARTNERS

Michael D. Holland Suresh L. Hulikal ALLIANZ DE ARCHITECTURE

Bhagwan Jagwani *KRUTI SERVICES*

Ashish J. Jain AMBAVAT JAIN & ASSOCIATES LLP

Nikita Jain SKP BUSINESS CONSULTING LLP Sanjiv Kumar Jain VARDHAMAN CUSTOMS CLEARING & FORWARDING AGENCIES

Sarul Jain K N J PARTNERS

Rajiv Jalota DEPARTMENT OF GOODS AND SERVICES TAX, GOVERNMENT OF MAHARASHTRA, INDIA

Anand Kumar Jha CENTRAL BOARD OF EXCISE & CUSTOMS

Abhijit Joglekar RELIANCE INFRASTRUCTURE LTD. Dharmendra Johari JOHARI STONEX INDUSTRIES PVT LTD.

Vivek Johri MUMBAI CUSTOMS ZONE—II (NHAVA SHEVA)

Amruta Joshi *KHAITAN & CO.*

Subhash Joshi DALAL JOSHI & ASSOCIATES Kunal Juneja

MP LAW OFFICES Sumeet Kachwaha

KACHWAHA & PARTNERS Ravindra S. Kale

THE BRIHAN MUMBAI ELECTRIC SUPPLY & TRANSPORT UNDERTAKING

Parmod Kalirana FORTUNE LEGAL ADVOCATES & LEGAL CONSULTANTS Atul Kansal INDUS ENVIRONMENTAL SERVICES PVT. LTD.

Jayendra Kapadia LITTLE & CO.

Satinder Kapur SATINDER KAPUR & ASSOCIATES

Rajas Kasbekar RAJAS KASBEKAR PRIVATE PRACTICE

Anil Kasturi AZB & PARTNERS

Kripi Kathuria PHOENIX LEGAL

Sanjay Kaul NATIONAL COLLATERAL MANAGEMENT SERVICES LIMITED (NCML) Charandeep Kaur

TRILEGAL Mitalee Kaushal

KNM & PARTNERS Giridhar Kesavan VINZAS SOLUTIONS

INDIA PVT. LTD. Gautam Khaitan

O.P. KHAITAN & CO. Changhez Khan

DIWAN ADVOCATES

DIWAN ADVOCATES Baian Khanna

GENUS LAW FIRM PVT. LTD. Rajiv Khanna JEENA & CO.

Tanya Khare О Р КНАІТАN & СО

Abhimanyu Kharote

Gautam Khurana INDIA LAW OFFICES LLP

Ankit Khushu KACHWAHA & PARTNERS

Vivek Kohli ZEUS LAW

> Ravinder Komaragiri THE TATA POWER COMPANY LIMITED

Shinoj Koshy LUTHRA & LUTHRA LAW OFFICES

Dinesh Prasad Kothari D.P. KOTHARI & ASSOCIATES

Saniya Kothari LEXCOUNSEL

Vinod Kothari VINOD KOTHARI & CO. PRACTICING COMPANY SECRETARIES

Anup Kulkarni J. SAGAR ASSOCIATES, ADVOCATES & SOLICITORS

Abhishek Kumar DIWAN ADVOCATES

Ajai Kumar Manoj Kumar

MANOJ & ASSOCIATES Mrinal Kumar SHARDUL AMARCHAND

MANGALDAS & CO. Mritvuniav Kumar

DHINGRA & SINGH—ATTORNEYS-AT-LAW Mukesh Kumar KNM & PARTNERS Pratish Kumar

JURIS CORP Puja Kumar J. SAGAR ASSOCIATES,

ADVOCATES & SOLICITORS Rahul Kumar

RAJINDER KUMAR ASSOCIATES Raj Kumar

RÁJ ENGINEERS Rajesh Kumar

JEÉNA & CO. Rupak Kumar

JAWARHARLAL NEHRU CUSTOMS HOUSE

Shrutikirti Kumar SHARDUL AMARCHAND MANGALDAS & CO.

Vikram Kumar CTC AIR CARRIERS P LTD.

Vinod Kumar DELHI DISTRICT COURT

Parveen Kumar Sharma CERSAI

Sachin Kumar Singh

Shreedhar T. Kunte

SHARP & TANNAN

N. G. PILLAI & CO.

JEENA & CO.

Java Kurmar

Preeti Ladha

Samira Lalani

Harsh Lappssia

PUSHKARA LOGISTIC SOLUTIONS LLP

Jayyannt Lappssia

Manish Madhukar

INFINE LERIDIOUE

Sinjini Majumdar

Divya Malcolm

KOCHHAR & CO

Dhruv Malhotra

Geeta Malhotra

K N J PARTNERS

Dhruv Manchanda

Pragati Malik

LEXCOUNSEL

Vipender Mann

Gautam Mehra

ΜΕΗΤΑ & ΜΕΗΤΑ

MEHTA & MEHTA

FORTUNE LEGAL ADVOCATES

& LEGAL CONSULTANTS

Pankai Mehta

Preeti G. Mehta

KANGA & CO.

PWC INDIA

Atul Mehta

Dara Mehta

LITTLE & CO.

Dipti Mehta

KNM & PARTNERS

TRII FGAI

MAJMUDAR & PARTNERS

SPACES ARCHITECTURE STUDIO

TRII FGAI

AÍ BIFA

Manoj Kumar Singh SINGH & ASSOCIATES, ADVOCATES AND SOLICITORS

GROUP-MEMBER OF RUSSEU

BEDEORD INTERNATIONAL

SUDIT K PAREKH AND CO

Sandeep Patil SUDIT K. PAREKH AND CO.

Sanjay Patil BDH INDUSTRIES LIMITED

Hemant Patki

Soumya Patnaik J. SAGAR ASSOCIATES, ADVOCATES & SOLICITORS

R.S. Pawaskar CITY CIVIL AND SESSIONS COURT, MUMBAI

N. G. Pillai *N. G. PILLAI & CO.*

Ashwina Pinto LAWQUEST

Joseph Pookkatt APJ-SLG LAW OFFICES

Nitin Potdar J. SAGAR ASSOCIATES, ADVOCATES & SOLICITORS

Rashmi Pradeep CYRIL AMARCHAND MANGALDAS

Anshul Prakash KHAITAN & CO.

Ray Sharat Prasad ADVAITA LEGAL

Anush Raajan BHARUCHA & PARTNERS

Krithika Radhakrishnan CYRIL AMARCHAND MANGALDAS

Ravishankar Raghavan MAJMUDAR & PARTNERS

S. Ramakrishna BALAJI MARILINE PVT. LTD.

N.V. Raman MP LAW OFFICES

R.K. Raman LOUIS DREYFUS COMPANY INDIA PRIVATE LIMITED

Sukanya Raman LAWQUEST

Subramanian Ramaswamy KHAITAN & CO.

Sharanya G. Ranga ADVAYA LEGAL Aditi Rani

ADVAYA LEGAL

Dipak Rao SINGHANIA & PARTNERS LLP

Yomesh Rao YMS CONSULTANTS LTD.

Ankita Ray CYRIL AMARCHAND MANGALDAS

Ashish Razdan KHAITAN & CO.

Purushottam Redekar GM ARCH PVT. LTD.

C.K. Reejonia DEPARTMENT OF JUSTICE, MINISTRY OF LAW AND JUSTICE

Satish Rewatkar MUNICIPAL CORPORATION OF GREATER MUMBAI

Zubair Rias CENTRAL BOARD OF EXCISE & CUSTOMS

Abir Roy SEETHARAMAN ASSOCIATES Ankita Rungta KPMG Hiren Ruparel BALAJI SHIPPING AGENCY Sonal Ruparel

SHARON ENTRPRISES Ravneet Sachdeva KPMG

Shamik Saha PHOENIX LEGAL Priyanka Sahi GRANT THORNTON INDIA LLP Abhishek Saket

INFINI JURIDIQUE Sirisha Sampat KANGA & CO.

Jayesh Sanghrajka JAYESH SANGHRAJKA & CO. LLP

Hitesh Sanghvi *HITESH SANGHVI LAW OFFICES* Kanwar Saniav

SWAIT ARCH Dava Saran

SUPER FREIGHT Vivek Saraswat LOUIS DREYFUS COMMODITIES

INDIA PVT. LTD. Jai Raj Seth ABEX SERVICES PVT. LTD.

Aashit Shah

J. SAGAR ASSOCIATES, ADVOCATES & SOLICITORS Dilip S. Shah RELIANCE INFRASTRUCTURE

LTD. Gopika Shah

KRUTI SERVICES

Gunjan Shah DESAI & DIWANJI Manish Shah SUDIT K. PAREKH AND CO.

Mitesh Shah LOUIS DREYFUS COMPANY INDIA PRIVATE LIMITED

Paresh Shah RPS LOGISTICS

Prasham Shah JURIS CORP

Priyansh Shah M/S PARESH CHAMPAKLAL SHAH

Richa Shah ANANT INDUSTRIES

Saumil Shah BDO INDIA LLP

Shambhu Sharan SINGHANIA & PARTNERS LLP

Mahesh Sharma MAHESH SHARMA & ASSOCIATES

Manoranjan Sharma KNM & PARTNERS

Nilesh Sharma DHIR & DHIR ASSOCIATES Priyanka Sharma

TRILEGAL Raj Sharma

CLEARSHIP GROUP Rajnish Sharma RAJNISH SHARMA

ATTORNEY-AT-LAW Rupali Sharma

KOCHHAR & CO.

Saurabh Sharma JURIS CORP

Aasim Shehzad BFS LEGAL Ashutosh Shingate EATON INDUSTRIAL SYSTEMS PRIVATE LIMITED Vishnu Shriram PHOENIX LEGAL D.K. Shrivastava ARYA OFFSHORE SERVICES PVT. LTD. Rajiv Shroff INTERICS DESIGN CONSULTANTS Vijay Shroff Akash Shukla PWC INDIA A.K. Singh VARDHAMAN CUSTOMS CLEARING & FORWARDING AGENCIES Ajay Singh ASHUTOSH ELECTRICAL

Vicky Sharma

O.P. KHAITAN & CO.

CORPORATION Akanksha Singh

DIWAN ADVOCATES Chanderpal Singh JAWARHARLAL NEHRU

CUSTOMS HOUSE Dilip Singh MNRD & ASSOCIATES

MNRD & ASSOCIATES Sachin Kumar Singh JEENA & CO.

Sajai Singh J. SAGAR ASSOCIATES, ADVOCATES & SOLICITORS

Sandeep Singh COACHIEVE SOLUTIONS PVT. LTD.

Sheetlesh Singh MNRD & ASSOCIATES

Subodh Singh GST AUDIT COMMISSIONERATE

Talwant Singh DELHI DISTRICT COURT

Shakti Singh Champawat DESAI & DIWANJI

Mukesh Singhal KNM & PARTNERS

Ravinder Singhania SINGHANIA & PARTNERS LLP

Abhimeet Sinha SINGHANIA & PARTNERS LLP

Neha Sinha LUTHRA & LUTHRA LAW OFFICES

Praveer Sinha TATA POWER DELHI DISTRIBUTION LIMITED

Vineet Sinha KNM & PARTNERS

Preetha Soman NISHITH DESAI ASSOCIATES Aasish Somasi

ANAND AND ANAND Shweta Soni

FORTUNE LEGAL ADVOCATES & LEGAL CONSULTANTS

Sanyukta Sowani LUTHRA & LUTHRA LAW OFFICES

K. P. Sreejith INDIA LAW OFFICES LLP Rajesh Srivastava OFFICE OF CHIEF COMMISSIONER OF CUSTOMS Monika Yadav

Neha Yadav

LEXCOUNSEL

Surbhi Zawar

INDONESIA

CKB LOGISTICS

ABDIBANGUN BUANA

INDONESIAN LOGISTICS

PT GUNA SARANA TEKNIK

OENTOENG SURIA & PARTNERS

OENTOENG SURIA & PARTNERS

Nafis Adwani ALI BUDIARDJO, NUGROHO,

WITARA CAKRA ADVOCATES

(IN ASSOCIATION WITH

WHITE & CASE LLP)

NURJADIN SUMONO

MULYADI & PARTNERS

MAKARIM & TAIRA S.

ADNAN KELANA HARYANTO

Charles Antoine Morgan

Muhammad Aries PT PLN (PERSERO), EAST

Alifrian Fajri Aryuanda SIMBOLON & PARTNERS

SIMBOLON & PARTNERS

Stefanus Brian Audyanto

HERMAWAN JUNIARTO

Fabian Buddy Pascoal

HANAFIAH PONGGAWA

PT PRATAMA INDOMITRA

Tony Budidjaja BUDIDJAJA INTERNATIONAL

BUDIDIAIA INTERNATIONAL

Vincensius Desta Galang

BUDIDJAJA INTERNATIONAL

ADNAN KELANA HARYANTO

JAVA DISTRIBUTION

LAW FIRM

LAW FIRM

LAW FIRM

& PARTNERS

Prianto Budi

KONSULTAN

LAWYERS

Juni Dani

LAWYERS

Melli Darsa

LAWYERS

Teresa Chiquita

MAKARIM & TAIRA S.

MELLI DARSA & CO.

Reginald A. Dharma

& HERMANTO

Cucu Asmawati

REKSODIPUTRO, MEMBER

AND FORWARDERS

ASSOCIATION (ALFI)

Robertus Adinugraha

MELLI DARSA & CO.

Zulfikar Adiyodha

OF LEX MUNDI

Fatah Adzkia

Asrul Ahmad

Irina Anindita

Cindy Anjani

& HFRMANTO

Ludovic Guinot ONLINEPAJAK

Hizkia Ardianto

FΥ

Adhika Aditya

CUSTOMS HOUSE

JAWARHARLAL NEHRU

SKP BUSINESS CONSULTING LLP

Rudra Srivastava SINGHANIA & PARTNERS LLP Aravind Srivatsan

PWC INDIA Dheeraj S. Suri *DEEP CONSULTANCY*

LABOR LAW ADVISORS & CONSULTANTS Surendrakumar Suri

DEEP CONSULTANCY LABOR LAW ADVISORS & CONSULTANTS

Abhishek Swaroop LUTHRA & LUTHRA LAW OFFICES

Anuja Talukder *PWC INDIA*

Medha Tamhanekar IC UNIVERSAL LEGAL

Rajesh Tayal KNM & PARTNERS

Chetan Thakkar KANGA & CO.

Dinesh Thakkar BHAVANA CLEARING FORWARDING & SHIPPING PVT, LTD.

Piyush Thareja NFFRA I BHAGAT & CO.

Tushar Thimmiah

PHOENIX LEGAL Pooja Thomas PHOENIX LEGAL

Arun Todarwal ARUN TODARWAL & ASSOCIATES I I P

Mala Todarwal ARUN TODARWAL & ASSOCIATES LLP

Jaishree Tolani Lamba

Kanisshka Tyagi

Karteekka Tyagi

LEGUM AMÍCUSS

Prakash Veer Tyagi

Punit Dutt Tyagi

ADVAYA LEGAL

Pravin Vanage

Dipankar Vig

DHINGRA &

Rajiv Wadhwa

& CONSULTANTS

Abhijeet Yadav

Akriti Yadav

Manoj Yadav

THE TATA POWER

COMPANY LIMITED

KNM & PARTNERS

NEERAJ BHAGAT & CO.

MP LAW OFFICES

Sameep Vijayvergiya

I TD

LAKSHMIKUMĂRAN &

SRIDHARAN ATTORNEYS

Ramesh K. Vaidyanathan

RELIANCE INFRASTRUCTURE

SINGH-ATTORNEYS-AT-LAW

PLVK POWER ENGINEERS

GATEWAY RAIL FRIGHT LIMITED

LEGUM AMÍCUSS

Nasya Dinitri Priatno HERMAWAN JUNIARTO LAW FIRM

Natasha Djamin OENTOENG SURIA & PARTNERS

Bama Djokonugroho BUDIDJAJA INTERNATIONAL LAWYERS

Fadjar Donny Tjahjadi MINISTRY OF FINANCE

Aris Eko Prasetyo SIDABUKKE CLAN & ASSOCIATES

Goesyen Erinda Resti LEKS&CO LAWYERS

Ahmad Fadli BRIGITTA I. RAHAYOE & PARTNERS

Edly Febrian Widjaja BUDIDJAJA INTERNATIONAL LAWYERS

Ahmad Fikri Assegaf ASSEGAF, HAMZAH & PARTNERS

Aprilda Fiona Butarbutar APRILDA FIONA & PARTNERS LAW FIRM

Sinuhadji Frans Yoshua OENTOENG SURIA & PARTNERS

Widigdya Gitaya WSG & COMPANY

Michael Hadi PT KREDIT BIRO INDONESIA JAYA (KBIJ)

Mohammad Iqbal Hadromi HADROMI & PARTNERS

Dedet Hardiansyah BUDIMAN AND PARTNERS

Tomy Harsono ROEDL & PARTNER

Stefanus Haryanto ADNAN KELANA HARYANTO & HERMANTO

Yansah Hasstriansyah BADAN PELAYANAN TERPADU SATU PINTU (BPTS)

Anang Hidayat Nurman Hidayat

INDONESIA INVESTMENT COORDINATING BOARD

Brigitta Imam Rahayoe BRIGITTA I. RAHAYOE & PARTNERS

Deshaputra Intanperdana HADROMI & PARTNERS

Edy Junaedi BADAN PELAYANAN TERPADU SATU PINTU (BPTS)

Brinanda Lidwina Kaliska MAKARIM & TAIRA S.

Iswahjudi A. Karim

Mirza Karim KARIMSYAH LAW FIRM

Othman Karim KARIMSYAH LAW FIRM

Rizki Karim *KARIMSYAH LAW FIRM*

Anita Lucia Kendarto NOTARIS & PEJABAT PEMBUAT AKTA TANAH

Henrietta Kristanto PB TAXAND Herry N. Kurniawan ALI BUDIARDJO, NUGROHO, REKSODIPUTRO, MEMBER OF LEX MUNDI

Ayu Katarina Kusnadi OENTOENG SURIA & PARTNERS

Eddy M. Leks LEKS&CO LAWYERS

Indra Lubis HERMAWAN JUNIARTO LAW FIRM

Noorfina Luthfiany BANK INDONESIA

Syamsul Maarif MAHKAMAH AGUNG REPUBLIK INDONESIA

Bobby R. Manalu SIREGAR SETIAWAN MANALU

Yasser Mandela BUDIDJAJA INTERNATIONAL LAWYERS

Priscila Manurung ALI BUDIARDJO, NUGROHO, REKSODIPUTRO, MEMBER OF LEX MUNDI

Benny Marbun PT PLN (PERSERO) INDONESIA STATE ELECTRICITY CORPORATION

Hendro Martono

Ahmad Maulana ASSEGAF, HAMZAH & PARTNERS

Amalia Mayasari SIMBOLON & PARTNERS LAW FIRM

Ella Melany HANAFIAH PONGGAWA & PARTNERS

& PARTNERS Any Miami

PWC INDONESIA Kristo Molina WITARA CAKRA ADVOCATES (IN ASSOCIATION WITH

WHITE & CASE LLP) Wida Murti OENTOENG SURIA & PARTNERS

Latifa Mutmainah RIVAI TRIPRASETIO & PARTNERS

Alexander Nainggolan HADROMI & PARTNERS

Fradella Nainggolan MELLI DARSA & CO.

Safita Ratna Narthfilda OENTOENG SURIA & PARTNERS

Chandra Nataadmadja SURIA NATAADMADJA & ASSOCIATES

Suria Nataadmadja SURIA NATAADMADJA

& ASSOCIATES Ratih Nawangsari OENTOENG SURIA & PARTNERS

Mia Noni Yuniar BRIGITTA I. RAHAYOE & PARTNERS

Rizana Noor PT KREDIT BIRO INDONESIA JAYA (KBIJ)

Monasisca Noviannei INDONESIA INVESTMENT COORDINATING BOARD Putra Nugraha WITARA CAKRA ADVOCATES (IN ASSOCIATION WITH WHITE & CASE LLP) Heru Pambudi

MINISTRY OF FINANCE Ay Tjhing Phan PWC INDONESIA

PWC INDONESIA Abraham Pierre KPMG

Anthony Pratama Chandra HERMAWAN JUNIARTO

Fredie Pratomo *PT BINATAMA AKRINDO* Vanya Edria Rahmani

ANAFIAH PONGGAWA & PARTNERS

Ilman Rakhmat RAKHMAT SUROSO ADVOCATES

Dhamma Ratna NOTARIS & PEJABAT PEMBUAT AKTA TANAH

Jean H. Reksodiputro PT PEFINDO BIRO KREDIT

Sophia Rengganis PWC INDONESIA

Rengganis Rennganis HADROMI & PARTNERS

Ricardo Simanjuntak RICARDO SIMANJUNTAK & PARTNERS

Vincencia Rininta Emasari BANK INDONESIA

Tania Faramutia Riyanto ALI BUDIARDJO, NUGROHO, REKSODIPUTRO, MEMBER OF LEX MUNDI

Natalia Rizky LEKS&CO LAWYERS

Reza Riztama PT PRATAMA INDOMITRA KONSULTAN

Valdano Ruru MAKARIM & TAIRA S.

Ayundha Sahar OENTOENG SURIA & PARTNERS

Rika Salim OENTOENG SURIA & PARTNERS

Nur Asyura Anggini Sari BANK INDONESIA

Jutha Sasmita KRISNA LAW FIRM

Haryo Sedewo

INDONESIA INVESTMENT COORDINATING BOARD

Joana Maleriluah Sembiring SURIA NATAADMADJA & ASSOCIATES

Erwin Setiawan EY

Indra Setiawan ALI BUDIARDJO, NUGROHO, REKSODIPUTRO, MEMBER OF LEX MUNDI

Arief Setyadi PKF ACCOUNTANTS & BUSINESS ADVISERS

Agatha Sherly LEKS&CO LAWYERS

Bonar Sidabukke SIDABUKKE CLAN & ASSOCIATES Sudiman Sidabukke SIDABUKKE CLAN & ASSOCIATES

Obed Simamora LAND OFFICE OF SURABAYA

Yudianta Medio N. Simbolon SIMBOLON & PARTNERS I AW FIRM ACKNOWLEDGMENTS

Andi Zulfikar

Jacob Zwaan

ADIB LAW FIRM

T&S ASSOCIATES

Sareh Abadtalab

AND NOTARIES

Morteza Adab

OFFICE

Ali Ahmadi

AND MINES

Δli Δmani

Mousa Ahmadi

Behrooz Akhlaghi

INTERNATIONAL LAW

OFFICE OF DR. BEHROOZ

AKHLAGHI & ASSOCIATES

ISLAMIC AZAD UNIVERSITY

Hamidreza Alipour Shirsavar

DAYA-RAHYAFT AUDITING &

Mohammad Reza Anbiyaei

INTERNATIONAL CENTRE OF

SCIENTIFIC STUDIES (ICHES)

HIGHER EDUCATION AND

KARIMI & ASSOCIATES

Mehrnoosh Aryanpour

GIDE LOYRETTÉ NOUEL,

MEMBER OF LEX MUNDI

Anahita Asgari Fard

Gholam Ali Asghari

COMPANY (GTEDC)

Toktam Aynehkar

Maied Azizian

CONSULTANT

Farhad Derhami

BAYAN EMROOZ

Morteza Dezfoulian

Sepideh Dowlatshahi

APP LEGAL INSTITUTE

IN ASSOCIATION WITH

DENTONS EUROPE LLP

ORGANIZATION OF DEEDS

Marvam Ebrahimi

AND NOTARIES

GREAT TEHRAN

Zayer Ayat

ASGARI & ASSOCIATES

INTERNATIONAL LAW FIRM

ELECTRICITY DISTRIBUTION

IRÁNIAN NATIONAL TAX

ADMINISTRATION (INTA)

PERSOL CORPORATION

Fatemeh Bagherzadeh

FARJAM LAW OFFICE

Rambod Barandoust

Gholam-Hossein Davani

MANAGEMENT SERVICES

INTERNATIONAL LAW FIRM

BARTAR ASSOCIATES LAW FIRM

Maryam Ebrahimi Ghaleh Aziz

AND PROPERTY REGISTRATION

DAYA-RAHYAFT AUDITING &

Behshid Arfania

I AW FIRM

MANAGEMENT SERVICES

KPMG

MATARAM PARTNERS

IRAN, ISLAMIC REP.

ORGANIZATION OF DEEDS AND PROPERTY REGISTRATION

COMPANY REGISTRATION

TEHRAN CHAMBER OF

COMMERCE, INDUSTRIES

ISLAMIC AZAD UNIVERSITY

253

Stefanny Oktaria Simorangkir BUDIDJAJA INTERNATIONAL LAWYERS

Mario Sinjal NURJADIN SUMONO MULYADI & PARTNERS

Fransisca Sintia LEKS&CO LAWYERS

Nien Rafles Siregar SIREGAR SETIAWAN MANALU

Indra Sudrajat OENTOENG SURIA & PARTNERS

Yogi Sudrajat Marsono ASSEGAF, HAMZAH & PARTNERS

Bambang Suprijanto

Lingga Surjanto HERMAWAN JUNIARTO LAW FIRM

Lie Yessica Susanti HERMAWAN JUNIARTO LAW FIRM

Atik Susanto OENTOENG SURIA & PARTNERS

Aria Suyudi INDONESIA JENTERA SCHOOL OF LAW Kurniawan Tanzil

MAKARIM & TAIRA S.

Daniel Djoko Tarliman

Tabita Sifra Thakurdas

SURIA NATAADMADJA

Achmad Tri Cahyono

SERVICES AUTHORITY

Gatot Triprasetio

PWC INDONESIA

Diaz Vatriando

& HERMANTO

Ilham Wahyu

OF LEX MUNDI

BANK INDONESIA

Yuddy Wicaksono

STATE ELECTRICITY

DINAS PENANAMAN

KARIMSYAH LAW FIRM

Mohammad Zamroni

ZAMRO & ASSOCIATES

MODAL DAN PTSP

Akbar Zainuri

CORPORATION

LAWYERS

Kiki Yunita

Runi Tusita

OTORITAS JASA KEUANGAN-

RIVAI TRIPRASETIO & PARTNERS

ADNAN KELANA HARYANTO

ALI BUDIARDJO, NUGROHO,

PT PLN (PERSERO) INDONESIA

Anthony Winza Probowo BUDIDJAJA INTERNATIONAL

REKSODIPUTRO, MEMBER

Sony Panji Wicaksono

& PARTNER

& ASSOCIATES

DANIEL DJOKO TARLIMAN

Roza Einifar INTERNATIONAL LAW OFFICE OF DR. BEHROOZ AKHLAGHI & ASSOCIATES

Shirin Ozra Entezari DR. SHIRIN O. ENTEZARI & ASSOCIATES

Marjan Esfahanian HOSSEINNEJAD & ESFAHANIAN LAW PARTNERS

Shirzad Eslami OWJ LAW OFFICE

Seyyed Amir Hossein Etesami SECURITIES AND EXCHANGE ORGANIZATION OF IRAN

Bahram Farivar Sadri SHARESTAN CONSULTANTS

Mostafa Farmahini Farahani

Shahriar Ghadimi SHARESTAN CONSULTANTS

Allahyar Ghajar TEHRAN MUNICIPALITY— FANAVARAN SHAHR CO.

Nasim Gheidi GHEIDI & ASSOCIATES LAW OFFICE

S. Arash H. Mirmalek PERSOL CORPORATION

Behazin Hasibi DAADBEH PARTNERS

Mojtaba Hoseini MOTAMEDI ATTORNEY-AT-LAW

Amir Hosseini PERSOL CORPORATION

Katayoun Hosseinnejad HOSSEINNEJAD & ESFAHANIAN LAW PARTNERS

Arash Izadi IZADI LAW FIRM

Saleh Jaberi ESK LAW FIRM

Nasim Jahanbani GREAT TEHRAN ELECTRICITY DISTRIBUTION COMPANY (GTEDC)

Mohammad Jalili IRAN CREDIT SCORING

Farid Kani ATIEH ASSOCIATES

Anooshiravan Karimi KARIMI & ASSOCIATES LAW FIRM

Esmaeil Karimian ESK LAW FIRM

Setareh Kermani KARIMI & ASSOCIATES LAW FIRM

Reza Khoshnoodi COURT OF CASSATION OF TEHRAN

Majid Mahallati A.M. MAHALLATI & CO.

Davoud Malekmohammadi SHARESTAN CONSULTANTS

Hamidreza Mansouri GREAT TEHRAN ELECTRICITY DISTRIBUTION COMPANY (GTEDC)

Mohammad Mahdi Mehri OFOGHE SABZ IDALAT

Mahnaz Mehrinfar INTERNATIONAL LAW OFFICE OF DR. BEHROOZ AKHLAGHI & ASSOCIATES Farid Meidani DAADBEH PARTNERS Amir Karbasi Milani MILANI LAW FIRM

Fatemeh Sadat Mirsharifi MINISTRY OF COMMERCE

Golazin Mokhtari ATIEH ASSOCIATES Hamidreza Mokhtarian MEHR INTERNATIONAL LAW FIRM

Isabelle Monfort GIDE LOYRETTE NOUEL, MEMBER OF LEX MUNDI

Maryam Monirifar PERSOL CORPORATION Dorsa Mossayebzadeh INTERNATIONAL LAW

OFFICE OF DR. BEHROOZ AKHLAGHI & ASSOCIATES Mehdi Mousavi

PERSOL CORPORATION

DAADBEH PARTNERS Sedigheh Naeimian KESAVARZ & CO.

Hossein Najafi ORGANIZATION OF DEEDS AND PROPERTY REGISTRATION AND NOTARIES

Mohammadreza Narimani APP LEGAL INSTITUTE IN ASSOCIATION WITH DENTONS EUROPE LLP

Vahid Nasiri BAYAN EMROOZ INTERNATIONAL LAW FIRM

Amir Tahami Nejad PERSIAN CARGO CO. LTD.

Fariba Norouzi PARSIAN INSURANCE CO.

Rasoul Nowrouzi Hasan Omidvar

ASGARI & ASSOCIATES INTERNATIONAL LAW FIRM Zohreh Papi

Farmand Pourkarim TEHRAN MUNICIPALITY— FANAVARAN SHAHR CO.

Shahla Pournazeri LAW OFFICES OF SHAHLA POURNAZERI & ASSOCIATES

Mohammad Rahmani BAYAN EMROOZ INTERNATIONAL LAW FIRM

Yahya Rayegani PRAELEGAL IRAN

Atiyeh Rezaei DR. SHIRIN O. ENTEZARI & ASSOCIATES

Encyeh Sadr BAYAN EMROOZ INTERNATIONAL LAW FIRM

Alireza Sadri INTERNATIONAL LAW OFFICE OF DR. BEHROOZ AKHLAGHI & ASSOCIATES

Amirhossein Saki HOSSEINNEJAD & ESFAHANIAN LAW PARTNERS

Reyhaneh Sedighi KARIMI & ASSOCIATES

Pouya Sepehr SHARESTAN CONSULTANTS

I AW FIRM

Ahmad Shabanifard INTERNATIONAL CENTRE OF HIGHER EDUCATION AND SCIENTIFIC STUDIES (ICHES)

Sara Shabanifard RS COMPONENT

Khatereh Shahbazi INTERNATIONAL LAW OFFICE OF DR. BEHROOZ AKHLAGHI & ASSOCIATES

Ali Sharifi *NIK TAK CO. LTD.*

Pegah Sharifzadeh INTERNATIONAL LAW OFFICE OF DR. BEHROOZ AKHLAGHI & ASSOCIATES

Nader Sheybani SHEYBANI & ASSOCIATES

Farzan Shirvanbeigi TEHRAN MUNICIPALITY— FANAVARAN SHAHR CO.

Rajat Ratan Sinha RCS PVT. LTD. BUSINESS ADVISORS GROUP

Parva Soltani PERSOL CORPORATION

Pedram Soltani PERSOL CORPORATION

Sara Tajdini GHEIDI & ASSOCIATES LAW OFFICE

Mohammad Reza Talischi PERSOL CORPORATION

Ebrahim Tavakoli ATIEH ASSOCIATES

Gholam Hossein Vahidi DR. VAHIDI & ASSOCIATES

Hamid Vakili OFOGHE SABZ IDALAT

Mojdeh Yaghmaie GIDE LOYRETTE NOUEL, MEMBER OF LEX MUNDI

Ahmad Yousefi DR. YOUSEFI LAW OFFICE

AmirHossein Zamani ESFAHAN CHAMBER OF COMMERCE

Esmaeil Zarifiazad MINISTRY OF COOPERATIVES, LABOUR AND SOCIAL WELFARE

IRAQ

EY IRAQI ASSOCIATION OF SECURITIES DEALERS MINISTRY OF ELECTRICITY

PWC IORDAN

Ahmed Abboud Al Janabi MENA ASSOCIATES IN ASSOCIATION WITH AMERELLER

Marie Antoinette Airut AIRUT LAW OFFICES

Hussein Al-Fadhili ATTORNEY-AT-LAW

Qismah Ali CENTRAL BANK OF IRAQ

Ihsan Jasim Al-Khalidi MINISTRY OF PLANNING

Rashid Al-Khouri

Adil Al-Lami MANAGEMENT SYSTEMS INTERNATIONAL

Daowd Al-Mula BHC LAW FIRM LLC Ghath Raad Al-Nidawi MINISTRY OF PLANNING

John Doyle

DILLON ÉUSTACE

ARTHUR COX, MEMBER

EUGENE F. COLLINS SOLICITORS

MASON HAYES & CURRAN

UNIVERSITY COLLEGE DUBLIN

Kenneth Egan

OF LEX MUNDI

Garret Farrelly

Frank Flanagan

Orla Hegarty

Anna Hickey

Áine Hughes

A&L GOODBODY

William Johnston

OF LEX MUNDI

Jonathan Kelly

Liam Kennedy

A&L GOODBODY

Eamonn Madden

Mary Liz Mahony

Aoibhinn Maloney

Gerry McCartney

Brid McCoy

Kevin Meehan

Heather Murphy

Laura O'Connor

Seóna O'Donnellan

MATHESON

MATHESON

Declan O'Hora

COMMISIONERS

Brian O'Malley

Kevin Quinn

PWC IRELAND

Laura Rafferty

OF LEX MUNDI

Thomas Ryan

A&L GOODBODY

Brendan Sharkey

REDDY CHARITON

Aidan Timmins

AUTHORITY

Joe Tynan

Mark Traynor

PWC IRELAND

Marcus Walsh

Patrick Walshe

A&L GOODBODY

PHILIP LEE SOLICITORS

DANIEL MURPHY SOLICITORS

Emma Weld-Moore

A&L GOODBODY

Peppe Santoro

A&L GOODBÓDY

IRISH CREDIT BUREAU

AMOSS SÓLICITORS

COMPASS MARITIME LTD.

MASON HAYES & CURRAN

OFFICE OF THE REVENUE

ARTHUR COX, MEMBER

VENTURE LEGAL SERVICES

THE PROPERTY REGISTRATION

OF LEX MUNDI

ARTHUR COX, MEMBER

PHILIP LEE SOLICITORS

COONEY CAREY CONSULTING

LTD.—MEMBER OF RUSSELL

BEDFORD INTERNATIONAL

ARTHUR COX, MEMBER

MASON HAYES & CURRAN

PHILIP LEE SOLICITORS

MATHESON

Laura Feely

Rukaya Sabaah Al-Oqabee MINISTRY OF PLANNING

Azhar Al-Rubaie MINISTRY OF PLANNING

Florian Amereller MENA ASSOCIATES IN ASSOCIATION WITH AMERELLER

Kilian Bälz MENA ASSOCIATES IN

ASSOCIATION WITH AMERELLER Akram El Khazen AIRUT LAW OFFICES

Daniel Heintel

MENA ASSOCIATES IN ASSOCIATION WITH AMERELLER

Abdulaziz Jabbar Abdulaziz COMPANY REGISTRAR DIRECTOR GENERAI

Deepak John BRIDGEWAY SHIPPING & CLEARING SERVICES

Aayat Khalid BHC LAW FIRM LLC

Zaid Mahdi ADIB COMPANY

Khalid Mozan AL MOZAN COMPANIES GROUP

Ahmed Naguib

Adnan K. Nahidh SIYAH GROUP

BHC LAW FIRM LLC

CONFLUENT LAW GROUP

Mohammed Ali Qanbar

Kareem Salim Kamash

GENERAL COMMISSION

Abdelrahman Sherif

Mohammed Yahya

& LEGAL SERVICES

MENA ASSOCIATES IN

ASSOCIATION WITH AMFRFI I FR

CENTRAL BANK OF IRELAND-

CENTRAL CREDIT REGISTER

MASON HÁYES & CURRAN

COONEY CAREY CONSULTING

EUGENE F. CÓLLINS SOLICITORS

LTD.—MEMBER OF RUSSELL

BEDFORD INTERNATIONAL

MCCANN FITZGERALD

ESB INTERNATIONAL

Khaled Yaseen AL-SAQER ADVISERS

Dahlia Zamel

IRFI AND

Eithne Barry

Seán Barton

Sarah Berkerv

Miranda Cox

PWC IRELAND

Emma Doherty

Gavin Doherty

MATHESON

DILLON EUSTACE

John Comerford

DLA MATOUK BASSIOUNY

(PART OF DLA PIPER GROUP)

KASB GENERAL CONTRACTING

Amany Naif

Ammar Naji

Dhirar Salim

FOR TAXES

Carlo Fumagalli

Paolo Gallarati

Andrea Gangemi

STUDIO LEGALE

AD ASHURST LLP

Daniele Geronzi

Enrica Maria Ghia

Lucio Ghia

STUDIO LEGALE GHIA

STUDIO LEGALE GHIA

Alessandra Ghisio

PWC-TAX AND

LEGAL SERVICES

Andrea Giaretta

SHEARMAN & STERLING LLP

GIGLIO & SCOFFERI STUDIO

STUDIO LEGALE ASSOCIATO AD ASHURST LLP

Vincenzo Fabrizio Giglio

LEGALE DEL LAVORO

Elena Giuffrè

Antonio Grieco

Federico Guasti

Margot Houli

PWČ-TAX AND

LEGAL SERVICES

AD ASHURST LLP

Francesco lodice

& HAMILTON LLP

Alberto Irace

Giovanni Izzo

& ASSOCIATI

Luca Lavazza

PWC ITALY

Francesca Inchingolo

COURT OF APPEAL OF ROME

Pamela Infantino STUDIO LEGALE ASSOCIATO

CLEARY GOTTLIEB STEEN

ARIETI S.P.A. ACEA GROUP

ABBATESCIANNI STUDIO

LEGALE E TRIBUTARIO

PIROLA PENNUTO ZEI

NCTM STUDIO LEGALE

Francesco Liberatori

& HAMILTON LLP

Giovanni Liotta

DEL NOTARIATO

Claudia Lo Cicero

E DEI MONOPOLI

ORSINGHER ORTU-

AVVOCATI ASSOCIATI

Salvatore Lombardo

DEL NOTARIATO

CONSIGUO NAZIONALE

Stefano Macchi di Cellere

MACCHI DI CELLERE GANGEMI

Enrico Lodi

CRIF S.P.A.

Giulia Loi

Stefano Liotta

CLEARY GOTTLIEB STEEN

CONSIGLIO NAZIONALE

ARIETI S.P.A. ACEA GROUP

AGENZIA DELLE DOGANE

Ignazio La Candia

Francesco Laureti

GRIECO E ASSOCIATI

STUDIO LEGALE GUASTI

STUDIO FUMAGALLI

NCTM STUDIO LEGALE

PORTOLANO CAVALLO

Alessandro Generali

STUDIO LEGALE ASSOCIATO

LEGANCE AVVOCATI ASSOCIATI

Maura Young IRISH CREDIT BUREAU

ISRAEL

FOLMAN-MEGIORA, ADV

Eyal Bar-Eliezer BALTER, GUTH, ALONI LLP

Erez Ben-Ari PWC ISRAEL

Jacob Ben-Chitrit

Jeremy Benjamin GOLDFARB SELIGMAN & CO

Moshe Ben-Yair PUBLIC UTILITY AUTHORITY-ELECTRICITY

Rona Bergman Naveh GROSS, KLEINHENDLER, HODAK, HALEVY, GREENBERG & CO.

Sara Bitton ISRAEL CUSTOMS DIRECTORATE Roy Caner

ERDINAST, BEN NATHAN, TOLEDANO & CO. ADVOCATES Eitan Carmeli

ECA-ETHAN CARMEL ARCHITECTS

Doron Cohen RAVEH, RAVID & CO. CPAS—MEMBER OF RUSSELL BEDFORD INTERNATIONAL

Yael Crema MINISTRY OF FINANCE OF ISRAEL

Itay Deutsch NASCHITZ, BRANDES, AMIR & CO.

Guy Dvory S. HOROWITZ & CO. MEMBER OF LEX MUNDI

Asaf Joseph Eylon YIGAL ARNON & CO

Yigal Faberman ISRAEL DEFENSE FORCES

Amichay Finkelstein AMIT, POLLAK, MATALON & CO.

Jonathan Finklestone MEITAR LIQUORNIK GEVA LESHEM TAL

Nitzan Fisher Conforti YIGAL ARNON & CO.

Viva Gayer ERDINAST, BEN NATHAN, TOLEDANO & CO. ADVOCATES

Tuvia Geffen NASCHITZ, BRANDES, AMIR & CO.

Ido Gonen GOLDFARB SELIGMAN & CO.

Amos Hacmun HESKIA-HACMUN LAW FIRM

Liron HaCohen YIGAL ARNON & CO

Shlomi Hayzler MINISTRY OF JUSTICE

Yael Hershkovitz GROSS, KLEINHENDLER, HODAK, HALEVY, GREENBERG & CO.

Tali Hirsch Sherman MINISTRY OF CONSTRUCTION AND HOUSING

Zeev Katz PWC ISRAEL Vered Kirshner *PWC ISRAEL* Adam Klein

GOLDFARB SELIGMAN & CO. Gideon Koren GIDEON KOREN &

CO. LAW OFFICES Hadas Lavi-Benderman S. HOROWITZ & CO. MEMBER OF LEX MUNDI

Gil Lazar STRAUSS LAZER & CO. CPAS Matan Lazar

LAZAR & CO. Dana Leshem

ERDINAST, BEN NATHAN, TOLEDANO & CO. ADVOCATES

Michelle Liberman S. HOROWITZ & CO. MEMBER OF LEX MUNDI

Nofar Maimon RAVEH, RAVID & CO. CPAS—MEMBER OF RUSSELL

BEDFORD INTERNATIONAL Liron Mendelevitz KRIEF ALBATROS LTD. Michael Mograbi

PELTRANSPORT Assaf Neeman RINAT & ASSAF

NEEMAN—ARCHITECTS Yonathan Nissenhaus GOLDFARB SELIGMAN & CO.

Tzippi Rozenberg TZIPPI ROZENBERG LAW FIRM

Doron Sadan PWC ISRAEL Dan Sharon DAN SHARON—CONSULTING ENGINEERS 2002 LTD.

Daniel Singerman COFACEBDI

Hugo Spangenthal MISHAB

Eran B. Taussig BALTER, GUTH, ALONI LLP Evlam Weiss

WEISS, PORAT & CO. 7eev Weiss

WEISS, PORAT & CO.

Michal Zohar-Neistein NASCHITZ, BRANDES, AMIR & CO.

ITALY

ASSOMELA Paolo Acciari MINISTERO DELL'ECONOMIA E FINANZE Marco Sebastiano Accorrà STUDIO JEGALE ACCORRÀ

Fabrizio Acerbis

Silvia Adani SHEARMAN & STERLING LLP

Giuseppe Alemani ALEMANI E ASSOCIATI Iacopo Aliverti Piuri

DENTONS Federico Antich

STUDIO DELL'AVVOCATO ANTICH

Umberto Antonelli STUDIO LEGALE ASSOCIATO AD ASHURST LLP Gaetano Arnò PWC—TAX AND LEGAL SERVICES

Ivan Arrotta PWC—TAX AND LEGAL SERVICES

Gianluigi Baroni PWC—TAX AND LEGAL SERVICES

Alvise Becker PWC—TAX AND LEGAL SERVICES

Susanna Beltramo STUDIO LEGALE BELTRAMO

Domenico Benincasa STUDIO LEGALE BENINCASA NERVI & PARTNERS

Claudia Beranzoli COURT OF APPEAL OF ROME

Carlo Berarducci CARLO BERARDUCCI ARCHITECTURE

Emma Berdini SHEARMAN & STERLING LLP

Gianluca Borraccia PWC—TAX AND LEGAL SERVICES

Giampaolo Botta SPEDIPORTO—ASSOCIAZIONE SPEDIZIONIERI CORRIERI E TRASPORTATORI DI GENOVA

Giuseppe Broccoli

Marco Buffarini MINISTERO DELL'ECONOMIA E FINANZE

Sergio Calderara CLEGAL

Federico Calloni STUDIO CORNO—MEMBER OF RUSSELL BEDFORD INTERNATIONAL

Gianluca Cambareri TONUCCI & PARTNERS

Antonio Campagnoli IL PUNTO REAL ESTATE ADVISOR

Stefano Cancarini PWC—TAX AND LEGAL SERVICES

Ludovica Cantoresi COURT OF APPEAL OF ROME

Fabiola Capparelli PWC—TAX AND LEGAL SERVICES

Antonio Cappiello CONSIGLIO NAZIONALE DEL NOTARIATO

Cecilia Carrara LEGANCE AVVOCATI ASSOCIATI

Alberto Castelli STUDIO LEGALE ASSOCIATO AD ASHURST LLP

Sandro Cecili ARIETI S.P.A. ACEA GROUP

Da Sol Choi STUDIO LEGALE ASSOCIATO AD ASHURST LLP

Flavio Ciotti CLEARY GOTTLIEB STEEN & HAMILTON LLP

Domenico Colella ORSINGHER ORTU— AVVOCATI ASSOCIATI

Lorenzo Colombi Manzi WHITE & CASE LLP Fabrizio Colonna STELÉ PERELLI

Mattia Colonnelli de Gasperis COLONNELLI DE GASPERIS STUDIO LEGALE

Carlo Alberto Mario Corazzini RISTUCCIA TUFARELLI E ASSOCIATI

Barbara Corsetti PORTOLANO CAVALLO STUDIO LEGALE

Filippo Corsini CHIOMENTI STUDIO LEGALE

Barbara Cortesi STUDIO LEGALE GUASTI

Yvette Costa WHITE & CASE I LP

Andrea Covolan MACCHI DI CELLERE GANGEMI

Salvatore Cuzzocrea PWC—TAX AND LEGAL SERVICES

Mariano Davoli PIROLA PENNUTO ZEI & ASSOCIATI

Daniele De Benedetti STUDIO AVV. DANIELE DE BENEDETTI

Francesca De Paolis STUDIO LEGALE SALVATORE DE PAOLIS

Andrea De Pieri

LEGALE E TRIBUTARIO

Fabrizio Di Geronimo

CRA STUDIO I EGALE

Silvia Digregorio COURT OF APPEAL OF ROME

CLEARY GOTTLIEB STEEN

Claudio Di Falco

& HAMILTON LLP

PWC—TAX AND LEGAL SERVICES

Francesco Dialti

F TRIBUTARIO

Davide Diverio

Lorenzo Fabbri

WHITE & CASE LLP

Francesco Falsetti

SALINI IMPREGILO

Maddalena Ferrari

Barbara Mirta Ferri

PORTOLANO CAVALLO

SHEARMAN & STERLING LLP

Pier Andrea Fré Torelli Massini

PWC-TAX AND

LEGAL SERVICES

Tommaso Foco

STUDIO LEGALE

Valerio Fontanesi

Emanuele Franchi

CARABBA & PARTNERS

Filippo Frigerio PORTOLANO CAVALLO

Linda Nicoletta Frigo

COCUZZA E ASSOCIATI

GRUPPO PAM S.P.A.

Marialaura Frittella

STUDIO LEGALE

PWC ITALY

STUDIO NOTARILE FERRARI

COCUZZA E ASSOCIATI

SHEARMAN & STERLING LLP Rosa Del Sindaco ABBATESCIANNI STUDIO Federico Magi PWC-TAX ĂND LEGAL SERVICES

Carlo Majer I ITTI FR

Simone Marcon CLEARY GOTTLIEB STEEN & HAMILTON LLP

Laura Marretta ROMOLOTTI MARRETTA

Donatella Martinelli STUDIO LEGALE ASSOCIATO TOMMASINI E MARTINEI I I

Federico Mattei PWC—TAX AND LEGAL SERVICES

Carloandrea Meacci STUDIO LEGALE ASSOCIATO AD ASHURST LLP

Gianluca Medina STUDIO LEGALE ASSOCIATO AD ASHURST LLP

Laura Mellone BANK OF ITALY

Priscilla Merlino NUNZIANTE MAGRONE

Marina Mirabella LEGÁLIA

Marco Monaco Sorge TONUCCI & PARTNERS

Alberto Moneta PWC-TAX AND LEGAL SERVICES

Maria Teresa Monteduro MINISTERO DELL'ECONOMIA E FINANZE

Micael Montinari PORTOLANO CAVALLO STUDIO I EGALE

Davide Moretti BANK OF ITALY

Valeria Morosini TOFFOLETTO E SOCI LAW FIRM, MEMBER OF IUS LABORIS

Davide Neirotti PWC—TAX AND LEGAL SERVICES

Gianmatteo Nunziante NUNZIANTE MAGRONE

Luca Occhetta PIROI A PENNUTO ZEI & ASSOCIATI

Nicole Paccara WHITE & CASE LLP

Fabiana Padroni RISTUCCIA TUFARFI I I E ASSOCIATI

Olga Palma PIROLA PENNUTO ZEI & ASSOCIATI

Luciano Panzani COURT OF APPEAL OF ROME

Giovanni Patti ABBATESCIANNI STUDIO LEGALE E TRIBUTARIO

Gino Pazienza ENER-PRICE

Federica Periale STUDIO LEGALE ASSOCIATO AD ASHURST LLP

Alessandro Piga WHITE & CASE LLP

Annamaria Pinzuti STUDIO LEGALE ASSOCIATO AD ASHURST LLP

Margherita Piromalli WHITE & CASE LLP Maria Progida

PWC-TAX AND LEGAL SERVICES Daniele Raynaud

RAYNAUD STUDIO LEGALE Valentina Ricci

STELÉ PERELLI Marianna Ristuccia RISTUCCIA TUFARELLI E ASSOCIATI

Cinzia Romano STUDIO I EGALE SALVATORE DE PAOLIS Tommaso Edoardo Romolotti ROMOI OTTI MARRETTA

Davide Rossini API SRI Michele Salemo

I FXOPFRA

Alessandro Salvador

TONUCCI & PARTNERS

KRCOM

Francesca Salerno LEGANCE AVVOCATI ASSOCIATI Michele Salerno

SHEARMAN & STERLING LLP Giuseppe Santarelli

Arturo Santoro PIROLA PENNUTO ZEI & ASSOCIATI

Alice Scotti STUDIO LEGALE GUASTI

Lidia Maria Sella STUDIO CORNO-MEMBER OF RUSSELL BEDEORD INTERNATIONAL

Dario Sencar PWC ITALY

Susanna Servi CARABBA & PARTNERS

Ginevra Sforza PORTOLANO CAVALLO STUDIO LEGALE

Massimiliano Silvetti I FGÁLIA

Luca Sportelli CLEARY GOTTLIEB STEEN & HAMILTON LLP

Maria Antonietta Tanico STUDIO LEGALE TANICO

Andrea Tedioli STUDIO I EGALE TEDIOLI

Giuseppe Telesca AGENZIA DELLE ENTRATE

Roberto Tirone COCUZZA E ASSOCIATI

Francesca Tironi PINC-TAX AND LEGAL SERVICES

Giacinto Tommasini STUDIO LEGALE ASSOCIATO TOMMASINI E MARTINELLI

Luca Tormen PORTOLANO CAVALLO

STUDIO LEGALE Nicola Toscano STUDIO LEGALE ASSOCIATO AD ASHURST LLP

Silvia Totti WHITE & CASE LLP

Stefano Tresca ISEED

Luca Tufarelli RISTUCCIA TUFARELLI F ASSOCIATI

Valentina Turco PORTOLANO CAVALLO

Rachele Vacca de Dominicis GRIECO E ASSOCIATI

Mario Valentini PIROLA PENNUTO ZEI & ASSOCIATI

Elisabetta Ventrella BDALAW

Gloria Vigilante STUDIO LEGALE ASSOCIATO AD ASHURST LLP

Fabio Zanchi BDALAW

Nicola Zanotelli Emilio Zendri ARIETI S.P.A. ACEA GROUP

Filippo Zucchinelli PWC—TAX AND LEGAL SERVICES

ΙΔΜΔΙζΔ

CARL CHEN & ASSOCIATES

INTERPI AN

PWC IAMAICA RIVI GARDENER &

> ASSOCIATE I TD Althea Anderson

> > LEX CARIBBEAN

Comnore Bennett

Gregory Bennett NATIONAL ENVIRONMENT & PLANNING AGENCY Christopher Bovell

DUNNĊOX

Garfield Bryan OFFICE OF UTILITIES REGULATION

Errington Case JAMAICA PUBLIC SERVICE COMPANY LIMITED

Alexander Corrie LIVINGSTON. ALEXANDER & LEVY

Kevin Cunningham ABTAX LIMITED

Joan Ferreira-Dallas ABTAX LIMITED

Nicole Foga FOGA DALEY

Patricia Francis TRADE FACILITATION SECRETARIAT

David Geddes OFFICE OF UTILITIES REGULATION

Kay-Ann Graham NÚNES, SCHOLEFIELD DELEON & CO.

Narda Graham DUNNCOX

Gabrielle Grant MYERS, FLETCHER & GORDON, MEMBER OF LEX MUNDI

Matthieu H. J. Beckford RATTRAY PATTERSON RATTRAY

Howard Harris FOGA DALEY

Hopeton Heron OFFICE OF UTILITIES REGULATION

Michael Hylton HYLTON POWELL Marlene Street Forrest

Humprey Taylor

Sherica Taylor

DUNNCOX

LEX CARIBBEAN

Kanika Tomlinson

THE TRADE BOARD

Kris-Anthony Turner

NATIONAL LAND AGENCY

JAMAICA PUBLIC SERVICE

Cheriese Walcott

Andre Williams

DEPARTMENT

Kelley Wong

LIVINGSTON,

JAPAN

T Adachi

Daiki Akahane

Masaaki Aono

Junji Arai

KINDEN CO.

MINISTRY OF JUSTICE

Nakamura Atushi

COMPANY INC.

WHITE & CASE

Takuya Eguchi

Toyoki Emoto

Kayoko Fujii

Kiyoshi Fujita

Miho Fujita

ATSUMI & SAKAI

MORI HAMADA &

ΜΑΤΣυΜΟΤΟ-ΟSAKA

JAPAN CREDIT INFORMATION

REFERENCE CENTER CORP.

ADACHI, HENDERSON,

ADACHI, HENDERSON

FUKAZAWA SHAROUSHI OFFICE

MIYATAKE & FUJITA

Rika Eukazawa

Tatsuva Eukui

ATSUMI & SAKAI

Taichi Haraguchi

Norio Harasawa

Yuichi Hasegawa

MIYATAKE & FUJITA

Shunsuke Honda

TOMOTSUNE

Akiko Hori

ANDERSON MORI &

SHIHOSHOSHI LAWYER

OFFICE AKIKO HORI

ISHIKAWA-GUMI LTD.

ADACHI, HENDERSON,

FY

Shinnosuke Fukuoka

NISHIMURA & ASAHI

MIYATAKE & FUJITA

Fumika Cho

TOKYO ELECTRIC POWER

JAMAICA CUSTOMS

Dominic Williams

COMPANY LIMITED

ALEXANDER & LEVY

COMPANY LIMITED

Angelean Young-Daley

JAMAICA PUBLIC SERVICE

NIPPON EXPRESS CO. LTD.

SANKYU INC OSAKA BR.

LAW OFFICES OF AKAHANE,

ISEKI & HONDA (AIH LAW)

JAMAICA STOCK EXCHANGE

TAYLOR CONSTRUCTION LTD.

Donovan Jackson NUNES, SCHOLEFIELD DELEON & CO

Mikhail Jackson LIVINGSTON, ALEXANDER & LEVY

Topaz Johnson DUNNCOX

Joan Lawla UNIVERSITY OF TECHNOLOGY

Melinda Lloyd

JAMAICA PÚBLIC SERVICE COMPANY LIMITED

Rachael Lodge FOGA DALEY Marlon Lowe

DFPARTMENT

JAMAICA CUSTOMS

Kerri-Anne Mayne

Horace Messado

COMPANY LIMITED

Alton Morgan

ABTAX LIMITED

FOGA DALEY

MEMBER OF LEX MUNDI

JAMAICA PUBLIC SERVICE

LEGIS-ALTON E. MORGAN &

CO. ATTORNEYS-AT-LAW

Shyvonne Osborne-Perry

MEMBER OF LEX MUNDI

NATIONAL LAND AGENCY

CREDITINFO JAMAICA LIMITED

MYERS, FLETCHER & GORDON,

THE SHIPPING ASSOCIATION

JAMAICA PUBLIC SERVICE

COMPANY LIMITED

Bernard Shepherd

COMPANY LIMITED

Chantal Simpson

Hakon Stefansson

Craig Stephen

Danielle Stiebel

Stuart Stimpson

Jacqueline Simmonds

JAMAICA PUBLIC SERVICE

MEMBER OF LEX MUNDI

MYERS, FLETCHER & GORDON,

CREDITINFO JAMAICA LIMITED

CREDITINEO JAMAICA LIMITED

MYERS, FLETCHER & GORDON.

MEMBER OF LEX MUNDI

HART MUIRHEAD FATTA

ATTORNEYS AT LAW

I FX CARIBBEAN

MEMBER OF LEX MUNDI

Velma Ricketts Walker

JAMAICA CUSTOMS

DEPARTMENT

Trevor Riley

OF IAMAICA

Camile Rose

MYERS, FLETCHER & GORDON,

Sandralyn Nembhard

Gina Phillipps Black

Shalise Porteous

HYITON POWFII

Judith Ramlogan

COMPANIES OFFICE

Kevin Powell

Paul Randall

Hilary Reid

MYERS, FLETCHER & GORDON.

ACKNOWLEDGMENTS 257

Kei Horiguchi WHITE & CASE

Harufumi Hoshino KANSAI ELECTRIC POWER

Masaak lino BE AMBITIOUS SOCIAL INSURANCE LABOR CONSULTANT CORPORATION

Shouichi Imanishi LAWYER

Hiroshi Inagaki HANKYU HANSHIN EXPRESS CO. LTD.

Ryuji Ino FY

Koichi Ishikawa ANDERSON MORI & TOMOTSUNE

Yukitaka Ishizaka TOKYO ELECTRIC POWER COMPANY INC.

Akiko Isoyama PWC TAX JAPAN

Takeshi Kakeya TOKYO ELECTRIC POWER COMPANY INC.

Hiroaki Kakihira CHUO SOGO LAW OFFICE

Saki Kamiya ANDERSON MORI & TOMOTSUNE

Kazuo Kasai WHITE & CASE

Hiroshi Kasuya BAKER MCKENZIE

Takumi Kiriyama NISHIMURA & ASAHI

Akemi Kito PWC TAX JAPAN

Akiko Kobayashi CREDIT INFORMATION CENTER CORP.

Masayoshi Kobayashi BAKER MCKENZIE

Daizo Kodama TOKYO ELECTRIC POWER COMPANY INC.

Hiroyuki Konishi KONISHI TAX AND ACCOUNTING

Yasuyuki Kuribayashi CITY-YUWA PARTNERS

Daisuke Matsui SHEARMAN & STERLING LLP

Hiroaki Matsui NISHIMURA & ASAHI

Naoki Matsuo *CITY-YUWA PARTNERS*

Nobuaki Matsuoka OSAKA INTERNATIONAL LAW OFFICES

Kazuya Miyakawa PWC TAX JAPAN

Reimi Miyamoto Toshio Miyatake

ADACHI, HENDERSON, MIYATAKE & FUJITA

Teppei Mogi OH-EBASHI LPC & PARTNERS

Kenjiro Mori OSAKA INTERNATIONAL BUSINESS PROMOTION CENTER

Michihiro Mori NISHIMURA & ASAHI Yuka Morita MINISTRY OF LAND, INFRASTRUCTURE, TRANSPORT AND TOURISM Tatsuaki Murakami

NISHIMURA & ASAHI Hirosato Nabika

CITY-YUWA PARTNERS Satoshi Nagaura

NAGAURA PERSONNEL MANAGEMENT OFFICE Hideto Nakai

KINDEN CO. Kohei Nakajima

Jumpei Nakata FY

FΥ

Ken Nakatsuka NAKATSUKA KEN TAX ACCOUNTING OFFICE

Masahiro Nakatsukasa CHUO SOGO LAW OFFICE

Noriyuki Nishi N&A LEGAL OFFICE Hiromasa Nishibayashi NISHIBAYASHI LABOR AND SOCIAL SECURITY

ATTORNEY'S OFFICE Keisuke Nishimura WHITE & CASE

Miho Niunoya

Takashi Oguchi

Takashi Ohira

Haiime Ohkubo

Kotaro Okamoto

MINISTRY OF JUSTICE

LABOR AND SOCIAL

SECURITY ATTORNEY

YOSHIHIKO ONO OFFICE

TORAY INDUSTRIES, INC.

SECURITY ATTORNEY

CITY-YUWA PARTNERS

KOJIMA LAW OFFICES

CITY-YUWA PARTNERS

SAKURA INTERNATIONAL

WHITE & CASE LLP JAPAN

SAGAWA LABOR AND SOCIAL

Isamu Onishi

Yoshihiko Ono

Anna Redmond

Yoko Sagawa

Takashi Saito

Yoko Saito

Hitomi Sakai

Yuka Sakai

Keiko Sakurai

LEGAL PARTNER

Sara Sandford

GARVEY SCHUBERT

BARER I AW FIRM

ATSUMI & SAKAI Hiroko Numata

CHUO SOGO LAW OFFICE

NIPPON TELEGRAPH AND

TELEPHONE CORPORATION

JAPAN CREDIT INFORMATION

REFERENCE CENTER CORP.

LABOR AND SOCIAL SECURITY ATTORNEY HARNESS, INC.

Fumiya Obinata NISHIMURA & ASAHI

Yoshito Tsuji OBAYASHI CORPORATION

Takeshi Ogura Takeo Tsukamoto OGURA ACCOUNTING OFFICE NISHIMURA & ASAHI

Ichiro Tsumiomri EY

Hitoshi Saruwatari

ANDERSON MORI &

Kei Sasaki

TOMOTSUNE

Tetsuro Sato

Yuri Sugano

Junya Suzuki

BAKER MCKENZIE

BAKER MCKENZIE

Nobuhiko Suzuki

Yasuvuki Suzuki

LAW OFFICES

TOMOTSUNE

HAYABUSA ASUKA

Hiroaki Takahashi

Hiroto Takahashi

ATSUMI & SAKAI

Yohei Takayanagi

Junichi Tobimatsu

TOBIMATSU LAW

Kazuki Toriuchi

Takaharu Totsuka

TOMOTSUNE

Naohiro Toyoda

AEON FINANCIAL

SERVICE CO. LTD.

Hiroe Toyoshima

NAKAMÓTO & PARTNERS

ANDERSON MORI &

KANSAI ELECTRIC POWER

ALPS LOGISTICS CO. LTD.

ANDERSON MORI &

SHEARMAN & STERLING LLP

NISHIMURA & ASAHI

Ichiro Sato

KINKI TSUKAN CO. LTD.

Shougo Tsuruta PWC TAX JAPAN

Yusuke Tuji MINISTRY OF JUSTICE

Toru Ueno TOKYO ELECTRIC POWER COMPANY INC.

Tomoko Unaki JAPAN INTERNATIONAL COOPERATION AGENCY (JICA)

Yuichi Urata OH-EBASHI LPC & PARTNERS

Jun Usami WHITE & CASE

Kenji Utsumi NAGASHIMA OHNO & TSUNEMATSU

Kosei Watanabe

Michi Yamagami ANDERSON MORI & TOMOTSUNE

Akihiro Yamamoto TOBIMATSU LAW

Shunichi Yamamoto YAMAMOTO TAX ACCOUNTING OFFICE

Takayuki Yamashita GARVEY SCHUBERT BARER LAW FIRM

Hiroaki Yotabun TOKYO HIGH COURT **JORDAN**

BARGHOUTI KIRFAN HATTAR ADVOCATES

ΕY

JORDAN SECURITIES COMMISSION PWC JORDAN

Hisham Ababneh SAFWAN MOUBAYDEEN LAW FIRM IN ASSOCIATION WITH DENTONS

Yafa Abourah AL TAMIMI & COMPANY ADVOCATES & LEGAL CONSULTANTS

Hayja'a Abu Al Hayja'a TALAL ABU GHAZALEH LEGAL SERVICES CO.

Nayef Abu Alim PREMIER LAW FIRM LLP

Hanin Abughazaleh AL TAMIMI & COMPANY ADVOCATES & LEGAL CONSULTANTS

Waleed Adi EMRC ENERGY AND MINERALS REGULATORY COMMISSION

Ahmad Alalem JORDAN CUSTOMS

Fadi Al-Tawabini

Bassam Gh Al Abdallat *QUDAH LAW FIRM*

Zeina Al Nabih AL TAMIMI & COMPANY ADVOCATES & LEGAL CONSULTANTS

Wijdan Al Rabadi EMRC ENERGY AND MINERALS REGULATORY COMMISSION

Ziad Al Shufiyyen EMRC ENERGY AND MINERALS REGULATORY COMMISSION

Suliman Al Talib ISTD

Eman M. Al-Dabbas INTERNATIONAL BUSINESS LEGAL ASSOCIATES

Islam Alharhashi IHQAQ

Omar Aljazy ALJAZY & CO. ADVOCATES & LEGAL CONSULTANTS

Mohanna Al-Kattan GREATER AMMAN MUNICIPALITY

Sabri S. Al-Khassib AMMAN CHAMBER OF COMMERCE

Faris Al-Louzi SANAD LAW GROUP, IN ASSOCIATION WITH EVERSHEDS SUTHERLAND

Liana Al-Mufleh HAMMOURI & PARTNERS LAW FIRM

Asma'a Al-Reqeb

CENTRAL BANK OF JORDAN Moath Alsbin

EMRC ENERGY AND MINERALS REGULATORY COMMISSION Hussien Alsorakhi

ISTD Essa Amawi

AMAWI & CO. ADVOCATES & LEGAL CONSULTANTS Mohammed Amawi AMAWI & CO. ADVOCATES & LEGAL CONSULTANTS

Ahmad Amoudi CRIF JORDAN

Faisal Asfour KHALIFEH & PARTNERS LAWYERS

Raaed Asfour

Mazen M. Badwan DEPARTMENT OF LANDS & SURVEY

Arianna Barilaro EREIFEJ & PARTNERS INTERNATIONAL LAW FIRM

Aya Bassoumi HAMMOURI & PARTNERS LAW FIRM

Ayham Batarseh ZALLOUM & LASWI LAW FIRM

Yotta Bulmer HAMMOURI & PARTNERS LAW FIRM Fares Dabbas

SANAD LAW GROUP,

IN ASSOCIATION WITH

Waddah El Chaer

EL CHAER LAW FIRM

QUDAH LAW FIRM

EREIFEJ & PARTNERS

INTERNATIONAL LAW FIRM

HAMMOURI & PARTNERS

CENTRAL BANK OF JORDAN

CENTRAL BANK OF IORDAN

Haytham Ereifej

Bashar Gammaz

I AW FIRM

Ava Garbieh

Ziad Ghanma

Lana Habash

Tariq Hammouri

George Hazboun

Reem Hazboun

Farah Jaradat

LAW FIRM

LAW FIRM

Basel Kawar

TRANSIT KARGO

Ahmed Khalifeh

Ammar Krayim

Lama Krayim

LAW FIRM

Nabeel Ghazaleh

TALAL ABU GHAZALEH

LEGAL SERVICES CO.

SANAD LAW GROUP.

IN ASSOCIATION WITH

EVERSHEDS SUTHERLAND

HAMMOURI & PARTNERS

INTERNATIONAL CONSOLIDATED

INTERNATIONAL CONSOLIDATED

FOR LEGAL CONSULTATIONS

FOR LEGAL CONSULTATIONS

Tavseer Ismail Ibrahim

NOUR ALSHARO TRADE

& COMPANY SERVICES

COMPANY ENGINEERING

HAMMOURI & PARTNERS

KAWAR TRANSPORT &

HAMMOURI & PARTNERS

KRAYIM CONSTRUCTION

KRAYIM CONSTRUCTION

EVERSHEDS SUTHERLAND

Mohammad Mufleh El-Qudah

Mahmoud Kreishan SANAD LAW GROUP, IN ASSOCIATION WITH EVERSHEDS SUTHERLAND

Rasha Laswi ZALLOUM & LASWI LAW FIRM

AbdelRahman Malhas ALI SHARIF ZU'BI, ADVOCATES & LEGAL CONSULTANTS,

MEMBER OF LEX MUNDI Ali Mnawer AMMAN MAGISTRATE'S COURT

Dana Mubaidien KHALIFEH & PARTNERS

LAWYERS Tareef Nabeel

NABEEL LAW OFFICES Naith Nabulsi

ZALLOUM & LASWI LAW FIRM Thaer Naidawi

A & T NAJDAWI LAW FIRM

Adnan Naji CENTRAL BANK OF JORDAN

Khaldoun Nazer KHALIFEH & PARTNERS LAWYERS

Majd Nemeh INTERNATIONAL CONSOLIDATED FOR LEGAL CONSULTATIONS

Hazem Nimri MAISAM ARCHITECTS

Ramzi Nuzha COMPANIES GENERAL CONTROLLER Rami Obeid

CENTRAL BANK OF JORDAN Hamza Obidat INTERNATIONAL CONSOLIDATED

FOR LEGAL CONSULTATIONS Mahmoud Ibrahim Odeh ARCH GLOBAL LOGISTICS

Ala'a Qattan QATTAN LAW FIRM

Osama Y. Sabbagh THE JORDANIAN ELECTRIC POWER CO. LTD. (JEPCO)

Tareq Sahouri SAHOURI & PARTNERS LLC

Wesam Said JORDAN CUSTOMS

Siwar Saket KHALIFEH & PARTNERS LAWYERS

Majdi Salaita ALI SHARIF ZU'BI, ADVOCATES & LEGAL CONSULTANTS, MEMBER OF LEX MUNDI

Khaled Saqqaf AL TAMIMI & COMPANY ADVOCATES & LEGAL CONSULTANTS

Omar Sawadha HAMMOURI & PARTNERS I AW FIRM

Mohammad Sawafeen LAND AND SURVEY DIRECTORATE

Manhal Sayegh THE JORDANIAN ELECTRIC POWER CO. LTD. (JEPCO)

Mouen M. Sayegh DEPARTMENT OF LANDS & SURVEY

Firas Sharaiha RABAH AND SHARAIHA LEGAL CONSULTANTS Rahaf Shneikat HAMMOURI & PARTNERS LAW FIRM

Batool Ghassan Tanash *QUDAH LAW FIRM* Moawyah Tarawneh

KHALIFEH & PARTNERS LAWYERS

Khaled Tuffaha KPMG KAWASMY & PARTNERS CO.

Basel Uraiqat URAIQAT ARCHITECTS Basma Abdallah Uraiqat URAIQAT ARCHITECTS

Ala' Z. Jardaneh JARDANEH LAW FIRM

Azzam Zalloum ZALLOUM & LASWI LAW FIRM

Deema Abu Zulaikha TALAL ABU GHAZALEH LEGAL SERVICES CO.

KAZAKHSTAN

ALMATY BAR ASSOCIATION Emil Halilyevich Abdrashitov NOTARY ASSOCIATION OF THE ALMATY CITY

Sardar Inarovich Abdysadykov NOTARY ASSOCIATION OF THE ALMATY CITY

Kuben Abzhanov BAKER MCKENZIE

Dariga Adanbekova CENTIL LAW FIRM

Kirill Afanasyev SCHNEIDER GROUP Ilgar Agalar

MUGAN Bulat Ahmetov ARHICO ARHSTUDIO

Zulfiya Akchurina GRATA INTERNATIONAL

Saparbek Akzhambaev MINISTRY OF JUSTICE

Gaukhar Alibekova NATIONAL BANK OF KAZAKHSTAN

Assel Aralbayeva SUPREME COURT

Yermek Aubakirov MICHAEL WILSON & PARTNERS LTD.

Aigul Baizhanova MINISTRY OF JUSTICE Kulbarshyn Bazarbekova

PKF SAPÁ-AUDIT Aidos Bekov JSC STATE CREDIT BUREAU

Dina Bektemirova SYNERGY PARTNERS LAW FIRM

Maja Bektemurova ALMATY ENERGO ZBYT

Timur Bizhanov MINISTRY OF REGIONAL DEVELOPMENT

Aizhan Bozaeva MINISTRY OF FINANCE

Aziza Bozhakanova MINISTRY OF JUSTICE Shynggys Chotuyev

CENTIL LAW FIRM Alexander Chumachenko AEQUITAS LAW FIRM LLP Yuliya Chumachenko AEQUITAS LAW FIRM LLP Dmitriy Chumakov

SAYAT ZHOLSHY & PARTNERS Ali Dautalinov

SYNERGY PARTNERS LAW FIRM Ruslan Degtyarenko

DENTONS KAZAKHSTAN LLP Yerzhan Dossymbekov

GRANT THORNTON LLP Aidana Duisen

EY Ilyas Dusenov NUCLEAR AND ENERGY SUPERVISION AND CONTROL COMMITTEE OF THE MINISTRY OF ENERGY

Sofia Dushkina NATIONAL BANK OF

KAZAKHSTAN Inara Elemanova CENTIL LAW FIRM

Sungat Essimkhanov NUCLEAR AND ENERGY SUPERVISION AND CONTROL COMMITTEE OF THE MINISTRY OF ENERGY

Asror Fayzov CENTIL LAW FIRM

Alexander Giros PARADIGM PROJECTS KAZAKHSTAN

Daniyar Isabekov NUCLEAR AND ENERGY SUPERVISION AND CONTROL COMMITTEE OF THE

MINISTRY OF ENERGY Gulnar Batzhanovna Isabekova ALATAU ZHARYK

Majra Iskakova ALMATY ENERGO ZBYT

Yerlan Ismailov NATIONAL BANK OF KAZAKHSTAN

Dinara Jarmukhanova CENTIL LAW FIRM

Galiya Joldybayeva MINISTRY OF INVESTMENTS AND DEVELOPMENT

Mariyash Kabikenova REHABILITATION MANAGER

Assel Kabiyeva GRATA INTERNATIONAL Flena Kaeva

PWC KAZAKHSTAN Marina Kahiani

GRATA INTERNATIONAL

Aktoty Kajyrgalieva NUCLEAR AND ENERGY SUPERVISION AND CONTROL COMMITTEE OF THE MINISTRY OF ENERGY

Zhansaya Kalybekova *EY*

Mira Kamzina NATIONAL BANK OF KAZAKHSTAN

Maksud Karaketov CENTIL LAW FIRM

Yerbol Karimov OLYMPEX ADVISERS

Alimzhan Karkinbaev MINISTRY OF REGIONAL DEVELOPMENT

Anel Kassabulatova SIGNUM LAW FIRM Madina Kazhimova MINISTRY OF NATIONAL ECONOMY Sergazy Omash

SUPREME COURT

Kazieva Orynkul

STATE REVENUE COMMITTEE

SUPERVISION AND CONTROL

ALMATY BRANCH OF THE RSE

RESEARCH AND PRODUCTION

CENTER OF LAND CADASTRE

GRATA INTERNATIONAL

GRATA INTERNATIONAL

KAZAKHSTAN NATIONAL

FREIGHT FORWARDERS

SIGNUM LAW FIRM

Yerlan Serikbayev

PARTNERS I TD

Aida Shadirova

KAZAKHSTAN

KAZAKĤSTAN

MICHAFI WILSON &

NATIONAL BANK OF

Gennady Shestakov

LOGISTICS SERVICE

Alzhan Stamkulov

Nurzhan Stamkulov

Ulan Stybayev SIGNUM LAW FIRM

Roza Taizhanova

Yerbol Temirov

OLYMPEX ADVISERS

COMMITTEE OF THE

Dana Tokmurzina

Yerzhan Toktarov

Botanova Totynur

Aigul Turetaveva

DEVELOPMENT

CENTIL LAW FIRM

CENTIL LAW FIRM

Aliva Utegaliyeva

Sergei Vataev

LLC

PWC KAZAKHSTAN

Nikita Sergeevich Vasilchuk

ENERGOPROMSTROIPROEKT

DECHERT KAZAKHSTAN LLP

Azim Usmanov

Alexandr Tvo

PWC KAZAKHSTAN

MINISTRY OF ENERGY

NUCLEAR AND ENERGY

SUPERVISION AND CONTROL

SAYAT ZHOLSHY & PARTNERS

STATE REVENUE COMMITTEE

GRATA INTERNATIONAL

Nurken Turmakhambetov

MINISTRY OF REGIONAL

Maria Turganbaeva

MINISTRY OF JUSTICE

Meruert Sisembaeva

MINISTRY OF FINANCE

SYNERGY PARTNERS LAW FIRM

SYNERGY PARTNERS LAW FIRM

DECHERT KAZAKHSTAN LLP

Yerzhan Shermakhanbetov

Muhambet Sambetov

Abubakirsydyk Perdebaev

NUCLEAR AND ENERGY

COMMITTEE OF THE

Andrey Yuriyevich

Darya Ryapissova

Malika Sadykova

ASSOCIATION OF

Talgat Sariev

Ponomarenko

MINISTRY OF ENERGY

Saltanat Kemalova SIGNUM LAW FIRM

Aigoul Kenjebayeva DENTONS KAZAKHSTAN LLP

Yekaterina Khamidullina AEQUITAS LAW FIRM LLP

Zhansaja Konirbayeva MINISTRY OF JUSTICE

Askar Konysbayev GRATA INTERNATIONAL

Nikita Korolkov *DELOITTE*

Ibragim Kouky GRATA INTERNATIONAL

Gaukhar Kudaibergenova SIGNUM LAW FIRM

Tair Kulteleev AEQUITAS LAW FIRM LLP

Sabyr Kulyshov KAZLOGISTICS (UNION OF TRANSPORT AND LOGISTICS COMPANIES AND ASSOCIATIONS)

Oleg Kunayev AGRO STAR GRAIN LLC

Dinara S. Kunenova BMF PARTNERS LAW FIRM LLP

Gulfiya Kurmanova EY

MINISTRY OF JUSTICE

MICHAEL WILSON &

Akbota Maksatova

Zhanar Mamagulova

NATIONAL BANK OF

Marzhan Mardenova

PWC KAZAKHSTAN

OLYMPEX ADVISERS

Nurkhan Mermankulov

GRATA ÍNTERNATIONAL

DECHERT KAZAKHSTAN LLP

Yessen Massalin

SUPREME COURT

Victor Mokrousov

Murat Moldashev

Elena Motovilova

KAZAKHSTAN

DHL INTERNATIONAL

MINISTRY OF FINANCE

Andrei Mukazhanov

ALMATY ENERGO ZBYT

Assel Mukhambekova

GRATA INTERNATIONAL

BAKER TILLY KAZAKHSTAN

DECHERT KAZAKHSTAN I I P

SYNERGY PARTNERS LAW FIRM

Abylkhair Nakipov

SIGNUM LAW FIRM

Aisulu Narbayeva

Yevgeniva Nossova

Islambek Nurzhanov

FIRST CREDIT BUREAU

Ruslan Omarov

Bolat Miyatov

SYNERGY PARTNERS LAW FIRM

PARTNERS LTD.

KA7AKHSTAN

Elena Lee

Romina Kushkenova GRATA INTERNATIONAL Gulmira Lamacharipova Michael Wilson MICHAEL WILSON & PARTNERS LTD.

Kaisar Yegizbayev GRATA INTERNATIONAL

Olga Olegovna Yershova NOTARY ASSOCIATION OF THE ALMATY CITY

Yerzhan Yessimkhanov GRATA INTERNATIONAL

Marina Yudina PANALPINA WORLD TRANSPORT LLP

Zhanar Zh. Zhandossova BMF PARTNERS LAW FIRM LLP

Alim Zhabelov PANALPINA WORLD TRANSPORT LLP

Saken Zhailauov CONSTRUCTION COMPANY GRAND STROY

Darya Zhanysbayeva GRATA INTERNATIONAL

Zarina Zhazykbayeva ZM GESHEFT

Bulat Zhulamanov SUPREME COURT

Liza Zhumakhmetova SIGNUM LAW FIRM

Sofiya Zhylkaidarova SIGNUM LAW FIRM Anton Zinoviev

KENYA

Job Achoki DALY & INAMDAR ADVOCATES

Chrysostom Akhaabi ISEME, KAMAU & MAEMA ADVOCATES

Philip Aluku SDV TRANSAMI

Simon B. Luseno KENYA REVENUE AUTHORITY

John Bett KENYA TEA DEVELOPMENT AGENCY

Hillary Biwott CAPITAL MARKETS AUTHORITY

Philip Coulson BOWMANS, COULSON HARNEY LLP

Rainbow Field BOWMANS, COULSON HARNEY LLP

Oliver Fowler KAPLAN & STRATTON

Peter Gachuhi KAPLAN & STRATTON

Harveen Gadhoke DELOITTE KENYA

Stephen Gatama ARIYA LEASING LIMITED

Francis Gichuhi Kamau A4 ARCHITECT

William Ikutha Maema ISEME, KAMAU & MAEMA ADVOCATES

Mungai James Njenga ANJARWALLA & KHANNA ADVOCATES

Gatuyu Justice WARUHIU K'OWADE & NG'ANG'A ADVOCATES

Mary Kahura MMC AFRICA LAW Isaac Kalua HONDA MOTORCYCLE KENYA LTD.

Kenneth Kamaitha KAPLAN & STRATTON Martha Kamanu-Mutugi

KENYA POWER

DELUXE INKS LIMITED Samuel Kamunyu

CAPITAL MARKÉTS AUTHORITY Margaret Kanini

THE KENYA POWER AND LIGHTING COMPANY LTD. Beth Karanja

CAPITAL MARKETS AUTHORITY Apollo Karumba PWC KENYA

John Keriako PWC KENYA

Hassan Kibet ISEME, KAMAU & MAEMA ADVOCATES

Alan Kigen KAMOTHO MAIYO & MBATIA ADVOCATES

Timothy Kiman SIGINON GROUP

Boniface Kioko AFRICAN BANKING

CORPORATION Meshack T. Kipturgo SIGINON GROUP

Anita Kiriga BOWMANS, COULSON HARNEY LLP

Calistus Kizito O. Onyuka HIGH COURT OF KENYA AT MILIMANI COMMERCIAI DIVISION

Owen Koimburi MAZARS KENYA

John Kungʻu WARUHIU K'OWADE & NGʻANGʻA ADVOCATES

Esther Manthi CAPITAL MARKETS AUTHORITY Joyce Mbui

BOWMANS, COULSON HARNEY LLP James Mburu Kamau

ISEME, KAMAU & MAEMA ADVOCATES

Ken Melly ISEME KAMAU & MAEMA ADVOCATES (DLA PIPER) Emma Miloyo

DESIGN SOURCE Mansoor A. Mohamed

RUMAN SHIPCONTRACTORS LIMITED Peter Momanyi

MAZARS KENYA George Muchiri

DALY & INAMDAR ADVOCATES Maureen Mujera

O & M LAW LLP Titus Mukora

PWC KENYA Sylvia Mukuna BOWMANS, COULSON HARNEY LLP

Julie Mulindi DALY & INAMDAR ADVOCATES Diana Mumo OFFICE OF THE ATTORNEY GENERAL

Benjamin Musau B.M. MUSAU & CO. ADVOCATES

Gilbert Musau HORWATH ERASTUS & CO. MEMBER, CROWE HORWARTH INTERNATIONAL

Peter Musyimi KENYA LAW REFORM COMMISSION

Bernard Musyoka MMC AFRICA LAW

Arnold Mutisya BOWMANS, COULSON HARNEY LLP

Joshua Mutua KENYA POWER

Caroline Mutuku BUSINESS COURT USERS COMMITTEE

Jane Mutulili LA FEMME ENGINEERING SERVICES LTD.

James Ndegwa KENYA POWER

Christina Nduba-Banja BOWMANS, COULSON HARNEY LLP

Mbage Ng'ang'a WARUHIU K'OWADE & NG'ANG'A ADVOCATES

Jassan Njani NAIROBI CITY COUNTY GOVERNMENT

Victor Njenga KAPLAN & STRATTON

Jacqueline Njoroge B.M. MUSAU & CO. ADVOCATES

Kamunyu Njoroge CAPITAL MARKETS AUTHORITY

Rose Nyongesa ISEME, KAMAU & MAEMA ADVOCATES

Conrad Nyukuri *AXIS KENYA*

Fred Ochieng HIGH COURT OF KENYA AT MILIMANI COMMERCIAL DIVISION

Mary Ochola KENYA POWER

Milly Odari ISEME, KAMAU & MAEMA ADVOCATES

Robert Oimeke ENERGY REGULATORY COMMISSION (ERC)

Boaz Okeyo *PWC KENYA*

Kennedy Okoyo *PWC KENYA*

Sam Omukoko METROPOL CORPORATION LTD. Esther Omulele

MMC AFRICA LAW Andrew Ondieki

PWC KENYA

Belinda Ongonga BOWMANS, COULSON HARNEY LLP

Phillip Onyango O & M LAW LLP Tom Odhiambo Onyango TRIPLEOKLAW ADVOCATES ACKNOWLEDGMENTS

Retire Reboro

Tiiroa Roneti MINISTRY OF COMMERCE, INDUSTRY AND TOURISM

KIRIBATI TRADES

UNION CONGRESS

Batetaake Taatoa

DEVELOPMENT

Peter Taboia

MINISTRY OF LABOUR

MINISTRY OF PUBLIC

Mautaake Tannang

KIRIBATI ELECTRICAL

CONTRACTING SERVICES

SWIRE SHIPPING SERVICE

Teewe Tekaata MINISTRY OF INFRASTRUCTURE AND SUSTAINABLE ENERGY

CONSULTING &

Naare Taukoriri

Kanata Tebebeku

UNION CONGRESS

KIRIBATI TRADES

Naata Tekeaa DEVELOPMENT BANK

OF KIRIBATI

CO. LTD.

KOREA, REP.

ΝΔΤΙΟΝΔΙ COURT

ADMINISTRATION

KIM & CHANG

Paavan Chhabra

Young-Dae Cho

KIM & CHANG

Jin Seok Choi

linhvuk Choi

YULCHON LLC

BARUN LAW LLC

Kyung-Joon Choi

Paul Jihoon Choi

BARLIN LAW/ LLC

Jin Yeong Chung

KIM & CHANG

Neelesh Datir

Robert Flemer

KIM & CHANG

Mark Goodrich

Sang-Goo Han

Young Huh

HAN KYUNG

C.W. Hyun

LEE & KO

KIM & CHANG

Won Joon Jang

YOON & YANG LIC

ACCOUNTING CORP.

Ji-Sang Hur KOREA CUSTOMS SERVICE

WHITE & CASE LLP FOREIGN

LEGAL CONSULTANT OFFICE

ΔI RIFΔ

KIM. CHANGE & LEE

GROUP PLC

HEALY CONSULTANTS

DAECHEONG SHIPPING

Arnold Yoohum Baek

Jennifer Min-Sook Chae

KORFA CREDIT BURFAU

Min Kyong Cho WHITE & CASE LLP FOREIGN

LEGAL CONSULTANT OFFICE

WORKS AND UTILITIES

AND HUMAN RESOURCE

259

Tony Osambo UNIVERISTY OF NAIROBI Beatrice Osicho

OFFICE OF ATTORNEY GENERAL & DEPARTMENT OF JUSTICE, BUSINESS REGISTRATION SERVICE

Cephas Osoro HORWATH ERASTUS & CO. MEMBER, CROWE HORWARTH INTERNATIONAL

Charles Osundwa KAPLAN & STRATTON

Ambrose Rachier RACHIER & AMOLLO ADVOCATES

Sonal Sejpal ANJARWALLA & KHANNA ADVOCATES

Alex Semutwa KENYA TEA DEVELOPMENT AGENCY

Smita Sharma BOWMANS, COULSON HARNEY LLP

Elizabeth Tanui MILIMANI LAW COURTS IN NAIROBI

Joseph Taracha CENTRAL BANK OF KENYA

Maureen W. Makutano

BOWMANS, COULSON

KENYA TRADE NETWORK

AGENCY (KENTRADE)

Eunice Wanja Kariuki

KENYA AT MILIMANI

COMMERCIAL DIVISION

Serah Wanjiru Nduati

KAMOTHO MAIYO &

MRATIA ADVOCATES

KAPIAN & STRATTON

MINISTRY OF COMMERCE,

MINISTRY OF FINANCE AND

ECONOMIC DEVELOPMENT

MOEL TRADING CO. LTD.

INDUSTRY AND COOPERATIVES

Angela Waweru

John Wekesa

KIRIBATI

Mary Amanu

Kenneth Barden

Anthony Frazier

ATTORNEY-AT-LAW

Kiata Tebau Kabure

KK & SONS LAW FIRM

Willie Karakaua Maen

Motiti Moriati Koae

OF KIRIBATI

Marv Kum Kee

Terengauea Maio

UNION CONGRESS

KIRIBATI TRADES

Tion Neemia

DEVELOPMENT BANK

MOEL TRADING CO. LTD.

MOEL TRADING CO. LTD.

SHIPPING AGENCY OF KIRIBATI

KENYA POWER

HIGH COURT OF

Angela Waki

HARNEY LLP

Evelvn Wamae

James I.S. Jeon SOJONG PARTNERS

Changho Jo SAMIL

PRICEWATERHOUSECOOPERS Bo Moon Jung

KIM & CHANG Haeng Chang Jung

HANARO TNS

Kyung-Won Kang SAMIL PRICEWATERHOUSECOOPERS

Seoyeon Kang

Chul Man Kim YULCHON LLC

Hyo-Sang Kim KIM & CHANG

Jennifer Min Sun Kim SOJONG PARTNERS

Jisan Kim WHITE & CASE

Ki Young Kim YULCHON LLC

Kwang Soo Kim WOOSUN ELECTRIC COMPANY LTD.

Sang-jin Kim *KEPCO*

Seong Won (David) Kim HANARO TNS

Sun Kyoung Kim YULCHON LLC

Wonhyung Kim YOON & YANG LLC

Yoon Young Kim HMP LAW (PREVIOUSLY KNOWN AS HWANG MOK PARK PC)

Seong-Cheon Ko SAMIL

PRICEWATERHOUSECOOPERS Denai Koh

KIM & CHANG

Alex Joong-Hyun Lee SAMIL PRICEWATERHOUSECOOPERS

Jae-Hahn Lee *KIM, CHANGE & LEE*

Kyu Wha Lee LEE & KO

Kyung Yoon Lee KIM & CHANG

Moonsub Lee SOJONG PARTNERS

Sangmin Lee KIM & CHANG

Seung Yoon Lee KIM & CHANG

Su Yeon Lee YULCHON LLC

Yong-Hee Lim SAMIL PRICEWATERHOUSECOOPERS

Young Min Kim YOON & YANG LLC

Rashi Mittal HEALY CONSULTANTS GROUP PLC

Hyun Kyung Noh LEE & KO

Jae Wook Oh BARUN LAW LLC Yon Kyun Oh *KIM & CHANG* Grace Park

KIM & CHANG Hyemin Park

KIM & CHANG Sang II Park HMP LAW (PREVIOUSLY KNOWN AS HWANG

MOK PARK PC) Yong Seok Park SHIN & KIM

Jeong Seo HANNI IRI I AW

Minah Seo HMP LAW (PREVIOUSLY KNOWN AS HWANG MOK PARK PC)

Sungjean Seo KIM & CHANG

Ji Seon Kim HMP LAW (PREVIOUSLY KNOWN AS HWANG MOK PARK PC)

Changho Seong SEOUL CENTRAL DISTRICT COURT

Moon-Bae Sohn KOREA CREDIT BUREAU

Ahn Sooyoung HMP LAW (PREVIOUSLY KNOWN AS HWANG MOK PARK PC)

Kiwon Suh CHEONJI ACCOUNTING CORPORATION

Seung Yong KEPCO Jae-Yoon Yoon KOREA CUSTOMS SERVICE

Huiwon Yun

козоvо

KOSOVO BUSINESS REGISTRATION AGENCY

KPMG ALBANIA SHPK MINISTRY OF ECONOMIC DEVELOPMENT (MED)

MINISTRY OF TRADE AND INDUSTRY USAID PARTNERSHIPS FOR DEVELOPMENT PROJECT

Bahri Berisha KOSOVO CUSTOMS

Alexander Borg Olivier INTERLEX ASSOCIATES LLC

Gani Bucaj ENERGY REGULATORY OFFICE

Destan Bujupaj DESTAN BUJUPAJ ENFORCEMENT AGENT

Ardiana Bunjaku SOCIETY OF CERTIFIED ACCOUNTANTS AND AUDITORS OF KOSOVO (SCAAK)

Shyqiri Bytyqi VALA CONSULTING Arber Canhasi

ARHING Ali Curri

KESCO Faton Demaj

PRO TRANSPORT Naim Devetaku VALA CONSULTING Palush Doda BAKER TILLY KOSOVO Sokol Elmazaj

BOGA & ASSOCIATES Mirjeta Emini

BOGA & ASSOCIATES

Yllka Emini TAX ADMINISTRATION OF KOSOVO

Lorena Gega PRICEWATERHOUSECOOPERS AUDIT SH.P.K.

Jashar Goga KOSOVO CUSTOMS

Valon Hasani *LAWYER*

Rudina Heroi-Puka KESCO

Rifat Hyseni TAX ADMINISTRATION OF KOSOVO

Ardiana Ibrahimi BOGA & ASSOCIATES

Bejtush Isufi INTERLEX ASSOCIATES LLC

Liresa Kadriu VALA CONSULTING

Arben Kelmendi KELMENDI & PARTNERS LLC

Burim Kida

TED AF SH.P.K Abedin Matoshi INTERLEX ASSOCIATES LLC

Leonik Mehmeti *DELOITTE*

Fitore Mekaj BOGA & ASSOCIATES

Delvina Nallbani BOGA & ASSOCIATES

Driton Nikaj RAIFFEISEN LEASING KOSOVA SH.P.K.

Besim Osmani AB OLIVIER & ASSOCIATES LLC

Valdet Osmani ARCHITECT ASSOCIATION OF KOSOVO

Loreta Peci PRICEWATERHOUSECOOPERS AUDIT SH.P.K.

Naser Prapashtica DAI GLOBAL LLC

Blerim Prestreshi SCLR PARTNERS

Jerina Qarri KALO & ASSOCIATES

Vigan Rogova ROGOVA & ASSOCIATES

Ariana Rozhaja VALA CONSULTING

Shendrit Sadiku PRICEWATERHOUSECOOPERS KOSOVO

Sami Salihu TAX ADMINISTRATION OF KOSOVO

Jeton Shala NNSH CAD PARTNERS

Arbena Shehu NOTARY CHAMBER OF THE REPUBLIC OF KOSOVO

Ardi Shita SHITA & ASSOCIATES LLC Servet Spahiu MINISTRY OF ENVIRONMENT AND SPATIAL PLANNING OF KOSOVO Arbresha Tuhina BAKER TILLY KOSOVO Valon Uka Zeyad Al Fleej

CÁPITAL MARKET AUTHORITY OF KUWAIT

Faisal Al Ghannam

ALITHORITY OF KUWAIT

AUTHORITY OF KUWAIT

Osman Al Neghimesh

Hanan Al Gharabally

CAPITAI MARKET

CAPITAI MARKET

Sarah F. Al Kandari

Shahad Al Khubaizi

CAPITAL MARKET

CAPITAL MARKET

Ibthal Al Shamali

CAPITAL MARKET

Navef Al Yaseen

Fahad Al Zumai

RSM ALBAZIE & CO.

KUWAIT UNIVERSITY

Waleed Al-Awadhi

Abdullah Al-Ayoub

MINISTRY OF FINANCE

ALBISHER LEGAL GROUP

OF LEX MUNDI

Abrar Alazemi

Anwar Al-Bisher

Ahmed Aldhoayan

MINISTRY OF JUSTICE

THE LAW OFFICE OF

Mashari Aleyada

ALEYADA GROUP

Lulwha Alfahad

CONSULTANTS

AND INDUSTRY

Nizar Al-Hamwi

AGILITY KUWAIT

INTERNATIONAL

Nora Al-Haroun

CAPITAL MARKET

AUTHORITY OF KUWAIT

LEGAL CONSULTANTS

Abdullah AlKharafi

COUNSEL BUREAU

Abdullah Al-Mehri

Fahad Al-Menayes

CREDIT INFORMATION

CREDIT INFORMATION

Hanan Almudhahkah

MINISTRY OF FINANCE

INTERNATIONAL

NETWORK

NFTWORK

Abdulrahman Alhumaidan

MASHORA ADVOCATES &

Abdullah Alharoun

COUNSEL BUREAU

AI-ESSA & PARTNERS

MINISTRY OF FINANCE

Adaweyah Alfailakawi

Hussein Al-Ghareeb

MINISTRY OF COMMERCE

MESHARI AL OSAIMI LAW FIRM

GEC DAR GULF ENGINEERS

Nada F.A. Al-Fahad

Omar Hamad Yousuf Al-Essa

ALRAAI LAW FIRM

Areej Aldulaimi

CENTRAL BANK OF KUWAIT

ABDULLAH KH. AL-AYOUB & ASSOCIATES, MEMBER

CAPITAL MARKET

TLW Gëzim Xharavina ARCHITECTURAL, DESIGN AND ENGINEERING

AND ENGINEERING Arta Xhema

BAKER TILLY KOSOVO

BAKER TILLY KOSOVO Petrit Zeka

KOSOVO

DEL OITTE

Ruzhdi Zenelaj

Ruzhdi Zeqiri

Leke Zogaj

Shaha Zylfiu

KUWAIT

Maha Abbas

MACC

& CO.

DALGIORAL LLC

2M COŃŚULTING

CENTRAL BANK OF THE

TALAL ABU-GHAZALEH

LEGAL (TAG-LEGAL)

Maged Abd Al Hady

ASAR—AL RUWAYEH

ASĂR-AI RUWAYFH

ASAR-AL RUWAYEH

Abdulrazzag Abdullah

& PARTNERS LAW FIRM

Hossam Abdullah

Shadi Abdullah

AGILITY KUWAIT

Sarry Abou Daya

Mohammad Abulwafa

ASAR—AL RUWAYEH

ADLOUNI & PARTNER LAW

FIRM, LEGAL CONSULTANTS

PRICEWATERHOUSECOOPERS

ICB KUWAIT

& PARTNERS

Lina Adlouni

AND ATTORNEYS

AI-SHATTI & CO

Adel Al Asousi

INTERNATIONAL

COUNSEL BUREAU

Khaled Al Fahad

CAPITAI MARKET

Ali Al Fagan

INTERNATIONAL COUNSEL BUREAU

AUTHORITY OF KUWAIT

Hossam Afify

AL-HOSSAM LEGAL

ABDULRAZZAO ABDULLAH

Nader Abdelaziz

& PARTNERS

& PARTNERS

& PARTNERS

Maged Abdella

Ahmed Abdou

HORWATH AL-MUHANNA

KUWAIT INSURANCE COMPANY

REPUBLIC OF KOSOVO

BAKER TILLY KOSOVO Shpend Zeka PRICEWATERHOUSECOOPERS

Siri Boutdakham

Francis Chagnaud

CONSULTANCY GROUP

AGROFOREX COMPANY

Sirikarn Chattrastrai

Lasonexay Chanthavong

LAO PREMIER INTERNATIONAL

LAO PREMIER INTERNATIONAL

DFDL (THAILAND) LIMITED

LAO LAW &

I AW OFFICE

I AW OFFICE

Agnès Couriol

Aristotle David

VDBIO

VDR I OI

ZICO LAW (LAOS) SOLE CO. LTD.

Sornpheth Douangdy

Daodeuane Duangdara

WORKS AND TRANSPORT

RAJAH & TANN (LAOS)

Khao Keophouvanh

Dokkeo Keovongsa

BANK OF LAO PDR

DEPARTMENT OF

AND MANAGEMENT

BANK OF LAO PDR

BANK OF LAO PDR

CONSULTANT CO. LTD.

Phetsavanh Malaban

LAO-FOREIGN

LAO REVENUE

FΥ

SERVICE DIVISION

Ha Manh Nguyen

Anongsack Manilak

Varavudh Meesaiyati

SCL LAW GROUP

SCL LAW GROUP

Bounmy Mimala

VDB LOI

Todd Moore

SAFFRON COFFEE

Tuan Nhu Nguyen

PHANTHALYLAW

Viengsavanh Phanthaly

Siriphone Phanthavongs

Vardsana Phetlamphanh

EXIM COMPANY LIMITED

ÉLECTRICITÉ DU LAOS

Anousak Philangam

ELECTRICAL CIVIL MECHANICAL

ENGINEERING SOLE CO. LTD.

BANK OF LAO PDR

Sibasish Mohapatra

SCL LAW GROUP

SOLE CO. LTD.

MINISTRY OF PUBLIC

Bounlanh Kanekhamvongsa

Boutsada Keomoungkhoune

Bounchanh Keosythamma

Houmpheng Khamphasith

ENTERPRISE REGISTRATION

Phetlamphone Khanophet

Sisomephieng Khanthalivanh

Somsavath Khemsuliyajack

VIENTIANE CAPITAL DIVISION OF

PUBLIC WORK AND TRANSPORT

Rawat Chomsri

DFDL

Rabea Saad Al-Muhanna HORWATH AL-MUHANNA & CO.

Jasem Al-Oun AREF INVESTMENT GROUP

Waleed Alowaiyesh CAPITAL MARKET AUTHORITY OF KUWAIT

Hashem Al-Qallaf KUWAIT CITY COURT OF FIRST INSTANCE, COMMERCIAL CIRCUIT

Laila Al-Rashid LAILA AL-RASHID LEGAL FIRM

Yousef Alroumi CAPITAL MARKET AUTHORITY OF KUWAIT

Jasem Alsharekh ALRAAI LAW FIRM

Adnan Alsharrah CREDIT INFORMATION NETWORK

Tariq Hamad Alshatti AL-DOSTOUR LAW FIRM

Yousef Alshereedah INTERNATIONAL COUNSEL BUREAU

Ahmad Almoatassem Alshorbagy

AL HAMÁD LEGAL GROUP Fahed Al-Subaih

CAPITAL MARKET AUTHORITY OF KUWAIT

Dalal AlSulaiti MESHARI AL OSAIMI LAW FIRM

Haya Alzayed MINISTRY OF JUSTICE

Akusa Batwala ASAR—AL RUWAYEH & PARTNERS

Lamiya Baz PRICEWATERHOUSECOOPERS AL-SHATTI & CO.

Piyush Bhandari INTUIT MANAGEMENT CONSULTANCY

Priyanka Bhandari INTUIT MANAGEMENT CONSULTANCY

Twinkle Anie Chacko ABDULRAZZAQ ABDULLAH & PARTNERS LAW FIRM

Mohandas Chowrira CAESARS INTERNATIONAL SHIPPING & LOGISTICS

Alok Chugh EY

Bader Ali Dashti CUSTOMS—GENERAL ADMINISTRATION

Dania Dib AL RUWAYEH & PARTNERS (ASAR)

Talal Edan CUSTOMS—GENERAL ADMINISTRATION

Amr Elsayed KUWAIT DIRECT INVESTMENT PROMOTION AUTHORITY

Mahmoud Ezzat CAPITAL MARKET AUTHORITY OF KUWAIT

Jomon George HORWATH AL-MUHANNA & CO. Mohammad H. Al-Juaan MESHARI AL OSAIMI LAW FIRM

Sam Habbas ASAR—AL RUWAYEH & PARTNERS

Mohammad T. Hussain AL-AHLIA CONTRACTING GROUP

Samir Ibrahim ALRAAI LAW FIRM

Wael S. Khalifa GLOBAL CLEARINGHOUSE SYSTEMS

Mazen A. Khoursheed PACKAGING & PLASTIC INDUSTRIES CO. KSCC

Dany Labaky THE LAW OFFICE OF AL-ESSA & PARTNERS

Ahmed Labib ASAR—AL RUWAYEH & PARTNERS

Vincent Laurin INTERNATIONAL COUNSEL BUREAU Areej Marwan Al Dulimi

MINISTRY OF JUSTICE Abbas Mayahi

SSH INTERNATIONAL

Husain Mirza Hasan CAPITAL MARKET AUTHORITY OF KUWAIT Abdulrahman Mohamad

CAPITAL MARKET AUTHORITY OF KUWAIT

Ahmad N. Mohammad CAPITAL MARKET AUTHORITY OF KUWAIT

Seth Ochieng HEALY CONSULTANTS GROUP PLC

Mohammed Radwan *ALRAAI LAW FIRM* Johnson Rajan

INTUIT MANAGEMENT CONSULTANCY

Ganesh Ramanath PRICEWATERHOUSECOOPERS AL-SHATTI & CO.

Ola Saab MASHORA ADVOCATES & LEGAL CONSULTANTS

Eyad Sadallah CAPITAL MARKET AUTHORITY OF KUWAIT

Abdulwahab Abdullatif Sadeq

Mai Sartawi AL HAMAD LEGAL GROUP

Ibrahim Sattout ASAR—AL RUWAYEH & PARTNERS Sherif Shawki

PRICEWATERHOUSECOOPERS AL-SHATTI & CO.

Ramy Shehata ASAR—AL RUWAYEH & PARTNERS

Bader Sultan AL BUSTAN AL KHALEEJI CO. Rami Wadie

David Walker ASAR—AL RUWAYEH & PARTNERS

KYRGYZ REPUBLIC

Almaz Abdiev STATE REGISTRATION SERVICE UNDER THE GOVERNMENT OF KYRGYZ REPUBLIC

Yulia Abdumanapova BAKER TILLY BISHKEK LLC

Maksat Abdykaparov AVEP PUBLIC FUND Mike Abern

PWC KAZAKHSTAN Shuhrat Akhmatakhunov

KALIKOVA & ASSOCIATES LAW FIRM

Gulnara Akhmatova LAWYER

Atabek Akhmedov GRATA INTERNATIONAL

Sanzhar Aldashev GRATA INTERNATIONAL

Bayansulu Bassepova PWC KAZAKHSTAN

Kerim Begaliev CENTIL LAW FIRM

Elena Bit-Avragim

Vasiliy Vasilievich Bulankin SEVERELEKTRO

Kwang Young Choi KYRGYZ INVESTMENT AND CREDIT BANK

Samara Dumanaeva KOAN LORENZ

Nurlan Dzhusumaliev MINISTRY OF ECONOMY

Bakytbek Dzhusupbekov STATE REGISTRATION SERVICE UNDER THE GOVERNMENT OF KYRGYZ REPUBLIC

Akjoltoi Elebesova CREDIT INFORMATION BUREAU ISHENIM

Chynara Esengeldieva KOAN LORENZ

Albina Fakerdinova DELOITTE

Kymbat Ibakova KOAN LORENZ

Indira Ibraimova MEGA STROY LLC

Dastan Imanaliev INTERNATIONAL BUSINESS COUNCIL

Aidaraliev Erkin Isagalievich ALTERNATIVA GARANT LAW FIRM

Kubanychbek Junusaliev ASSOCIATION OF SPECIAL ADMINISTRATORS

Saara Kabaeva KOAN LORENZ

Merim Kachkynbaeva KALIKOVA & ASSOCIATES LAW FIRM

Elena Kaeva PWC KAZAKHSTAN

Amanbek Kebekov STATE REGISTRATION SERVICE UNDER THE GOVERNMENT OF KYRGYZ REPUBLIC

Sultan Khalilov KALIKOVA & ASSOCIATES LAW FIRM Nurdin Kumushbekov USAID BEI BUSINESS ENVIRONMENT IMPROVEMENT PROJECT (BY PRAGMA CORPORATION)

Nurbek Maksutov INTERNATIONAL BUSINESS COUNCIL

Kuttubai Marzabaev ORION CONSTRUCTION COMPANY

Ekaterina Mayorova DELOITTE

Rustam Mirrakhimov VERITAS LAW AGENCY

Umtul Murat KOAN LORENZ

Indira Mursabekova MINISTRY OF ECONOMY

Karlygash Ospankulova IGROUP, PUBLIC ASSOCIATION Narqiz Sabyrova

VERITAS LAW AGENCY Nuria Sabyrova

VERITAS LAW AGENCY Aisanat Safarbek

GRATA INTERNATIONAL

Aijan Erkinovna Satybekova CENTRAL COLLATERAL REGISTRATION OFFICE UNDER MINISTRY OF JUSTICE

Kanat Seidaliev GRATA INTERNATIONAL

Saodat Shakirova

Iskender Sharsheyev

FOREIGN INVESTORS

Anvar Suleimanov

PWC KAZAKHSTAN

Guljan Tashimova

ORION CONSTRUCTION

MINISTRY OF JUSTICE

Gulnara Uskenbaeva

Mansur Usmanov

MEGA STROY LLC

Ali Ramazanovich Vodyanov

Jibek Tenizbaeva

KOAN LORENZ

Kanat Tilekeyev UNIVERSITY OF CENTRAL ASIA

AUDIT PLUS

ELECTROSILA

LAO PDR

LAO SECURITIES

LS ELECTRICAL

COMMISSION OFFICE

ENGINEERING CO. LTD.

PP ELECTRIC CD SOLE

COMPANY LIMITED

VIENTIANE CAPITAL

Stephan Aeschbach

J&C SERVICES

VDB LOI

Anthony Assassa

NATIONAL RESOURCES &

ENVIRONMENT DIVISION

Nurlan Sadykovich Temiraliev

ARTE LAW FIRM

ASSOCIATION

COMPANY

Temirbek Shabdanaliev FREIGHT OPERATORS ASSOCIATION OF KYRGYZSTAN Vanhmany Phimmasane DEPARTMENT OF INDUSTRY AND COMMERCE VIENTIANE CAPITAL

Ketsana Phommachanh MINISTRY OF JUSTICE

Bountheo Phommaseisy VIENTIANE ELECTRICAL ENGINEERING CO. LTD. Daovang Phonekeo

MINISTRY OF ENERGY AND MINES (MEM)

Lochlan Reef MacNicol ARION LEGAL

Pascale Rouzies BFL

Prachith Sayavong SOCIETE MIXTE DE TRANSPORT (SMT)

Senesakoune Sihanouvong DFDL

Irving Sison PRICEWATERHOUSECOOPERS (LAO) LTD.

Ting Sounthavong VDB LOI

Phonexay Southiphong DESIGN GROUP CO. LTD.

Phouthong Southisan RAJAH & TANN (LAOS)

SOLE CO. LTD. Johann Spies ARION LEGAL

Khanti Syackhaphom RAJAH & TANN (LAOS) SOLE CO. LTD.

Latsamy Sysamouth MINISTRY OF JUSTICE

Damlong Thaphakone VIENTIANE TAX AUTHORITY

Apisit Thientrongpinyo PRICEWATERHOUSECOOPERS (LAO) LTD.

Khampiew Thiphavongphanh ACCMIN CONSULTING AND SERVICES CO. LTD.

Danyel Thomson DFDL (THAILAND) LIMITED

Suntisouk Vandala RAJAH & TANN (LAOS) SOLE CO. LTD.

Huong Vu *EY*

Xaysana Xaiyalath EXIM COMPANY LIMITED

Namseng Xathousinh MINISTÈRE DE FINANCE, STATE ASSETS MANAGEMENT DEPARTMENT, REGISTRATION DIVISION (REGISTRY)

Chintala Xayyaveth ARION LEGAL

LATVIA

COLLIERS INTERNATIONAL

Martins Aljens COBALT LEGAL

Arvids Bugoveckis BALTIC LEGAL

Raivis Bušmanis STATE LABOUR INSPECTORATE

Andis Čonka *LATVIJAS BANKA* Anete Dimitrovska ELLEX KLAVINS, MEMBER OF LEX MUNDI

Valters Diure ELLEX KLAVINS, MEMBER OF LEX MUNDI

Edvīns Draba SORAINEN Zlata Elksniņa-Zaščirinska PWC LATVIA

PWC LATVIA Kalvis Engīzers COBALT LEGAL

Kaspars Freimanis

Andris Ignatenko ESTMA LTD. Viesturs Kadiķis PUBLIC UTILITIES COMMISSION Valters Kalme

PUBLIC UTILITIES COMMISSION Toms Kärlis Broks SORAINEN Irina Kostina ELLEX KLAVINS, MEMBER

OF LEX MUNDI Maris Kumerdanks

COURT ADMINISTRATION Indriķis Liepa

COBALT LEGAL Janis Likos

FORT Dainis Locs COURT ADMINISTRATION

Andris Mālnieks MINISTRY OF ECONOMICS

Zane Markvarte MARKVARTE LEXCHANGE LAW OFFICE

Ivo Maskalans COBALT LEGAL

Janis Negribs PUBLIC UTILITIES COMMISSION

Zane Paeglite SORAINEN

Guna Paidere REGISTER OF ENTERPRISES

Baiba Plaude LAW OFFICES BLUEGER & PLAUDE

llze Rauza *PWC LATVIA*

Lelde Rozentale STATE LAND SERVICE OF THE REPUBLIC OF LATVIA

Elina Rozulapa Marika Salmiņa NATIONAL CUSTOMS

BOARD OF THE STATE REVENUE SERVICE Gabriela Santare

COBALT LEGAL Andris Škutāns

DN-NP Darja Tagajeva

PWC LATVIA Ruta Teresko

AZ SERVICE LTD. Jānis Timermanis

AS KREDĪTINFORMĀCIJAS BIROJS

Edgars Timpa STATE LABOUR INSPECTORATE

Ingus Užulis PUBLIC UTILITIES COMMISSION Maris Vainovskis EVERSHEDS BITANS Elina Vilde

EVERSHEDS BITANS Armands Viskers BAITIC LEGAL

Agate Ziverte PWC LATVIA

Daiga Zivtina ELLEX KLAVINS, MEMBER OF LEX MUNDI

LEBANON

Nadim Abboud LAW OFFICE OF A. ABBOUD & ASSOCIATES Paul Abbound NGE Nina Abdallah KHATTAR ASSOCIATES

Nada Abdelsater-Abusamra ABDELSATER ABUSAMRA & ASSOCIATES—ASAS LAW

Marie Abi Antoun ABDELSATER ABUSAMRA & ASSOCIATES—ASAS LAW

Wael Abou Habib ABOU JAOUDE & ASSOCIATES LAW FIRM

Carlos Abou Jaoude ABOU JAOUDE & ASSOCIATES LAW FIRM

Rima Abou Mrad EPTALEX—AZIZ

TORBEY LAW FIRM Riham Al Ali SMAYRA LAW OFFICE

Ramy Antar

RAPHAËL & ASSOCIÉS Elie Azzi

MATTA ET ASSOCIÉS

Zeina Azzi OBEID & MEDAWAR LAW FIRM

Corinne Baaklini MENA CITY LAWYERS

Jean Baroudi BAROUDI & ASSOCIATES

Boutros Bou Lattouf EBL BUREAU IN BEIRUT Tony Boutros

RUSSELL BEDFORD

Claudia Caluori EPTALEX—AZIZ TORBEY LAW FIRM

Bassem Chalhoub EKP IN ASSOCIATION WITH HFW

Mohamad Chamas MENA CITY LAWYERS Navla Chemaly

MENA CITY LAWYERS

Najib Choucair CENTRAL BANK OF LEBANON

Alice Choueiri MENA CITY LAWYERS

Hadi Diab SMAYRA LAW OFFICE Pierre Edmond

EPTALEX—AZIZ TORBEY LAW FIRM

Salim El Banna NATIONAL ELECTRICAL UTILITY COMPANY S.A.L. Waddah El Chaer *EL CHAER LAW FIRM* Lina El Cheikh Elie Kachouh

Georges Kadige

Michel Kadige

Raydan Kakoun

Tatiana Kehdy

Wael Khaddage

Joelle Khater

Naiib Khattar

Nabil F. Khouri

BADRI AND SALIM EL

MEOUCHI LAW FIRM,

MEMBER OF INTERLEGES

BAROUDI & ÁSSOCIATES

MINISTRY OF FINANCE

BADRI AND SALIM EL

MFOUCHI LAW FIRM.

KHATTAR ASSOCIATES

ASI (AIR SEA I AND)

AWADA TYAN I AW FIRM

Georges S. Maarrawi

SMAYRA LAW OFFICE

ASSOCIATES LAW FIRM

TALAL ABU-GHAZALEH

IFGAL (TAG-IFGAL)

Rachad Medawar

Youssef Moawad

Mario Mohanna

Mirvat Mostafa

FI CHAFR I AW FIRM

MENA CITY LAWYERS

Houssam Mourtada

EPTALEX—AZIZ TORBEY LAW FIRM

NADER LAW OFFICE

NADER I AW OFFICE

KHATTAR ASSOCIATES

RAPHAËI & ASSOCIÉS

RADRI AND SALIM FL

MFOUCHI LAW FIRM

BADRI AND SALIM EL

MEOUCHI LAW FIRM,

MEMBER OF INTERLEGES

TYAN & ZGHEIB LAW FIRM

MEMBER OF INTERLEGES

TYAN & ZGHEIB LAW FIRM

Andre Nader

Rana Nader

Toufic Nehme

LAW OFFICES OF

TOUFIC NEHME

Brian Onaissy

Hala Raphael

Mireille Richa

Jihad Rizkallah

Yara Romanos

Fadi Saadeh

Mustafa Saadeh

ABNIAH

HYAM G. MALLAT LAW FIRM

OBEID & MEDAWAR LAW FIRM

PATRIMOINE CONSEIL SARI

Souraya Machnouk

ABOU JAOUDE &

Fadv Mahfouz

Georges Mallat

Aline Matta

Shervne Koteiche

LAND REGISTRY

AND CADASTRE

Abdo Maatouk

MEMBER OF INTERLEGES

ELC TRANSPORT SERVICES SAL

KADIGE & KADIGE LAW FIRM

KADIGE & KADIGE LAW FIRM

MENA CITY LAWYERS Hanadi El Hajj

MENA CITY LAWYERS Simon El Kai

ABOU JAOUDE & ASSOCIATES LAW FIRM Richard El Mouallem PWC LEBANON

Michel El Murr URBAN DEVELOPMENT DEPARTMENT, DIRECTORAT GÉNÉRAL D'URBANISME (DGU)

Antoine Elkhoury ABNIAH

Nada Elsayed PWC LEBANON

Georges N. Estephan NGE

Hanna Fares LEBANESE CUSTOMS

Jenny Fares HYAM G. MALLAT LAW FIRM

Hadi Fathallah ESCO FATHALLAH & CO.

ESCO FATHALLAH & CO.

ESCO FATHALLAH & CO.

BADRI AND SALIM EL

MEOUCHI LAW FIRM,

MEMBER OF INTERLEGES

BAROUDI & ASSOCIATES

GAWI GROUP ARCHITECTS

ABDELSATER ABUSAMRA &

ASSOCIATES-ASAS I AW

BUREAU ARCHITECTURE

Izzat Fathallah

Wafic Fathallah

Elie Feghali

Lea Ferzli

Samir Gaoui

Elias J. Ghanem

GHANEM LAW FIRM

Serena Ghanimeh

Samir Ghaoui

Ghassan Haddad

BADRI AND SALIM EL

MEOUCHI LAW FIRM.

Louay Hajj Chehadeh MINISTRY OF FINANCE

EL CHAER LAW FIRM

ELECTRICITÉ DU LIBAN

EMEA LEGAL COUNSELS

BADRI AND SALIM EL

MEOUCHI LAW FIRM

Fady Jamaleddine

MENA CITY LAWYERS

MENA CITY LAWYERS

Mohammad Joumaa

PWC LEBANON

Karim Jamaleddine

MEMBER OF INTERLEGES

Rawad Halawi

Joseph Hatem

Abdallah Hayek

HAYEK GROUP

Kamal Hayek

Nicolas Hayek

HAYEK GROUP

Rayan Hdayfe

Walid Honein

MEMBER OF INTERLEGES

Lilia Sabbagh BADRI AND SALIM EL MEOUCHI LAW FIRM, MEMBER OF INTERLEGES

Yalda Sacre SADER ASSOCIATES

Rany J. Sader SADER ASSOCIATES

Christelle Sakr TYAN & ZGHEIB LAW FIRM

Nisrine Mary Salhab HYAM G. MALLAT LAW FIRM

Rita Samia EPTALEX—AZIZ TORBEY LAW FIRM

Mona Sfeir HYAM G. MALLAT LAW FIRM Makram Shehayeb

MENA CITY LAWYERS Rami Smayra

SMAYRA LAW OFFICE Adolphe Tyan

AWADA TYAN LAW FIRM Hala Tyan

AWADA TYAN LAW FIRM

Nady Tyan TYAN & ZGHEIB LAW FIRM

Gerard Zahr NOTARY—BEIRUT

Alaa Zeineddine EMEA LEGAL COUNSELS

LESOTHO

BIDVEST PANALPINA LOGISTICS KHATLELI TOMANE MOTEANE (KTM) ARCHITECTS

Mahashe Chaka LAND ADMINISTRATION

Thakane Chimombe NALEDI CHAMBERS INC.

Mannete Khotle COMPUSCAN LESOTHO

Qhalehang Letsika MEI & MEI ATTORNEYS INC.

Mateboho Litlhakanyane QUANTUM QUANTITY SURVEYORS PTY LTD.

Monica Louro WEBBER NEWDIGATE

Thabo Makeka ASSOCIATION OF LESOTHO EMPLOYERS AND BUSINESS

Morne Stuart Maree WEBBER NEWDIGATE

Renate Mholo *EY*

Denis Molyneaux WEBBER NEWDIGATE

Mamophete Mophethe PHILLIPS CLEARING & FORWARDING AGENT (PTY) LTD.

Phillip Mophethe PHILLIPS CLEARING & FORWARDING AGENT (PTY) LTD.

Thato Mosethe

DU PREEZ LIEBETRAU & CO. Seboka Mpe

CIVSOL CONSULTING ENGINEERS PTY. LTD.

Tseko Nyesemane LESOTHO REVENUE AUTHORITY Thato Qhojeng TQ ARCHITECTS PTY. LTD. Motene Rafoneke NALEDI CHAMBERS INC.

Ikaneng Raphoolo ELECTROMECH CONSULTING ENGINEERS PTY. LTD.

Daan Roberts WEBBER NEWDIGATE Lindiwe Sephomolo

ASSOCIATION OF LESOTHO EMPLOYERS AND BUSINESS Starford Sharite

HIGH COURT Hennie Smit PWC SOUTH AFRICA Marorisang Thekiso SHEERAN & ASSOCIATES

CHARTERED ACCOUNTANTS (LESOTHO) Phoka Thene LETŠENG DIAMONDS

George Thokoa MASERU ELECTRO SERVICES PTY LTD.

Dieter Winkler COMPUSCAN LESOTHO

LIBERIA

Arthur Abdulai EXPRESS HANDLING SERVICES Kofi Abedu-Bentsi BAKER TILLY LIBERIA

Adebayo M. Adeyemi TSC ENGINEERING AND CONSTRUCTION CONSULTANTS, INC.

Betty Lamin Blamol SHERMAN & SHERMAN

Golda A. Bonah SHERMAN & SHERMAN

Henry N. Brunson *FEDEX* F. Augustus Caesar Jr.

CAESAR ARCHITECTS, INC.

CAESAR ARCHITECTS, INC. Preston Chea Doe

THELMA LAW & ASSOCIATES

LIBERIA BANK FOR DEVELOPMENT AND

INVESTMENT Morris Davis

KEMP & ASSOCIATES

Samuel Dennis Jr. SEB ELECTRICAL TEAM Wisdom Cudjoe Dzilewosi PWC

Emmanuel Enders SEB ELECTRICAL TEAM

George Fonderson BAKER TILLY LIBERIA

Arthur W.B. Fumbah BAKER TILLY LIBERIA

Ruth Jappah JSGB & ASSOCIATES LEGAL CONSULTANTS

Cyril Jones JONES & JONES

Kenneth Kafumba LIBERIA AGRICULTURE COMMODITY REGULATORY AUTHORITY (LACRA) Abu Kamara *LIBERIA BUSINESS REGISTRY* Momolu G. Kanda Kai

Momolu G. Kanda Kai CONGLOE AND ASSOCIATES INC.

Jonah Soe Kotee ASSOCIATION OF LIBERIAN HUMAN RESOURCE PROFESSIONALS (ALHRP)

Bob Weetol Livingstone UNITED METHODIST UNIVERSITY

Bill Nyumah BRO'S ELECTRIC AND CONSTRUCTION ASSOCIATES (BECCA)

Arabella Reed

Saa Saamoi DEPARTMENT OF CUSTOMS OF THE LIBERIA REVENUE AUTHORITY

Charlene Sevee PWC

Boakai M. Sheriff MERCY CORPS

Albert S. Sims SHERMAN & SHERMAN

Robert Smallwood
PWC

Lucia Diana Sonii Gbala HERITAGE PARTNER & ASSOCIATES, INC.

Ambrose Taplah KEMP & ASSOCIATES

J. Awia Vankan HERITAGE PARTNER & ASSOCIATES, INC.

Alvin W. Yelloway LAWYER

LIBYA

Alteraz Engineering Consultants

ZAHAF & PARTNERS LAW FIRM Ahmed Abdulaziz MUKHTAR, KELBASH & ELGHARABLI

Rajab Al Bakhnug AL BAKHNUG LAW OFFICE

Huwaida Elfnayesh TUMI LAW FIRM

Abdudayem Elgharabli MUKHTAR, KELBASH & ELGHARABLI

Abdul Salam El-Marghani PWC

Husam Elnaili PWC

Ahmed Ghattour AHMED GHATTOUR & CO. Paolo Greco

P&A LEGAL Morajea A. Karim

HRHÓUSE LIBYA Bahloul Kelbash

MUKHTAR, KELBASH & ELGHARABLI

Belkasem Magid Obadi GENERAL ELECTRICITY COMPANY OF LIBYA (GECOL)

Mahmud Mukhtar MUKHTAR, KELBASH & ELGHARABLI Ali Naser LIBYAN CREDIT INFORMATION CENTER

Abuejila Saif Annaser SAIF ANNASER LAW OFFICE ACKNOWLEDGMENTS

Egidijus Kundelis

PWC LITHUANIA

Žilvinas Kvietkus

Edita Lukaševičiūtė

BANK OF LITHUANIA

BALTIC FREIGHT SERVICES

PRIMUS ATTORNEYS-AT-LAW

COBALT LEGAL

Lauras Lukosius

Asta Mačionienė

Odeta Maksvytytė

Linas Margevicius

LEGAL BUREAU OF

Rytis Martinkėnas

Danielius Matonis

Laura Matukaityte

LAW FIRM SORÁINEN

Tautginas Mickevicius

MINISTRY OF JUSTICE

Maciej Mikelevič

Bronislovas Mikūta

CENTRE OF REGISTERS

Donata Montvydaitė

IR PARTNERIAI, MEMBER

LAW FIRM ELLÉX VALIUNAS

STATE ENTERPRISE

OF LEX MUNDI

Neriius Nedzinskas

Michail Parchimovič

LAW FIRM SORAINEN

MOTIEKA & AUDZEVIČIUS

PRIMUS ATTORNEYS-AT-LAW

PRIMUS ATTORNEYS-AT-LAW

D. ZABIELA, M. RINDINAS AND

S. GRIGAS LAW FIRM ZRG

PWC LITHUANIA

Algirdas Pekšvs

Petras Pinevičius

Šarūnė Prankonvtė

Marius Rindinas

Greta Roguckytė

LAW FIRM SORAINEN

Svajone Saltauskiene

Simona Šarkauskaitė

D. ZABIELA, M. RINDINAS AND

S. GRIGAS LAW FIRM ZRG

VILNIUS CITY MUNICIPALITY

VILNIUS CITY 29TH

NOTARY'S OFFICE

Aušra Sičiūnienė

Rimantas Simaitis

COBALT LEGAL

Donatas Šliora

UAB FI MONTA

UAB ELMONTA

PWC LITHUANIA

Ruta Steckienė

Alius Stamkauskas

Jonas Stamkauskas

Agneska Stanulevic

MINISTRY OF ECONOMY

TGS BALTIC

TGS BALTIC

Vita Sabalytė

& PARTNERS

& PARTNERS

AAA LAW

& PARTNERS

& PARTNERS

LINAS MARGEVICIUS

LAW FIRM SORAINEN

LAW FIRM MARKEVICIUS,

GERASICKINAS AND PARTNERS

MINISTRY OF LUSTICE

263

Muftah Saif Annaser SAIF ANNASER LAW OFFICE

Abdulkarim Tayeb LIBYAN CREDIT INFORMATION CENTER Mazen Tumi

TUMI LAW FIRM

LITHUANIA

Pavel Balbatunov ARCHITECT Lina Balbatunova

Petras Baltusevičius DSV TRANSPORT UAB

Donatas Baranauskas VILNIAUS MIESTO 14–ASIS NOTARU BIURAS

Kornelija Basijokiene GLIMSTEDT

Vilius Bernatonis TGS BALTIC

Alina Burlakova

OF LEX MUNDI

Justas Ciomanas

GLIMSTEDT

OF NOTARIES

Andrius Bogdanovičius JSC CREDITINFO LIETUVA

LAW FIRM ELLEX VALIUNAS

IR PARTNERIAI, MEMBER

Daiva Čekanavičienė

LITHUANIAN CHAMBER

PRIMUS ATTORNEYS-AT-LAW

Giedre Dailidenaite

Giedre Domkute

Artur Drapeko

& PARTNERS

LAW FIRM SORAINEN

Reda Gabrilavičiūtė

MINISTRY OF JUSTICE

Aida Ganusauskaitė

Ioana Gramakovaitė

OF LEX MUND

PWC LITHUANIA

Dovile Greblikiene

Skomantas Grigas

ELLEX VALIUNAS

Frank Heemann

& PARTNERS

leva Kairvtė

PWC LITHUANIA

Romas Karaliūnas

STATE ENTERPRISE

Ionas Kiauleikis

Augustas Klezys

& PARTNERS

& PARTNERS

CENTRE OF REGISTERS

LAW FIRM SORAINEN

LAW FIRM SORAINEN

BANK OF LITHUANIA

Romualdas Kasperavičius

LAW FIRM ELLEX VALIUNAS

D. ZABIELA, M. RINDINAS AND S. GRIGAS LAW FIRM ZRG

BNT ATTORNEYS-AT-LAW

Vytaute Janusaityte LAW FIRM SORAINEN

IR PARTNERIAI, MEMBER

AAA LAW

Arnas Stonys BNT ATTORNEYS-AT-LAW

Marius Stračkaitis LITHUANIAN CHAMBER OF NOTARIES

leva Tarailiene STATE ENTERPRISE CENTRE OF REGISTERS

Monika Tukačiauskaitė LAW FIRM SORAINEN & PARTNERS

Laura Tunkevičiūtė GLIMSTEDT

Daiva Ušinskaitė-Filonovienė TGS BALTIC

Vykintas Valiulis GRANT THORNTON BALTIC UAB

Liutauras Vasiliauskas LAW FIRM SORAINEN & PARTNERS

Kestutis Vaskevicius AB ESO

Adrijus Vegys BANK OF LITHUANIA

Agnietė Venckiene LAW FIRM SORAINEN & PARTNERS

Darius Zabiela D. ZABIELA, M. RINDINAS AND S. GRIGAS LAW FIRM ZRG

Ernesta Žiogienė PRIMUS ATTORNEYS-AT-LAW

Povilas Žukauskas LAW FIRM ELLEX VALIUNAS IR PARTNERIAI, MEMBER OF LEX MUNDI

Audrius Žvybas GLIMSTEDT

LUXEMBOURG

PWC LUXEMBOURG

Tom Baumert CHAMBER OF COMMERCE OF THE GRAND-DUCHY OF LUXEMBOURG

Louis Berns ARENDT & MEDERNACH SA

Sébastien Binard ARENDT & MEDERNACH SA

Eleonora Broman LOYENS & LOEFF LUXEMBOURG SARL

Christel Dumont

Thomas Feider ADMINISTRATION DE L'ENREGISTREMENT ET DES DOMAINES

Manuel Fernandez GSK STOCKMANN + KOLLEGEN

Nicolas Fries

Andreas Heinzmann GSK STOCKMANN + KOLLEGEN

Véronique Hoffeld LOYENS & LOEFF LUXEMBOURG SARL

Chantal Keereman BONN & SCHMITT

François Kremer ARENDT & MEDERNACH SA

Olivier Lardinois BNP PARIBAS

Frédéric Lemoine BONN & SCHMITT Tom Loesch LAW FIRM LOESCH Evelyne Lordong ARENDT & MEDERNACH SA

Hawa Mahamoud GSK STOCKMANN + KOLLEGEN

Jeannot Medinger CREOS LUXEMBOURG SA

Philipp Metzschke ARENDT & MEDERNACH SA

Marco Peters CREOS LUXEMBOURG SA

Elisa Ragazzoni PAUL WURTH GEPROLUX SA Jean-Luc Schaus DECKER BRAUN AVOCATS Roger Schintgen

PAUL WURTH GEPROLUX SA Phillipe Schmit ARENDT & MEDERNACH SA

Alex Schmitt BONN & SCHMITT

Marielle Stevenot MNKS LAW FIRM Bénédicte Zahnd RNP PARIBAS

MACEDONIA, FYR

DOM—DIZAJN

GRADBA BAJASEN Igor Aleksandrovski APOSTOLSKA & PARTNERS

Ljubinka Andonovska CENTRAL REGISTER OF THE REPUBLIC OF MACEDONIA

Marjan Andreev GAVRILOSKI & PARTNERS Natasha Andreeva NATIONAL BANK OF THE

REPUBLIC OF MACEDONIA Krste Andronovski CITY OF SKOPJE

Martina Angelkovic DDK ATTORNEYS-AT-LAW

Zlatko Antevski LAWYERS ANTEVSKI

> Goran Atanasovksi *ADING*

Dragan Blažev TIMELPROJECT ENGINEERING Vladimir Bocevski

CAKMAKOVA ADVOCATES Marija Boshkovska Jankovski CENTRAL REGISTER OF THE REPUBLIC OF MACEDONIA

Vladimir Boshnjakovski DDK ATTORNEYS-AT-LAW

Jela Boskovic Ognjanoska LAWELL ATTORNEYS Kiril Crvenkoski

NAVICO SHIPPING Ljupco Cvetkovski

DDK ATTORNEYS-AT-LAW Dragan Dameski

DDK ATTORNEYS-AT-LAW Ana Dangova Hug INTER PARTES LAW FIRM

Dimce Dimov *LAW FIRM TRPENOSKI* Daniela Dineska

ITS ISKRATEL

Mihajlo Drenkovski *ITS ISKRATEL* Ana Georgievska

DIMA FORWARDERS Boris Georgievski

MUNICIPALITY OF GAZI BABA—SKOPJE

Dimche Georgievski DIMA FORWARDERS

Gjorgji Georgievski ODI LAW MACEDONIA

Bojan Gerovski IKRP ROKAS & PARTNERS

Katarina Ginoska GEORGI DIMITROV ATTORNEYS

Angelina Gogusevska TITANIJA DOOEL—SKOPJE Ana Gorgioska

MINISTRY OF TRANSPORT AND COMMUNICATIONS Aleksandar Ickovski

Vase Jakov MUNICIPALITY OF GAZI BABA—SKOPJE

Marija Jankuloska

GEORGI DIMITROV ATTORNEYS Biliana Joanidis

LAW & PATENT OFFICE JOANIDIS

Svetlana Jovanoska MUNICIPALITY OF GAZI BABA—SKOPJE

Aneta Jovanoska Trajanovska LAWYERS ANTEVSKI

Emilija Kelesoska Sholjakovska DDK ATTORNEYS-AT-LAW

Risto Kitev MEPOS OPERATIVA LTD.

Dejan Knezović LAW OFFICE KNEZOVIC & ASSOCIATES

Vlado Kocare VIATOR & VEKTOR

Zlatko T. Kolevski KOLEVSKI LAW OFFICE

Vladimir Kostoski APOSTOLSKA & PARTNERS

Aleksandar Kralevski CAKMAKOVA ADVOCATES

Aleksandar Krsteski CAKMAKOVA ADVOCATES

Dragan Lazarov LAW OFFICE LAZAROV

Nikolcho Lazarov LAW OFFICE LAZAROV Ilinka Lega Grchevska

KOLEVSKI LAW OFFICE

PWC MACEDONIA

Georgi Markov PWC MACEDONIA

Tijana Markovic KOLEVSKI LAW OFFICE

Mirjana Markovska LAW OFFICE OF MARKOVSKA & ANDREVSKI

Vesna Markovska MINISTRY OF TRANSPORT AND COMMUNICATIONS

Emil Miftari EMIL MIFTARI LAW OFFICE

Vlatko Mihailov EMIL MIFTARI LAW OFFICE Petra Mihajlovska CAKMAKOVA ADVOCATES Oliver Mirchevski Gjoko Tanasoski

Dragica Tasevska

Kristina Tilic

Paul Tobin

Ivica Tosic

FITEK

Toni Trajanov

PWC BUI GARIA

CUSTOMS ADMINISTRATION

NATIONAL BANK OF THE

OF PKF INTERNATIONAL

Borjanka Todorovska

DONEVSKI LAW FIRM

Elena Todorovska

TOSIC AND JEVTIC

MACEDONIAN CREDIT

MUNICIPALITY OF GAZI

APOSTOLSKA & PARTNERS

BUREAU AD SKOPJE

Dragan Trajkovski

Toni Trajkovski

RARA-SKOPIE

Stefan Trost

Svetlana Trendova

EVN MACEDONIA

Viktorija Trpenovska

Vladimir Vasilevski

RETASPED DOO

PWC MACEDONIA

Ivana Velkovska

Tome Velkovski

Zlatko Veterovski

Sladiana Zafirova

Dragisa Zlatkovski

MADAGASCAR

DES DOUANES

DIRECTION GÉNÉRALE

Serge Andretseheno

Laura Andriamanjato

BNI MADAGASCAR

Eva Andriamihaja

MIHAJA TRANSIT

CABINET AS ARCHITECTE

SMR & HR ASSOCIATES SA

Clément Andriamasinony

Eric Robson Andriamihaja

ECONOMIC DEVELOPMENT

BOARD OF MADAGASCAR

Tsiry Andriamisamanana

Aimée Andrianasolo

Andry Andriantsilavo

OFFICE DE REGULATION

Frédéric Christophe Ranjatoely

BOLLORÉ AFRICA LOGISTICS

MADAGASCAR CONSEIL

REGISTRE DU COMMERCE

ET DES SOCIÉTÉS (RNCS)

Rakotomalala Mamy Njatoson

ÉLECTRICITÉ (ORE)

ÉLECTRICITÉ (ORE)

Yves Duchateau

MADAGASCAR

Raphaël Jakoba

INTERNATIONAL

OFFICE DE REGULATION

SISKON I TD

CUSTOMS ADMINISTRATION

TIVA-AS DOOEL-VALANDOVO

BUILD CONSULTING ENGINEERS

LAW FIRM TRPENOSKI

LAWELL ATTORNEYS

REPUBLIC OF MACEDONIA

NOVA CONSULTING, MEMBER

EVN MACEDONIA Ivan Mishev PAPAZOSKI AND

MISHEV LAW FIRM Irena Mitkovska LAWYERS ANTEVSKI

Biljana Mladenovska Dimitrova LAWYERS ANTEVSKI

Vesna Mojsoska KPMG

Martin Monevski MONEVSKI LAW FIRM

Vojdan Monevski MONEVSKI LAW FIRM Filip Nacevski

DONEVSKI LAW FIRM Svetlana Neceva

Elena Nikodinovska

7orica Nikolovska

Goran Nikolovski

Martin Odzaklieski

Iliia Nedelkoski

LAW OFFICE PEPELJUGOSKI

CAKMAKOVA ADVOCATES

EMIL MIFTARI LAW OFFICE

I AW OFFICE NIKOLOVSKI

I AW OFFICE NIKOLOVSKI

MINISTRY OF TRANSPORT

AND COMMUNICATIONS

Aleksandar Penovski

LAW FIRM TRPENOSKI

LAW OFFICE PEPEI JUGOSKI

Valentin Pepeljugoski LAW OFFICE PEPELJUGOSKI

CAKMAKOVA ADVOCATES

LAW OFFICE PETRUSHEVA

Ana Pepeljugoska

Iva Petrovska

Blagoj Petrovski

Sonja Petrusheva

Kristijan Polenak

Sasho Saltirovski

EVN MACEDONIA

Tatjana Siskovska

Borche Smilevski

Milena Spasovska

VIATOR & VEKTOR

Ana Stojanovska

Sonja Stojcevska

Blagoj Stojevski

Ana Stojilovska

ANALYTICA MK

EVN MACEDONIA

Aleksandar Spasovski

ODI LAW MACEDONIA

CAKMAKOVA ADVOCATES

POLENAK LAW FIRM

Simonida

DFI OITTE

Ljubica Ruben

POLÉNAK LAW FIRM

MENS LEGIS LAW FIRM

Lidija Sarafimova-Danevska

NATIONAL BANK OF THE

REPUBLIC OF MACEDONIA

Shosholceva-Giannitsakis

IKRP ROKAS & PARTNERS

GEORGI DIMITROV ATTORNEYS

TECHNO KAR

Abdul Azis Japri

Norhaiza Jemon

Eu John Teo

TENAGA NASIONAL BERHAD

COMPANIES COMMISSION

SHEARN DELAMORE & CO.

Dato' Dr. Ir. Andy K. H. Seo

Nadia binti Mohd. Kamal

Komathi P. Karuppanan

Sharifah Athirah Izyan

KUALA LUMPUR CITY HALL

JEFF LEONG, POON & WONG

RUSSELL BEDFORD LC &

COMPANY—MEMBER

OF RUSSELL BEDEORD

Jessica Kong Yin Yin

AZMAN, DAVIDSON & CO.

RAM CREDIT INFORMATION

CONSULTANTS SDN BHD

CHRISTOPHER & LEE ONG

JEFF LEONG, POON & WONG

JEFF LEONG, POON & WONG

Neoh Li Ting AZMAN, DAVIDSON & CO.

RAM CREDIT INFORMATION

AZMI & ASSOCIATES

Bt Wan Kassim

Muhd Khuzaifah

OMEC CONSULT

Chun Yik Koh

LOH Kok Leong

INTERNATIONAL

Dawn Lai

SDN BHD

Azhar Lee

PLATINUM TAX

Christopher Lee

Seen Yin Lee

Jeff Leona

Anne Liew

SON RHD

Lim Litt

Koon Huan Lim

OF LEX MUNDI

Lim Khim Yeng

K Y LIM & PARTNERS

FERRIER HODGSON

SHIPPING SDN BHD

AZMI & ASSOCIATES

Chen Lynn Ng

Jonathan Maria

Dennis Martin

John Matthew

JEFF LEONG, POON & WONG

Ahmad Lutfi Abdull Mutalip

CHRISTOPHER & LEE ONG

Ir. Bashir Ahamed Maideen

NADI CONSULT ERA SDN BHD

TTL & CPC ELECTRICAL SUPPLY

CTOS DATA SYSTEMS SDN BHD

CHRISTOPHER & LEE ONG

COMPANIES COMMISSION

Mohamed Noh Md Seth

TENAGA NASIONAL BERHAD

Khairon Niza Md Akhir

MH SDN BHD

Chea Hee Loo

BUMI-MARINE

Kin Sin Low

SKRINE, MEMBER

FEDERAL COURT OF MALAYSIA

MALAYSIAN NATIONAL

SHIPPERS COUNCIL

Pascaline R. Rabearisoa DELTA AUDIT DELOITTE Riia Rabeharisoa

CABINET MAZARS FIVOARANA

Michelle Rafenomanjato

Pierrette Rajaonarisoa BOLLORÉ AFRICA LOGISTICS MADAGASCAR

Jean Sylvio Rajaonson ETUDE MAÎTRE RAJAONSON

Fetrahanta Sylviane Rakotomanana PRICEWATERHOUSECOOPERS TAX & LEGAL MADAGASCAR PWC MADAGASCAR

Harivola Joan Rakotomanjaka

Hery Michel Rakotonarivo PRICEWATERHOUSECOOPERS TAX & LEGAL MADAGASCAR— PWC MADAGASCAR

Corinne Holy Rakotoniaina PRICEWATERHOUSECOOPERS TAX & LEGAL MADAGASCAR– PWC MADAGASCAR

Ralidera Junior Rakotoniaina JOHN W. FFOOKS & CO.

Hery Rakotonindrainy OFFICE DE REGULATION ÉLECTRICITÉ (ORE)

Harotsilavo Rakotoson SMR & HR ASSOCIATES SA

Lanto Tiana Ralison PRICEWATERHOUSECOOPERS TAX & LEGAL MADAGASCAR— PWC MADAGASCAR

Barijaona Ramaholimihaso BNI MADAGASCAR

Gérard Ramarijaona PRIME LEX

Roland Ramarijaona DELTA AUDIT DELOITTE

Harenkanto Ranaivoson RANDRANTO

André Randranto RANDRANTO

Iloniaina Randranto RANDRANTO

William Randrianarivelo PRICEWATERHOUSECOOPERS TAX & LEGAL MADAGASCAR— PWC MADAGASCAR

Sylvia Rasoarilala BANKY FOIBEN'I MADAGASIKARA / BANQUE CENTRALE DE MADAGASCAR

Rivaharilala Rasolojaona OFFICE DE REGULATION ÉLECTRICITÉ (ORE)

Théodore Raveloarison JARY—BUREAU D'ÉTUDES ARCHITECTURE INGÉNIERIE

Andriamisa Ravelomanana PRICEWATERHOUSECOOPERS TAX & LEGAL MADAGASCAR— PWC MADAGASCAR

Landy Raveloson CABINET HK JURIFISC

Andrianina Ravoajanahary ETUDE ANDRIANINA RAVOAJANAHARY

Arielle Razafimahefa JOHN W. FFOOKS & CO.

Jean Marcel Razafimahenina DELTA AUDIT DELOITTE

Chantal Razafinarivo CABINET RAZAFINARIVO Parson Harivel Razafindrainibe ETUDE RAZAFINDRAINIBE/ RAVOAJANAHARY

Lisiniaina Razafindrakoto GASYNET Louis Sagot

CABINET D'AVOCAT LOUIS SAGOT

MADAGASCAR CONSEIL INTERNATIONAL

MALAWI

Chipulumutso Bakali JAMES FINLAY (BLANTYRE) LTD.

Everson Bandawe ALLIANCE FREIGHT SERVICES LIMITED

Austin Changazi SUKAMBIZI ASSOCIATION TRUST

Marshal Chilenga *TF & PARTNERS* Andrew Chimpololo

UNIVERSITY OF MALAWI (POLYTECHNIC COLLEGE) Ricky Chingota

SAVJANI & CO. Maryann Chitseko

EY Gautoni D. Kainia

KAINJA & DZONZI Griffin Kamanga SPINE CARGO CO.

Cyprian Kambili CONSULTANT

Dannie J. Kamwaza KAMWAZA DESIGN

PARTNERSHIP Alfred Kaponda

Mavbuto Kasote KAMWAZA DESIGN PARTNERSHIP

Alfred Majamanda MBENDERA & NKHONO ASSOCIATES

James Masumbu *TEMBENU, MASUMBU & CO.* Noel Misanjo

SAVJANI & CO. Vyamala Aggriel Moyo

PWC MALAWI Patrick Gray Mpaka DESTONE & CO. LEGAL PRACTITIONERS

Modecai Msisha NYIRENDA & MSISHA LAW OFFICES

Misheck Msiska EY

> Matthews Mwadzangati BLANTYRE CITY COUNCIL

Patricia Mwase CREDIT DATA CREDIT REFERENCE BUREAU LTD.

Patrice Nkhono MBENDERA & NKHONO ASSOCIATES

Zolomphi Nkowani ZOLOMPHI LAWYERS

Yusuf Nthenda CHIDOTHE, CHIDOTHE & COMPANY Andrea Nyiorongo BLANTYRE HIGH COURT Grant Nyirongo

ELEMECH DESIGNS Reena Purshtam

Krishna Savjani SAVJANI & CO.

Donns Shawa RD CONSULTANTS

Duncan Singano SAVJANI & CO.

MALAYSIA

BANK NEGARA MALAYSIA BURSA MALAYSIA

EY FEDERATION OF MALAYSIAN MANUFACTURERS (FMM)

Mohd Rashdi Ab Hamid TENAGA NASIONAL BERHAD

Nor Azimah Abdul Aziz

Mohd Azlan Shah Abdullah CITY HALL OF KUALA LUMPUR

Muhammad Riyadhul Hanif Abdullah

AZMI & ASSOCIATES Sonia Abraham

AZMAN, DAVIDSON & CO.

Wilfred Abraham ZUL RAFIQUE & PARTNERS, ADVOCATE & SOLICITORS

Mohammed Alamin MALAYSIA PRODUCTIVITY CORPORATION

Haji Mohamed Ali BASHIR ELECTRIC SDN BHD

Aniz Amirudin CECIL ABRAHAM & PARTNERS

Sasireka Amplagan PWC MALAYSIA

Mohd Arief Emran Bin Arifin WONG & PARTNERS

Nur Sajati Binti Asan Mohamed AZMI & ASSOCIATES

Datuk Aslam Zainuddin CHIEF REGISTRAR'S OFFICE

Zaily Ayub ROYAL MALAYSIAN CUSTOMS

Shamsuddin Bardan MALAYSIAN EMPLOYERS FEDERATION

Mohd Shahrul Faisal Bin Ismail CITY HALL OF KUALA LUMPUR

Abdul Aziz Bin Mahamad

Ahmad Fuad bin Md Kasim TENAGA NASIONAL BERHAD

Mohd Yushanizar Bin Md Yusoff *CITY HALL OF KUALA LUMPUR*

Che Adnan Bin Mohamad NADI CONSULT ERA SDN BHD

Firdaus Bt Md Isa FEDERAL COURT OF MALAYSIA

KC Chan FREIGHT TRANSPORT

NETWORK SDN BHD Hong Yun Chang TAY & PARTNERS

David Cheah

Grace Cheah CECIL ABRAHAM & PARTNERS David Cheah

DCDA ARCHITECT Chris Chee

EAST ORIENT CONSULT SDN BHD

Tony Chia SINCERE SHIPPING & FORWARDING

Chow Keng Chin INDRA GANDHI & CO.

Eric Chin

Jack Chor

Eddie Chuah

Walter Culas

Neelesh Datir

Ruzaida Daud

Chai Mee Faum

Wai Fong La

(SURUHANIAYA

OF MALAYSIA

Sheba Gumis

SKRINE, MEMBER

Asfahani binti Hamzah

Muhammad Arif Harinder

TITIMAS LOGISTICS SDN BHD

FEDERAL COURT OF MALAYSIA

OF LEX MUNDI

Khalid Hashim

Fahad Hassan

PWC MALAYSIA

Andrew Heng

MH SON RHD

FERRIER HODGSON

Wong Hin Loong

Simon Hogg

Ng Chia How

Kumarakuru lai

MH SDN BHD

FERRIER HODGSON

LAWYER

Abdul Hafiz Bin Hidzir

TENAGA NASIONAL BERHAD

AZMAN, DAVIDSON & CO.

ZĂID IBRAHIM & CO. (ZICO)

INDAH WATER KONSORTIUM

Azura Megat Ibrahim

AZMI & ASSOCIATES

AI RIFA

ASSOCIATION OF

MALAYSIA (AFAM)

AZMI & ASSOCIATES

ENERGY COMMISSION

PERUNDING MAJUJAYA

SHEARN DELAMORE & CO.

Azlinda Binti Abd. Ghani

SPAN NATIONAL WATER

Suresh Kumar L Gorasia

ELECTRONICS ASSOCIATION

THE ELECTRICAL AND

PERKHIDMATAN AIR NEGARA)

SERVICES COMMISSION

CTOS DATA SYSTEMS SDN BHD Ho Kwong Chin

FEDERAL COURT OF MALAYSIA Nicholas Tan Choi Chuan SHEARN DELAMORE & CO.

Chin Long Chong NORTH PORT (MALAYSIA) BHD

CHRISTOPHER & LEE ONG

AIR FREIGHT FORWARDERS

Melinda Marie D'Angelus

WONG & PARTNERS

Arvind Menon RANHILL BERSEKUTU SDN BHD

Muhammad Kamal Mohamad Alwi *ARKITEK KAMAL ALWI*

Norsherryna Mohamed Ishak TENAGA NASIONAL BERHAD

Mohammad Ashraf Mohamed Sopiee AZMI & ASSOCIATES

Hanani Hayati Mohd Adhan AZMI & ASSOCIATES

Azmi Mohd Ali

Muzzamir Mohd Mydin AZMI & ASSOCIATES

Zuhaidi Mohd Shahari AZMI & ASSOCIATES

Khairunnajihah Aqila Mohd Sofian AZMI & ASSOCIATES

Dato' Sri Latifah Mohd Tahar CHIEF REGISTRAR'S OFFICE

Mohd Yusoff Mokhzani Aris MALAYSIA PRODUCTIVITY CORPORATION

Datuk Hj Mohd Najib Bin Hj Mohd CITY HALL OF KUALA LUMPUR

Selina Ng CREDIT BUREAU MALAYSIA SDN BHD

Swee-Kee Ng SHEARN DELAMORE & CO.

Anisah Normah binti Muhammad Nor FEDERAL COURT OF MALAYSIA

Marhaini Nordin SHEARN DELAMORE & CO.

Allison Ong AZMAN, DAVIDSON & CO.

Hock An Ong BDO

Effendy Othman ZAID IBRAHIM & CO. (ZICO)

Ng Oy Moon CREDIT BUREAU MALAYSIA SDN BHD

Kim Yong Pang Ferrier HODGSON MH SDN BHD

Aurobindo Ponniah PWC MALAYSIA

Azahar Rabu FIRE AND RESCUE DEPARTMENT OF MALAYSIA

Aminah Bt Abd Rahman MINISTRY OF URBAN WELLBEING, HOUSING AND LOCAL GOVERNMENT

Rabindra S. Nathan SHEARN DELAMORE & CO.

Muzawipah Bt Md. Salim TENAGA NASIONAL BERHAD

Sugumar Saminathan MALAYSIA PRODUCTIVITY CORPORATION

Zamzuri Selamat SYARIKAT BEKALAN AIR SELANGOR SDN BHD (SYABAS)

Fiona Sequerah CHRISTOPHER & LEE ONG

Lee Shih SKRINE, MEMBER OF LEX MUNDI Jagdev Singh PWC MALAYSIA Manshan Singh SKRINE, MEMBER OF LEX MUNDI

> Veerinderjeet Singh Adeline Thor Sue Lyn RUSSELL BEDFORD LC &

COMPANY—MEMBER OF RUSSELL BEDFORD INTERNATIONAL Nor Fajariah Sulaiman

CITY HALL OF KUALA LUMPUR Muhendaran Suppiah

MUHENDARAN SRI Sharifah Ummu Amierah Syed Hamid

AZMI & ASSOCIATES Esther Tan

ZUL RAFIQUE & PARTNERS, ADVOCATE & SOLICITORS Gene M. ("GM") Tan GM TAN & COMPANY

Kar Peng Tan KAMARUDDIN WEE & CO. ADVOCATES & SOLICITORS

Shu Shuen Tan ZUL RAFIQUE & PARTNERS, ADVOCATE & SOLICITORS

Raphael Tay CHOOI & COMPANY

Wai Keong Teh EQUATORIAL LOGISTICS SDN BHD.

Hemant Thakore RANHILL BERSEKUTU SDN BHD

Kenneth Tiong THE ASSOCIATED CHINESE CHAMBERS OF COMMERCE AND INDUSTRY OF MALAYSIA (ACCCIM) Siti Wahida Binti Sheikh Hussien

CREDIT BUREAU MALAYSIA SDN BHD Elison Wong

ELISON WONG ADVOCATES & SOLICITORS

Keat Ching Wong ZUL RAFIQUE & PARTNERS, ADVOCATE & SOLICITORS Michelle Sook King Wong

JEFF LEONG, POON & WONG T.Y. Wong

T. Y. Wong MERCURY EXPRESS LOGISTICS SDN BHD Yeoh Keng Yao

TITIMAS LOGISTICS SDN BHD

Yau Tze Yip WONG & PARTNERS Khairani M. Yusof MALAYSIA PRODUCTIVITY

CORPORATION

AHA ARCHITECT Nor Aznira Zainal Ariffin

COMPANIES COMMISSION

MALDIVES

Avant-Garde Lawyers Bank of Maldives PLC Maldives Monetary Authority

Junaina Ahmed SHAH, HUSSAIN & CO. BARRISTERS & ATTORNEYS Madeeh Ahmed CTL STRATEGIES LLP

Mohamed Ahsan ARCHENG STUDIO Mohamed Shahdy Anwar SUOOD ANWAR &

CO.—ATTORNEYS-AT-LAW Jatindra Bhattray PWC MALDIVES

Asma Chan-Rahim SHAH, HUSSAIN & CO. BARRISTERS & ATTORNEYS

Ali Hussain Didi Aishath Haifa SHAH, HUSSAIN & CO.

BARRISTERS & ATTORNEYS Mohamed Hameed

ANTRAC HOLDING PVT. LTD. Dheena Hussain

SHAH, HUSSAIN & CO. BARRISTERS & ATTORNEYS

Hamdulla Hussain CTL STRATEGIES LLP

Suha Hussain SHAH, HUSSAIN & CO. BARRISTERS & ATTORNEYS Abdul Rasheed Ibrahim

CUSTOMS SERVICE

ASIA FORWARDING PVT. LTD. Yameen Ibrahim

SUOOD ANWAR & CO—ATTORNEYS-AT-LAW

Fathuhulla Ismail CTL STRATEGIES LLP Savithri Karunaratne

EY Prasanta Misra PWC MAI DIVES

Saffah Mohamed

PRAXIS LAW FIRM Ibrahim Muthalib

ASSOCIATION OF CONSTRUCTION INDUSTRY

Ali Naeem CTL STRATEGIES LLP

Ismail Nashid MALDIVES CUSTOMS SERVICE Sulakshan Ramanan FY

Mohamed Shafaz Wajeeh PRAXIS LAW FIRM

Shuaib M. Shah SHAH, HUSSAIN & CO. BARRISTERS & ATTORNEYS

Aishath Shaifa Shahid SHAH, HUSSAIN & CO. BARRISTERS & ATTORNEYS

Husam Shareef CTL STRATEGIES LLP

Mizna Shareef SHAH, HUSSAIN & CO. BARRISTERS & ATTORNEYS

Manal Shihab SUOOD ANWAR & CO.—ATTORNEYS-AT-LAW

Fathimath Sodhaf MALDIVES CUSTOMS SERVICE Abdullah Waheed

Abdulla Wars CTL STRATEGIES LLP

Sumudu Wijesundara

Hussain Zaidan Jaleel CTL STRATEGIES LLP MALTA

Christabelle Agius GVZH ADVOCATES

Francesca Anastasi

GVZH ADVOCATES

Anthony Azzopardi

Kevan Azzopardi

Leonard Bonello

Christopher Borg

DR. KRIS BORG &

FOR REVENUE

Josianne Brimmer

Joseph Buhagiar

Daniel Buttigieg

Stefan Camilleri

Joseph Caruana

AUTHORITY (MFSA)

Michael Caruana

CAMILLERI CASSAR

Nicolette Cassar

Andrea Darmanin

CAMILLERI CASSAR

CAMILLERI PREZIOSI

GVZH ADVOCATES

GANADO ADVOCATES

BUILDING REGULATION OFFICE

FENECH & FENECH ADVOCATES

SG MALTA LIMITED— CORRESPONDENT OF RUSSELL BEDFORD INTERNATIONAL

Laragh Cassar

ADVOCATES

ADVOCATES

Kyle DeBattista

Ariana Falzon

Martin Farrugia

Bettina Gatt

Neville Gatt

PWC MALTA

Joseph Ghio

Steve Gingell

PWC MALTA

Sandro Grech

Karl Grech Orr

Stefan Grima

PWC MALTA

Henri Mizzi

Edward Micallef

CAMILLERI PREZIOSI

GANADO ADVOCATES

Roberta Gulic Hammett

WORLD EXPRESS LOGISTICS

BANK OF VALLETTA

ADVOCATES

CAMILLERI CASSAR

MALTA ENTERPRISE

ASSOCIATES—ADVOCATES

OFFICE OF THE COMMISSIONER

FENECH & FENECH ADVOCATES

FENECH & FENECH ADVOCATES

MALTA FINANCIAL SERVICES

CENTRAL BANK OF MALTA

CENTRAL BANK OF MALTA

Mario Raymond Borg

ENEMALTA PLC

Kris Bora

AUTHORITY (MFSA)

GANADO ADVOCATES

FOR REVENUE

Shawn Agius OFFICE OF THE COMMISSIONER

DEPARTMENT OF INDUSTRIAL

MALTA FINANCIAL SERVICES

AND EMPLOYMENT RELATIONS

MALI

BCEAO Creditinfo Volo

Faradji Baba TRIBUNAL DE GRANDE INSTANCE DE LA COMMUNE III DE BAMAKO

Oumar Bane JURIFIS CONSULT

Abou Bemgaly SOCIÉTÉ FRUITIÈRE BOUGOUNI SA

Kassé Camara DRUH-DB

Mahamane I. Cisse CABINET LEXIS CONSEILS

Aly Coulibaly DOUANES MALIENNES

Famakan Dembele MINISTÈRE DE LA JUSTICE, GARDE DES SCEAUX

Sekou Dembele ETUDE MAÎTRE SEKOU DEMBELE

Moussa Syvlain Diakité SCS INTERNATIONAL

Abou Diallo *API MALI*

NOTAIRE

SCAF

Konaté

CADET

CADET

API MALI

Baba Haidara

Adama Kane

Sine Diarra CABINET COMPTABLE SINE DIARRA Fatimata Dicko Zouboye

ETUDE GAOUSSOU HAIDARA

Abdoul Karim Samba Timbo

AGENCE D'ARCHITECTURE

Gaoussou A.G. Konaté

Abdoul Karim Kone

AVOCATS ASSOCIÉS

Soumaguel Maiga

Bérenger Y. Meuke

Arielle Razafimahefa

JOHN W. FFOOKS & CO.

DIRECTION DE L'INSPECTION

Mamadou Moustapha Sow

DIRECTION NATIONALE DE L'URBANISME ET DE L'HABITAT

ETUDE GAOUSSOU HAIDARA

BOLLORÉ AFRICA LOGISTICS

CARINET SOW & ASSOCIÉS

Moussa Ismaïla Toure

Imirane A. Touré

Lasseni Touré

Baba Traore

ICON SARI

Alassane Traoré

JURIFIS CONSULT

Oumar Sanogo

DU TRAVAIL

API MALI

AGENCE D'ARCHITECTURE

CABINET BERTH-KONE-

Jesmond Pule CENTRAL BANK OF MALTA Jude Schembri

PWC MALTA

Pierre Theuma MALTA ENTERPRISE

Amanda Vella GVZH ADVOCATES Andrei Vella

CAMILLERI PREZIOSI Luca Vella

GVZH ADVOCATES

Andrew J. Zammit GVZH ADVOCATES Alistair Zarb

CENTRAL BANK OF MALTA

MARSHALL ISLANDS

Marshalls Energy Company

Helkena Anni MARSHALL ISLANDS REGISTRY

Kenneth Barden ATTORNEY-AT-LAW

William Brier MINISTRY OF PUBLIC WORKS

Tatyana E. Cerullo

MARSHALL ISLANDS LAWYERS Melvin Dacillo

MINISTRY OF PUBLIC WORKS Raquel De Leon

MARSHALL ISLANDS SOCIAL SECURITY ADMINISTRATION

Anthony Frazier

Nathan Gaudio POLES, TUBLIN, STRATAKIS & GONZALEZ, LLP

Kenneth Gideon PII SHIPPING

Avelino R. Gimao Jr. MARSHALL ISLANDS SOCIAL SECURITY ADMINISTRATION

Dwight Heine MARSHALL ISLANDS SOCIAL SECURITY ADMINISTRATION

Don Hess COLLEGE OF THE MARSHALL ISLANDS

Jerry Kramer PACIFIC INTERNATIONAL, INC.

Philip Okney OKNEY & HAMLIN

Dennis James Reeder REEDER & SIMPSON

Perry Rilang ENVIRONMENTAL PROTECTION AGENCY—MARSHALL ISLANDS

David M. Strauss ATTORNEY-AT-LAW

Itibo Tofinga MARSHALL ISLANDS TAX AUTHORITY

MAURITANIA

Mohamed Abdallahi Bellil L'OBSERVATOIRE MAURITANIEN DE LUTTE CONTRE LA CORRUPTION, JOURNALISTE CHERCHEUR EN COMMUNICATION ET GOUVERNANCE

Sid'Ahmed Abeidna SOGECO MAURITANIA Jemal Abde Nasser Ahmed DIRECTION GÉNÉRALE DES DOLIANES

Kane Aly GUICHET UNIQUE/ MEF MAURITANIA

Mohamed Lemine Ould Babiye BANQUE CENTRALE DF MAURITANIF

Cheikh Abdellahi Ahmed Babou

ETUDE MAÎTRE CHEIKH ABDELLAH AHMED BABOU

Dieng Adama Boubou BANQUE CENTRALE DE MAURITANIE

Mohamed Marouf Bousbe CABINET D'AVOCAT

Moulaye Ahmed Boussabou BANQUE CENTRALE

DE MAURITANIE Mohamed Cheikh Abdallah AFACOR—AUDIT FINANCE ASSISTANCE COMPTABLE ORGANISATION SARL

Brahim Ebety Fadel Elaoune MINISTÈRE DES AFFAIRES ECONOMIQUES ET DU DÉVELOPPEMENT

Abdellahi Gah ETUDE GAH

Boumiya Hamoud LAWYER

Cheikhany Jules CHEIKHANY JULES LAW OFFICE Mohamed Koum Maloum

BETEM INGENIERIES DE L'ENERGIE ET DE L'EAU

Hamed Limam CAISSE NATIONALE DE SECURITE SOCIALE

Moustapha Maouloud GUICHET UNIQUE/ MEF MAURITANIA

Bah Elbar M'beirik CHAMBRE COMMERCIALE AUPRÈS DE LA COUR D'APPEL DE NOUAKCHOTT

Abdou M'Bodj

Ould Med Yahya DIRECTION GÉNÉRALE DES DOMAINES ET DU PATRIMOINE DE L'ÉTAT

Mazar Mohamed Mahmoud Hmettou SOCIÉTÉ MAURITANIENNE D'ELECTRICITÉ (SOMELEC)

Oumar Mohamed Moctar AVOCATS MAURITANIE Adil Morsad

CABINET D'AVOCATS MORSAD Mine Ould Abdoullah CABINET D'AVOCAT

OULD ABDOULLAH Ishagh Ould Ahmed Miské CABINET ISHAGH MISKE

M'Hamed Ould Bouboutt MINISTÈRE DES AFFAIRES ECONOMIQUES ET DU DÉVELOPPEMENT

Ahmed Salem Ould Bouhoubeyni CABINET BOUHOUBEYNI

> Abdellahi Ould Charrouck ATELIER ARCHITECTURE FT DESIGN

Mohamed Yeslem Ould El Vil RÉSEAU DES PETITES ET MOYENNES ENTREPRISES MAURITANIENNES

Moulaye El Ghali Ould Moulaye Ely AVOCAT

Ahmed Ould Radhi BANQUE CENTRALE DE MAURITANIE

Abdelkader Said

ETUDE ME ALIOU SALL & ASSOCIÉS

Abdellahi Seyid UNION NATIONALE DU PATRONAT MAURITANIEN (UNPM)

Mohamed Yarguett MINISTÈRE DU PÉTROLE, DE L'ENERGIE ET DES MINES

MAURITIUS

SUPREME COURT

Daygarasen Amoomoogum MAURITIUS CHAMBER OF COMMERCE AND INDUSTRY Zahra Auchoybur UTEEM CHAMBERS

Rasheed Aumjaud

ALPINA TRADING LTD. Keshav Beeharry

MCB GROUP LIMITED Khoushwant Bheem Singh

NOTARY Nazeer Ahmud Bhugaloo MORISON (MAURITIUS)

Valerie Bisasur BLC ROBERT & ASSOCIATES

Deepti Bismohun ENSAFRICA (MAURITIUS)

Nicolas Carcasse DAGON INGENIEUR CONSEIL LTÉE

Bernard Chan Sing MAURITIUS NETWORK SERVICES LTD.

Nushrut Chaumoo

D.P. Chinien CORPORATE AND BUSINESS REGISTRATION DEPARTMENT Stephanie Chong Mei Lin

Ah Tow MCB GROUP LIMITED

Chandansingh Chutoori VYYAASS CONSULTING ENGINEER LTD.

Jessen Coolen MCB GROUP LIMITED

Ravin Dajee BARCLAYS BANK

Afzal Delbar CUSTOMS HOUSE BROKERS ASSOCIATION

Jayesh Desai DESAI & ASSOCIATES LTD. Shalinee Dreepaul-Halkhoree JURISTCONSULT CHAMBERS

Swaley Duman UNITED CARGO

Amil Emandin ASSOCIATION PROFESSIONNELLE DES TRANSITAIRES Yannick Fok EVERSHEDS SUTHERLAND (MAURITIUS) ACKNOWLEDGMENTS

Hornali Pirbhai

ASSOCIATION

Daya Ragoo

VELOGIC LTD

Iqbal Rajahbalee

Dhanraj Ramdin

Jayshen Rammah

ENGINEERS LTD.

Nicolas Richard

André Robert

MEXA

MERITS CONSULTING

Marie Annabelle Ribet

Lilowtee Rimunjoosery

Abdool Samad Sairally

Keeranlallsing Santokhee

Hurrydeo Seebchurrun

Geetanjali Seewoosurrun

Gilbert Seeyave

Bhavish Sewraz

Suniav Summun

Menzie Sunalee

CHAMBERS

Vidisha Vim Sunkur

MADUN GUJADHUR

Anshee Sunnassee

PWC MAURITIUS

Tarveen Teeluck

PWC MAURITIUS

Thakoor

IURISTAX

Dhanesswurnath Vikash

Natasha Towokul-Jiagoo

Muhammad R.C. Uteem

UTEEM CHAMBERS

(MAURITIUS)

MEXICO

Rachel Wan Wing Kai

ENSAFRICA (MAURITIUS)

Delphine Yeung Sik Yuen

EVERSHEDS SUTHERLAND

ARIZPE, VALDÉS & MARCOS ABOGADOS—SAN PEDRO GARZA GARCÍA

INSTITUTO REGISTRAL Y

DF NUEVO LEÓN

JUNTA LOCAL DE

CIUDAD DE MÉXICO

CATASTRAL DEL ESTADO

CONCILIACIÓN Y ARBITRAJE

BANK OF MAURITIUS

LAW FIRM

CITY COUNCIL OF PORT LOUIS

CENTRAL ELECTRICITY BOARD

CENTRAL ELECTRICITY BOARD

BDO FINANCIAL SERVICES LTD.

Steven Sarangayany Sengayen

STEVEN & ASSOCIATES

JURISTCONSULT CHAMBERS

Yengambarum Soopramanien

RAPID CARGO SERVICES LTD.

CENTRAL ELECTRICITY BOARD

CENTRAL ELECTRICITY BOARD

REGISTRAR GENERAL

JURISTCONSULT CHAMBERS

JURISTCONSULT CHAMBERS

BLC ROBERT & ASSOCIATES

AUTHORITY

MAURITIUS REVENUE

FREEPORT OPERATORS

BLC ROBERT & ASSOCIATES

MRA CUSTOMS DEPARTMENT

Vivekanand Ramburun

267

Poonam Geemul EVERSHEDS SUTHERLAND (MAURITIUS)

Gilbert Gnany *MCB GROUP LIMITED* Tilotma Gobin Jhurry

BANK OF MAURITIUS Moorari Gujadhur

MADUN GÚJADHUR CHAMBERS

Gopaul Gupta VELOGIC LTD.

Arvin Halkhoree JURISTCONSULT CHAMBERS

Navindranath Jowaheer WASTEWATER MANAGEMENT AUTHORITY

Geetendra Singh Kim Currun PROPERTY DESIGN & MANAGEMENT CONSULTANTS LTD.

Thierry Koenig ENSAFRICA (MAURITIUS)

Mylène Lai Yoon Him MCB GROUP LIMITED

Anthony Leung Shing PWC MAURITIUS

Benjamin Lowe PWC MAURITIUS

ABC MOTORS

SERVICES LTD.

Antish Maroam

Bala Moonsamy

Ramdas Mootanah

Ashwin Mudhoo

ABAX CORPORATE

Jayram Luximon CENTRAL ELECTRICITY BOARD Charles Gerard Maguitte

CMT INTERNATIONAL LTD.

JURISTCONSULT CHAMBERS

Loganayagan Munian

Khemila Narraidoo

Preetam Narrayen

DF TFXTILF

(MAURITIUS)

ARTISCO INTERNATIONAL

JURISTCONSULT CHAMBERS

COMPAGNIE MAURICIENNE

Nicholas Ng EVERSHEDS SUTHERLAND

Daniel Ng Cheong Hin

COMMUNITY SERVICES LTD.

LOVENDRA NULLIAH LAWYER

JURISTCONSULT CHAMBERS

MAURITIUS CARGO

Lovendra Nulliah

Stéphanie Odayen

Jean Christophe

Ohsan-Bellepeau

Nawsheen Oozeer

(MAURITIUS)

BOARD OF INVESTMENT

Renganaden Padayachy

Kessaven Payandi Pillay

BANK OF MAURITIUS

UTEEM CHAMBERS

MADUN GUJADHUR

Hasanali Pirbhai

CHAMBERS

ARCHITECTURE & DESIGN LTD.

JUNTA LOCAL DE CONCILIACIÓN Y ARBITRAJE DE NUEVO LEON

NOTARÍA PÚBLICA 62 SECRETARIAT OF LABOUR AND SOCIAL WELFARE

Alejandro Aldrete Aguirre A2M ABOGADOS

Miguel Andrade Gómez ASOCIACIÓN MEXICANA DE AGENTES

José Manuel Arce Ruíz STANDARD GO

Carlos Argüelles González SANTAMARINA Y STETA SC

José Alejandro Astorga Hilbert INSTITUTO FEDERAL DE ESPECIALISTAS DE CONCURSOS MERCANTILES

Elsa Regina Ayala Gómez SECRETARÍA DE ECONOMÍA, DIRECCIÓN GENERAL DE NORMATIVIDAD MERCANTIL (RUG)

Jorge Barrero Stahl SANTAMARINA Y STETA SC

Reginaldo Berrones Mejorado ELECTRO CONSTRUCCIONES FALCÓN SA DE CV

Luis Horacio Bortoni Vazquez SECRETARIA DE DESARROLLO URBANO (SEDUE)— SECRETARIAT FOR URBAN DEVELOPMENT AND ECOLOGY

Lorena Bustamante Quiroz CREEL, GARCÍA-CUÉLLAR, AIZA Y ENRIQUEZ SC

Maria Fernanda Bustindui Nieblas INSTITUTO FEDERAL DE ESPECIALISTAS DE CONCURSOS MERCANTILES

Gilberto Calderon GALAZ, YAMAZAKI, RUIZ URQUIZA SC, MEMBER OF DELOITTE TOUCHE TOHMATSU LIMITED

Gabriela Calderón Güémez MINISTRY OF FINANCE

Adrian Martin Camacho Fernandez COMISIÓN FEDERAL DE ELECTRICIDAD

Laura Campos WHITE & CASE SC

Tomás Cantú González CANTU ESTRADA Y MARTINEZ (CEM ABOGADOS)

Carlos Carbajal J.A. TREVIÑO ABOGADOS SA DE CV

Fernando Antonio Cardenas Gonzalez NOTARY PUBLIC #44

Lisa Carral F.

SANTAMARINA Y STETA SC Pedro Carreon

PWC MEXICO

María Casas López BAKER MCKENZIE

Alexandra Cavazos BAKER MCKENZIE

Kathalina Chapa Peña CAF-SIAC CONTADORES

Ernesto Chávez INTERCONTINENTAL NETWORK SERVICES Carlos Chávez Alanís GALICIA ABOGADOS SC Carlos A. Chávez Pereda J.A. TREVIÑO ABOGADOS

SA DE CV Rodrigo Conesa RITCH MUELLER, HEATHER Y NICOLAU, SC

Bruno Cordova PWC MEXICO

Rodrigo Cue Medina GOODRICH, RIQUELME Y ASOCIADOS

David Cuellar PWC MEXICO

Javier Curiel MARTINEZ, ALGABA, DE HARO, CURIEL Y GALVAN-DUQUE SC

Alfonso Curiel Valtierra BAKER MCKENZIE Jorge de Presno BASHAM, RINGE Y CORREA.

MEMBER OF IUS LABORIS Franco Alberto Del Valle Prado DEL VALLE, PRADO Y FERNANDEZ, SC

Tracy Delgadillo Miranda J.A. TREVIÑO ABOGADOS SA DE CV

Felipe Dominguez MOORE STEPHENS OROZCO MEDINA SC

Dolores Enriquez PWC MEXICO

David Escalante KPMG CARDENAS DOSAL SC

Alejandro Escandon COMISIÓN FEDERAL DE ELECTRICIDAD

Isaura Natali Escobar Ávila DELEGACIÓN DE AZCAPOTZALCO

Miguel Espitia BUFETE INTERNACIONAL Victor Fernandez Sanchez

COMISIÓN FEDERAL DE ELECTRICIDAD

Pedro Flores MOORE STEPHENS OROZCO MEDINA SC

Julio Flores Luna GOODRICH, RIQUELME Y ASOCIADOS

Juan Francisco Galarza PWC MEXICO

Manuel Galicia GALICIA ABOGADOS SC

Maria Antonieta Galvan Carriles TRIBUNAL SUPERIOR DE JUSTICIA DEL LA

CIUDAD DE MÉXICO Mauricio Gamboa TRANSLINION DE

MEXICO SA SIC Brenda Garcia

PWC MEXICO Jose Alberto Gonzalez

KPMG CARDENAS DOSAL SC Ricardo Gonzalez Orta

GALAZ, YAMAZAKI, RUIZ URQUIZA SC, MEMBER OF DELOITTE TOUCHE TOHMATSU LIMITED Antonio Gonzalez Rodriguez GALAZ, YAMAZAKI, RUIZ URQUIZA SC, MEMBER OF DELOITTE TOUCHE TOHMATSU LIMITED

Jose Gonzalez-Elizondo BAKER MCKENZIE

Alvaro Gonzalez-Schiaffino BASHAM, RINGE Y CORREA, MEMBER OF IUS LABORIS

Neftali Gracida Rescalvo NOTARIO NEFTALI GRACIDA

James Graham *3CT*

Sergio Granados PWC MEXICO

> Antonio Guerra Gomez GUERRA GOMEZ, ABOGADOS

> Hugo Adolfo Gutierrez Flores SÁNCHEZ DEVANNY ESEVERRI SC

Luis Guzman GALAZ, YAMAZAKI, RUIZ URQUIZA SC, MEMBER OF DELOITTE TOUCHE TOHMATSU LIMITED

Yves Hayaux-du-Tilly NADER, HAYAUX & GOEBEL

Diego Hernández WHITE & CASE SC

F. Abimael Hernández SOLÓRZANO, CARVAJAL, GONZÁLEZ Y PÉREZ-CORREA SC

Sophia Huidobro RIVADENEYRA, TREVINO & DE CAMPO SC

Ivan Imperial KPMG CARDENAS DOSAL SC

María Concepción Isoard Viesca

RITCH MUELLER, HEATHER Y NICOLAU, SC

Jorge Jiménez RUSSELL BEDFORD MÉXICO—MEMBER OF RUSSELL BEDFORD INTERNATIONAL

Alejandro Juárez Liceaga C&JM LAW FIRM

Diana Juárez Martínez

Adrian Kohlmann

KOVA INNOVACIÓN Alfredo Kupfer Dominguez SÁNCHEZ DEVANNY ESEVERRI SC

Josue Lee SORDO MADALENO AROUITECTOS

Ricardo León-Santacruz SÁNCHEZ DEVANNY ESEVERRI SC

Luis Leyva Martinez COMISIÓN NACIONAL BANCARIA Y DE VALORES

Eduardo Lobatón Guzmán BAKER MCKENZIE

Carlos López Juárez GOODRICH, RIQUELME Y ASOCIADOS

Rogelio Lopez-Velarde LOPEZ VELARDE, HEFTYE Y SORIA SC

Jose Antonio Lozada Capetillo TRIBUNAL SUPERIOR DE JUSTICIA DEL LA CIUDAD DE MÉXICO Arturo Lozano Guerrero CANTU ESTRADA Y MARTINEZ (CEM ABOGADOS) Maria Olivares

PWC MEXICO

Monica Ortegal

COMISIÓN NACIONAL

María José Ortiz Haro

Luis Cartas Paredes

MEXICAN TAX

SERVICE (SAT)

Victor Paz

ADMINISTRATION

GALICIA ABOGADOS SC

Sonia Paredes Sepúlveda

CAF-SIAC CONTADORES

Gabriel Peña Mouret

Sergio Peña Zazueta

GALICIA ABOGADOS SC

Eduardo Perez Armienta

Luis Uriel Pérez Delgado

GOODRICH, RIOUELME

José Jacinto Pérez Silva

Pablo Perezalonso Equía

Fernando Pérez-Correa

Guillermo Piecarchic

José Piecarchic Cohen

CREEL, GARCÍA-CUÉLLAR, AIZA Y ENRIQUEZ SC

INSTALACIONES ELÉCTRICAS

David Eugenio Puente-Tostado

BUFETTE DE OBRAS, SERVICIOS

luan Rebolledo Marquez Padilla

Y SUMINISTROS SA DE CV

Carolina Ramos Ballesteros

MIRANDA & ESTAVILLO SC

MINISTRY OF FINANCE

Brindisi Reyes Delgado

Y NICOLAU, SC

RITCH MUELLER, HEATHER

Eduardo Reyes Díaz-Leal

BUFETE INTERNACIONAL

Héctor Reyes Freaner

BAKER MCKENZIE

Baldomero Riojas

RUSELL BEDFORD

MONTERREY S.C.

& DE CAMPO SC

Beatriz Robles

Fernando Rivadenevra

RIVADENEYRA, TREVINO

CAF-SIAC CONTADORES

Claudia Ríos

PWC MEXICO

EN ALTA Y BAJA TENSIÓN

Francisco Puente Peña

ACEVEDO SA DE CV

SÁNCHEZ DEVANNY

ESEVERRI SC

Manuel Ramos

PMC LAW SC

PMC LAW SC

Gizeh Polo

RITCH MUELLER, HEATHER

OPERADORA TERRA REGIA SA

SOLÓRZANO, CARVAJAL, GONZÁLEZ Y PÉREZ-CORREA SC

TRANSLINION DE

Arturo Perdomo

MOORE STEPHENS

Y ASOCIADOS

Y NICOLAU, SC

OROZCO MEDINA SC

MEXICO SA SIC

PENA MOURET ABOGADOS SC

PENA MOURET ABOGADOS SC

BANCARIA Y DE VALORES

Gabriel Manrique RUSSELL BEDFORD MÉXICO—MEMBER OF RUSSELL BEDFORD INTERNATIONAL

José Antonio Marquez González NOTARY PUBLIC #2

Carlos Manuel Martinez PWC MEXICO

Gerardo Martínez RIVADENEYRA, TREVINO & DE CAMPO SC

Victor Hugo Núñez Martínez MEXICAN TAX ADMINISTRATION SERVICE (SAT)

Juan Sergio Alfonso Martínez González COMISIÓN FEDERAL DE FLECTRICIDAD

Fernando Martínez Villarreal SÁNCHEZ DEVANNY ESEVERRI SC

Mariana Maxinez GALAZ, YAMAZAKI, RUIZ URQUIZA SC, MEMBER OF DELOITTE TOUCHE TOHMATSU LIMITED

Rodrigo Méndez Ayala CREEL, GARCÍA-CUÉLLAR, AIZA Y ENRIQUEZ SC

Carla E. Mendoza Pérez BAKER MCKENZIE

Juan Ángel Montalvo Nava COLEGIO DE INGENIEROS MECÁNICOS ELECTRICISTAS Y ELECTRÓNICOS DE NUEVO LEÓN (CIME-NL)

Angel Humberto Montiel Trujano TRIBUNAL SUPERIOR

DE JUSTICIA DEL LA CIUDAD DE MÉXICO Ignacio R. Morales Lechuga

NOTARÍA 116 Guillermo Moran

GALAZ, YAMAZAKI, RUIZ URQUIZA SC, MEMBER OF DELOITTE TOUCHE TOHMATSU LIMITED

Gustavo Morante TORRES MORANTE SC

Emilio Rodriguez Muniz MEXICAN TAX ADMINISTRATION SERVICE (SAT)

SECRETARÍA DE ECONOMÍA,

Diana Muñoz Flor

DIRECCIÓN GENERAL

Jorge Narváez Hasfura

Jesus Alberto Navarro

Javier Luis Navarro Velasco

GALAZ, YAMAZAKI, RUIZ

MIRANDA & ESTAVILLO SC

URQUIZA SC, MEMBER OF DELOITTE TOUCHE

TOHMATSU LIMITED

Pablo Nosti Herrera

DE NORMATIVIDAD

MERCANTIL (RUG)

BAKER MCKENZIE

GRUPO DOVELA

BAKER MCKENZIE

Mario Neave

Hernandez

Alba Rodriguez Chamorro COMISIÓN NACIONAL BANCARIA Y DE VALORES

Irazu Rodríguez Garza COMISIÓN FEDERAL DE ELECTRICIDAD

Julian Rodriguez Toffel NADER, HAYAUX & GOEBEL

Cecilia Rojas GALICIA ABOGADOS SC

Maria Eugenia Romero Torres MINISTRY OF FINANCE

Shaanty Rubio WHITE & CASE SC

Raúl Sahagun BUFETE INTERNACIONAL

Juan Pablo Sainz NADER, HAYAUX & GOEBEL

José Roberto Salinas SALINAS PADILLA, ROMAN ÁVILA & ASSOCIATES, LEGAL FIRM SC

Jorge Sanchez GALAZ, YAMAZAKI, RUIZ URQUIZA SC, MEMBER OF DELOITTE TOUCHE TOHMATSU LIMITED

Lucero Sánchez de la Concha BAKER MCKENZIE

Luis Sanchez Galguera GALAZ, YAMAZAKI, RUIZ URQUIZA SC, MEMBER OF DELOITTE TOUCHE TOHMATSU LIMITED

Cristina Sanchez Vebber

Cristina Sánchez-Urtiz MIRANDA & ESTAVILLO SC

Ricardo Sandoval Ortega COMISIÓN FEDERAL DE ELECTRICIDAD

María Esther Sandoval Salgado INSTITUTO FEDERAL DE ESPECIALISTAS DE CONCURSOS MERCANTILES

José Santiago GRUPO IMEV, SA DE CV Monica Schiaffino Pérez

LITTLER MEXICO Pedro Strobl

BASHAM, RINGE Y CORREA, MEMBER OF IUS LABORIS

Arturo Suárez KPMG CARDENAS DOSAL SC

Diego Ivan Suarez Torres BAKER MCKENZIE

Juan Francisco Torres Landa Ruffo HOGAN LOVELLS

Jaime A. Tovar Villegas

NOTARÍA 116 Jaime A. Treviño

J.A. TREVIÑO ABOGADOS

Alfonso Vargas RITCH MUELLER, HEATHER Y NICOLAU, SC

Layla Vargas Muga GOODRICH, RIQUELME Y ASOCIADOS

Camilo Vazquez Lopez SANTAMARINA Y STETA SC

Denise Carla Vazquez Wallach SECRETARÍA DE ECONOMÍA, DIRECCIÓN GENERAL DE NORMATIVIDAD MERCANTIL (RUG) José Luis Vega Garrido GOODRICH, RIQUELME Y ASOCIADOS

Diego Velasco-Fuhrken GALICIA ABOGADOS SC

Carlos Velázquez de León BASHAM, RINGE Y CORREA, MEMBER OF IUS LABORIS

Enrique Lavin Velez MEXICAN TAX ADMINISTRATION SERVICE (SAT)

Claudio Villavicencio GALAZ, YAMAZAKI, RUIZ URQUIZA SC, MEMBER OF DELOITTE TOUCHE TOHMATSU I IMITED

Juan Pablo Villela Vizcaya CREEL, GARCÍA-CUÉLLAR, AIZA Y ENRIQUEZ SC

Judith A. Wilson BRYAN, GONZALEZ VARGAS & GONZALEZ BAZ SC Antonio Zuazua

KPMG CARDENAS DOSAL SC

MICRONESIA, FED. STS.

Marcelino Actouka POHNPEI UTILITIES CORPORATION

Nixon Anson POHNPEI UTILITIES CORPORATION

Kenneth Barden ATTORNEY-AT-LAW

Lam Dang CONGRESS OF THE FSM

Erick Divinagracia RAMP & MIDA LAW FIRM

Wallet Elias POHNPEI STATE DEPARTMENT OF LANDS AND NATURAL RESOURCES

Mark Heath MICRONESIA REGISTRATION ADVISORS, INC.

Ronald Pangelinan A&P ENTERPRISES INC.

Sam Peterson POHNPEI EXPORT ASSOCIATION

Salomon Saimon MICRONESIAN LEGAL SERVICES CORPORATION

Donna Scheuring POHNPEI STATE ENVIRONMENTAL PROTECTION AGENCY

Nora Sigrah FSM DEVELOPMENT BANK

Mike Thomas *MICROPC* Joseph Vitt

POHNPEI TRANSFER & STORAGE, INC.

MOLDOVA

NATIONAL COMMISSION FOR FINANCIAL MARKETS Călin Bobuțac COBZAC & PARTNERS

Alexei Bosneaga MINISTRY OF REGIONAL DEVELOPMENT AND CONSTRUCTION

Valentina Chiper MINISTRY OF ECONOMY AND INFRASTRUCTURE Olesea Chirică *PWC MOLDOVA* Ludmila Ciubaciuc

PWC MOLDOVA Daniel Cobzac

COBZAC & PARTNERS Valentin Cobzari INSIGMA-LUX

Anastasia Dereveanchina

Fernando Flano Fernandez ICS RED UNION FENOSA SA

Silviu Foca BIROUL DE CREDIT—MOLDOVA

Ana Galus TURCAN CAZAC

> Vasile Gherasim POPA & ASSOCIATES

Jose Luis Gomes Pascual

ICS RED UNION FENOSA SA Ruslan Gonceariuc

ICS RED UNION FENOSA SA Victoria Goncearuc

COBZAC & PARTNERS

GORUN LAW FIRM

Silvia Grosu PWC MOLDOVA

Roman Ivanov VERNON DAVID & ASSOCIATES

Alexandru Leonte MINISTRY OF ECONOMY AND INFRASTRUCTURE

Andrei Lopusneac ICS RED UNION FENOSA SA

Mihail Lupascu MINISTRY OF ECONOMY AND INFRASTRUCTURE

Angela Matcov AGENCY OF LAND RELATIONS AND CADASTRE STATE ENTERPRISE CADASTRU

Mihaela Mitroi PWC ROMANIA

Nina Mudrea GORUN LAW FIRM

Alexandru Munteanu PWC MOLDOVA

Serghei Munteanu MINISTRY OF REGIONAL DEVELOPMENT AND CONSTRUCTION

Oxana Novicov NATIONAL UNION OF JUDICIAL OFFICERS

Vladimir Palamarciuc TURCAN CAZAC

Bodiu Pantelimon SRL RECONSCIVIL

Carolina Parcalab ACI PARTNERS LAW OFFICE

Vladimir Plehov

Igor Popa POPA & ASOCIATII LAWYERS

Dumitru Popescu PWC MOLDOVA

Irina Rotari MINISTRY OF ECONOMY AND INFRASTRUCTURE

Elena Sadovici

Alexandru Savva Victor Secrii ASIST PROIECT Tatiana Stavinschi PWC MOI DOVA ACKNOWLEDGMENTS

LEHMAN LAW MONGOLIA LLP

Myagmarsuren Jambaldorj

Enkhsaruul Jargalsaikhan

GTS ADVOCATES LLP

HEALY CONSULTANTS

Bat-Ulzii Lkhaasuren

Amarjargal Lkhagvaa

LEHMAN LAW MONGOLIA LLP

Saidolim Kodirov

GROUP PLC

MONSAR LLC

Azzaya Lkhachin

PWC MONGOLIA

Ganzorig Luvsan

Daniel Mahoney

MAHONEY LIOTTA LLP

Erdenedalai Odkhuu

Ariuntuya Rentsen

Sebastian Rosholt

MINTER ELLISON

MINTER ELLISON

Tumurkhuu Sukgbaatar

THE BANK OF MONGOLIA

Ganbagana Togtokhbayar

Narandalai Tsedevsuren

Ganzaya Tsogtgerel

ANDERSON AND

ANDERSON LLP

Dudgen Turbat

MONTENEGRO

MONTENEGRO

Anja Abramovic

PRELEVIĆ LAW FIRM

PGS MONTENEGRO

Filip Aleksic

STUDIO FAADU

Jelena Bogetić

BDK ADVOKATI

Bojana Bošković

Vania Bošković

Nikola Angelovski

LAW OFFICE VUJAČIĆ

MINISTRY OF FINANCE

LAW OFFICE VUIAČIĆ

Dragoljub Cibulić

BDK ADVOKATI

Aleksandar Adamovic

CEDIS

THE BANK OF MONGOLIA

THE BANK OF MONGOLIA

Khosbayar Zorig ARLEX CONSULTING SERVICES

CUSTOMS ADMINISTRATION

AUTHORITY OF MONTENEGRO

ENERGY REGULATORY

MINISTRY OF ECONOMY

Ganbavar Surmaaiav

Scott Schlink

UREDN

DFI OITTE

MELVILLE ERDENEDALAI

MAHOŃEY LIOTTA LLP

Mendsaikhan Rentsen

ARLEX CONSULTING SERVICES

UBEDN

(M&E) LLP

Tuya Erdenechuluun

Dulguun Gantumur

MINTER ELLISON

ANDERSON AND

ANDERSON LLP

269

Liviu Surdu GLORINAL IMOBIL SRL

Lilia Tapu PWC MOLDOVA

Alexander Turcan TURCAN CAZAC

Carolina Vieru

Elena Vintea

COBZAC & PARTNERS

Vitalie Zama ASSOCIATE LAWYERS OFFICE NAGACEVSCHI & PARTNERS

MONGOLIA

Telenged Baast

MONLOGISTICS

WORLDWIDE LLC

TSOGT & NANDIN

Delgermaa Bataa

Khulan Batbavar

DFI OITTE

UBEDN

NEW LOGISTICS LLC

GTS ADVOCATES LLP

Dashzeveg Bat-Erdene

Munkhbayar Batkhuu

ELECTROSETIPROJECT LLC

Altanduulga Bazarragchaa

ANDERSON AND

Azzava Batsuuri

Solongo Battulga

Shairiibuu Boldoo

Bayar Budragchaa

ELC LLP ADVOCATES

Tsendmaa Choiiamts

Khatanbat Dashdarjaa

Zoljargal Dashnyam

GTS ADVOCATES LLP

Tsendsuren Davaa

DIVISION CUSTOMS

OF MONGOLIA

ANDERSON AND

ANDERSON LLP

Uyanga del Sol

TSETS I I P

DELOITTE

Gerel Enebish

ARLEX CONSULTING SERVICES

INTERNATIONAL COOPERATION

GENERAL ADMINISTRATION

Onchinsuren Dendevsambuu

LEHMAN LAW MONGOLIA LLP

Tsolmonchimeg Enkhbat

Sanikhand Erdenebaatar

GTS ADVOCATES LLP

PWC MONGOLIA

Otgontuya Davaanyam

MINTER ELLISON

David Buxbaum

ANDERSON AND

PWC MONGOLÍA

ANDERSON LLP

GTS ADVOCATES LLP

ANDERSON LLP

Odgerel Amgalan MONLOGISTICS WORLDWIDE LLC

Dunnaran Baasankhuu MINTER ELLISON

Nandinchimeg Banzragch

Milan Dakic BDK ADVOKATI

Savo Djurović ADRIATIC MARINAS D.O.O.

Dragan Draca PRICEWATERHOUSECOOPERS CONSULTING D.O.O.

Veselin Dragićević CHAMBER OF ECONOMY OF MONTENEGRO, SECTOR FOR ASSOCIATIONS AND ECONOMIC DEVELOPMENT

Robin Gellately-Smith MONTENEGRO ARCHITECTS

Ana Jankov BDK ADVOKATI

Nada Jovanovic CENTRAL BANK OF MONTENEGRO

Milica Jovicevic MONTENOMAX

Dražen Jurišić ARHITEKTONSKI ATELJE

Ana Krsmanović MINISTRY OF FINANCE

Nikola Martinović ADVOKATSKA KANCELARIJA

Milica Milanovic PRICEWATERHOUSECOOPERS CONSULTING D.O.O.

Nenad Pavličić PAVLIČIĆ LAW OFFICE

Novica Pesic PESIC & BAJCETA LAW OFFICE

Zorica Pesic Bajceta PESIC & BAJCETA LAW OFFICE

Luka Popović BDK ADVOKATI

Andrea Radonjanin MORAVČEVIĆ VOJNOVIĆ I PARTNERI IN COOPERATION WITH SCHOENHERR

Nina Radović MORAVČEVIĆ VOJNOVIĆ I PARTNERI IN COOPERATION WITH SCHOENHERR

Radovan Radulovic MONTENOMAX

Ivan Radulović MINISTRY OF FINANCE

Dražen Raičković FINANCEPLUS

Branka Rajicic PRICEWATERHOUSECOOPERS CONSULTING D.O.O.

Sead Salkovic FINANCEPLUS

Slaven Šćepanović SCEPANOVIC LAW OFFICE

Miljan Sestovic ASSOCIATION OF FREIGHT FORWARDERS

Tijana Simonović PRELEVIĆ LAW FIRM

Marko Tintor CENTRAL BANK OF MONTENEGRO

Luka Veljović MORAVČEVIĆ VOJNOVIĆ I PARTNERI IN COOPERATION WITH SCHOENHERR

Vera Vučelić Radunović HARRISONS SOLICITORS

Saša Vujačić LAW OFFICE VUJAČIĆ Tatjana Vujisevic MINISTRY OF SUSTAINABLE DEVELOPMENT AND TOURISM

Jelena Vujisić *LAW OFFICE VUJAČIĆ* Djordje Zejak

BDK ADVOKATI Jelena Zelinčević

HARRISONS SOLICITORS

MOROCCO

KETTANI LAW FIRM Idriss Abou Mouslim BHIRAT Sidimohamed Abouchikhi

CREDITINFO MAROC Youssef Adouani YOUSSEF ADOUANI NOTAIRE Abdelkrim Karim Advel

CABINET ADYEL Abdelaziz Ahmani

LYDEC Medhi Alami NEXANS

Ali Alamri MOROCCAN CARGO PARTNER Aishah Alkaff

Amina Ammor CREDITINFO MAROC Tariq Arif

RENAULT MAROC

Redouane Assakhen CENTRE RÉGIONAL D'INVESTISSEMENT

Ekaterina Azizova HEALY CONSULTANTS GROUP PLC

Taoufik Azzouzi TAOUFIK AZZOUZI NOTAIRE Fassi-Fihri Bassamat CABINET BASSAMAT

& ASSOCIÉE Mostafa Bayad

CONSULTING MAINTENANCE ELEC

Nabil Belahcen CAGERE Toufig Benali

MINISTÈRE DE L'URBANISME ET DE L'AMÉNAGEMENT DU TERRITOIRE Jalal Benhavoun

PORTNET SÁ Azel-Arab Benjelloun AGENCE D'ARCHITECTURE D'URBANISME ET DE

DECORATION Badria Benjelloun MINISTÈRE DE L'URBANISME ET DE L'AMÉNAGEMENT

DU TERRITOIRE Mohamed Benkhalid CAISSE NATIONALE DE SÉCURITÉ SOCIALE

Karim Benkirane ESPACE TRANSIT

Mohamed Benkirane BENKIRANE LAW FIRM Mohamed Benkirane

ESPACE TRANSIT Monsef Bentaibi

AMWALCOM Meryem Benzakour

CABINET D'AVOCATS MORSAD

Ali Bougrine UGGC LAW FIRM Bouchaib Chahi AGENCE NATIONALE DE LA CONSERVATION FONCIÈRE DU CADASTRE ET DE LA CARTOGRAPHIE (ANCFCC)

Abdallah Chater CENTRE RÉGIONAL D'INVESTISSEMENT

Abdelhafid Chentouf ABDELHAFID CHENTOUF

Anas Chorfi AGENCE MAROCAINE POUR LE DEVELOPPEMENT DE L'ENTREPRISE (AMDE)

Sayon Coulibaly ETUDE NOTARIALE HASSANE RAHMOUN

Merieme Diouri ETUDE DE NOTARIAT MODERNE

Nihma El Gachbour HAJJI & ASSOCIÉS Soufiane El Khiati

SYN Tarik Elidrissi

LYDEC

Hamid Errida ACCOUNTHINK MAROC SARLAU

Abderrafi Errouihane MINISTÈRE DE LA JUSTICE

Safia Fassi-Fihri BFR ASSOCIÉS

Fahd Guasmi LYDEC

Simon Guidecoq

Kamal Habachi BAKOUCHI & HABACHI—HB LAW FIRM LLP

Amin Hajji HAJJI & ASSOCIÉS

Zohra Hasnaoui

CABINET HHH AVOCATS Mahmoud Hassen LAWYER

Ahmad Hussein CABINET HHH AVOCATS

Bahya Ibn Khaldoun UNIVERSITÉ M.V. SOUISSI RABAT

Younes Jalal TRANSIT JALAL

Yassir Khalil YASSIR KHALIL STUDIO

Houda Laalaj CHASSANY WATRELOT & ASSOCIÉS

Abdelatif Laamrani LAAMRANI LAW OFFICE

Hakim Lahlou LAHLOU-ZIOUI & ASSOCIÉS

Mhammed Lahlou ETUDE DE NOTARIAT MODERNE

Abdelaziz Lahrizi

TTAM Zineb Laragui

CABINET ZINEB LARAQUI Amine Mahfoud AMINE MAHFOUD NOTAIRE

Adil Morsad

CABINET D'AVOCATS MORSAD Ahmed Morsad

CABINET D'AVOCATS MORSAD

Ahmed Mouflih ASSOCIATION MAROCAINE DES PRODUCTEURS ET PRODUCTEURS EXPORTATEURS DE FRUITS ET LÉGUMES (APEFEL) Abubacar Calú

Eduardo Calú

Monjardino

SAL & CALDEIRA,

ADVOGADOS, LDA

Alexandra Carvalho

ATTORNEY-AT-LAW

MARROQUIM, NKUTUMULA, MACIA & ASSOCIADOS—

SOCIEDADE DE ADVOGADOS

Helder Simao Cau FLORENTINA V. ALBERTO-

DESPACHANTE ADUANEIRA

CGA—COUTO, GRAÇA E

Associados, Sociedade

GARP-CF GAMA AFONSO DESPACHANTE OFICIAL LDA

Madalena dos Anjos Chambul

Iracema Casimiro

Liliana Chacon

DE ADVOGADOS

Aulivio João Chambe

MADALENA DOS ÁNJOS

ADUANEIRA, LDA.

Pedro Chilengue

Dixon Chongo

MOCAMBIQUE, LDA

DIXON CHONGO &

ADUANEIROS I DA

DE ADVOGADOS

Paulino Cumbane

Avelar da Silva

Guilherme Daniel

& ASSOCIADOS

Carla de Sousa

Alferio Dgedge

Fulgêncio Dimande

MANICA FREIGHT

SERVICES SARL

DE ADVOGADOS

Yara Dos Santos

DE MAPUTO

& ASSOCIADOS

Ivan Fernandes

ADUANEIROS LDA

Osvaldo Fernandes

Ahmad Essak

CONSELHO MUNICIPAL

Teresa Empis Falcão

PWC MOZAMBIQUE

VDA—VIEIRA DE ALMEIDA

DIXON CHONGO & ASSOCIADOS DESPACHANTES

INTERTEK INTERNATIONAL LTD.

GUILHERME DANIEL

HENRIQUES, ROCHA &

DHL MOÇAMBIQUE

Pedro Couto

CHAMBUL—DESPACHANTE

MOTT MACDONALD PDNA

Associados Despachantes

CGA—COUTO, GRAÇA E ASSOCIADOS, SOCIEDADE

INTERTEK INTERNATIONAL LTD.

Fabrícia de Almeida Henriques

ASSOCIADOS (MOZAMBIQUE

LEGAL CIRCLE ADVOGADOS)

FL&A—FERNANDA LOPES &

FL&A—FERNÁNDA LOPES &

Abílio Sualé Mário Paulo Diole

CGA—COUTO, GRAÇA E

Associados, Sociedade

ASSOCIADOS ADVOGADOS

ASSOCIADOS ADVOGADOS

ELECTROVISAO LDA

Mohamed Oulkhouir CHASSANY WATRELOT & ASSOCIÉS

Abderrahim Outass FONCTION LIBÉRALE

Yannick Poulain OIL ARGAN & OIL CACTUS BIO

Hassane Rahmoun ETUDE NOTARIALE HASSANE RAHMOUN

Morgane Saint-Jalmes Ghalia Sebti

AIT MANOS Farhat Smail

Rim Tazi

ADMINISTRATION DES DOUANES ET IMPÔTS INDIRECTS

Rachid Tahri ASSOCIATION DES FREIGHT FORWARDERS DU MAROC

Cathérine Taoudi SAFRAN ELECTRICAL & POWER

LPA-CGR AVOCATS

CHASSANY WATRELOT

ZNIBER AMINE NOTAIRE

CHASSANY WATRELOT

AUTORIDADE TRIBUTÁRIA

BOLLORÉ TRANSPORT &

LOGISTICS MOÇAMBIQUE

CÂMARA DOS DEPACHANTES

Kenza Yamani

& ASSOCIÉS

Amine Zniber

Meryem Zoubir

MOZAMBIOUE

DE MOÇAMBIQUE

ADUANEIROS DE

Amina Abdala

Soraia Abdula

SOCIEDADE DE

Karen Morais Alv

& ASSOCIADOS

Luís Antunes

Ana Babo

MOÇAMBIQUE (CDA)

TTA—SOCIEDADE DE

PLMJ LEGAL NETWORK

DESENVOLVIMENTO DO

PORTO DE MAPUTO (MPDC)

Florentina Virgílio Alberto

FLORENTINA V. ALBERTO-DESPACHANTE ADUANEIRA

VDA—VIEIRA DÉ ALMEIDA

Duarte Amaral da Cruz

MC&A-SOCIEDADE

DE ADVOGADOS RL

LUFTEC—TÉCNICAS

KPMG AUDITORES E

BANCO DE MOÇAMBIQUE

Gonçalo Barros Cardoso

GUILHERME DANIEL

& ASSOCIADOS

Ebrahim Bhikhá

I AWYFR

CONSULTORES SA

Samuel Banze

ELÉCTRICAS LDA

ADVOGADOS MEMBER OF

& ASSOCIÉS

Chris Brandt

BANK WINDHOFK

Stephanie Busch

Marjorie Claasen

BANK WINDHOEK LTD.

BANK WINDHOEK LTD.

Elvsia Brits

ENSAFRICA

Myra Craven

Carla da Silva

Marcha Erni

TRANSUNION

DEEDS OFFICE

Denis Hyman

PWC NAMIRIA

Gert Kandinda

Frank Köpplinger

Norbert Liebich

PTY ITD

Anneri Lück

PWC NAMIRIA

John Mandy

Marie Mandy

Memory Mbai

Ian McI aren

Johan Nel

Deidre Nels

FEDERATION

PWC NAMIBIA

Tim Parkhouse

Frank Sauerbach

Andre Swanenoel

& HOVEKA INC.

DR. WEDER, KAUTA

Hugo Van den Berg

DR. WEDER, KAUTA

LA & ASSOCIATES CHARTERED

NÉPAL ÉLECTRICITY AUTHORITY

PIONFER LAW ASSOCIATES

K.B. CHITRACAR & CO.

KOEP & PARTNERS

Nevadia van Zyl

& HOVEKA INC.

ACCOUNTANTS

Lokendra Ayer

Narayan Bajaj

Java Rai Bhandari

Pratistha Bhandari

Komal Chitracar

JKK AND ASSOCIATES

NFPAI

Lalit Arval

NAMIBIAN EMPLOYER'S

DELITSCHE GESELLSCHAFT

FÜR INTERNATIONALE

ZUSAMMENARBEIT (GIZ)

Prisca Mandimika

MMM CONSULTANCY

MMM CONSULTANCY

(NAMIBIA) PTY, LTD.

MINISTRY OF LAND REFORM

KPMG ADVISORY SERVICES

INVESTMENT TRUST COMPANY

INVESTMENT TRUST COMPANY

Ismeralda Hangue

Jerome John Gaya FISHER, QUARBY & PFEIFER

BANK WINDHOFK I TD

KÖPPLINGER BOLTMAN

TRANSWORI D CARGO

FNSAFRICA

CHRIS BRANDT & ASSOCIATES

Vanessa Fernandes CGA—COUTO, GRAÇA E ASSOCIADOS, SOCIEDADE DE ADVOGADOS

Telmo Ferreira CGA—COUTO, GRAÇA E ASSOCIADOS, SOCIEDADE DE ADVOGADOS

Maria Fatima Fonseca MAPUTO CITY COURT (COMMERCIAL CHAMBER)

Kheyser Gafur GAFUR, GOVAN & ASSOCIADOS—SOCIEDADE DE ADVOGADOS

Aline Gama Afonso GARP-CF GAMA AFONSO DESPACHANTE OFICIAL LDA

Tania Gemuce FLORENTINA V. ALBERTO— DESPACHANTE ADUANEIRA

Venâncio Victor Gonemoda LBH MOCAMBIQUE

Nipul K. Govan GAFUR, GOVAN & ASSOCIADOS—SOCIEDADE DE ADVOGADOS

Jorge Graça CGA—COUTO, GRAÇA E ASSOCIADOS, SOCIEDADE DE ADVOGADOS

Abdul Satar Hamid BDO MOZAMBIQUE

Zara Jamal JLA

Adriano João PWC MOZAMBIQUE

Francisco João Inroga ELECTRICIDADE DE MOÇAMBIQUE E.P.

Pais Juma CONSELHO MUNICIPAL DE MAPUTO

Katia Jussub CM&A—CARLOS MARTINS & ASSOCIADOS

Gimina Langa SAL & CALDEIRA, ADVOGADOS, LDA

Rui Loforte CGA—COUTO, GRAÇA E ASSOCIADOS, SOCIEDADE DE ADVOGADOS

Fernanda Lopes FL&A—FERNANDA LOPES & ASSOCIADOS ADVOGADOS

Mara Lopes HENRIQUES, ROCHA & ASSOCIADOS (MOZAMBIQUE LEGAL CIRCLE ADVOGADOS)

Osório Lucas SOCIEDADE DE DESENVOLVIMENTO DO PORTO DE MAPUTO (MPDC)

Eugénio Luis BANCO DE MOÇAMBIQUE

Rosario da Silva Macajo FLORENTINA V. ALBERTO— DESPACHANTE ADUANEIRA

Yussuf Mahomed KPMG AUDITORES E CONSULTORES SA

Isaac Mangue LBH MOÇAMBIQUE

Élia dos Reis Manhiça ÉLIA REIS LDA—DESPACHANTE ADUANEIRO Simeão Ernesto Manhiça GARP-CF GAMA AFONSO DESPACHANTE OFICIAL LDA

Crescencio Maposse ARCUS CONSULTORES LTDA

Duarte Marques da Cruz MC&A—SOCIEDADE DE ADVOGADOS RL

Vítor Marques da Cruz MC&A—SOCIEDADE DE ADVOGADOS RL

Stayleir Marroquim MARROQUIM, NKUTUMULA, MACIA & ASSOCIADOS— SOCIEDADE DE ADVOGADOS

Carlos Martins CM&A—CARLOS MARTINS & ASSOCIADOS

João Martins PWC MOZAMBIQUE

Tiago Martins TRANSITEX GLOBAL LOGISTICS OPERATIONS PTY. LTD.

João Mayer Moreira VDA—VIEIRA DE ALMEIDA & ASSOCIADOS

Ester Fátima Ngove Muchope MADALENA DOS ANJOS CHAMBUL—DESPACHANTE ADUANEIRA, LDA.

Junaide Mussa DIXON CHONGO & ASSOCIADOS DESPACHANTES ADUANEIROS LDA

Tejas Nataraj DP WORLD MAPUTO

Angelino Nhacalangue GARP-CF GAMA AFONSO DESPACHANTE OFICIAL LDA

llidio Nhamahango BDO MOZAMBIQUE Daisy Nogueira

CGA—COUTO, GRAÇA E ASSOCIADOS, SOCIEDADE DE ADVOGADOS

Joaquim Oliveira INTERTEK INTERNATIONAL LTD. Diana Ramalho SAI & CALDEIRA.

ADVOGADOS, LDA Mozer Rolando LBH MOCAMBIQUE

Tânia Santhim SAL & CALDEIRA

ADVOGADOS, LDA Xavier Sicanso FL&A—FERNANDA LOPES & ASSOCIADOS ADVOGADOS

Hector Sousa TIBA GROUP MOZAMBIQUE

Mário Sumburane J.FAIFE—DESPACHANTE ADUANEIRO

Acacio Tembe MOTT MACDONALD PDNA MOÇAMBIQUE, LDA

Cândido Timana RÖHLIG-GRINDROD MOCAMBIOUE LDA

Gabriel Timana RÖHLIG-GRINDROD MOCAMBIOUE LDA

Leonardo Uamusse ELECTRICIDADE DE MOCAMBIOUE E.P. Liana Utxavo MANICA FREIGHT SERVICES SARL

Cesar Vamos Ver SAL & CALDEIRA, ADVOGADOS, LDA Joaquim Vilanculos

SAL & CALDEIRA, ADVOGADOS, LDA

MYANMAR

AGX LOGISTICS MYANMAR CO. LTD. DEPARTMENT OF AGRICULTURAL LAND MANAGEMENT AND STATISTICS RÖDL & PARTNER CO. LTD. Mar Mar Aung DFDL Thida Aye DFDL

Kate Baillie LUCY WAYNE & ASSOCIATES LIMITED Jaime Casanova

DFDL Thomas Chan

Thomas Chan KPMG (ADVISORY) MYANMAR LTD.

Sher Hann Chua TILLEKE & GIBBINS MYANMAR LTD.

Paul Cornelius PRICEWATERHOUSECOOPERS MYANMAR CO. LTD.

Suk Peng Ding PRICEWATERHOUSECOOPERS MYANMAR CO. LTD.

William Greenlee

Henri-Frédéric Hibon DFDL

Daw Hlaing Maw Oo YANGON CITY DEVELOPMENT COMMITTEE

Ayush Jhunjhunwala ALLEN & GLEDHILL LLP

Lee Jun Yee ALLEN & GLEDHILL LLP

Nay Myo Myat Ko CARE FREIGHT SERVICES LTD.

U Nyein Kyaw RAJAH & TANN LLP

Alan Laichareonsup TILLEKE & GIBBINS

Tin Latt

San Lwin JLPW LEGAL SERVICES

Ahlonn Maung DFDI

Mvo Min

Ong Minn U. MYANMAR GLOBAL LAW FIRM

Cho Cho Myint

INTERACTIVÉ CO. LTD.

Mya Myint Zu DFDL

Win Naing

WIN & CHO LAW FIRM

Minn Naing Oo ALLEN & GLEDHILL LLP

Tin Nwe Soe SUPREME COURT OF THE UNION Geraldine Oh ZICO LAW MYANMAR LIMITED

Hla Oo GOOD BROTHERS MACHINERY CO. LTD. Nwe Oo

TILLEKE & GIBBINS MYANMAR LTD. Sebastian Pawlita

LINCOLN LEGAL SERVICES (MYANMAR) LTD. Mav Phvo Kin

MYANMAR GLOBAL LAW FIRM

Key Pwint Phoo Wai CARE EREIGHT SERVICES LTD.

Nada Songsasen TILLEKE & GIBBINS MYANMAR I.TD.

Priyank Srivastava

Phyo May Thaw PRICEWATERHOUSECOOPERS MYANMAR CO. LTD.

Yuwadee Theanngarm TILLEKE & GIBBINS MYANMAR LTD.

Danyel Thomson DFDL (THAILAND) LIMITED

Aung Thu Htoon ZEYA & ASSOCIATES CO. LTD.

Zaw Thura SUPREME COURT OF THE UNION

Zeya Thura Mon ZEYA & ASSOCIATES CO. LTD.

Thuzar Tin ZICO LAW MYANMAR LIMITED Lucy Wayne

LUCY WAYNE & ASSOCIATES LIMITED

Cho Cho Wynn

Ko Ko Ye' Lwin

Kyaw Ye Tun

Khin Zaw

NAMIBIA

Gino Absai

Joos Agenbach

Tiaan Bazuin

Adeline Beukes

STANDARD RANK

NAMIBIA LIMITED

Daneale C. Beukes ENGLING, STRITTER

Clifford Bezuidenhout

ENGLING, STRITTER

H.D. BOSSAU & CO.

& PARTNERS

& PARTNERS

Benita Blume

KOEP & PARTNERS

MINISTRY OF FINANCE

FILLS SHILFNGUDWA

ZEYA & ASSOCIATES CO. LTD.

KPMG ADVISORY SERVICES (NAMIBIA) PTY. LTD.

NAMIBIAN STOCK EXCHANGE

DFDL

Htut Khaung Win YANGON CITY DEVELOPMENT COMMITTEE

Zaw Win YANGON CITY DEVELOPMENT COMMITTEE BM Dhungana B&B ASSOCIATES— CORRESPONDENT OF RUSSELL BEDFORD INTERNATIONAL

Sarita Duwal JKK AND ASSOCIATES

Suraj Guragain LA & ASSOCIATES CHARTERED ACCOUNTANTS

Rabin K.C. CORPORATE LAW ASSOCIATES

Shreedhar Kapali

SHANGRI-LA FREIGHT PVT. LTD.

JKK AND ASSOCIATES Jagat Bahadur Khadka

NEPAL SHIPPING & AIR LOGISTICS PVT. LTD.

Gourish K. Kharel KTO INC.

Edward Koos

Tek Narayan Kunwar MAKWANPUR DISTRICT COURT

Amir Maharjan SAFE CONSULTING ARCHITECTS & ENGINEERS PVT. LTD.

Pradip Maharjan AGRO ENTERPRISE CENTRE (FNCCI)

Ashok Man Kapali SHANGRI-LA FREIGHT PVT. LTD.

Matrika Niraula NIRAULA LAW CHAMBER & CO.

Tilak Bikram Pandey PIONEER LAW ASSOCIATES

Usha Pandey PRADHAN, GHIMIRE & ASSOCIATES

Sewa Pathak Dev Raj Paudyal

UNIVERSITY OF SOUTHERN QUEENSLAND Sabana Poudel

PIONEER LAW ASSOCIATES Devendra Pradhan

PRADHAN, GHIMIRE & ASSOCIATES

Kusum Shrestha P. L. Shrestha EVERGREEN CARGO SERVICES PVT_ITD

Prashanna Shrestha PRADHAN, GHIMIRE & ASSOCIATES

Rajeshwor Shrestha SINHA VERMA LAW CONCERN

Sudheer Shrestha

Suman Lal Shrestha H.R. LOGISTIC PVT. LTD. Ram Chandra Subedi

APEX LAW CHAMBER Mahesh Kumar Thapa

SINHA VERMA LAW CONCERN

NETHERLANDS

ABN AMRO BANK NV Allen & Overy LLP

Joost Achterberg

Maarten Appels VAN DOORNE NV

Janine Bender KADASTER, LAND REGISTRATION & GEOGRAPHY Ruud Berndsen *LIANDER* Mieke Bestebreurtje *VAN DEN HERIK &*

VERHULST ADVOCATEN Reint Bolhuis AKD LAWYERS, CIVIL LAW

NOTARIES & TAX LAWYERS Matthijs Bolkenstein EVERSHEDS SUTHERLAND

NETHERLANDS BV Jurriën Boon

ALLARD ARCHITECTURE Roland Brandsma

PWC NETHERLANDS Ate Bremmer KENNEDY VAN DER LAAN

Mirjam de Blecourt

AMSTERDAM NV Margriet de Boer JUST LITIGATION

ADVOCATUUR BV Wyneke de Gelder PWC NETHERLANDS

Taco de Lange AKD LAWYERS, CIVIL LAW

NOTARIES & TAX LAWYERS Pete De Reeveur

ALLARD ARCHITECTURE Rolef de Weijs

HOUTHOFF BURUMA Marc Diepstraten

PWC NETHERLANDS Sharon Edoo EVERSHEDS SUTHERLAND

NETHERLANDS BV Frank Heijmann CUSTOMS ADMINISTRATION

OF THE NETHERLANDS Jan Hockx LEXENCE

Mick Hurks HÖCKER ADVOCATEN

Leon Kanters KPMG NETHERLANDS

llse Kersten BAKER MCKENZIE

AMSTERDAM NV Marcel Kettenis

PWC NETHERLANDS Edwin M.A.J. Kleefstra

STOLP+KAB ADVISEURS EN ACCOUNTANTS BV Lisa Kloot

LEEMAN VERHEIJDEN HUNTJENS ADVOCATEN

Andrej Kwitowski

AKADIS BV Lucas Lustermans EVERSHEDS SUTHERLAND NETHERLANDS BV

Danique Meijer HVK STEVENS LEGAL BV

Gert Mulder GROENTENFRUIT HUIS

Sharon Neven PWC NETHERLANDS

> Hugo Reumkens VAN DOORNE NV

Miranda Roijers-Melger PWC NETHERLANDS

Jan Willem Schenk HVK STEVENS LEGAL BV Maaike Sips PWC NETHERLANDS Liesbeth Slappendel TLN-FENEX

Manon Ultee PWC NETHERLANDS

Gert-Jan van Gijs VAT LOGISTICS (OCEAN FREIGHT) BV Toni van Hees

STIBBE Job van Hooff STIBBE

Jasper van Hulst HÖCKER ADVOCATEN

Wies van Kesteren DE BRAUW BLACKSTONE WESTBROEK

IJsbrand Van Straten STIBBE

Vanessa Vijn STICHTING BUREAU KREDIET REGISTRATIE

Jacques Vos KADASTER, LAND REGISTRATION & GEOGRAPHY

Reinout Vriesendorp DE BRAUW BLACKSTONE WESTBROEK

Stephan Westera LEXENCE

Marcel Willems

Bianco Witjes

Christiaan Zijderveld HOUTHOFF BURUMA

NEW ZEALAND

INLAND REVENUE DEPARTMENT Mo Al Obaidi HESKETH HENRY LAWYERS Wendy Maree Alexander SMITH AND PARTNERS

Tim Allen WEBB HENDERSON

Stuart Baxter EQUIFAX

Michael Brosnahan MINISTRY OF BUSINESS, INNOVATION & EMPLOYMENT

Daniel Brunt NEW ZEALAND CUSTOMS SERVICE

Paul Chambers ANDERSON CREAGH LAI LIMITED

Philip Coombe PANALPINA WORLD TRANSPORT LLP

Robyn Cox MINISTRY OF BUSINESS, INNOVATION & EMPLOYMENT

George Culver PWC NEW ZEALAND

Matthew Curtis BRANZ

Matthew Davie BELL GULLY

Cory Dixon PWC NEW ZEALAND

Igor Drinkovic MINTER ELLISON RUDD WATTS Ashton Dunn ASTECH ELECTRICAL LTD.

Jonathan Embling MINTER ELLISON RUDD WATTS Samantha Aguilar

ARIASIAW

Bernardo Arauz

Alfredo Artiles

Soledad Balladares

LATIN ALLIANCE

Rodríguez

ACZĂLAW

Yaser Bonilla

BAUTRANS & LOGISTICS

Guillermo Areas Cabrera

SUPERINTENDENCIA DE BANCOS

Ana Carolina Baquero Urroz

Flavio Andrés Berríos Zepeda

MULTICONSULT & CIA LTDA

BUFETE JURIDICO OBREGON

MOLINA Y ASOCIADOS

Orlando Cardoza

Y ASOCIADOS

Juan Carvaial

PRONICARÁGUA

Diana Fonseca

Luis Fuentes Balladares

GARCÍA & BODÁN

PRONICARAGUA

Federico Gurdian

GARCÍA & BODÁN

Eduardo Gutierrez

Gerardo Hernandez

CONSORTIUM LEGAL

Rodrigo Ibarra Rodney

ΡΑCΗΕCΟ COTO

ARIAS LAW

Mvriam Jarquín

Eduardo Lacayo

IPRA-CINDER

TRANSLINION

Tiffany Lam

WHITE & CASE

Ramon Lopez

González

ARIAS LAW

ARIASLAW

PWC NICARAGUA

Sara Mayorga Díaz

GARCÍA & BODÁN

GARCÍA & RODÁN

Xiomara Mena

CENTRAL LAW

CETREX

Leonardo José Maldonado

Maria Ofelia Medina Cortéz

Jose Ivan Meija Miranda

Soraya Montoya Herrera

Jeanethe Morales Núñez

SUPERINTENDENCIA DE BANCOS

MOLINA & ASOCIADOS

Sequeira

ARIAS LAW

ARQUITECTURA FUENTES

Kassandra Gómez Pineda

Maryeling Suyen Guevara

Terencio Garcia Montenegro

ARIAS LAW

Minerva Adriana Bellorín

Tórres CETREX

RDGROU

KPMG

LATAMLEX NICARAGUA

Yara Valesia Alemán Sequeira

Cristhian Julissa Altamirano

Alexandra Flaus WEBB HENDERSON Michael Gartshore

WEBB HENDERSON

BELL GULLY

Lucy Harris

James Hawes

Tony Gault PWC NEW ZEALAND

Syvaie Ghamry MINTER ELLISON RUDD WATTS

Craig Harris LAND INFORMATION NEW ZEALAND

SIMPSON GRIERSON,

SIMPSON GRIERSON,

Matthew Kersey

Samantha Knott

Michael Langdon

Annaliese McIntyre

WEBB HENDERSÓN

INTERNATIONAL LTD.

SIMPSON GRIERSON,

LAND INFORMATION

MEMBER OF LEX MUNDI

MINTER FLUSON RUDD WATTS

MINTER ELLISON RUDD WATTS

AUCKLAND CITY COUNCIL

Andrew Minturn

QUALTECH

Phillipa Muir

Robert Muir

NEW ZEALAND

Mihai Pascariu

Marcus Playle

David Quigg

Peter Smith

Ben Upton

Simon Vannini

NICARAGUA

CARRION CRUZ

CETREX

CMA CGM

CONSTRUCCIONES

Guillermo Abella

Jordan Yates

RUSSELL MCVEAGH

QUIGG PARTNERS

Silvana Schenone

Andrew Tetzlaff

SIMPSON GRIERSON,

SIMPSON GRIERSON,

PWC NEW ZEALAND

DE AGENTES NAVIERAS

ASOCIACIÓN NICARAGÜENSE

ESTUDIO JURÍDICO ADUANERO

Ana Victoria Abea Gómez

MEMBER OF LEX MUNDI

MEMBER OF LEX MUNDI

SMITH AND PARTNERS

Jose Paul

Kate Lane

RUSSELL MCVEAGH

RUSSELL MCVEAGH

MINTER ELLISON RUDD WATTS

MINTER ELLISON RUDD WATTS

MEMBER OF LEX MUNDI

MEMBER OF LEX MUNDI

ACKNOWLEDGMENTS 273

Iwilade Akintayo

Bukola Akinwonmi

OLANIWUN AJAYI LP

Akinkunmi Akinwunmi

CHRIS OGUNBANJO LP

Jesuloba Akinyele

Soji Akinyele

Jamiu Akolade

Folake Alabi

OLANIWUN AJAYI LP

ADCAX NOMINEES LTD.

OLANIWUN AJAYI LP

OLANIŴUN AJAYI LP

AKANBI & WIGWE LEGAL

BÁNWO & IGHODALO

ALUKO & OYEBODE

CORPORATE AFFAIRS

Usman Alivu Mahmud

TEMPLARS LAW OFFICE

AKANBI & WIGWE LEGAL

NIGERIAN COMMUNICATIONS

Al-Amin Alivu

COMMISSION

COMMISSION

Chioma Amadi

PRACTITIONERS

Francis Amadi

COMMISSION

Michael Amadi

AEC LEGAL

CORPORATE AFFAIRS

OLANIWUN AJAYI LP

Joshua Amusan-Giwa

ÉLEX LEGAL PRACTITIONERS

Frances Anaekwe

& ARRITRATORS

IKEYI & ARIFAYAN

Oluseye Arowolo

Richard Arowolo

Olalekan Ashas

Zion Athora

FΥ

MATRIX SOLICITORS

Ebunoluwa Awosika

Kavode Awovo

Ffe Awure

IKEYI & ARIFAYAN

OAKWELL PARTNERS

Anthony Ayalogu NIGERIAN CUSTOMS

Adetola Ayanru

Adenivi Avodele

Olusola Ayodele

CONSULTATIVE

SPA AJIBADE & CO

SPA AJIBADE & CO.

NIGERIA ÉMPLOYERS

ASSOCIATION (NECA)

AJUMOGOBIA & OKEKE

PERCHSTONE & GRAEYS

Popoola Atilola Omosanya

LATEEF O. FAGBEMI SAN & CO.

DELOÍTTE

Mayowa Arokodare

THÉ LAW CREST LLP

Sola Arifayan

Bologi Alli

Temidavo Alade

Ezinne Alaiemba

PRACTITIONERS

Toyosi Alasi

loke Aliu

OFFICE OF THE VICE PRESIDENT

KUSAMOTU & KUSAMOTU

Tania Muñoz *KPMG* Luis Murillo

REX CARGO NICARAGUA SA Dania Navarrete

GARCÍA & BODÁN Jose René Orúe Cruz

Silvio Guillermo Otero Quiroz GLOBALTRANS INTERNACIONAL

Ivania Lucía Paguaga Cuadra ARIAS LAW

Rosa Catalina Pérez Montero ARIAS LAW

Alonso Porras PACHECO COTO

Olga Renee Torres LATIN ALLIANCE

Yader Oswaldo Reyes Membreno GRUPO VESTA

Erwin Rodriguez PWC NICARAGUA

Patricia Rodríguez MULTICONSULT & CIA LTDA

Paúl Rodríguez GARCÍA & BODÁN

Alfonso José Sandino Granera CONSORTIUM LEGAL

Naimeh Suárez BUFETE JURIDICO OBREGON Y ASOCIADOS

Rodrigo Taboada CONSORTIUM LEGAL

Carlos Taboada Rodríguez CONSORTIUM LEGAL

Diógenes Velásquez V. ACZALAW

Carlos Zarruk PRONICARAGUA

NIGER

BCEAO CREDITINEO VOLO

FIDUCIAIRE CONSEILS ET AUDIT

MINISTÈRE DE L'ENERGIE

PROJET SÉCURITÉ DES INSTALLATIONS ELECTRIQUES INTÉRIEURES AU NIGER (SIEIN)

Kassoum Abarry VILLE DE NIAMEY

Harouna Soungaize Abdoul Razak MAISON DE

L'ENTREPRISE NIGER

Daouda Adamou OFFICE NOTARIAL AHD

Sidi Sanoussi Baba Sidi CABINET D'AVOCATS SOUNA-COULIBALY

Issouf Baco SOCIÉTÉ NIGÉRIENNE DE TRANSIT (NITRA)

Moussa Bola PROJET DE DÉVELOPEMENT DES EXPORTATIONS DES MARCHÉS AGRO-SYLVO-PASTORAUX (PRODEX)

Amadou Boukar CELLULE D'ANALYSE DES POLITIQUES PUBLIQUES ET SUIVI DE L'ACTION GOUVERNEMENTALE Mohamed Amadou Boukar ETUDE DE MAÎTRE MOHAMED AMADOU BOUKAR

Moustapha Boukari CABINET BOUKARI

> Moussa Coulibaly CABINET D'AVOCATS SOUNA-COULIBALY

Moussa Dantia MAISON DE L'ENTREPRISE NIGER

Abdou Djando FMTEF

Mai Moussa Elhadji Basshir Tribunal de Grande INSTANCE HORS CLASSE DE NIAMEY

Boureïma Fodi CABINET D'AVOCATS SOUNA-COULIBALY

Abder Rhamane Halidou Abdoulaye CHAMBRE NATIONALE DES NOTAIRES DU NIGER

Souley Hammi Illiassou CABINET KOUAOVI

Abdou Hima PROJET DE DÉVELOPEMENT DES EXPORTATIONS DES MARCHÉS AGRO-SYLVO-PASTORAUX (PRODEX)

Diori Maïmouna Idi Malé LAITIÈRE DU SAHEL SARL

Ali Idrissa Sounna TOUTELEC NIGER SA Aboubacar Iro

Moustapha Issaka Wakasso DIRECTION GÉNÉRAL DES IMPÔTS

Boube Issouf NEGOCE INTERNATIONAL NIGER

Elh. Moustapha Kadri SAFIE/NIGER OIGNON IMPORT—EXPORT

Bernar-Oliver Kouaovi *CABINET KOUAOVI* Boubacar Nouhou Maiga

ENGE Barhoumi Maliki

CHAMBRE DE COMMERCE ET D'INDUSTRIE DU NIGER

Aly Mamadou Ousmane MINISTÈRE DU COMMERCE ET DE LA PROMOTION

DU SECTEUR PRIVÉ Sabiou Mamane Naissa TRIBUNAL DE COMMERCE DE NIAMEY

Mamane Sani Manane BUREAU D'ETUDES BALA & HIMO

Ali Moctar CHAMBRE DES NOTAIRES DU NIGER

Sadou Mounkaila HASKÉ SOLAIRE

Yayé Mounkaïla CABINET D'AVOCATS MOUNKAILA-NIANDOU

Ibrahim Mounouni BUREAU D'ETUDES BALA & HIMO

Daouda Moussa CHAMBRE DE COMMERCE ET D'INDUSTRIE DU NIGER Arielle Razafimahefa JOHN W. FFOOKS & CO. Ousseini Zika Saidou

DIRECTION DE FISCALITE FONCIERE ET CADASTRALE Harouna Saidou Yaye

OFFICE NOTARIAL AHD Abdou Moussa Sanoussi ENGE

Idrissa Tchernaka SCPA LBTI & PARTNERS

Wouro Yahia SCPA LBTI & PARTNERS

Tinni Younoussa BATE INTERNATIONAL

Djibrilla Ali Zourkaleïni Maïga SONGHOY ARTS

NIGERIA

NIGERIAN MARITIME ADMINISTRATION & SAFETY AGENCY Patrick Abah LATEEF O. FAGBEMI SAN & CO.

ljeoma Abalogu GBENGA BIOBAKU & CO.

Lateefah Abdulkareem LATEEF O. FAGBEMI SAN & CO.

Bala Abdullahi BANK OF AGRICULTURE

Fariha Abdullahi DIKKO AND MAHMOUD SOLICITORS AND ADVOCATES Mohammed K. Abdulsalam GITRAS LTD.

Innocent Abidoye NNENNA EJEKAM ASSOCIATES

Michael Abiiba BANWO & IGHODALO

Lemea Abina PRIMERA AFRICA LEGAL

> Oluseyi Abiodun Akinwunmi AKINWUNMI & BUSARI LEGAL PRACTITIONERS

Theophilus Abolarin AKINWUNMI & BUSARI LEGAL PRACTITIONERS

Zainab Abolarin CRC CREDIT BUREAU LIMITED

Faith Aboyeji BABALAKIN & CO.

Alhaji Garba Abubakar CORPORATE AFFAIRS COMMISSION

Akinbiyi Abudu *EY*

Peter Adaji CORPORATE AFFAIRS COMMISSION

Bashir H. Adamu DESIGN PLUS

Oluwatomiwa Adedayo-Salau AKINWUNMI & BUSARI LEGAL PRACTITIONERS

Busayo Adedeji BLOOMFIELD LAW PRACTICE Opeyemi Adediran

ALIANT LAW

Joseph Adegbite NIGERIAN PORTS AUTHORITY

Kunle Adegbite CANAAN SOLICITORS

Olabode Adegoke BLOOMFIELD LAW PRACTICE Steve Adehi STEVE ADEHI AND CO. Olufunke Adekoya

ÆLEX LEGAL PRACTITIONERS & ARBITRATORS

Adetola Adeleke CROWNCOURT ATTORNEYS

Green Ademola OLAM NIGERIA

Esther Adeniji BANWO & IGHODALO

Ademola Adesalu CRC CREDIT BUREAU LIMITED

Taiwo Adeshina JACKSON, ETTI & EDU

Adedayo Adesina OYEWOLE & ADESINA

Tosin Adesina KPMG

Adebayo Adetomiwa MATRIX SOLICITORS

Mary Adey DIKKO AND MAHMOUD SOLICITORS AND ADVOCATES

Agbolade Adeyemi UDO UDOMA & BELO-OSAGIE Oluwatodimu Adeyemi

PRIMERA AFRICA LEGAL

LOGISTIO XPEDITORS LIMITED

FIRST BANK NIGERIA LIMITED

UDO UDOMA & RELO-OSAGIE

ALLIANCE LAW FIRM

Omolaja Agboke

Daniel Agbor

Shuaheeb Agoro

Tokunbo Agoro

Matina Aguocha

RABALAKIN & CO

Nasir Ahmad

JAIYE AGORO & CO.

Omoede Agbontaen

OLAJIDE OYEWOLE LLP

LAND BUREAU-LAGOS

IBRAHIM M. BOYI & CO

Oluwatoyin Aiyepola

JACKSON, ETTÍ & EDU

Michael Ajaegbo

KUNLE AJAGBE

Temidayo Ajayi

SOLICITORS

ALLIANCE LAW FIRM

DETAIL COMMERCIAL

Babatunde Ajibade

SPA AJIBADE & CO.

Odein Ajumogobia

Blessing Ajunwo

Ahmed Akanbi

PRACTITIONERS

Azeez Akande

ALIANT LAW

ALLIANCE LAW FIRM

AJUMOGOBIA & OKEKE

AKANBI & WIGWE LEGAL

JACKSON, ETTI & EDU

Olabimpe Akande

Ayodeji Akindeire

PÉRCHSTONE & GRAEYS

Olayinka Ajose

AEĆ LEGAĹ

PERCHSTONE & GRAEYS

Albert Adu

Nosa Afe

OreOluwa Ayodele OLANIWUN ÁJAYI LP

Lady Azuka Azinge CORPORATE AFFAIRS COMMISSION

Seth Azubuike PERCHSTONE & GRAEYS

Tomilehin Babafemi G. ELIAS & CO. SOLICITORS AND ADVOCATES

Clare Bako STEVE ADEHI AND CO.

Modupe Balogun JACKSON, ETTI & EDU

Kofoworola Bamgbose ÉLEX LEGAL PRACTITIONERS & ARRITRATORS

Toyin Bashir OFFICE OF THE VICE PRESIDENT

Risikat Bukola Bello MINISTRY OF PHYSICAL PLANNING AND URBAN DEVELOPMENT

Betty Biayeibo PUNUKA ATTORNEYS & SOLICITORS

Oladeji Bodunwa DELOÍTTE

Ibidolapo Bolu SPA AJIBADE & CO.

Temitayol Bukoye G. ELIAS & CO. SOLICITORS AND ADVOCATES

Cephas Caleb ALUKO & OYEBODE

Afolabi Caxton-Martins ADCAX NOMINEES LTD.

Mercy Chibuike-Iheama CENTRE FOR MANAGEMENT DEVELOPMENT (CMD)

Chukwuemeka Chime PWC NIGERIA

Victor Chimezie RATIO LEGAL PRACTITIONERS

Ukata Christian AFRIGLOBE SHIPPING LINES LTD.

Chukwunedum Orabueze UDO UDOMA & BELO-OSAGIE

Abimbola Claudius-Akinyemi MINISTRY OF PHYSICAL PLANNING AND URBAN DEVELOPMENT

David Coker SKB LOGISTICS

Adekunmi da-Silva MATRIX SOLICITORS

Obinna Dike ALLIANCE LAW FIRM

Rebecca Dokun Damilola Durosimi-Etti

OLANIWUN AJAYI LP Colin Egemonye GOLDSMITHS SOLICITORS

Osaro Eghobamien S.A.N. PERCHSTONE & GRAFYS

Ovindamola Fhiwere UDO UDOMA & BELO-OSAGIE

Chiazor Ejekam NNENNA EJEKAM ASSOCIATES

Nnenna Ejekam NNENNA ÉJEKAM ASSOCIATES

Offiong Ekpenyong

CENTRAL BANK OF NIGERIA

Tunde Ekundayo GIANT VIEWS PLUS Makbul Elahi

KANO DISTRIBUTION ELECTRICITY COMPANY Theophilus I. Emuwa

ÆLEX LEGAL PRACTITIONERS & ARRITRATORS

Kenneth Frikume PWC NIGERIA

Hosanna Esene TRLP LAW

Samuel Etuk **1ST ATTORNEYS**

Ekiomado Ewere-Isaiah JACKSON, ETTI & EDU Simisola Eyisanmi

CHRIS OGUNBANIO I P Nosike Ezebo

IKEYI & ARIFAYAN Chijioke Ezeibe

AINA BLANKSON LP Anse Agu Ezetah

CHIEF LAW AGU EZETAH & CO.

Kenechi Ezezika IKFYI & ARIFAYAN

Violet Ezirike AINA BLANKSON LP

Lateef O. Fagberni San LATEEF O. FAGBEMI SAN & CO.

Babatunde Fagbohunlu ALUKO & OYEBODE

Olufunke Fawehinmi OLAJIDE OYEWOLE LLP

Olubunmi Favokun ALUKO & OYFBODF

Augustine Fischer APM TERMINALS

Fatai Folarin DFI OITTE

Bolaji Gabari SPA AJIBADE & CO.

Lionel Garrick FORTELEGAL PARTNERS

Adejoke A. Gbenro ADÉBANKE ADEOLA & CO

Akalonu Gertrude Uzochikwa CORPORATE AFFAIRS COMMISSION

Temitope Giwa OLANIWUN AJAYI LP

Osayaba Giwa-Osagie GIWA-OSAGIE & CO.

Zainab Gobir FEDERAL INLAND REVENUE SERVICE

Zainab Halliru

DIKKO AND MAHMOUD SOLICITORS AND ADVOCATES Amira Hamisu DIKKO AND MAHMOUD SOLICITORS AND ADVOCATES

Ibrahim Hashim ELECTROMECH PRIME

UTILITY RESOURCES LTD. Akeem Hassan

FIRST BANK NIGERIA LIMITED Sani Khalil Ibrahim ARCHITECTURAL SERVICES AND DEVELOPMENT CONSULTANTS

Tokunbo Ibrahim PWC NIGERIA

Yakubu Othman Ibrahim JONATHAN OLUBI & CO.

Joseph Idiong ASSOCIATION OF NIGERIAN EXPORTERS

Maymunah Idris FEDERAL MINISTRY OF JUSTICE Anjola Ige

OLANIWUN AJAYI LP Williams Iheme

> AINA BLANKSON LP Chidinma Ihemedu ALLIANCE LAW FIRM

Lawal Ijaodola G. ELIÁS & CO. SOLICITORS AND ADVOCATES

ljeoma Nwala UDO UDOMA & BELO-OSAGIE Oluwabukola li

SPA AJIBADE & CO. Nduka Ikeyi

IKEYI & ARIFAYAN Femi David Ikotun

ZIONGATE CHAMERS Ebelechukwu Ikpeoyi BLOOMFIELD LAW PRACTICE

Ifedolapo Ilesanmi

KUSAMOTU & KUSAMOTU Ifedavo Iroche

PERCHSTONE & GRAEYS Kemfon Josephneke

1ST ATTORNEYS

Tosin Kalegha PERCHSTONE & GRAEYS

Paul Kalejaiye KUSAMOTU & KUSAMOTU

Olufunmbi Kehinde **ÆLEX LEGAL PRACTITIONERS** & ARBITRATORS

Dolapo Kokuvi DETAIL COMMERCIAL SOLICITORS

Olupeiu Kolaio MATRIX SOLICITORS

Babatunde Kolawole HLB Z.O. OSOSANYA & CO.

Adamu Kudu FEDERAL INLAND REVENUE SERVICE

Malandi Umar Kura KANO STATE BUREAU FOR LAND MANAGEMENT

Ayodele Kusamotu Кизамоти & Кизамоти

Folabi Kuti PERCHSTONE & GRAEYS

Alhassan L. Alhassan HOPF ATTORNEYS

Abubakar Ladi Dahiru CORPORATE AFFAIRS COMMISSION

Hadiyah Lawal ALIANT LAW

> Usman Lawan Bello H.H. KARKASARA & CO.

Salman Lugman CORPORATE AFFAIRS COMMISSION

Obinna Maduako OLANIWUN AJAYI LP

Abubakar Mahmoud DIKKO AND MAHMOUD SOLICITORS AND ADVOCATES

Bello Mahmud CORPORATE AFFAIRS COMMISSION

Muhammad Mainassara CENTRAL BANK OF NIGERIA Oghogho Makinde

Jumoke Oduwole

Ugonna Ogbuagu

& ARBITRATORS

Ozofu Ogiemudia

DELOITTE

Kunle Ogunbamowo

Abimbola Ogunbanjo

CHRIS OGUNBANJO LP

Ifeoluwa Ogunbufunmi

PERCHSTONE & GRAEYS

Avokunle Ogundipe

Yvonne Ogunoiki

IKEYI & ARIFAYAN

Adebola Ogunsanya

OLANIWUN AJAYI LP

ALUKO & OYEBODE

OLANIWUN AJAYI LP

Orevaoghene Oiuh

ALLIKO & OYFRODE

Chudi Ojukwu

Mercy Ojukwu

Chinvere Okafor

AND ADVOCATES

Ikenna Okafor

Rashidat Okafor

Emeka Okekeze

Aisha Okeshola

Toritseių Okitikni

Nseobong Okon

1ST ATTORNEYS

INFRASTRUCTURF

CONSULTING PARTNERSHIP

CENTRAL BANK OF NIGERIA

G. ELIAS & CO. SOLICITORS

PERCHSTONE & GRAEYS

STEVE ADEHI AND CO.

TALAL ARLI GHAZALEH

CONSULTANTS LIMITED

BANWO & IGHODALO

DELE OLANIYAN & CO.

Ngo-Martins Okonmah

Chukwuma Okoroafor

ASSOCIATED ATTORNEY

Oluwatosin Okunrinboye

AJUMOGOBIA & OKEKĖ

Michelle Okwusogu

Stephen Ola Jagun

JAĠUN ASSOCIĂTES

Adetola Olafimihan

ÁLLIANCE LAW FIRM

Olusegun Olaiya

Moshood Olajide

PERCHSTONE & GRAEYS

ATUKO & OYEBODE

SOLOLA & AKPANA

Eze Okorocha

Taiwo Okunade

DFI OITTE

KPMG

Ayo Olaifa

AEC LEGAL

PWC NIGERIA

Oladimeji Ojo

Cindy Ojogbo

OFFICE OF THE VICE PRESIDENT

OFFICE OF THE VICE PRESIDENT

ÉLEX LEGAL PRACTITIONERS

UDO UDOMA & BELO-OSAGIE

UDO UDOMA & BELO-OSAGIE

Anita Omonuwa Ogbalu

TEMPLARS LAW OFFICE

Godson Ogheneochuko

ALUKO & OYEBODE Kolawole Mayomi SPA AJIBADE & CO.

Tosanbami Mene-Afejuku AKANBI & WIGWE LEGAL PRACTITIONERS

Amjad Mohammad

GALADIMA & CO.

Felicia Mosuro

Bashir Mudi

Ismail Muftau

Victor Munis

Haliru Musia

Olatunii Muritala

THE LAW CREST LLP

Abdulsalam Musbau

CORPORATE AFFAIRS

Oluwatoyin Nathaniel

AND ADVOCATES

Ugochi Ndebbio KPMG

COMMISSION

Uche Nwabudike

ALSEC NOMINEES LIMITED

FEDERAL MINISTRY OF JUSTICE

Chioma Nwachukwu

AINA BLANKSON LF

Ifunanya Nwajagu

Victor Nwakasi

& ASSOCIATES

OLISA AGBAKOBA

Kiadum Nwakoh

Obinna Nwankwo

Yeye Nwidaa

Patrick Nzeh

Chikwerem Obi

REGULATORY

V. Uche Obi

NIGERIAN ELECTRICITY

COMMISSION (NERC)

ALLIANCE LAW FIRM

JUDE & PARTNERS

Nnamdi Obinwa

Chisom Obiokoye

Onyinye Odionye

Chiiioke Odo

DELOITTE

Abutu Odu

PERCHSTONE & GRAEYS

Debbie N. Obodoukwu

OLAJIDE OYEWOLE LLP

OFFICE OF THE VICE PRESIDENT

FIRST BANK NIGERIA LIMITED

KPMG

Jude Oboh

Anigbogu Obinna Jude

DEL OITTE

PRIMERA AFRICA LEGAL

CENTRAL BANK OF NIGERIA

Justine Nidiya CORPORATE AFFAIRS

G. ELIAS & CO. SOLICITORS

M.A. ABDULSALAM & CO.

TRLP LAW

AMJAD MOHAMMAD

ADCAX NOMINEES LTD.

KANO URBAN PLANNING

AUTHORITY (KNUPDA)

JACKSON, ETTI & EDU

AND DEVELOPMENT

Lanre Olaoluwa MATRIX SOLICITORS

Olayimika Olasewere SPA AJIBADE & CO.

Jide Olasite MATRIX SOLICITORS

Musa Olasupo CENTRAL BANK OF NIGERIA

Eniola Olatunji *ADEKUNLE OMOTOLA & CO.* Ebele Oliko

BABALAKIN & CO.

Kunle Olley FEDERAL INLAND REVENUE SERVICE

Funmilayo Olofintuyi KUSAMOTU & KUSAMOTU Ajibola Olomola

KPMG

Afolasade Olowe JACKSON, ETTI & EDU

Yomi Olugbenro

Christina Olusile KPMG

Olufunke Olutoye ALUKO & OYEBODE

Peter Oluwafemi

Temitope Oluwasemilore

Tolulope Omidiji PWC NIGERIA

Bayo Omole MATRIX SOLICITORS

David Omoleye KANO DISTRIBUTION ELECTRICITY COMPANY

Oluwatunmise Omotoyinbo OLANIWUN AJAYI LP

Ekundayo Onajobi UDO UDOMA & BELO-OSAGIE

Adefunke Onakoya AKINWUNMI & BUSARI LEGAL PRACTITIONERS

Kate Onianwa AJUMOGOBIA & OKEKE

Gabriel Onojason ALLIANCE LAW FIRM

Joseph Onugwu OLISA AGBAKOBA & ASSOCIATES

Fred Onuobia G. ELIAS & CO. SOLICITORS AND ADVOCATES

Ogechi Onuoha OLAJIDE OYEWOLE LLP

Nnamdi Oragwu PUNUKA ATTORNEYS & SOLICITORS

Benedict Oregbemhe SPA AJIBADE & CO.

Tunde Osasona WHITESTONE WORLDWIDE LTD.

Tiwalola Osazuwa ÆLEX LEGAL PRACTITIONERS & ARBITRATORS

Gbemisola Osibo TUNDE & ADISA LEGAL PRACTITIONERS

Olufunmilayo Osifuye LAGOS STATE PHYSICAL PLANNING & DEVELOPMENT AUTHORITY Ope Osinbubi SHEARMAN & STERLING LLP Olufemi Ososanya HLB Z.O. OSOSANYA & CO.

Noah Osu OFFICE OF THE VICE PRESIDENT

Patrick Osu AJUMOGOBIA & OKEKE Adeola Sunmola

Olufemi Sunmonu

ALIANT LAW

Eresi Uche

ljeoma Uche

KPMG

Rafiu Sunmonu

DELMORE ENGINEERING

Tokunbo Adewale Toriola

TEMPLARS LAW OFFICE

Uchenna Udechukwu

OYEWOLE & ADESINA

Anthony Udenze

Kelechi Ugbeva

BÁBALAKIN & CO.

JULEX ASSOCIATES

Aniekan Ukpanah

Amala Umeike

Jideofor Ukachukwu

JACKSON, ETTI & EDU

Okechukwu Umemuo

THE LAW CREST LLP

Adamu M. Usman

Ezinwanyi Uwa

Febuk Uya

AFC LEGAL

David Uzosike

Fhere Uzum

Bhagu Vasnani

Uche Wigwe

PRACTITIONERS

PRIMLAKS NIG LTD.

Uzoamaka Wemambu STANBIC IBTC BANK LTD.

AKANBI & WIGWE LEGAL

KAMALUDDEEN YAHAYA & CO.

Kamaluddeen Yahaya

F.O. AKINRELE & CO.

Orii Uka

NIGERIAN CUSTOMS

BLACKWOOD AND STONE LP

UDO UDOMA & BELO-OSAGIE

LATEEF Ó. FAGBEMI SAN & CO.

OFFICE OF THE VICE PRESIDENT

UDO UDOMA & BELO-OSAGIE

ARMAIARO NIGERIA LIMITED

AND CONSTRUCTION

COMPANY LIMITED

UDO UDOMA & BELO-OSAGIE

Vera Osuji CREDIT REGISTRY SERVICES (CREDIT BUREAU) PLC

Davidson Oturu ÆLEX LEGAL PRACTITIONERS & ARBITRATORS

Olajumoke Oyebode PWC NIGERIA

Taiwo Oyedele PWC NIGERIA

Damilola Oyelade PERCHSTONE & GRAEYS

Abiodun Oyeledun DETAIL COMMERCIAL

SOLICITORS Bukola Oyeneyin AKANBI & WIGWE LEGAL

PRACTITIONERS Olubukola Oyerinde PWC NIGERIA

Ayo Oyewole CREDIT REGISTRY SERVICES (CREDIT BUREAU) PLC Patrick Oyong FEDERAL MINISTRY OF JUSTICE Deborah Patrick-Akhaba GOLDSMITHS SOLICITORS

Moses Pila TEMPLARS LAW OFFICE

Olajumoke Popoola OFFICE OF THE VICE PRESIDENT Tunde Popoola

CRC CREDIT BUREAU LIMITED

Moshood Quadri ÆLEX LEGAL PRACTITIONERS & ARBITRATORS

Samuel Salako OLAJIDE OYEWOLE LLP

Kofo Salam-Alada CENTRAL BANK OF NIGERIA

EKO ELECTRICITY

DISTRIBUTION PLC

Yewande Senbore

Eric Sesu

PWC NIGERIA

OLANIWUN AJAYI LP

Jameelah Sharrieff-Ayedun

CREDIT REGISTRY SERVICES

UDO UDOMA & BELO-OSAGIE

LAND SERVICES DIRECTORATE

Umar Sulaiman Muhammad

(CREDIT BUREAU) PLC

Taofeek 'Bola Shittu

IKEYI & ARIFAYAN

Christine Sijuwade

Olugbenga Sodipo

Similoluwa Somuyiwa

GENERATION CONSULT

OLANIWUN AJAYI LP

STRONG GOALS

IKEYI & ARIFAYAN

Serifat Solebo

Sheriff Salami CRC CREDIT BUREAU LIMITED Ashok Saraf

Samuel Yisa *KPMG*

Isma'ila M. Zakari *AHMED ZAKARI & CO.* Maria Zubairu

KANO URBAN PLANNING AND DEVELOPMENT AUTHORITY (KNUPDA)

NORWAY

NORWEGIAN BUILDING AUTHORITY

Nanette Arvesen ADVOKATFIRMAET THOMMESSEN AS

Frederik Astrup Borch FRICK LANGSETH ADVOKATFIRMA DA

Jan L. Backer WIKBORG REIN ADVOKATFIRMA AS

Eli Beck Nilsen PWC NORWAY Stig Berge ADVOKATFIRMAET THOMMESSEN AS

Elin Bergman MENON ECONOMICS

John Ole Bjørnerud *HAFSLUND*

Ingrid Fladberg Brucker ADVOKATFIRMA SIMONSEN VOGT WIIG

Tron Dalheim ARNTZEN DE BESCHE ADVOKATFIRMA AS

Lars Davidsen HAFSLUND

Lill Egeland ADVOKATFIRMA SIMONSEN VOGT WIIG

Knut Ekern PWC NORWAY

Turid Ellingsen STATENS KARTVERK Marius Gisvold

WIKBORG REIN ADVOKATFIRMA AS

Gjermund Grimsby MENON ECONOMICS

Leo A. Grünfeld MENON ECONOMICS

Jarand Gule YARA INTERNATIONAL ASA

Solfrid Brænd Haaskjold ARNTZEN DE BESCHE ADVOKATFIRMA AS

Johan Astrup Heber WIKBORG REIN ADVOKATFIRMA AS

Heidi Holmelin ADVOKATFIRMAET SELMER DA

Odd Hylland PWC NORWAY

Anette Istre ADVOKATFIRMA SIMONSEN VOGT WIIG

Kyrre Width Kielland ADVOKATFIRMAET RÆDER AS

Jarle Kjelingtveit UNIL AS Eirin Kogstad

ARNTZEN DE BESCHE ADVOKATFIRMA AS

Peter L. Brechan ADVOKATFIRMAET SCHJØDT AS

Don Lawrence ARCHITECT Per Finar Lunde

PWC NORWAY

Leif Petter Madsen WIKBORG REIN ADVOKATFIRMA AS

Arne Reisegg Myklestad DARK ARKITEKTER

William Peter Nordan ADVOKATFIRMA SIMONSEN VOGT WIIG

Christina Norland ADVOKATFIRMAET SELMER DA

Ole Kristian Olsby HOMBLE OLSBY ADVOKATFIRMA AS

Einar Riddervold PWC NORWAY

Astrid Rindal HOMBLE OLSBY ADVOKATFIRMA AS Karoline Sandvik WIKBORG REIN

ADVOKATFIRMA AS Atle Skaldebø-Rød

ADVOKATFIRMAET BAHR AS Trond Sollund

ACKNOWLEDGMENTS

275

ADVOKATFIRMAET SCHJØDT AS

Gunnar Sørlie ADVOKATFIRMAET BAHR AS

Fredrik Sparre-Enger ADVOKATFIRMAET SELMER DA

Iselin Stolpestad THE BRONNOYSUND REGISTER CENTER

WIKBORG REIN

Ragnar Ulsund

Oyvind Vagan

OF CUSTOMS

MY IP GLOBAL

Hussein Al Balushi

Shireen Al Busaidi

OMAN CABLES

Alaa Al Hinai

INDUSTRY (SAOG)

SASLO-SAID AL

Wadhah Al Hinai

SASLO-SAID AL

JAMAL & CO

JAMAL & CO.

OMAN (CBO)

OMAN (CBO)

Majid Al Toky

SHAHRY & PARTNERS

SHAHRY & PARTNERS

Mohammed Al Khalili

Abdulredha Al Lawati

AL BUSAIDY MANSOOR

Habib Murad Al Raisi

Aadil Khalifa Al Saadi

CENTRAL BANK OF

CENTRAL BANK OF

Thamer Al Shahry SASLO—SAID AL

SHAHRY & PARTNERS

TRÓWERS & HAMLINS

CURTIS MALLET-PREVOST.

CURTIS MALLET-PREVOST,

Budoor Al Zadjali

COLT & MOSLE LLP

Sawsan Al-Balushi

COIT & MOSIFILP

& ASSOCIATES

Mohammed Alshahri

MOHAMMED ALSHAHRI

SNR DENTON & CO.

Fatma Al Maamary

AL BUSAIDY MANSOOR

SNR DENTON & CO.

Hamed Amur Al Hajri

MAZOON ELECTRICITY

Mona Adel

COMPANY

THE BRONNOYSUND

DIRECTORATE GENERAL

REGISTER CENTER

HAFSLUND

ΟΜΔΝ

ADVOKATFIRMA AS

Jon Christian Thaulow

Svein Sulland ADVOKATFIRMAET SELMER DA Liss Sunde

ADVOKATFIRMAET RÆDER AS Kaare Christian Tapper

ADVOKATFIRMAET BAHR AS

Umaima Al-Wahaibi SNR DENTON & CO.

Russell Aycock PWC OMAN

Hasan Juma Backer HASAN JUMA BACKER TRADING & CONTRACTING

Khaled Battash MY IP GLOBAL

Piyush Bhandari INTUIT MANAGEMENT CONSULTANCY

Priyanka Bhandari INTUIT MANAGEMENT CONSULTANCY

Michael Dunmore CURTIS MALLET—PREVOST, COLT & MOSLE LLP

Jamie Gibson TROWERS & HAMLINS

Justine Harding SNR DENTON & CO.

Balkrishn Kamath RUSSELL BEDFORD INTERNATIONAL

Faiz Khan AL BUSAIDY MANSOOR JAMAL & CO.

Ajay Kummar OMAN CABLES INDUSTRY (SAOG)

O.A. Kuraishy HASAN JUMA BACKER TRADING & CONTRACTING

P.E. Lalachen MJ KHALIFA AL HINAI ADVOCATES & LEGAL CONSULTANCY

Kenneth MacFarlane

Pushpa Malani PWC OMAN

Mansoor Jamal Malik AL BUSAIDY MANSOOR JAMAL & CO.

Fathia Mbarak TROWERS & HAMLINS

Budoor Moosa SNR DENTON & CO.

Bruce Palmer CURTIS MALLET—PREVOST, COLT & MOSLE LLP

Raghavendra Pangala SEMAC & PARTNERS LLC

Himadri Pathak INTUIT MANAGEMENT CONSULTANCY

Dhanalakshmi Pillai Perumal SNR DENTON & CO.

Lubna Qarmash TALAL ABU-GHAZALEH LEGAL (TAG-LEGAL)

Maria Mariam Rabeaa Petrou SASLO—SAID AL SHAHRY & PARTNERS

Darshi Sanganee SNR DENTON & CO.

Nick Simpson SNR DENTON & CO.

Roy Thomas OMAN CABLES INDUSTRY (SAOG)

Rajesh Vaidyanathan KHIMJI RAMDAS PAKISTAN

BAIG LAW ASSOCIATES FACILITIES SHIPPING AGENCY FITE DEVELOPMENT & MANAGEMENT COMPANY CHAIRMAN KARACHI WATER & SEWERAGE BOARD

LESCO M. ISHAQ ALI & CO.

PAKISTAN INTERNATIONAL FREIGHT FORWARDERS ASSOCIATION Asad Abbas Butt

ASAD ABBAS BUTT & CO. Zaheer Abbas Chughtai QAISER & ABBAS ATTORNEYS & CORPORATE COUNSELLORS

Mahmood Abdul Ghani MAHMOOD ABDUL GHANI & CO.

Mohammad Ameen Memon Abdullah Sillat CREDIT CONTROL SERVICES

Shafat Ali Abid

Zahra Abid HAIDERMOTA BNR & CO.

Ahmed Aga Zafar AGA FAQUIR MOHAMMAD & CO.

Imran Ahmad STATE BANK OF PAKISTAN

Nadeem Ahmad ORR, DIGNAM & CO.

Taqi Ud Din Ahmad A.F. FERGUSON & CO. CHARTERED ACCOUNTANTS, A MEMBER FIRM OF PWC NETWORK Waheed Ahmad

WAHEED LAW FIRM

Zahur Ahmad ZA ASSOCIATES

Akhtiar Ahmed STATE BANK OF PAKISTAN

Munir Ahmed K-ELECTRIC Feroz Akbar

SHAHAEEN AIRPORT SERVICES Mehmood Alam

TMT LAW SERVICES Muhammad Aleem Zubair A.F. FERGUSON & CO., CHARTERED ACCOUNTANTS, A MEMBER FIRM OF PWC NETWORK

Abbas Ali

Shabana Ali SHABANA ALI & ASSOCIATES Shabbir Ali

SHABBIR & PARTNERS

Syed Mustafa Ali *RIAZ AHMAD & COMPANY* Tabassum Ali

TMT LAW SERVICES Javed Anjum

APEX CONSULTANTS Muhammad Saqlain Arshad SAQLAIN Muhammad Asif MALIK IMRAN LAW

ASSOCCIATE

Jam Asif Mehmood AHMED & QAZI

Nadeem Aslam *AL-RIAZ LAW ASSOCIATE* Muhammad Awais

EY Jahanzeb Awan KHALID ANWER & CO.

Malik Nasir Ayub LAWYER

Shaheryar Aziz A.F. FERGUSON & CO. CHARTERED ACCOUNTANTS, A MEMBER FIRM OF PWC NETWORK

Shaezer Azmat

Fawad Baluch KHALID ANWER & CO.

Hasan Hameed Bhatti LAHORE WASTE MANAGEMENT COMPANY

Akeel Bilgrami NAJMI BILGRAMI COLLABORATIVE PVT. LTD.

Rameez Bilwani YAKOOB & RAMEEZ ASSOCIATES

Huzaima Bukhari HUZAIMA & IKRAM Zainab Butt

KPMG TASEER HADI & CO. Magsood Ahmad Chaudhary

MAQSOOD LAW ASSOCIATES

KHALID DAUDPOTA & CO. Junaid Daudpota

KHALID DAUDPOTA & CO. Diana Dsouza

DATACHECK PVT. LTD.

Huma Ejaz Zaman MANDVIWALLA & ZAFAR Mian Faisal

LAHORE DEVELOPMENT AUTHORITY

Akmal Farooq AL-RIAZ LAW ASSOCIATE

Sarah Frazer Aman Ghanchi

UNILEVER PAKISTAN LIMITED Asma Ghayoor

SINDH BUILDING CONTROL AUTHORITY

Hamza Gulzar HAMZA GULZAR LAW ASSOCIATES

Irfan Mir Halepota LAW FIRM IRFAN M. HALEPOTA

Waqas Ahmed Hanif BISMILLAH LOGISTICS (PVT.) LTD.

Ikramul Haq HUZAIMA & IKRAM

Salman Haq *FY*

Faiz-ul Hassan LAND ADMINISTRATION & REVENUE MANAGEMENT INFORMATION SYSTEM (LARMIS)

Mohammad Hassan Bakshi ASSOCIATION OF BUILDERS AND DEVELOPERS OF PAKISTAN (ABAD) Inayat Hussain STATE BANK OF PAKISTAN Adeem Lodhi

Sami Maieed

Amyn Malik

ASSOCIATES

KPMG TASEER HADI & CO.

KPMG TASEER HADI & CO.

MALIK NOOR MUHAMMAD

OURESHI LAW ASSOCIATES

RIAZ AHMAD & COMPANY

Aitzaz Manzoor Memon

Mohammad Mansoor Mir

MIR & MIR LAW ASSOCIATES

RIAA BARKER GILLETTE

Lt. Col. (R) Faiz Miran

Muzzafar Ahmed Mirza

Minha Mohammad Ali

Mizloryo Abdul Moeez

A. A. VALUATORS (PVT.) LTD

FEDERAL BOARD OF REVENUE

DEVELOPMENT DEPARTMENT,

CHAUDHURY & CO-CHARTERED

PLANNING AND MANAGEMENT

ABS & CO. ADVOCATES AND

Mishka Khan Mohmand

GOVERNMENT OF PUNIAB

ACCOUNTANTS—MEMBER

OF CROWE HORWATH

IMPACT, ENGINEERING,

Sarjeel Mowahid Minhas

CORPORATE COUNSELS

Muhammad Mudassir

Rana Muhammad

Muhammad Akram

SUITAN & PARTNERS

Syed Muhammad Ijaz

ADFFI MUMTAZ PROJECT

RAVIAN INTERNATIONAL

UNITED BANK LIMITED

CENTRAL DEPOSITORY

A.F. FERGUSON & CO.

A MEMBER FIRM OF PWC NETWORK

Allied Bank Limited

Mehwish Naveed

Naveed Nasim

COMPANY OF PAKISTAN LTD.

CHARTERED ACCOUNTANTS,

SECURITIES AND EXCHANGE

COMMISSION OF PAKISTAN

HUZAIMA & IKRAM

Adeel Mumtaz

MANAGEMENT

Sadaf Muneer

Danival Muzaffar

Sharig Naseem

Sagib Naseer

AGENCIES

ADVOCATE HIGH COURT

RANA 11A7 & PARTNERS

Muhammad Muazzam Akram

M. Usman Moosa

Mohammad Ameen

Imran Mohmand

PLANNING AND

Naieeb Moochhala

HORWATH HUSSAIN

LUCKY CEMENT

SECURITIES AND EXCHANGE

COMMISSION OF PAKISTAN

OVERLAND UNITED

Arshad Malik Awan

AWAN & AMA LAW

Basharat Mehmood

Mubashar Mehmood

Munawar Hussain MUNAWAR ASSOCIATES CHARTERED ACCOUNTANTS

Shaukat Hussain SECURITIES AND EXCHANGE COMMISSION OF PAKISTAN

Mushtaq Ibrahim Soomro SINDH BUILDING CONTROL AUTHORITY

Pearl Indrias

Azhar Iqbal QURESHI LAW ASSOCIATES

Imran Iqbal UHY HASSAN NAEEM & CO.

Pervaiz Iqbal AMC CREDIT SOLUTIONS PAKISTAN PVT LIMITED

Wasif Iqbal ANWAR AMMAR ASSOCIATES

Abid Ismail MUNAWAR ASSOCIATES CHARTERED ACCOUNTANTS

Muhammad Javad Ismail STATE BANK OF PAKISTAN

Ilvas labbar

STATE BANK OF PAKISTAN Zahid Jamil

JAMIL AND JAMIL

Tariq Nasim Jan DATACHECK PVT. LTD. Burhan Javed

PÉARL MANAGEMENT

JUNAIDY SHOAIB ASD

Iffat Kamal LAHORE DEVELOPMENT

LMA EBRAHIM HOSAIN,

& CORPORATE LEGAL

KHALID ANWER & CO.

RIÁA BARKER GILLETTE

BANK AL HABIB LIMITED

INDUS MOTORS CO. LTD.

UNITED BANK LIMITED

JUNAIDY SHOAIB ASD

PROGRESSIVE ADVOCATES

& LEGAL CONSULTANTS

TMT LAW SERVICES

SIRAIUL HAOUF & CO.

MASTER CONSULTING

BANK AL HABIB LIMITED

Qalb-e-Abbas Kazmi

BARRISTERS, ADVOCATES

EY Ayesha Jawad

COUNSUITANTS

Farrukh Junaidv

AUTHORITY

Asif Karim

Minam Karim

CONSULTANTS

Habib Kazi

Mayhar Kazi

Ameer Khan

Aquil A. Khan

Shahar Ali Khan

Saima Khawaia

Misbah Kokab

Asif Ali Lakhiar

Wagas Liagat

Shomaila Loan

ENGINEERS

Omaimah Nazir SECURITIES AND EXCHANGE COMMISSION OF PAKISTAN

Anam Shahid Niazi MANDVIWALLA & ZAFAR

Ghulam Dastagir Paracha RAVIAN INTERNATIONAL AGENCIES

Owais Patel DATACHECK PVT ITD

Shahbakht Pirzada RIAA BARKER GILLETTE

Shahzada Qamer S. OAMER & CO.

Usman Qazi LAWYER

Adnan Oureshi QURESHI LAW ASSOCIATES

Muhammad Ali R. Merchant M R MERCHANT & CO.

Zaki Rahman LMA EBRAHIM HOSAIN, BARRISTERS, ADVOCATES & CORPORATE LEGAL CONSULTANTS

Rai Muhammad Saleh Azam AZAM & RAI (ADVOCATES & LEGAL CONSULTANTS)

Bilal Rana KAZMI AND RANA Kashif Rasheed

PAK SUZUKI MOTOR CO. LTD.

Mian Haseeb Rasheed SULTAN & PARTNERS Ghulam Rasool

HAIDER SHAMSI & CO. CHARTERED ACCOUNTANTS

Hamid Rasul FOTON JW AUTO PARK

Tayyab Raza TMT LAW SERVICES

Khalid A Rehman SURRIDGE & BEECHENO

Abdul Rehman Baitanai STATE BANK OF PAKISTAN

Sehrish Saad AZAM & RAI (ADVOCATES & LEGAL CONSULTANTS) Saad Saboor

FY

Zeeshan Safdar MUNAWAR ASSOCIATES CHARTERED ACCOUNTANTS

Usman Akram Sahi CORNELIUS LANE & MUFTI

Rana Saiiad RANA IJAZ & PARTNERS

Aftab Salahuddin FΥ

Mian Saleem Akhtar LAWYER

Inayat Ullah Sandhu SANDHU & CO. CHARTERED ACCOUNTANTS

Muhammad Sarfraz Mohammad Ali Seena

SURRIDGE & REECHENO

Ali Kabir Shah ALL& ASSOCIATES

Saima Shaikh PUNJAB INFORMATION TECHNOLOGY BOARD

Arshad Shehzad TAXPERTS

Muneeb Ahmed Sheikh MA ADVOCATES Kamran Siddiqui

Anthony Frazier

Ltelatk LT Fritz

Bill Iskawa

SMALL BUSINESS

DEVELOPMENT CENTER (SBDC)

BUREAU OF CUSTOMS AND

BORDER PROTECTION

Ramsey Ngiraibai KOROR PLANNING AND

PÁLAU ENVIRONMENTAL

FINANCIAL INSTITUTIONS

QUALITY PROTECTION BOARD

Wilbert Kamerang

PALAU SHIPPING

COMPANY, INC.

ZONING OFFICE

Lilv Rdechor

V Tikei Shal

COMMISSION

Sylcerius Tewalei

BUREAU OF LABOUR

J. Uduch Sengebau

SENGEBAU SENIOR

Juanita Utui

PANAMA

Ricardo Aleman

Aleiandro Alemán

Aichell Alvarado

ARIAS LAW

Khativa Asvat

Fernando Aued

ΤΑΧ@ΡΑΝΑΜΑ

APC BURÓ SA

FTFSA

LAW OFFICE OF J. UDUCH

PALAU LAND REGISTRY

MORGAN & MORGAN

Aristides Anguizola MORGAN & MORGAN

ALFARO, FERRER & RAMÍREZ

PATTON, MORENO & ASVAT

PATTON, MORENO & ASVAT

Gustavo Adolfo Bernal

Klaus Bieberach Schriebl

Luis Carlos Bustamante

PANAMÁ SOLUCIONES

LOGÍSTICAS INT.-PSLI

Giovanna Cardellicchio

José Carrizo Durling

Johanna Castillo

ARIAS LAW

Luis Chalhoub

ICAZA, GONZALEZ-

Gonzalo Córdoba

Eduardo De Alba

Claudio De Castro

ICAZA, GONZALEZ-

RUIZ & ALEMAN

Felipe Escalona

Marisol Ellis

ARIAS, FÁBREGA & FÁBREGA

ARIAS, FÁBREGA & FÁBREGA

GALINDO, ARIAS & LÓPEZ

Juan Pablo Fábrega Polleri

FÁBREGA, MOLINO & MULINO

María Cristina Fábrega

RUIZ & ALEMAN

APC BURÓ SA

MORGAN & MORGAN

KAMIL & ASSOCIATES, CONSULTING ENGINEERS & ARCHITECTS

Masood Siddiqui A. SHAKOOR & BROS. Rehan Siddiqui BAKER TILLY CHARTERED

ACCOUNTANTS Hameer Arshad Sirai

SIRAILII HAOLIE & CO Mian Hamdoon Subhani

M.H.S. ASSOCIATES Namdar Subhani

GOVERNMENT OF THE PUNJAB Ameena Suhail

OURESHI LAW ASSOCIATES Haris Syed Raza GERRY'S DNATA PVT. LTD.

Muhammad Tahir STATE BANK OF PAKISTAN Lamya Taipur

ALI & ASSOCIATES M. Talha

SUPER LAW SERVICES Wagas Ahmed Tamimi

DELOITTE KARACHI Naghma Tehniat FEDERAL BOARD OF REVENUE

Fawad Tipu FORM & FUNCTION CONSULTING ARCHITECTS & TOWN PLANNERS

Chaudhary Usman I MA EBRÁHIM HOSAIN. BARRISTERS ADVOCATES & CORPORATE LEGAL CONSULTANTS

Khalil Waggan

Aamir Younas

F٢

Muhammad Yousuf HAIDER SHAMSI & CO. CHARTERED ACCOUNTANTS

Sheheryar Zaidi ZAIDI AND CO

Mohhamad Zain Khan FΥ

Muhammad Zubair MZ ASSOCIATES

PALAU

CARLOS MARIANO LAW FIRM Jun Aclan CTSLI OGISTICS Kenneth Barden ATTORNEY-AT-LAW

Kassi Berg THE PACIFIC DEVELOPMENT LAW GROUP

Tito Cabunagan PALAU PUBLIC UTILITY CORPORATION

Maria Cristina Castro WESTERN CAROLINE TRADING CO.

Suzanne Finnev PALAU HISTORIC PRESERVATION OFFICE

Luciano Fernandes THE PANAMA MARITIME CHAMBER

ARIAS LAW

Michael Fernandez CÁMARA PANAMEÑA DE LA CONSTRUCCIÓN (CAPAC)

Enna Ferrer ALFARO, FERRER & RAMÍREZ Evans Gonzalez

EVANS GONZALEZ MORENO & ASOCIADOS

Edgar Herrera GALINDO, ARIAS & LÓPEZ

Jorge L. Lara T. INGENIERÍA LARA SA

Karla Leon EVANS GONZALEZ MORENO & ASOCIADOS

Cristina Lewis de la Guardia GALINDO, ARIAS & LÓPEZ Esteban López Moreno

KATZ Y I ÓPEZ David M. Mizrachi Fidangue

MIZRACHI, DAVARRO & URIOLA Erick Rogelio Muñoz

SUCRE, ARIAS & REYES Mayrolis Parnther

ARÍASIAW

Hassim Patel WILLIAMS & WILLIAMS

Sebastián Perez UNION

FENOSA-EDEMET-EDECHI Alfredo Ramírez Jr.

ALFARO, FERRER & RAMÍREZ Mario Rognoni

AROSEMENA NORIEGA & CONTRERAS

Nelson E. Sales ALFARO, FERRER & RAMÍREZ

Mayte Sánchez González MORGAN & MORGAN

Daniel Sessa GALINDO, ARIAS & LÓPEZ Yinnis Solís de Amava

UNION FENOSA-EDEMET-EDECHI

Hermes Tello ELECTROMECHANICAL CONSULTING GROUP

Ramón Varela MORGAN & MORGAN

Gabriela Vasquez GALINDO, ARIAS & LÓPEZ

PAPUA NEW GUINEA

CREDIT & DATA BUREAU LIMITED PWC PAPUA NEW GUINEA

Paul Barker

CONSULTATIVE IMPLEMENTATION & MONITORING COUNCIL

Simon Bendo DEPARTMENT OF LANDS AND PHYSICAL PLANNING

Moses Billy BILLY ARCHITECTS

Moira Eka ASHURST LLP Richard Flynn

ASHURST LLP Anthony Frazier

Simon Guidecog

Lea Henao STEAMSHIPS TRADING COMPANY LTD.

Clarence Hoot INVESTMENT PROMOTION AUTHORITY

ACKNOWLEDGMENTS

277

Jerome Kadamongariga ASHURST LLP

Theresa Kawi DENTONS

Stanley Kewa PNG POWER LTD.

Sarah Kuman ALLENS

Peter Lowing LEAHY LEWIN NUTLEY SULLIVAN

Stephen Massa DENTONS

Lou Pipi

Nancy Pogla

Tony Raats

ALLENS

AGILITY LOGISTICS

Sinton Spence Mbe

KUNA TARERIA KIRUWI

SINTON SPENCE CHARTERED

ACCOUNTANTS & ADVISORS

MECHANICAL CONTRACTORS

Alex Tongayu INVESTMENT PROMOTION

Renee Siaguru

ACCOUNTANTS

Thomas Taberia

AUTHORITY

Alicia Yen

GROUP PLC

PARAGUAY

Jorge Acosta

Perla Alderete

Enrique Benitez

Gimenez

VOUGA ABOGADOS

SUPERINTENDENCIA

DE BANCOS-BCP

Alex Berkemeyer

& COLINSELORS

Hugo T. Berkemeyer

BMK-BERKEMEYER

ESTUDIO JURÍDICO

LIVIERES GUGGIARI

KEMPER—DEJESUS &

FERRERE AROGADOS

Camila Colombo

Marcelo Corrales

MERSÁN ABOGADOS

PANGRAZIO ABOGADOS

Carlos Cañete

Victor Carron

Y CONSULTORES

Carlos Codas

BDO AUDITORES CONSULTORES

Maximo Gustavo Benitez

BERKEMEYER, ATTORNEYS

Juan Ramírez Biedermann

BDO AUDITORES CONSULTORES

ESTUDIO MERSAN ABOGADOS

MÄSTERLINE

Stuart Wilson

LCS ELECTRICAL &

HEALY CONSULTANTS

Christopher Miviri DENTONS

NCDC MUNICIPALITY

DEPARTMENT OF JUSTICE

STATE SOLICITOR'S OFFICE

& ATTORNEY GENERAL,

Pedro Cuevas ADMINISTRACIÓN NACIONAL DE ELECTRICIDAD

Sergio Dejesus KEMPER—DEJESUS & PANGRAZIO ABOGADOS Y CONSULTORES

Natalia Enciso Benitez NOTARY PUBLIC

Juan Bautista Fiorio Gimenez FIORIO, CARDOZO & ALVARADO

Néstor Gamarra SERVIMEX SACI

Liliana Maria Giménez de Castillo DIRECCIÓN GENERAL DE LOS REGISTROS PÚBLICOS

Lourdes Gonzalez DIRECCIÓN GENERAL DE LOS REGISTROS PÚBLICOS

Nadia Gorostiaga PWC PARAGUAY

Sigfrido Gross Brown ESTUDIO JURÍDICO GROSS BROWN

Marcelo Gul Pavoni TMF GROUP

Carl Gwynn GWYNN & GWYNN—LEGAL COUNSELLORS

Norman Gwynn SUPREME COURT OF JUSTICE

Christian Kemper KEMPER—DEJESUS & PANGRAZIO ABOGADOS Y CONSULTORES

Gabriel Lamas ONIX SACI CONSULTING + ENGINEERING

Daniela Leguizamón VOUGA ABOGADOS

Pablo Livieres Guggiari ESTUDIO JURÍDICO LIVIERES GUGGIARI

Nestor Loizaga FERRERE ABOGADOS

Augusto Mengual MIATERRA

Carlos Mersan ESTUDIO MERSAN ABOGADOS

Oscar A. Mersan Galli MERSÁN ABOGADOS

María Esmeralda Moreno Rodríguez Alcalá MORENO RUFFINELLI & ASOCIADOS

Monica Núñez BERKEMEYER, ATTORNEYS & COUNSELORS

Rita Ortiz NGO SAECA

Anibal Pangrazio KEMPER—DEJESUS & PANGRAZIO ABOGADOS Y CONSULTORES

Rocío Penayo MORENO RUFFINELLI & ASOCIADOS

Yolanda Pereira BERKEMEYER, ATTORNEYS & COUNSELORS

Lourdes Quintana INFORMCONF SA

Oscar Ramirez VOUGA ABOGADOS Adolfo Rautenberg FIORIO, CARDOZO & ALVARADO

Rafael Salomoni SALOMONI & ASOCIADOS Jazmín Sapienza

ESTUDIO JURÍDICO GROSS BROWN

Juan Ignacio Tellechea PWC PARAGUAY

Ninfa Rolanda Torres de Paredes AGENCIA PAREDES

Maria Gloria Triguis Gonzalez BERKEMEYER, ATTORNEYS & COUNSELORS

Ana Belen Vera VOUGA ABOGADOS

Andres Vera VOUGA ABOGADOS

David Vera

VOUGA ABOGADOS Walter Vera

Vouga Abogados

Carlos Vouga VOUGA ABOGADOS

Rodolfo Vouga Muller VOUGA ABOGADOS

Lía Zanotti-Cavazonni PERONI, SOSA, TELLECHEA, BURT & NARVAJA, MEMBER OF LEX MUNDI

PERU

AGUIRRE ABOGADOS & ASESORES

Guillermo Acuña Roeder RUBIO LEGUÍA NORMAND

Fanny Aguirre ESTUDIO ALVAREZ CALDERON Marco Antonio Alarcón Piana ESTUDIO LUIS ECHECOPAR GARCÍA SRI

Carlos Alayza Bettocchi ALAYZA CONSULTORES ABOGADOS

Antonio Alvarado EXPERIAN PERÚ SAC

Patricia Siles Alvarez DIAZ PALAO & SILES ABOGADOS

Alfonso Alvarez Calderón ESTUDIO ALVAREZ CALDERON

Napoleón de Jesús Alvarez Vargas BANCO DE CRÉDITO

DEL PERU BCP Cesar Angulo MUÑIZ, RAMÍREZ, PERÉZ-TAIMAN & OLAYA ABOGADOS

Evelin Aragon Grados ADEX

Pamela Arce REBAZA, ALCÁZAR & DE LAS CASAS

Gonzalo Arias Schereiber CONUDFI

Abogado Oscar Arrús *GARRIGUES* Guilhermo Auler

AULER Y PINTO ABOGADOS Arelis Avila Tagle CONUDFI

Jorege GARRI

Jose Luis Ayllon Carreño CÁMARA PERUANA DE LA CONSTRUCCIÓN

Michelle Barclay Thorne CMS GRAU ABOGADOS Macarena Barrios

BARRIOS & FUENTES ABOGADOS Mauricio Bohórquez

RUBIO LEGUÍA NORMAND Nicolas Botto

ESTUDIO LLONA & BUSTAMANTE ABOGADOS

Guillermo Bracamonte MIRANDA & AMADO

Eli Bustinza CONUDFI

Cristian Calderon Rodriguez CONUDFI

Jorge Calle RUBIO LEGUÍA NORMAND

Renzo Camaiora GALLO BARRIOS PICKMANN

Alfredo Cardona EXPERIAN PERÚ SAC

Ursula Caro RUBIO LEGUÍA NORMAND

Patricia Carrillo CONUDFI

Fernando Castro MUÑIZ, RAMÍREZ, PERÉZ-TAIMAN & OLAYA ABOGADOS

Renatto Castro Macedo ANDINA FREIGHT

Octavio Chirinos

CONUDFI Rommy Collantes SCOTIABANK PERU

Tomas Cosco RUSSELL BEDFORD PERÚ—MEMBER OF RUSSELL

BEDFORD INTERNATIONAL Jorge Davila

ESTUDIO OLAECHEA, MEMBER OF LEX MUNDI Peter Davis

CONUDFI

Ricardo de la Piedra ESTUDIO MUNIZ

Gonzalo de las Casas REBAZA, ALCÁZAR & DE LAS CASAS

Jose Dedios PAYET, REY, CAUVI, PÉREZ ABOGADOS

Cesar Diaz Palao DIAZ PALAO & SILES ABOGADOS

Alexandra Egas GALLO BARRIOS PICKMANN

María del Pilar Falcón Castro ESTUDIO LLONA & BUSTAMANTE ABOGADOS

Fiama Fernandez Saldamando CONUDFI

Carlos Flores EXPERIAN PERÚ SAC

Sandra Flores Llayeri

Jose Francisco Meier GARRIGUES

Jorege Fuentes

Luis Fuentes BARRIOS & FUENTES ABOGADOS

Julio Gallo GALLO BARRIOS PICKMANN Beatriz Melo

PWC PFRU

SUNARP

ESTUDIO MUNIZ

Gino Menchola

Manuel Montes

ESTUDIO OLAECHEA,

MEMBER OF LEX MUNDI

Franco Muschi Loayza

SOFIA ODE PEREYRA NOTARY

Diego Muñiz

GARRIGUES

Lilian Oliver

Alexandra Orbezo

DE LAS CASAS

Nélida Palacios

Max Panay Cuya

Edmundo Paredes

SUPERINTENDENCY OF

BANKING, INSURANCE

AND PRIVATE PENSION FUND ADMINISTRATOR

Javier Paredes Mendoza

ALAYZA CONSULTORES

Mario Pinatte Cabrera

ALVAREZ ABOGADOS

S. CIVIL DE R.L.

Adolfo Pinillos

Lucianna Polar

Angélica Portillo

Juan Manuel Prado

Bustamante ESTUDIO LLONA &

Manuel Quindimil

Oscar Ouiñones

CONUDFI

Rodríauez

ABOGADOS

ABOGADOS

SUNARP

ESTUDIO OLAECHEA,

MEMBER OF LEX MUNDI

BUSTAMANTE ABOGADOS

Maribel Príncipe Hidalgo RUBIO LEGUÍA NORMAND

CÁMARA DE COMERCIO

Bruno Marchese Quintana

RUBIO LEGUÍA NORMAND

Carlos Martín Ramírez

ESTUDIO ZUZUNAGA,

Fernando M. Ramos

BARRIOS & FUENTES

PAYET, REY, CAUVI,

PÉREZ ABOGADOS

REBAZA, ALCÁZAR &

Andres Rieckhof

DE LAS CASAS

Lourdes Ríos

Anggie Rivera

ABOGADOS

BARRIOS & FUENTES

SUNARP

Alonso Rey Bustamante

ASSERETO Y ZEGARRA

AMERICANA DEL PERÚ

ABOGADOS

CARRERA, PINATTE & BACA

RODRIGUEZ ANGOBALDO

ABOGADOS

REBAZA, ALCÁZAR &

SUNARP

SUNARP

SUNARP

Sofía Ode

Augusto Millones Volpe

CASAHIERRO ABOGADOS

Lorena Galvez GALLO BARRIOS PICKMANN Claudia Garcia Bustamante RODRIGUEZ ANGOBALDO

ABOGADOS Diego Garcia Sayan ESTUDIO MUNIZ

Alejandra Giufra Chavez

ESTUDIO LLONA & BUSTAMANTE ABOGADOS Jorge Luis Gonzales Loli

NOTARIA GONZALES LOLI

Evelin Aragón Grados CONUDFI

Ladera

Karen Guevara Lobatón NOTARIA TAMBINI Carlos Alberto Hernández

RANSA COMERCIAL SA

Jose Antonio Honda

ESTUDIO OI AFCHFA

Juan Jose Hopkins BARRIOS & FUENTES

ABOGADOS

Ambra Huaman

ANDINA FREIGHT

LINCE Y SAN ISIDRO

Prashant Jalan

DE LAS CASAS

Roxana liménez

Vargas-Machuca

SCOTIABANK PERU

Sacha Larrea

Diego León

ABOGADOS

CONUDFI

German Lora

CMS GRAU ABOGADOS

RODRIGUEZ ANGOBALDO

Juan Carlos Leon Siles

PAYET, REY, CAUVI,

PÉREZ ABOGADOS

Rafael Lulli Meyer

DE LAS CASAS

REBAZA, ALCÁZAR &

Cesar Luna Victoria

RUBIO LEGUÍA NORMAND

RUBIO LEGUÍA NORMAND

Milagros Maravi Sumar

Guillermo Marcial C.

Jean Marco Martinez

RUBIO LEGUÍA NORMAND

ZENTRUM LOGISTIC

ESTUDIO OLAECHEA,

Humberto Medrano

ESTUDIO RODRIGO

FLÍAS Y MEDRANO

MEMBER OF LEX MUNDI

Carlos Martínez

Jesús Matos

ANDINA FREIGHT

MEMBER OF LEX MUNDI

Fidel Huamaní Macetas

César Ballón Izquierdo

RANSA COMERCIAL SA

José Antonio Jiménez

REBAZA, ALCÁZAR &

OLAM AGRO PERÚ S.A.C.

JUZGADO DE PAZ LETRADO-

Alfredo Rodríguez Neira GRUPO LATINGER

Erick Rojas CÁMARA PERUANA DE LA CONSTRUCCIÓN

Cynthia Rojas Bernedo CARRERA, PINATTE & BACA ALVAREZ ABOGADOS S. CIVIL DE R.L.

Vanessa Romero EXPERIAN PERÚ SAC

Mario Rosario Guaylupo SUNARP

Claudia Rossi GARRIGUES

Felix Arturo Ruiz Sanchez RUBIO LEGUÍA NORMAND

Emil Ruppert RUBIO LEGUÍA NORMAND

Carolina Sáenz RUBIO LEGUÍA NORMAND

Luis Sala Bacigalupo SALA ARQUITECTOS

Karla Salazar EXPERIAN PERÚ SAC

Raul Sanchez Sabogal TRANSOCEANIC

Dante Sanguinetti PHILIPPI PRIETOCARRIZOSA FERRERO DU & URÍA

Pablo Santos Curo

Malena Sanz García GRUPO LATINGER

Victor Scarsi LUZ DEL SUR

Martin Serkovic ESTUDIO OLAECHEA, MEMBER OF LEX MUNDI

Hugo Silva RODRIGO, ELÍAS, MEDRANO ABOGADOS

José Francisco Silva EXPERIAN PERÚ SAC

Carla Sinchi PAYET, REY, CAUVI, PÉREZ ABOGADOS

Ruth de Lourdes Sipión Chunga RANSA COMERCIAL SA

Enrique Sebastián Soto Ruiz CONGRESO DE LA REPUBLICA

Jose Steck NPG ABOGADOS

Mónica Tambini Ávila NOTARIA TAMBINI

Carlos Tapia NPG ABOGADOS

Claudia Tejada BARRIOS & FUENTES ABOGADOS

Rolando León Tenicela TAX FORCE PERÚ SAC

Jonathan Thorne CASAHIERRO ABOGADOS

Angélica Torres SUNARP

John Trujillo TRUST CARGO CONSULTING Arturo Tuesta

PWC PERU

Walter Urteaga *ANDINA FREIGHT* Jack Vainstein

VAINSTEIN & INGENIEROS SA

Erick Valderrama RUSSELL BEDFORD PERÚ—MEMBER OF RUSSELL BEDFORD INTERNATIONAL

Mitchell Alex Valdiviezo Del Carpio *RUBIO LEGUÍA NORMAND*

Rafael Varela MAZARS PERU

Agustín Yrigoyen GARCÍA SAYÁN ABOGADOS

Fernando Zuzunaga ZUZUNAGA, ASSERETO & ZEGARRA ABOGADOS

PHILIPPINES

CREDIT INFORMATION CORPORATION

ELECON CONSTRUCTION CORP. Vincent Patrick A. Bayhon PUNO AND PUNO LAW OFFICES

Ernesto A. Camarillo Jr. LAND REGISTRATION

AUTHORITY Florydette Erica A. Cuales BUREAU OF INTERNAL REVENUE

Go Abigail SIGUION REYNA MONTECILLO & ONGSIAKO

Juan Paolo Agbayani MARTINEZ VERGARA GONZALEZ & SERRANO

Ma. Carmen Agcaoili-Orena AGCAOILI & ASSOCIATES

Arveen Agunday CASTILLO LAMAN TAN PANTALEON & SAN JOSE

Marilyn C. Alberto KINTETSU WORLD EXPRESS, INC.

Shirley Alinea MARTINEZ VERGARA GONZALEZ & SERRANO

Christine Antonio OCAMPO & SURALVO LAW OFFICES

Francis Avellana BAP CREDIT BUREAU, INC.

Gladis B. Gallaza AB GARCIA CONSTRUCTION INC.

Alex B. Runes MERALCO

Jane B. Baldemora ELECTRONIC COURT ADMINISTRATION OF THE PHILIPPINES

Melvelyn S. Barrozo CARPO LAW AND ASSOCIATES

Jose Bautista SOCIAL SECURITY SYSTEM PHILIPPINES

Jose B. Bautista REPUBLIC OF THE PHILIPPINES

SOCIAL SECURITY SYSTEM Merope Bautista TRADECON TRADING & CONSTRUCTION

Samuel C. Bautista ACADEMY OF DEVELOPMENTAL LOGISTICS—INTERNATIONAL NETWORK OF CUSTOMS UNIVERSITIES

Ma. Luisa Belen BUREAU OF INTERNAL REVENUE Ronald Bernas QUISUMBING TORRES, MEMBER FIRM OF BAKER MCKENZIE INTERNATIONAL

Harvey A. Bilang SYCIP SALAZAR HERNANDEZ & GATMAITAN

Juan Arturo Iluminado Cagampang de Castro DE CASTRO & CAGAMPANG-DE CASTRO LAW FIRM

Renato Calma ORTEGA, BACORRO, ODULIO, CALMA & CARBONELL

Helena Rosales Calo PUNO & PUNO LAW OFFICES

Jeric Mar Calonge KPMG R.G. MANABAT & CO.

Rolando Calonzo RL CALONZO ELECTRICAL CONTRACTOR

Anna Carmi Calsado-Amoroso QUISUMBING TORRES, MEMBER FIRM OF BAKER MCKENZIE INTERNATIONAL

Ernesto Caluya Jr JIMENEZ GONZALES BELLO VALDEZ CALUYA & FERNANDEZ

Roselle Caraig ISLA LIPANA & CO.

Mia Carmela Imperial QUISUMBING TORRES, MEMBER FIRM OF BAKER MCKENZIE INTERNATIONAL

Jon Edmarc R. Castillo SYCIP SALAZAR HERNANDEZ & GATMAITAN

Nelia Castillo BUREAU OF INTERNAL REVENUE

Ramon Castro RAMON R. CASTRO JR. ELECTRICAL CONTRACTOR AND CONSTRUCTION

Theodore Chan KPMG R.G. MANABAT & CO.

Victor Cheng Ria Danielle Ching KPMG R.G. MANABAT & CO.

Kenneth L. Chua QUISUMBING TORRES, MEMBER FIRM OF BAKER MCKENZIE INTERNATIONAL

Yvette Chua ROMULO, MABANTA, BUENAVENTURA, SAYOC & DE LOS ANGELES, MEMBER OF LEX MUNDI

Alexis Cimagala QUISUMBING TORRES, MEMBER FIRM OF BAKER MCKENZIE INTERNATIONAL

Thomas John Thaddeus de Castro

AGCAOILI & ASSOCIATES

Karren Mae de Chavez SYCIP SALAZAR HERNANDEZ & GATMAITAN

Emerico O. de Guzman ANGARA ABELLO CONCEPCION REGALA & CRUZ LAW OFFICES (ACCRALAW)

Anthony Dee SYCIP SALAZAR HERNANDEZ & GATMAITAN

Corazon Del Castillo SIGUION REYNA MONTECILLO & ONGSIAKO Rafael del Rosario ROMULO, MABANTA, BUENAVENTURA, SAYOC & DE LOS ANGELES, MEMBER OF I EX MUNDI ACKNOWLEDGMENTS

ANGARA ABELLO CONCEPCION

ANGARA ABELLO CONCEPCION

REGALA & CRUZ LAW

OFFICES (ACCRALAW)

CONSTRUCTION INC.

REGALA & CRUZ LAW

OFFICES (ACCRALAW)

Francisco Ed Lim

Francis Lopez

CONTRACTOR

Herbert M. Bautista

OF OUFZON CITY

Cecilia M. Tuazon

Bienvenido Marquez

Jadelee I. Marquez

ELECTRONIC COURT

ADMINISTRATION OF

Hector A. Martinez

SAN PEDRO & LEAÑO

Enriquito J. Mendoza

ROMULO, MABANTA

& DE LOS ANGELES,

BUENAVENTURA, SAYOC

MEMBER OF LEX MUNDI

QUISUMBING TORRES,

Jose Salvador Mirasol

ROMULO, MABANTA,

& DE LOS ANGELES,

Jesusito G. Morallos

Ferdinand A. Nague

CUSTOMS BROKERS

Gregorio S. Navarro

Jomini C. Nazareno

& DE LOS ANGELES,

ROMULO, MABANTA,

NAVARRO AMPER & CO.

BUENAVENTURA, SAYOC

MEMBER OF LEX MUNDI

Perpetua Calliope Ngo

GONZALEZ & SERRANO

OCAMPO & SURALVO

OCAMPO & SURALVO

MARTINEZ VERGARA

Harold Ocampo

Jude Ocampo

LAW OFFICES

LAW OFFICES

Karen Ocampo

ISLA LIPANA & CO.

& ASSOCIATES-

NAGUE MALIC MAGNAWA

& HERCE

FOLLOSCO MORALLOS

BUENAVENTURA, SAYOC

MEMBER OF LEX MUNDI

& GATMAITAN

MEMBER FIRM OF RAKER

MCKENZIE INTERNATIONAL

Maria Teresa Mercado-Ferrer

SYCIP SALAZAR HERNANDEZ

TJ (Timothy Joseph) Mendoza

THE PHILIPPINES

OUISUMBING TORRES

MEMBER FIRM OF BAKER

MCKENZIE INTERNATIONAL

PLATON, MARTINEZ FLORES

LOCAL GOVERNMENT

INTERCOMMERCE

NETWORK SERVICES

Roane Alfredo Lopez

Olrando Lustre O.C. LUSTRE ELECTRICAL

ORTEGA, BACORRO, ODULIO, CALMA & CARBONELL

PUNO AND PUNO LAW OFFICES

Everlene Lee

leva Lee

AR GARCIA

279

Aimee Rose dela Cruz ISLA LIPANA & CO.

Kenny Diokno QUEZON CITY DEPARTMENT OF THE BUILDING OFFICIAL

Joachim Alfonso Dompor SYCIP SALAZAR HERNANDEZ & GATMAITAN

Winston Esguerra JIMENEZ GONZALES BELLO VALDEZ CALUYA & FERNANDEZ

Manuel Fernando EMAN ELECTRICAL SERVICES

Pablito Lito Freo POWERLOOPS

Sonny R. Freo POWERLOOPS

Gilberto Gallos ANGARA ABELLO CONCEPCION REGALA & CRUZ LAW OFFICES (ACCRALAW)

Arnelito Garcia AB GARCIA CONSTRUCTION INC.

Geraldine S. Garcia FOLLOSCO MORALLOS & HERCE

Vicente Gerochi IV SYCIP SALAZAR HERNANDEZ & GATMAITAN

Ma. Cecilia Gironella GIRONELLA LAW OFFICE

Carlo Miguel Romeo S. Go SYCIP SALAZAR HERNANDEZ & GATMAITAN

AYG ELECTRICAL CONTRACTOR

Annabelle Gollon HYPERVOLT Alfredo Gomez

Francisco Gonzalez Jr.

SOCIETY OF PHILIPPINE

AND SUPPLIERS (SPECS)

Arvin Philip Gotladera

LOCAL GOVERNMENT

REGALA & CRUZ LAW

OFFICES (ACCRALAW)

REGALA & CRUZ LAW

OFFICES (ACCRALAW)

Nancy Joan M. Javier

Justin Vincent La Chica

BUENAVENTURA, SAYOC

MEMBER OF LEX MUNDI

NAVARRO AMPER & CO.

SYCIP SALAZAR HERNANDEZ

SYCIP SALAZAR HERNANDEZ

ROMULO, MABANTA,

& DELOS ANGELES

Carina Laforteza

Fredieric Landicho

Hiyasmin Lapitan

& GATMAITAN

& GATMAITAN

OF QUEZON CITY

Isabel Guidote

& GATMAITAN

Tadeo F. Hilado

JAVIER LAW

Judy Hao

ELECTRICAL CONTRACTORS

SYCIP SALAZAR HERNANDEZ

ANGARA ARELLO CONCEPCION

ANGARA ABELLO CONCEPCION

Rechilda Oquias BUREAU OF CUSTOMS

Ronald Ortile LAND REGISTRATION AUTHORITY

Maria Christina Ortua SYCIP SALAZAR HERNANDEZ & GATMAITAN

Mary Jean Pacheco DEPARTMENT OF TRADE AND INDUSTRY

Ma. Milagros Padernal UY SINGSON ABELLA & CO.

Nicanor N. Padilla SIGUION REYNA MONTECILLO & ONGSIAKO

Benedicto Panigbatan SYCIP SALAZAR HERNANDEZ & GATMAITAN

Ma. Patricia Paz SYCIP SALAZAR HERNANDEZ & GATMAITAN

John Philipps Reposo JIMENEZ GONZALES BELLO VALDEZ CALUYA & FERNANDEZ

Maria Pilar Pilares-Gutierrez CASTILLO LAMAN TAN PANTALEON & SAN LOSE

Maybellyn Pinpin-Malayo ISLA LIPANA & CO.

Des Politado-Aclan P&A GRANT THORNTON

Renato Santiago Puno QUASHA ANCHETA PENA & NOLASCO

Revelino Rabaja ISLA LIPANA & CO.

Elaine Patricia S. Reyes-Rodolfo ANGARA ABELLO CONCEPCION REGALA & CRUZ LAW OFFICES (ACCRALAW)

Dante Ricarte UY SINGSON ABELLA & CO.

Leandro Ben Robediso KPMG R.G. MANABAT & CO.

Jacqueline Romero-Laurel ROMULO, MABANTA, BUENAVENTURA, SAYOC & DE LOS ANGELES, MEMBER OF LEX MUNDI

Ricardo J. Romulo ROMULO, MABANTA, BUENAVENTURA, SAYOC & DE LOS ANGELES, MEMBER OF LEX MUNDI

Eleanor Roque P&A GRANT THORNTON

Renz Jeffrey A. Ruiz SYCIP SALAZAR HERNANDEZ & GATMAITAN

Patrick Henry D. Salazar QUISUMBING TORRES, MEMBER FIRM OF BAKER MCKENZIE INTERNATIONAL

Wilfrido Santiago COMPUSCAN GLOBAL

Cesar Santos BAP CREDIT BUREAU, INC.

Nikko Emmanuel Silva SYCIP SALAZAR HERNANDEZ & GATMAITAN

Erlinda Simple BUREAU OF INTERNAL REVENUE Neil Sison

SISON CORILLO PARONE & CO.

Manilyn Rose Sotelo ISLA LIPANA & CO. Erdan Suero

Cristina Suralvo OCAMPO & SURALVO LAW OFFICES

Shennan Sy KALAW SY VIDA

SELVA & CAMPOS Jeoffrey Tacio BUREALL OF CUSTOMS

Pacifico Rolando Tacub BUREAU OF CUSTOMS

Jaime R. Tapay JR TAPAY CONSTRUCTION

Doris P. Torres STAMM INTERNATIONAL, INC. Diana Jean M. Tuazon

CARPO LAW AND ASSOCIATES Bernard Joseph Tumaru

ANGARA ABELLO CONCEPCION REGALA & CRUZ LAW OFFICES (ACCRALAW)

Mariza Uy BUREAU OF INTERNAL REVENUE Denise Anne V. Sales ROMULO, MABANTA, BUENAVENTURA, SAYOC & DE LOS ANGELES, MEMBER OF LEX MUNDI

Charles Veloso QUISUMBING TORRES, MEMBER FIRM OF BAKER MCKENZIE INTERNATIONAL

Priscela Verzonilla LOCAL GOVERNMENT OF QUEZON CITY

Normita Villaruz VILLARUZ, VILLARUZ AND CO. CPAS Donabel Villegas

ISLA LIPANA & CO. Chiu Ying Wong

Albert Vincent Yu Chang GATMAYTAN YAP PATACSIL GUTIERREZ & PROTACIO (C&G LAW)

Oliver S. Yuan YUAN & ASSOCIATES LAW FIRM

Redentor C. Zapata QUASHA ANCHETA PENA & NOLASCO

Gil Roberto Zerrudo QUISUMBING TORRES, MEMBER FIRM OF BAKER MCKENZIE INTERNATIONAL

POLAND

ECE PROJEKTMANAGEMENT POLSKA SP. Z O.O.

ENERGY REGULATORY OFFICE Wojciech Andrzejewski KANCELARIA PRAWNA PISZCZ,

NOREK I WSPÓLNICY SP.K. Marcin Bącal CDZ LEGAL ADVISORS

Tomasz Baranczyk PWC POLAND

Michał Barłowski WARDYŃSKI & PARTNERS

Justyna Bartnik MORAWSKI & PARTNERS LAW FIRM

Paulina Blukacz MINISTRY OF FINANCE Joanna Bugajska *JAMP*

Łukasz Chruściel RACZKOWSKI PARUCH LAW FIRM IUS LABORIS POLAND GLOBAL HR LAWYERS

Karolina Czapska RACZKOWSKI PARUCH LAW FIRM IUS LABORIS POLAND GLOBAL HR LAWYERS

Magdalena Czarnecka DLA PIPER WIATER SP.K.

Dariusz Dąbrowski REGIONAL COMMERCIAL COURT

Michał Dąbrowski MINISTRY OF JUSTICE

Aleksandra Danielewicz DLA PIPER WIATER SP.K.

Andrzej Dmowski RUSSELL BEDFORD POLAND SP. Z O.O.—MEMBER OF RUSSELL BEDFORD INTERNATIONAL

Bartosz Draniewicz KANCELARIA PRAWA GOSPODARCZEGO I EKOLOGICZNEGO DR BARTOSZ DRANIEWICZ

Edyta Dubikowska SQUIRE PATTON BOGGS

Patryk Filipiak FILIPIAKBABICZ LEGAL, ZIMMERMAN FILIPIAK RESTRUKTURYZACJA SA

Marek Gajowczyk ENERGOMIX

Maciej Geromin KRÓLIKOWSKI | MARCZUK | GEROMIN

Jacek Gizinski DLA PIPER WIATER SP.K.

Michał Gliński WARDYŃSKI & PARTNERS

Rafał Godlewski WARDYŃSKI & PARTNERS

Bartosz Groele TOMASIK, PAKOSIEWICZ, GROELE ADWOKACI I RADCOWIE PRAWNI SP.P.

Andrzej Grześkiewicz GRIDNET

Małgorzata Herda WHITE & CASE M. STUDNIAREK I WSPÓLNICY—KANCELARIA PRAWNA SP.K.

Marcin Hołówka KANCELARIA ADWOKATA MARCINA HOŁÓWKI

Michal Jadwisiak WHITE & CASE M. STUDNIAREK I WSPÓLNICY—KANCELARIA PRAWNA SP.K.

Jakub Jędrzejak WKB WIERCIŃSKI KWIECIŃSKI BAEHR

Magdalena Kalińska WKB WIERCIŃSKI KWIECIŃSKI BAFHR

Mateusz Kaliński KANCELARIA PRAWA RESTRUKTURYZACYJNEGO I UPADLOSCIOWEGO TATARA I WSPOJ PRACOWNICY

Karolina Kalucka DLA PIPER WIATER SP.K.

Aleksandra Kaminska DENTONS Tomasz Kański SOŁTYSIŃSKI KAWECKI & SZLĘZAK

Iwona Karasek-Wojciechowicz KARASEK & WEJMAN LAW FIRM Adam Morawski

CLIFFORD CHANCE

I AW FIRM

MORAWSKI & PARTNERS

Grzegorz Namiotkiewicz

Michal Niemirowicz-Szczytt LEX IUVAT KANCELARIA

RADCY PRAWNEGO MICHAL

THE ODRA-VISTULA FLOOD

MANAGEMENT PROJECT

COORDINATION UNIT

Marcin Olechowski

& SZLĘZAK

Filip Opoka

PRAWNA SP K

PRAWNA SP.K.

Sławomir Paruch

Miroslav Paszczyk

Krzysztof Pawlak

& SZLEZAK

Tomasz Ostrowski

SOŁTYSIŃSKI KAWECKI

DLA PIPER WIATER SP.K.

I WSPÓLNICY—KANCELARIA

I WSPÓLNICY—KANCELARIA

RACZKOWSKI PARUCH LAW

FIRM IUS LABORIS POLAND

THE ODRA-VISTULA FLOOD MANAGEMENT PROJECT

GLOBAL HR LAWYERS

COORDINATION UNIT

SOFTYSIŃSKI KAWECKI

Szymon Piechowiak

AND CONSTRUCTION

SOŁTYSIŃSKI KAWECKI

SOŁTYSIŃSKI KAWECKI

TOMASIK, PĂKOSIEWICZ,

RADCOWIF PRAWNI SP.P

GIDE LOYRETTE NOUEL

CDZ LEGAL ADVISORS

DLA PIPER WIATER SP.K.

DÍ A PIPER WIATER SP K

DLA PIPER WIATER SP.K.

PIOTR SICIŃSKI NOTARY

SOŁTYSIŃSKI KAWFCKI

AND CONSTRUCTION

Maciej Stepien

Ewelina Stobiecka TAYLOR WESSING

PWC POLAND

Michal Suska

ENERGOMIX

Jarosław Sosnowski MINISTRY OF INFRASTRUCTURE

Karol Skibniewski

POLAND WARSAW

Radosław Rudnik

Szymon Sakowski

Marek Sawicki

Piotr Siciński

& SZIFZAK

Michal Rusin

Anna Ratajczyk-Sałamacha

GROFLE ADWOKACLI

Jan Pierzgalski

BAKER MCKENZIE

Edyta Prociak

Mariusz Purgał

& SZLEZAK

& SZLĘZAK

MINISTRY OF INFRASTRUCTURE

Malgorzata Pietrzak-Paciorek

WHITE & CASE M. STUDNIAREK

Marta Osowska-Buba WHITE & CASE M. STUDNIAREK

NIEMIROWICZ-SZCZYTT

Bogdan Nowak

Igor Kondratowicz CMS CAMERON MCKENNA Błażej Korczak

MINISTRY OF INFRASTRUCTURE AND CONSTRUCTION

Tomasz Korf THE ODRA-VISTULA FLOOD MANAGEMENT PROJECT COORDINATION UNIT

Jacek Korzeniewski BAKER MCKENZIE

Anna Krzanicka-Burda DLA PIPER WIATER SP.K.

Michal Kuratowski DLA PIPER WIATER SP.K.

lga Kwasny MOORE STEPHENS CENTRAL AUDIT SP. Z O.O.

Ewa Łachowska-Brol WIERZBOWSKI EVERSHEDS SUTHERLAND SP.K., MEMBER OF EVERSHEDS SUTHERLAND (FUROPF) I IMITED

Wojciech Langowski MILLER CANFIELD

Katarzyna Lawinska BAKER MCKENZIE

Monika Leszko DLA PIPER WIATER SP.K.

Konrad Piotr Lewandowski MAURICE WARD & CO. SP. Z.O.O.

Agnieszka Lisiecka WARDYŃSKI & PARTNERS

Tomasz Listwan MOORE STEPHENS CENTRAL AUDIT SP. Z O.O. Paweł Ludwiniak

ELTECH

Konrad Marciniuk MILLER CANFIELD

Marta Marczak KANCELARIA ADWOKATA MARCINA HOŁÓWKI

Adam Marszałek DLA PIPER WIATER SP.K. Badosław Maruszkin

DLA PIPER WIATER SP.K.

GIDE LOYRETTE NOUEI

MDDP MICHALIK DŁUSKA

DZIEDZIC I PARTNERZY

CLIFFORD CHANCE

Tomasz Milewski

MILLER CANFIELD

& SZIFZAK

Joanna Młot

Marcin Moj

Adriana Mikołajczyk

KAMIŃSKI & PÁRTŇERS

Justvna Mlodziaowska

SOŁTYSIŃSKI KAWECKI

CMS CAMERON MCKENNA

KANCELARIA ADWOKATA

MARCINA HOŁÓWKI

KANCELARIA PRAWNICZA SP. K.

POLAND WARSAW

Tomasz Michalik

Anna Miernik

Pawel Meus

Leonart Szanajca-Kossakowski DLA PIPER WIATER SP.K.

Emil Szczepanik MINISTRY OF JUSTICE

Łukasz Szegda WARDYŃSKI & PARTNERS Karol Tatara

KANCELARIA PRAWA RESTRUKTURYZACYJNEGO I UPADLOSCIOWEGO TATARA I WSPOI PRACOWNICY

Dariusz Tokarczuk GIDE LOYRETTE NOUEL POLAND WARSAW

Mateusz Tusznio WARDYŃSKI & PARTNERS

Maciej Urbaniak MINISTRY OF INFRASTRUCTURE AND CONSTRUCTION

Dominika Wagrodzka BNT NEUPERT ZAMORSKA & ZAMORSKA PARTNERZY SP.J.

Emilia Waszkiewicz BAKER MCKENZIE

Wojciech Wątor CLIFFORD CHANCE

Cezary Wernic MINISTRY OF FINANCE

Sebastian Wieczorek DENTONS

Anna Wietrzyńska-Ciołkowska DLA PIPER WIATER SP.K.

Jakub Wiewióra KAMIŃSKI & PARTNERS KANCELARIA PRAWNICZA SP. K.

Patrick Wilhelmsen KANCELARIA ADWOKATA MARCINA HOŁÓWKI

Anna Wojciechowska WKB WIERCIŃSKI KWIECIŃSKI BAEHR

Jakub Woliński BNT NEUPERT ZAMORSKA & ZAMORSKA PARTNERZY SP.J.

Steven Wood BLACKSTONES

Edyta Zalewska GIDE LOYRETTE NOUEL POLAND WARSAW

Maciej Zalewski WHITE & CASE M. STUDNIAREK I WSPÓLNICY—KANCELARIA PRAWNA SP.K.

Dariusz Zimnicki CDZ LEGAL ADVISORS

Agnieszka Ziółek CMS CAMERON MCKENNA

Katarzyna Zukowska WARDYŃSKI & PARTNERS

Krzysztof Żyto CDZ LEGAL ADVISORS

PORTUGAL

Victor Abrantes INTERNATIONAL SALES AGENT

Maria Isabel Abreu POLYTECHNIC INSTITUTE OF BRAGANÇA

Francisco Vieira de Almeida MORAIS LEITÃO, GALVÃO TELES, SOARES DA SILVA & ASSOCIADOS, MEMBER OF LEX MUNDI Bruno Andrade Alves PWC PORTUGAL Igor Amarii

MBS ADVOGADOS Luís Antunes LUFTEC—TÉCNICAS

ELÉCTRICAS LDA Filipa Arantes Pedroso

MORAIS LEITÃO, GALVÃO TELES, SOARES DA SILVA & ASSOCIADOS, MEMBER OF LEX MUNDI

Miguel Azevedo GARRIGUES PORTUGAL SLP—SUCURSAL

João Banza PWC PORTUGAL Manuel P. Barrocas BARROCAS ADVOGADOS

Jeanine Batalha Ferreira PWC PORTUGAI

Mark Bekker BEKKER LOGISTICA

Andreia Bento Simões MORAIS LEITÃO, GALVÃO TELES, SOARES DA SILVA & ASSOCIADOS, MEMBER OF LEX MUNDI

João Bettencourt da Camara CREDINFORMAÇÕES—EQUIFAX Cristina Bogado Menezes RSA RAPOSO SUBTIL F ASSOCIADOS

Susana Caetano PWC PORTUGAL

Rui Capote PLEN—SOCIEDADE DE ADVOGADOS, RL Fernando Cardoso da Cunha

GALI MACEDO & ASSOCIADOS João Carneiro MIRANDA & ASSOCIADOS

Isa Carvalho MBS ADVOGADOS

Rui Carvalho *ABREU ADVOGADOS* Jaime Carvalho Esteves

PWC PORTUGAL Tiago Castanheira Marques

ABREU ADVOGADOS

Vitor Coropos EDP DISTRIBUIÇÃO— ENERGIA, SA

Pedro Costa ERSE

Luis Dias BANCO DE PORTUGAL

João Duarte de Sousa GARRIGUES PORTUGAL SLP—SUCURSAL

Sara Ferraz Mendonça MORAIS LEITÃO, GALVÃO TELES, SOARES DA SILVA & ASSOCIADOS, MEMBER OF LEX MUNDI

Ana Luisa Ferreira ABREU ADVOGADOS

Rita Ferreira Lopes MORAIS LEITÃO, GALVÃO TELES, SOARES DA SILVA & ASSOCIADOS, MEMBER OF LEX MUNDI

Eduardo Fonseca PWC PORTUGAL Joana Galvão Teles MORAIS LEITÃO GALVÃO TELES SOARES DA SILVA & ASSOCIADOS

Antonio Garcia BANCO DE PORTUGAL Francisco Gomes

PWC PORTUGAL Jorge Salvador Gonçalves GARRIGUES PORTUGAL

SLP—SUCURSAL Carlos Guedes Vaz SGOC SOUSA GUEDES, OLIVEIRA COUTO & ASSOCIADOS, SOC. ADVOGADOS RL

Nuno Gundar da Cruz MORAIS LEITÃO, GALVÃO TELES, SOARES DA SILVA & ASSOCIADOS, MEMBER OF LEX MUNDI

Tiago Lemos PLEN—SOCIEDADE DE ADVOGADOS, RL

Bruno Lobato MOUTEIRA GUERREIRO, ROSA AMARAL & ASSOCIADOS—SOCIEDADE DE ADVOGADOS RL

Jorge Pedro Lopes POLYTECHNIC INSTITUTE OF BRAGANÇA

Helga Lopes Ribeiro MOUTEIRA GUERREIRO, ROSA AMARAL & ASSOCIADOS—SOCIEDADE DE ADVOGADOS RL

Tiago Gali Macedo GALI MACEDO & ASSOCIADOS

Ana Margarida Maia MIRANDA & ASSOCIADOS

Daniela Marques Marinho GALI MACEDO & ASSOCIADOS Catarina Medeiros PWC PORTUGAL

Patricia Melo Gomes MORAIS LEITÃO, GALVÃO TELES, SOARES DA SILVA & ASSOCIADOS, MEMBER OF LEX MUNDI

Joaquim Luís Mendes GRANT THORNTON CONSULTORES LDA.

Andreia Morins PWC PORTUGAL

António Mouteira Guerreiro MOUTEIRA GUERREIRO, ROSA AMARAL & ASSOCIADOS—SOCIEDADE DE ADVOGADOS RL

Rita Nogueira Neto GARRIGUES PORTUGAL SI P—SUCURSAI

Catarina Nunes

Armando Palavras EDP DISTRIBUIÇÃO— ENERGIA, SA

Eduardo Paulino MORAIS LEITÃO, GALVÃO TELES, SOARES DA SILVA & ASSOCIADOS, MEMBER OF LEX MUNDI

Rui Peixoto Duarte ABREU ADVOGADOS

Eduardo Pereira PWC PORTUGAL Fernando Pereira AUTORIDADE TRIBUTÁRIA E ADUANEIRA ACKNOWLEDGMENTS

COLEGIO DE ARQUITECTOS Y AROUITECTOS PAISAJISTAS

O'NEILL & BORGES LLC

O'NEILL & BORGES LLC

BUFETE ORTIZ ÜBIÑAS

O'NEILL & BORGES LLC

O'NEILL & BORGES LLC

Olga Angueira

DE PUERTO RICO

Hermann Bauer

Pedro Ortiz Bey

& ALDAHONDO

Vilna Cedano

ESTRELLA LLC

Francisco Dox

IVY GROUP

Denisse Flores

Carla Garcia

Carla Diaz

Jorge Capó Matos

Odemaris Chacon

PWC PLIERTO RICO

Alfonso Fernández

PWC PUERTO RICO

O'NEILL & BORGES LLC

Ricardo Garcia-Negron

MCCONNELL VALDÉS LLC

Nelson William González

COLEGIO DE NOTARIOS

DE PLIERTO RICO

CMA ARCHITECTS &

PIETRANTONI MÉNDEZ

Jose Armando Morales

JAM CARGO SALES INC.

COLEGIO DE NOTARIOS

PIETRANTONI MÉNDEZ

Diego R. Puello Álvarez

O'NEILL & BORGES LLC

BANCO POPULAR DE

Kenneth Rivera-Robles

FPV & GALÍNDEZ CPAS,

PSC—MEMBER OF RUSSELL

Griselda Rodriguez Collado

FPV & GALÍNDEZ CPAS, PSC—MEMBER OF RUSSELL

BEDFORD INTERNATIONAL

MCCONNELL VALDÉS LLC

Jorge M. Ruiz Montilla

Antonio Roig O'NEILL & BORGES LLC

CENTRO JUDICIAL DE SAN JUAN

REDEORD INTERNATIONAL

MCCONNELL VALDÉS LLC

Padro Janar

ENGINEERS LLP

Antonio Molina

& ALVAREZ LLC

Jhansel Núñez

Virmarily Pacheco

DE PUERTO RICO

Jorge Peirats

& ALVAREZ LLC

Marta Ramirez

Jesus Rivera

PUFRTO RICO

Victor Rodriguez

MUITITRANSPORT

& MARINE CO

Edgardo Rosa

Rodriguez

ATTORNEY

GOLDMAN ANTONETTI & CÓRDOVA LLC

Nicole Berio

281

Mónica Pimenta GARRIGUES PORTUGAL SLP—SUCURSAL

Pedro Catão Pinheiro GALI MACEDO & ASSOCIADOS

Isabel Pinheiro Torres ABREU ADVOGADOS

Acácio Pita Negrão PLEN—SOCIEDADE DE ADVOGADOS, RL

Margarida Ramalho ASSOCIAÇÃO DE EMPRESAS DE CONSTRUÇÃO, OBRAS PÚBLICAS E SERVIÇOS

Sara Reis MIRANDA & ASSOCIADOS

Maria João Ricou CUATRECASAS, GONÇALVES PEREIRA, RL (PORTUGAL)

Filomena Rosa INSTITUTO DOS REGISTOS E DO NOTARIADO

Maria do Ceu Santiago MBS ADVOGADOS

Filipe Santos Barata GÓMEZ-ACEBO & POMBO ABOGADOS, SLP SUCURSAL EM PORTUGAL

Cláudia Santos Malaquias MIRANDA & ASSOCIADOS

Ana Sofia Silva CUATRECASAS, GONÇALVES PEREIRA, RL (PORTUGAL)

Pedro Soares da Silva MORAIS LEITÃO, GALVÃO TELES, SOARES DA SILVA & ASSOCIADOS, MEMBER OF LEX MUNDI

Rui Silva PWC PORTUGAI

João Silva Pereira BARROCAS ADVOGADOS

Francisco Sousa Guedes SGOC SOUSA GUEDES, OLIVEIRA COUTO & ASSOCIADOS, SOC. ADVOGADOS RL

Carmo Sousa Machado ABREU ADVOGADOS

Adriano Squilacce URÍA MENÉNDEZ—PROENÇA DE CARVALHO

Henrique Valente MIRANDA & ASSOCIADOS

Gonçalo Vaz Osório BIND SOCIEDADE DE ADVOGADOS

Ricardo Veloso RICARDO VELOSO & ADVOGADOS ASSOCIADOS

António Vicente Marques AVM ADVOGADOS

Diogo Vitorino Martins MOUTEIRA GUERREIRO, ROSA AMARAL & ASSOCIADOS—SOCIEDADE DE ADVOGADOS RL

PUERTO RICO (U.S.)

Alfredo Alvarez-Ibañez

O'NEILL & BORGES LLC

AUTORIDAD DE

ENERGÍA ELÉCTRICA

Eliot Santos COLEGIO DE ARQUITECTOS Y ARQUITECTOS PAISAJISTAS DE PUERTO RICO

Jaime Santos PIETRANTONI MÉNDEZ & ALVAREZ LLC

Tania Vazquez Maldonado BANCO POPULAR DE PUERTO RICO

Raúl Vidal y Sepúlveda OMNIA ECONOMIC SOLUTIONS LLC

Nayuan Zouairabani O'NEILL & BORGES LLC

QATAR

MINISTRY OF ECONOMY AND COMMERCE

Sajedah Abu Farah BADRI AND SALIM EL MEOUCHI LAW FIRM, MEMBER OF INTERLEGES

Hani Al Naddaf AL TAMIMI & COMPANY IN ASSOCIATION WITH ADV. MOHAMMED AL MARRI

Abdulla Mohamed Al Naimi QATAR CREDIT BUREAU

Grace Alam BADRI AND SALIM EL MEOUCHI LAW FIRM, MEMBER OF INTERLEGES

Rashed Albuflasa NOBLE GLOBAL LOGISTICS

Farhat Ali PWC QATAR

Mohammad Alkhalifa MINISTRY OF JUSTICE

Maream Al-Mannai QATAR CREDIT BUREAU

Maitha Al-Naemi MINISTRY OF JUSTICE

Jassem AlShibani QATAR GENERAL ELECTRICITY AND WATER CORPORATION (KAHRAMAA)

Ahmed Al-Thani QATAR CREDIT BUREAU

Zied Alzobi MINISTRY OF JUSTICE

Jose Jason Arnedo NOBLE GLOBAL LOGISTICS

Amira Awad MINISTRY OF JUSTICE

Ayed Ayad QATAR CREDIT BUREAU

Imran Ayub KPMG QATAR

Nikka Badana PWC QATAR

Hatim Dalal NOBLE GLOBAL LOGISTICS

Michael Earley SULTAN AL-ABDULLA & PARTNERS

Ahmed Eljaale AL TAMIMI & COMPANY IN ASSOCIATION WITH ADV. MOHAMMED AL MARRI

Mohammed Fouad SULTAN AL-ABDULLA & PARTNERS Ahmed Jaafir AL TAMIMI & COMPANY IN ASSOCIATION WITH ADV. MOHAMMED AL MARRI

Tamsyn Jones KPMG QATAR Dani Kabbani

EVERSHEDS Upuli Kasthuriarachchi

PWC QATAR Pradeep Kumar

DIAMOND SHIPPING SERVICES

Frank Lucente AL TAMIMI & COMPANY IN ASSOCIATION WITH ADV. MOHAMMED AL MARRI

Frank Lucinti AL TAMIMI & COMPANY IN ASSOCIATION WITH ADV. MOHAMMED AL MARRI

Seem Maleh AL TAMIMI & COMPANY IN ASSOCIATION WITH ADV. MOHAMMED AL MARRI

Julie Menhem

Ahmed Morsi FD CONSULT

> Ahmed Tawfik Nassim AHMED TAWFIK & CO. CERTIFIED PUBLIC ACCOUNTANT Neil O'Brien

PWC QATAR Ferdinand Ray Ona II

NOBLE GLOBAL LOGISTICS Michael Palmer

SQUIRE PATTON BOGGS (MEA) LLP Sony Pereira NATIONAL SHIPPING

AND MARINE SERVICES COMPANY WLL Paul Prescott

PINSENT MASONS LLP Lilia Sabbagh

BADRI AND SALIM EL MEOUCHI LAW FIRM, MEMBER OF INTERLEGES

Mohamed Samy MINISTRY OF JUSTICE

Murad Sawalha AL TAMIMI & COMPANY IN ASSOCIATION WITH ADV. MOHAMMED AL MARRI

Zain Al Abdin Sharar QATAR INTERNATIONAL COURT AND DISPUTE RESOLUTION CENTRE

Ali Sophie TALAL ABU-GHAZALEH LEGAL (TAG-LEGAL)

ROMANIA

Daniel Alexie MARAVELA & ASOCIAȚII

Cosmin Anghel CLIFFORD CHANCE BADEA SPRL

Mihai Anghel *ȚUCA ZBÂRCEA & ASOCIAȚII* Gabriela Anton

ŢUCA ZBÂRCEA & ASOCIAŢII Raluca Diana Antonescu

NESTOR NESTOR DICULESCU KINGSTON PETERSEN Francesco Atanasio

Francesco At ENEL Ioana Avram EVERSHEDS LINA & GUIA SCA Cristina Badea

NESTOR NESTOR DICULESCU KINGSTON PETERSEN Anca Băițan

MARAVELA & ASOCIAȚII

Georgiana Balan D&B DAVID ŞI BAIAS LAW FIRM Florina Balanescu FNFI

Irina Elena Bănică POP & PARTNERS SCA ATTORNEYS-AT-LAW

Sorina Baroi MARAVELA & ASOCIAȚII

Monica Biciusca ANGHEL STABB & PARTNERS

Sebastian Boc WOLF THEISS

Maria Cambien PWC ROMANIA

George Căta MUȘAT & ASOCIAȚII

loana Cercel D&B DAVID și BAIAS LAW FIRM

Marius Chelaru STOICA & ASOCIAȚII— SOCIETATE CIVILĂ DE AVOCAȚI

Teodor Chirvase

Razvan Constantinescu DENTONS EUROPE—TODOR SI ASOCIATII SPARL

Anamaria Corbescu DENTONS EUROPE—TODOR SI ASOCIATII SPARL

Tiberiu Csaki DENTONS EUROPE—TODOR SI ASOCIATII SPARL

Radu Damaschin NESTOR NESTOR DICULESCU KINGSTON PETERSEN

Anca Danilescu ZAMFIRESCU RACOȚI & PARTNERS ATTORNEYS-AT-LAW

Dan Dascalu D&B DAVID ȘI BAIAS LAW FIRM Adrian Deaconu

TAXHOUSE SRL

Luminița Dima NESTOR NESTOR DICULESCU KINGSTON PETERSEN

Rodica Dobre PWC ROMANIA

Monia Dobrescu MUŞAT & ASOCIAŢII

Mihai Dolhescu CLIFFORD CHANCE BADEA SPRL

Laura Adina Duca NESTOR NESTOR DICULESCU KINGSTON PETERSEN

Serban Epure BIROUL DE CREDIT

Iulia Ferăstrău-Grigore JINGA & ASOCIAȚII

Adriana Gaspar NESTOR NESTOR DICULESCU KINGSTON PETERSEN

Oana Gavril ŢUCA ZBÂRCEA & ASOCIAŢII

Isabela Gheorghe DENTONS EUROPE—TODOR SI ASOCIATII SPARL George Ghitu *MUŞAT & ASOCIAŢII* Ciprian Glodeanu

WOLF THEISS Adina Grosu DENTONS EUROPE—TODOR SI ASOCIATII SPARL Alexandra Paduraru

Bogdan Papandopol

SI ASOCIATII SPARL

Mircea Parvu

Ada Pascu

Laurentiu Petre

Carolina Pletniuc

MUŞAT & ASOCIAŢII

Alina Elena Popescu

MUSAT & ASOCIATII

POP & PARTNERS SCA

STOICA & ASOCIATII-

Magdalena Raducanu

MARAVELA & ASOCIAȚII

Alexandra-Elena Rimbu

MARAVELA & ASOCIAȚII

MARAVELA & ASOCIATII

DRAKOPOULOS LAW FIRM

Raluca Sanucean TUCA ZBÂRCEA & ASOCIATII

DENTONS FUROPE-TODOR

DENTONS FUROPE-TODOR

ANGHEL STABB & PARTNERS

NESTOR NESTOR DICULESCU KINGSTON PETERSEN

MUŞAT & ASOCIAŢII

CLIFFORD CHANCE BADEA SPRL

-TODOR

SI ASOCIATII SPARL

Dana Rădulescu

Argentina Rafail

Corina Ricman

Bogdan Riti

Ioan Roman

Angela Rosca

Adrian Roseti

Cristina Sandu

TAXHOUSE SRL

Andrei Săvescu

SĂVESCU & ASOCIATI

Adina Mihaela Simion

SI ASOCIATII SPARL

MUSAT & ASOCIATII

SI ASOCIATII SPARL

Corina Simion

Alina Solschi

Oana Soviani

David Stabb

Ionut Stancu

PWC ROMANIA

TAXHOUSE SRL

DENTONS EUROPE-

SI ASOCIATII SPARL

SOCIETATE CIVILĂ DE AVOCAŢI

DENTONS EUROPE-TODOR

ATTORNEYS-AT-LAW

Mariana Popescu

Tiberiu Potyesz

RITRANS I TD

Olga Preda

Laura Radu

Iulian Ponescu

MARAVELA & ASOCIAȚII

NATIONAL BANK OF ROMANIA

Alina Pintica

Mihai Popa

DRAKOPOULOS LAW FIRM

DENTONS EUROPE-TODOR

SCPA PARVU SI ASOCIATII

SCPA PARVU SI ASOCIATII

MARAVELA & ASOCIAȚII

SĂVESCU & ASOCIAȚII

TUCA ZBÂRCEA & ASOCIAȚII

EVERSHEDS LINA & GUIA SCA

Ovidiu-Theodor Pârvu

Ana-Maria Hrituc PROTOPOPESCU, PUSCAS SI ASOCIAȚII

Alexandra Ichim

Mihaela loja NESTOR NESTOR DICULESCU KINGSTON PETERSEN

Diana Emanuela Ispas NESTOR NESTOR DICULESCU KINGSTON PETERSEN

Andra Joacalesne ANGHEL STABB & PARTNERS

Cristian Lina EVERSHEDS LINA & GUIA SCA

Edita Lovin RETIRED JUDGE OF ROMANIAN SUPREME COURT OF JUSTICE

lleana Lucian MUŞAT & ASOCIAŢII

Flavia Lungu NESTOR NESTOR DICULESCU KINGSTON PETERSEN

Smaranda Mandrescu POP & PARTNERS SCA ATTORNEYS-AT-LAW

Gelu Titus Maravela MARAVELA & ASOCIAȚII

KINGSTON PETERSEN

MARAVELA & ASOCIATII

Maria Cristina Metelet

POP & PARTNERS SCA

ATTORNEYS-AT-LAW

Cătălina Mihăilescu

Mădălina Mihalcea

Stefan Mihartescu

Mihaela Mitroi

PWC ROMANIA

Cosmin Mocanu

& ASOCIATII

Flaviu Nanu

I AW FIRM

Raluca Niță

WOLF THEISS

Adriana Neagoe

STRATULA MOCANU

Gabriela Muresan

ZAMFIRESCU RACOŢI &

TUCA ZBÂRCEA & ASOCIAȚII

PARTNERS ATTORNEYS-AT-LAW

D&B DAVID ȘI BAIAS LAW FIRM

CLIFFORD CHANCE BADEA SPRL

NATIONAL BANK OF ROMANIA

NESTOR NESTOR DICULESCU

Theodor Catalin Nicolescu

Manuela Marina Nestor

KINGSTON PETERSEN

NICOLESCU & PERIANU

MARAVELA & ASOCIAȚII

Raluca Onufreiciuc

Andrei Ormenean

MUŞAT & ASOCIAŢII

SĂVESCU & ASOCIAȚII

Neil McGregor

Mirela Metea

Alexandra-Mikaela Mărutoiu

NESTOR NESTOR DICULESCU

MCGREGOR & PARTNERS SCA

Marie-Jeanne Stefanescu RATEN-CITON

Tania Stefanita TAXHOUSE SRL

Irina Stoicescu EVERSHEDS LINA & GUIA SCA

Sorin Corneliu Stratula STRATULA MOCANU

& ASOCIATII Felix Tapai MARAVELA & ASOCIATII

Diana Tătulescu

NESTOR NESTOR DICULESCU KINGSTON PETERSEN

Amelia Teis D&B DAVID SI BAIAS LAW FIRM

Ciprian Timofte TUCA ZBÂRCEA & ASOCIAȚII

Anda Todor DENTONS EUROPE-TODOR SI ASOCIATII SPARI

Adela Topescu PWC ROMANIA

Madalina Trifan DENTONS EUROPE-TODOR SI ASOCIATII SPARI

Ada Țucă **JINGA & ASOCIATII**

Cristina Tutuianu PWC ROMANIA

Andrei Vartires DENTONS EUROPE—TODOR SI ASOCIATII SPARL

Cosmin Vasilescu DENTONS EUROPE-TODOR SI ASOCIATII SPARL

Anca Vatasoiu MUŞAT & ASOCIAŢII

Cristina Gabriela Vedel POP & PARTNERS SCA ATTORNEYS-AT-LAW

Luigi Vendrami DHL INTERNATIONAL ROMANIA Daniel Nicolae Vinerean

Maria Vlad **JINGA & ASOCIATII**

Andrei Vlasin D&B DAVID ŞI BAIAS LAW FIRM

RUSSIAN FEDERATION

ARCKITEKTURNAYA MASTERSKAYA MIRONOVA

FEDERAL CUSTOMS SERVICE FEDERAL SERVICE FOR STATE REGISTRATION, CADASTER AND CARTOGRAPHY IN MOSCOW

FEDERAL SERVICE FOR STATE REGISTRATION, CADASTER AND CARTOGRAPHY IN ST. PETERSBURG

FORTE TAX & LAW IIC

SAINT PETERSBURG SUPPLY COMPANY

Andrei Afanasiev RAKER MCKENZIE

Anna Afanasveva KHRENOV & PARTNERS

Teymur Akhundov AĹRUD LAW FIRM

Vera Akimkina Anton Aleksandrov MONASTYRSKY, ZYUBA, STEPANOV & PARTNERS

Aleksey Alekseevich Dobashin KROST CONSTRUCTION Mikhail Alyabyev

ART DE LEX Anatoly E. Andriash NORTON ROSE FULBRIGHT (CENTRAL EUROPE) LLP

Alexandr Androsov MOSENERGOSBYT Olga Anikina

BAKER MCKENZIE

Mikhail Antonov ASPECTUM LAW FRIM

Evgeniy Arbuzov ART DE LEX

David Arziani DECHERT I LP

Suren Avakov AVAKOV TARASOV & PARTNERS

Vladimir S. Averyanov

LAW OFFICE OF AVERYANOV & OLENEV Maksim Anatolyevich Bagel

GARANT ENERGO Stefan Bakh

PUBLISHING HOUSE CUSTOMS TERMINALS Tatiana Baklashova

YUST LAW FIRM Vladimir Barbolin CLIFFORD CHANCE

Polina Bardina PEPELIAEV GROUP

Marc Bartholomy CLIFFORD CHANCE

Maryana Batalova DECHERT LLP

Roman Belanov KHRENOV & PARTNERS

Evgenia Belokon NORTON ROSE FULBRIGHT (CENTRAL EUROPE) LLP

Kirill Belyakov ASPECTUM LAW FRIM

Victoria Belykh OKB-UNITED CREDIT BUREAU

Artem Berlin KACHKIN & PARTNERS Dmitry Bessolitsyn

PRICEWATERHOUSECOOPERS

Nikita Beylin SQUIRE PATTON BOGGS Moscow LLC

Ekaterina Boeva ALRUD LAW FIRM

LEGAL

Sergey Bogatyev BEITEN BURKHARDT RECHTSANWÄLTE (ATTORNEYS-AT-LAW)

Ruslana Bogdanova FAKT

Andrey Bondarchuk COMMITTEE ON LIRBAN DEVELOPMENT AND ARCHITECTURE OF ST. PETERSBURG

Thomas Brand BRAND & PARTNER Dmitry Bubly NOTARY DMITRY BUBLY Anna Burdina

KHRENOV & PARTNERS Andrei Butsukin MINISTRY OF FINANCE

Maria Bykovskava GIDE LOYRETTE NOUEL, MEMBER OF LEX MUNDI

Elena Chernevskava Dmitry Churin

CAPITAL LEGAL SERVICES Svetlana Dagadina

CLIFF LEGAL SERVICES

Darva Degtvareva ALRUD LAW FIRM

Tatyana Dementyeva ARBITR LEGAL BUREAU

Yana Dianova GRATA INTERNATIONAL

Daniel Dmitriev ENERGIA LLC

Olga Duchenko

KACHKIN & PARTNERS Anastasia Dukhina

CAPITAL LEGAL SERVICES

Pavel Dunaev DECHERT I I P

Anton Dzhuplin

ALRUD I AW FIRM Alexey Eliseenko

KACHKIN & PARTNERS Victoria Feleshtin LEVINE BRIDGE

Ilya Fomin GOLSBLAT BLP

laor Gorokhov

CAPITAL LEGAL SERVICES Anton Grebennikov

FWD LLC Vladimir Grigoriyev

COMMITTEE ON URBAN DEVELOPMENT AND ARCHITECTURE OF ST. PETERSBURG

laor Guschev DUVERNOIX LEGAL

George Gutiev GOI SRI AT RI P

Roman Ibriyev MOESK

Eugene Isaev AWARA GROUP

Anton Isakov GOLSBLAT BLP

Andrey Ivanov KHRENOV & PARTNERS

Marya Ivoylova KHRENOV & PARTNERS

Anton Kabakov AWARA GROUP

Polina Kachkina KACHKIN & PARTNERS

Maxim Kalinin BAKER MCKENZIE

Nadezhda Karavanova DEPARTMENT OF URBAN PLANNING POLICY OF MOSCOW

Alexey Karchiomov EGOROV PUGINSKY AFANASIEV & PARTNERS Denis Konstantinovich Karetkin I FNAVIASNAR

ACKNOWLEDGMENTS

Roman Viktorovich Kurzener

BUDMAKS CONSTRUCTION

CASTRÉN & SNELLMAN

INTERNATIONAL LTD.

Sergey Likhachev

GOLSBLAT BLP

Yulia Litovtseva

PEPELIAEV GROUP

Dmitry Lobachev

Evgeny Lobanovsky

ALRUD LAW FIRM

Maxim Losik

Olea Lovtsov

Stepan Lubavsky

Yulia Ludinova

COMMITTEE ON URBAN

Aleksandr Lyuboserdov

PROFESSIONAL LEGAL CENTER

Alexei Yurievich Makarovsky

INSTITUTIONAL INVESTORS

SOURF PATTON BOGGS

DEVELOPMENT AND

ARCHITECTURE OF

ST. PFTFRSBURG

Sergey Lyadov

TRANS BUSINESS

Dmitry Magonya

Ivan Maksimov

Elena Malevich

MOSCOW LLC

Alisa Manaka

Oleg Matyash

Ekaterina Mayorova

ALRUD LAW FIRM

Vladimir Meleshin

EXPRESS REGISTRATOR

Stanislav Mikhaylov

Ksenia Mikhaylova

CLIFFORD CHANCE

KHRENOV & PARTNERS

INSTITUTIONAL INVESTORS

Andrey Minaev

Andrey Morozov

ASSOCIATION OF

Michael Morozov

Sergey Morozov

Natalya Morozova

SCHNEIDER GROUP

Kliment Nechaev CAPITAL LEGAL SERVICES

VINSÓN & ELKINS

Elena Nazarova

KHRENOV & PARTNERS

KPMG RUSSIA

HOLDING RBI

MOESK

DENTONS

Ekaterina Malinina

KHRENOV & PARTNERS

ASSOCIATION OF

ART DE LEX

MOESK

DENTONS

FINEC

KHRENOV & PARTNERS

CASTRÉN & SNELLMAN

INTERNATIONAL LTD.

APPROVAL CENTER

Sergei L. Lazarev

RUSSIN & VECCHI

Ekaterina Lazorina

PWC RUSSIA

Seraei Lee

Bogdan Lebed

283

Pavel Karpunin CAPITAL LEGAL SERVICES

Ekaterina Karunets BAKER MCKENZIE

Ivan Khaydurov HOUGH TROFIMOV

& PARTNERS Alexander Khretinin HERBERT SMITH FREEHILLS CIS LLP

Viktoria Kim HYUNDAI MOTOR MANUFACTURING RUS, LLC

Snezhana Kitaeva

BUZKO & PARTNERS

Jeanna Kolesnikova

Vadim Kolomnikov

Aleksev Konevsky

PEPELIÁEV GROUP

Alexander Korkin

BAKER MCKENZIE

Alexandr Korneev

PUPLIC JOINT STOCK

COMPANY ROSSETI

MONASTYRSKY, ZYUBA,

STEPANOV & PARTNERS

Evgenia Korotkova

Anna Aleksandrovna

CISC BALTIYSKAYA

Evgeniy Koshkarov

Igor Kostennikov

YUST LAW FIRM

Vadim Kovalyov

Alvona Kozvreva

Ekaterina Krylova

Elena Kukushkina

BAKER MCKENZIE

Leonid Kulakov

ASSOCIATION

CAPITAL LEGAL SERVICES

NORTON ROSE FULBRIGHT

(CENTRAL EUROPE) LLP

MOSCOW INVESTORS

COMMITTEE ON URBAN

KULKOV, KOLOTILOV &

DEVELOPMENT AND

ARCHITECTURE OF

ST. PETERSBURG

Yaroslav Kulik

Maxim Kulkov

PARTNERS (KK&P)

ALRUD LAW FIRM

Dmitry Kuptsov

ART DE LEX

Yuri Kovalev

VOSKHOD

ZHEMCHUZHINA

DECHERT LLE

Korshunova

ARIVIST

Ivan Korolenko

I EVINE BRIDGE

Sergev Korolev

FEDERAL TAX SERVICE OF

THE RUSSIAN FEDERATION

PLESHAKOV, USHKALOV

DEBEVOISE & PLIMPTON LLP

Vitaly Kolesnikov

LENENERGO

Ilva Kokorin

& PARTNERS

Dmitry Nekrestyanov KACHKIN & PARTNERS

Tatyana Neveeva EGOROV PUGINSKY AFANASIEV & PARTNERS

Alexey Nikitin BORENIUS ATTORNEYS

RUSSIA LTD. Gennady Odarich PRICEWATERHOUSECOOPERS LEGAL

Elena Odud AWARA GROUP

Elena Ogawa LEVINE BRIDGE

Irina Onikienko CAPITAL LEGAL SERVICES

Aleksey Overchuk FEDERAL TAX SERVICE OF THE RUSSIAN FEDERATION

Olga Pankova BAKER MCKENZIE

Larisa Peshekhonova EGOROV PUGINSKY AFANASIEV & PARTNERS

Irina Peskova MOSENERGOSBYT

Maya Petrova BORENIUS ATTORNEYS RUSSIA LTD.

Daniil Petrukh CAPITAL LEGAL SERVICES

Sergey Pikin ENERGY DEVELOPMENT FUND

Leonid Poloskov Anna Ponomareva

GOLSBLAT BLP Sergei Vladimirovich Popov

SKIV LLC Alexandr Pyatigor

MOESK Alexander Rostovsky

CASTRÉN & SNELLMAN INTERNATIONAL LTD.

Alexander Rudyakov YUST LAW FIRM

Anna Rybalko DELOITTE & TOUCHE CIS Gudisa Sakania

MOESK

Kirill Saskov KACHKIN & PARTNERS

Ulf Schneider SCHNEIDER GROUP

Igor Semyonov BUSINESS-INVESTPROM

Lyubov Severinova LENTORG

Vladimir Shabanov YIT SAINT-PETERSBURG JSC

Anna Shalaginova LSR NEDVIZHIMOST-C3

Alexei Shcherbakov TSDS GROUP OF COMPANIES

Alexander Shevchuk ASSOCIATION OF INSTITUTIONAL INVESTORS

Aleksandra Shishova NEKTOROV, SAVELIEV & PARTNERS

Tatiana Shlenchakova DECHERT LLP Dmitry Shunaev HERBERT SMITH FREEHILLS CIS LLP

Vitaly Silin NEKTOROV, SAVELIEV & PARTNERS

Vladimir Skrynnik JUS PRIVATUM LAW FIRM Mihail Sergeevich Smolko GSP GROUP

Nikolay Solodovnikov PEPELIAEV GROUP

Julia Solomkina I EVINE BRIDGE

Ksenia Soloschenko CASTRÉN & SNELLMAN INTERNATIONAL LTD.

Elena Solovyeva MOSCOW INVESTORS ASSOCIATION

Denis Nikolaevich Sorokin

Sergey Sosnovsky PEPELIAEV GROUP

Armen Stepanian OPEN LAW

Timothy Stubbs DENTONS

> Ilya Sukharnikov EY VALUATION AND ADVISORY SERVICES LLC

> Andrey Sukhov DEPARTMENT OF URBAN PLANNING POLICY OF MOSCOW

Anna Sviridova DENTONS

Dmitry Tarasov AVAKOV TARASOV & PARTNERS

Ilya Tarbaev ABZ-DORSTROY

Tatiana Tereshchenko PRIME ADVICE ST. PETERSBURG LAW OFFICE

Vladlena Teryokhina PRICEWATERHOUSECOOPERS LEGAL

Evgeny Timofeev GOLSBLAT BLP

Sergey A. Treshchev SQUIRE PATTON BOGGS MOSCOW LLC

Alexander Tsakoev NORTON ROSE FULBRIGHT (CENTRAL EUROPE) LLP

Liubov Tsvetkova MOSCOW INVESTORS ASSOCIATION

Arman Tumasyan

NEKTOROV, SÁVELIEV & PARTNERS Alexandra Ulezko

KACHKIN & PARTNERS Vyacheslav Ushkalov PLESHAKOV, USHKALOV

& PARTNERS Artem Vasyutin DELOITTE & TOUCHE CIS

DELOITTE & IOUCHE CIS Inna Vavilova PRIME ADVICE ST. PETERSBURG LAW OFFICE

Stanislav Veselov ALRUD LAW FIRM Dmitry Vlasov KULKOV, KOLOTILOV & PARTNERS (KK&P)

Aleksei Volkov NATIONAL BUREAU OF CREDIT HISTORIES

Alexander Volynets DENTONS Vilena Voronich

RUSSIN & VECCHI Elena Yakusheva

PLESHAKOV, USHKALOV & PARTNERS

Andrey Yakushin CENTRAL BANK OF RUSSIA Vadim Yudenkov

GEOTECHNIC LLC

Sergey Yurlov SQUIRE PATTON BOGGS MOSCOW LLC

Vladislav Zabrodin CAPITAL LEGAL SERVICES

Roman Zaitsev DENTONS

Marina Zaykova CLOSED STOCK COMPANY STS ENERGY

Roman Zhavner EGOROV PUGINSKY AFANASIEV & PARTNERS

Evgeny Zhilin YUST LAW FIRM

Ekaterina Znamenskaya NEKTOROV, SAVELIEV & PARTNERS

RWANDA

BOLLORÉ AFRICA LOGISTICS ETHOS ATTORNEYS & CONSULTANTS

Nzeyimana Aaron CMA-CGM RWANDA

Ndaru Abdul TRANSAFRICA CONTAINER TRANSPORT LTD.

Saleh Abdullah HEALY CONSULTANTS GROUP PLC

Angel Phionah Ampurire TRUST LAW CHAMBERS

Ray Amusengeri PWC

Alberto Basomingera CABINET ZÉNITH LAW FIRM

Louis de Gonzague Mukerangabo ELECTRITE

Kunal Fabiani

Paul Frobisher Mugambwa PWC

Patrick Gashagaza GPO PARTNERS RWANDA Jean Havugimana

ECODESEP LTD.

Auwany Iligira RWANDA ENERGY UTILITY CORPORATION LIMITED

Johnson Kabera KIGALI ALLIED ADVOCATES

FICE Assiel Kamanzi NOTARY PUBLIC

> Désiré Kamanzi ENSAFRICA RWANDA

Tushabe Karim RWANDA DEVELOPMENT BOARD LESA MA PENN

Fiona Ev

VAAI HOGLUND &

TAMATI LAW FIRM

Anthony Frazier

Heather-Latu

Alatina loelu

LATU LAWYERS

SMALL BUSINESS

ENTERPRISE CENTRE

Fa'aolesa Katopau T. Ainu'u

MINISTRY OF JUSTICE &

Matafeo George Latu

PUBLIC ACCOUNTANT

Atuaisaute Misipati

ENTERPRISE CENTRE

SOLOI SURVEY SERVICES

STEWART ARCHITECTURE

ENGINEERS SAMOA (IPES)

MINISTRY OF COMMERCE,

Lautimuia Afoa Uelese Vaai

INDUSTRY AND LABOUR

CENTRAL BANK OF THE

REPUBLIC OF SAN MARINO

SAMOA SHIPPING

SAN MARINO

Simone Arcangeli

Renzo Balsimelli

Αννοςατο ε Νοταιο

LIFFICIO LIRBANISTICA

STUDIO COMMERCIALE

STUDIO LEGALE E NOTARILE

STUDIO LEGALE E NOTARILE

Gian Luca Belluzzi

Gianna Burgagni

Cecilia Cardogna

Vincent Cecchetti

& ASSOCIATI

Debora Cenni

Alberto Chezzi

STUDIO CHEZZI

BANCA AGRICOLA

Fabio Di Pasquale

STUDIO I EGALE DI

Laura Ferretti

ECONOMIA

Marcello Forcellini

STUDIO CHEZZI

PASQUALE AVV. FABIO

SEGRETERIA DI STATO

INDUSTRIA ARTIGIANATO E

COMMERCIO TRASPORTI E

RICERCA-DIPARTIMENTO

COMMERCIALE S.P.A.

Alessandro de Mattia

AZIENDA AUTONOMA DI

STATO PER I SERVIZI PUBBLICI

Marco Ciacci

CECCHETTI, ALBANI

RFI I UZZI

SERVICES I TD

INSTITUTION OF PROFESSIONAL

SMALL BUSINESS

Keilani Soloi

Helen Uiese

Wilber Stewart

Leiataua Tom Tinai

LATU LAWYERS

Tuala Pat Leota

Tima Leavai

LEAVAI LAW

COURTS ADMINISTRATION

Taulapapa Brenda

CLARKE EY KORIA LAWYERS

Eudes Kayumba LANDMARK STUDIO

Théophile Kazeneza CABINET D'AVOCATS KAZENEZA

Lewis Manzi Rugema LAWYER

Merard Mpabwanamaguru CITY OF KIGALI—ONE STOP CENTER FOR CONSTRUCTION

Elonie Mukandoli NATIONAL BANK OF RWANDA

Pascal Mutesa RWANDA ENERGY UTILITY CORPORATION LIMITED

RWANDA ENERGY UTILITY

CORPORATION LIMITED

Thierry Ngoga Gakuba

RWANDA LAND MANAGEMENT

LEGAL LINE PARTNERS

AND USE AUTHORITY,

AND DEVELOPMENT

Issa Nkurunziza

BOARD (NAEB)

Martin Nkurunziza

MULINDI FACTORY

COMPANY LIMITED

OFFICE OF THE REGISTRAR OF LAND TITLES

NATIONAL AGRICULTURAL

GPO PARTNERS RWANDA

Oreste Nshimiyimana

Jean Marie Ntakirutinka

TRUST LAW CHAMBERS

Dieudonne Nzafashwanayo

ENSAFRICA RWANDA

Pius Ntazinda

Nelson Ogara

BRALIRWA LTD.

Fred Rwihunda

Yves Sangano

Landry Subira

Valence Tuyizere

PWC

PWC

Christy Nyarwaya

ENSAFRICA RWANDA

Josue Penaloza Quispe

RFM ENGINEERING LTD.

ENSAFRICA RWANDA

RWANDA ENERGY LITHITY

CORPORATION LIMITED

Asante Twagira ENSAFRICA RWANDA

Maureen Wamahiu

CREDIT REFERENCE

Stephen Zawadi

SAMOA

BUREAU AFRICA LTD.

BETHAM BROTHERS

ENTERPRISES I TD

MILLENNIUM LAW CHAMBERS

K-SOLUTIONS AND PARTNERS

EXPORT DEVELOPMENT

Tite Niyibizi INSTITUTE OF LEGAL PRACTICE

Grace Nishimwe

Philippe Nahayo MULINDI FACTORY COMPANY LIMITED Yannick Ngabonziza Simone Gatti WORLD LINE

Marina Giovagnoli STUDIO GIOVAGNOLI

Cinzia Guerretti WORLD LINE

Anna Maria Lonfernini STUDIO LEGALE E NOTARILE LONFERNINI

Lucia Mazza UFFICIO TECNICO DEL CATASTO

Daniela Mina

Gianluca Minguzzi ANTAO PROGETTI S.P.A.

Emanuela Montanari BANCA AGRICOLA COMMERCIALE S.P.A.

Lorenzo Moretti STUDIO LEGALE E NOTARILE

Alfredo Nicolini LAWYER

Sara Pelliccioni STUDIO LEGALE E NOTARILE AVV. MATTEO MULARONI—N ASSOCIAZIONE CON BUSSOLETTI NUZZO & ASSOCIATI

Cesare Pisani TELECOM ITALIA SAN MARINO S.P.A.

Giuseppe Ragini STUDIO LEGALE E NOTARILE GIUSEPPE RAGINI

Daniela Reffi UFFICIO TECNICO DEL CATASTO

SÃO TOMÉ AND PRÍNCIPE

AGER—AUTORIDADE GERAL DE REGULACAO GUICHÉ ÚNICO PARA EMPRESAS

António de Barros A. Aguiar SOCOGESTA

Eudes Aguiar AGUIAR & PEDRONHO STUDIO

Carolina Almeida MIRANDA & ASSOCIADOS

Adelino Amado Pereira OADL & ASSOCIADOS, SOCIEDADE DE ADVOGADOS, RL

Luisenda Andrade DIRECÇÃO GERAL DAS ALFÂNDEGAS

Jeanine Batalha Ferreira PWC PORTUGAL

Lara Beirão CENTRAL BANK OF SÃO TOMÉ E PRÍNCIPE

Miris Botelho Bernardo TRIBUNAL DE 1A INSTANCIA DE SAO TOMÉ (JUIZO CIVEL)

Paula Caldeira Dutschmann MIRANDA & ASSOCIADOS Jaime Carvalho Esteves

PWC PORTUGAL

Tânia Cascais MIRANDA & ASSOCIADOS

Inês Barbosa Cunha PWC PORTUGAL

Cláudia do Carmo Santos MIRANDA & ASSOCIADOS

Maria Figueiredo MIRANDA & ASSOCIADOS Saul Fonseca MIRANDA & ASSOCIADOS Abdulay Godinho

DIRECÇÃO DOS REGISTOS E NOTARIADO DE SÃO TOMÉ Filipa Goncalves

STP COUNSEL, MEMBER OF THE MIRANDA ALLIANCE

Pascoal Lima Dos Santos Daio LAWYER Sofia Martins

STP COUNSEL, MEMBER OF THE MIRANDA ALLIANCE

Herlander Rossi Medeiros DIRECÇÃO GERAL DOS REGISTROS E DO NOTARIADO

Virna Neves STP COUNSEL, MEMBER OF THE MIRANDA ALLIANCE

Ana Posser POSSER DA COSTA ADVOGADOS ASSOCIADOS

Hugo Rita TERRA FORMA Leonor Rocha MIRANDA & ASSOCIADOS

Mário Teixeira *CONSTROME* Manikson Trigueiros

POSSER DA COSTA ADVOGADOS ASSOCIADOS

SAUDI ARABIA

DELOITTE AND TOUCHE & CO.—CHARTERED ACCOUNTANTS

THE LAW FIRM OF HATEM ABBAS GHAZZAWI & CO. SAUDI PORTS AUTHORITY Saleh A. Al-Oufi TAQNIA

Fayyaz Ahmad JONES LANG LASALLE

Ahmad Ali Alobaishi MERAS

Looaye M. Al-Akkas VINSON & ELKINS

Naif Bader Al-Harbi UNIFIED REGISTRY—MINISTRY OF COMMERCE & INDUSTRY

Anas Akel MESHAL AL AKEEL LAW FIRM Waleed Al Bassam ABDULELAH & IBRAHIM

ABDULAZIZ ALMOUSA SON'S COMPANY

Fayez Al Debs PWC SAUDI ARABIA

Hassoun Al Hassoun The LAW FIRM OF MEDHAT GAROUB

Naif Al Jbaly AL JBALY LAW FIRM

Mohammed Al Khliwi DIAZ, REUS & TARG, LLP Faisal Al Otaibi

THE LAW FIRM OF MEDHAT GAROUB Tariq Al Sunaid

KPMG Sulaiman Al Tuwaijri SAUDI ARABIAN GENERAL INVESTMENT AUTHORITY

Khalid Al-Abdulkareem CLIFFORD CHANCE Gihad Al-Amri Dr. MOHAMED AL-AMRI & CO.

Khalid Alaraj SAUDI ARABIA CUSTOMS Nizar Al-Awwad

SAUDI CREDIT BUREAU—SIMAH Mohammed Aldakan

SAUDI ARABIA CUSTOMS Saad Al-Dileym

CLIFFORD CHANCE Eisa Aleisa

SAUDI ARABIA CUSTOMS

Abdullah Al-Hagbani PETROCHEMICAL MANUFACTURERS COMMITTEE (PMC)

Mansour Alhaidary

Hesham Al-Homoud AL TAMIMI & COMPANY ADVOCATES & LEGAL CONSULTANTS

Omar AlHoshan ALHOSHAN CPAS & CONSULTANTS—MEMBER OF RUSSELL BEDFORD INTERNATIONAL

Ahmad Alkassem TALAL ABU-GHAZALEH LEGAL (TAG-LEGAL)

Mohammed Alkhliwi DIAZ REUS

Aiman Meqham Almeqham AL-MEQHAM CERTIFIED PUBLIC ACCOUNTANTS

Rami Ibrahim Alnajjar UNIFIED REGISTRY—MINISTRY OF COMMERCE & INDUSTRY

Naif I. Alnammi SAUDI ARABIA CUSTOMS

Ayedh Al-Otaibi SAUDI ARABIAN GENERAL INVESTMENT AUTHORITY

Sultan Alqudiry SAUDI CREDIT BUREAU—SIMAH

Yousef AlRashdan

Omar Alrasheed OMAR ALRASHEED & PARTNERS LAW FIRM

Waleed Khaled AlRudaian SAUDI ARABIAN GENERAL INVESTMENT AUTHORITY

Ahmad Alsadhan CLIFFORD CHANCE

Khaled A. Al-Sarra SAUDI AKNAN CONSULTANTS

Anwaar Alshammari SHEARMAN & STERLING LLP

Abdulmohsen Alshenify SAUDI ARABIA CUSTOMS

Wisam AlSindi ALSINDI LAW FIRM

Abdullah Alsowayan SAUDI ARABIAN MONETARY AGENCY

Badr Fahad AlSudairi BFS ARCHITECTS

Omar Alzamil ABDULLAH ALZAMIL CONTRACTING

Lamisse Bajunaid ALSINDI LAW FIRM John Balouziyeh

ACKNOWLEDGMENTS

Baidalaye Cissokho

DU SENEGAL

Ibrahima Diagne

GAINDE 2000

Maciré Diallo

CHAMBRE DES NOTAIRES

Amadou Diouldé Diallo

ET DE L'ASSAINISSEMENT

SCP NDIAYE DIAGNE &

Abdoul Aziz Diena

AGRÉE DE DAKAR

Mohamed Dieng

GENI & KEBE

Amadou Diop

GAINDE 2000

Angelique Pouye Diop

DE LA PROMOTION DE

ART INGÉNIERIE SUARL

COUMBA NOR THIAM

IMPÔTS ET DOMAINES

Abdoulaye Drame

Moustapha Faye

Catherine Faye Diop

SOCIÉTÉ CIVILE

DU SÉNÉGAL

Antoine Gomis

DIRECTION GÉNÉRALE DES

CABINET ABDOULAYE DRAME

PROFESSIONNELLE D'AVOCATS

FRANCOIS SARR & ASSOCIÉS

ORDRE DES ARCHITECTES

SCP SENGHOR & SARR.

PRICEWATERHOUSECOOPERS

APIX AGENCE CHARGÉE

I 'INVESTISSEMENT ET DES

PRICEWATERHOUSECOOPERS

FTUDE ME PATRICIA LAKE DIOP

DE LA PROMOTION DE

GRANDS TRAVAUX

TAX & LEGAL SA

AVOCAT À LA COUR

Mouhamed Kebe

Patricia Lake Diop

Mamadou Lamine Ba

DE LA PROMOTION DE

GRANDS TRAVAUX

Doudou Charles Lo

FINKONE TRANSIT SA

Cheikh Loum Pouye

FINKONE TRANSIT SA

Moussa Mbacke

ETUDE NOTARIALE

MOUSSA MBACKE

Mamadou Mbaye

SCP MAME ADÁMA

GUEYE & ASSOCIÉS

APIX AGENCE CHARGÉE

L'INVESTISSEMENT ET DES

NOTAIRES ASSOCIÉS

Papa Bathie Gueye

RMA SÉNÉGAI

Matthias Hubert

TAX & LEGAL SA

Malick Kandji

Mahi Kane

Sidv Kanoute

GENI & KEBE

GRANDS TRAVAUX

Fodé Diop

Oumar Diop

Ousmane Diouf

APIX AGENCE CHARGE

L'INVESTISSEMENT ET DES

CENTRE DE GESTION

MINISTÈRE DE L'URBANISME

DIALLO NOTAIRES ASSOCIÉS

285

Nouf Bannan *ALSINDI LAW FIRM* Nada Bashammakh

ALSINDI LAW FIRM Mohammed Bashraheel

Ihsan Bu Hulaiga JOATHA CONSULTING

Hanan Eesa DENTONS

Ahmad Garoub THE LAW FIRM OF MEDHAT GAROUB

Majed Mohammed Garoub LAW FIRM OF MAJED M. GAROUB

Medhat Garoub THE LAW FIRM OF MEDHAT GAROUB

Abdullah Habardi ABDULLAH HABARDI OFFICE OF LAWYERS AND CONSULTANTS

Fehem Hashmi CLIFFORD CHANCE

Chadi F. Hourani HOURANI & ASSOCIATES

Vijeesh M.K. ARABCO LOGISTICS

Zaid Mahayni SEDCO HOLDING

Tahir Malik

Humaid Mudhaffr

BURFAU-SIMAH

OMAR ALRASHEED &

PARTNERS I AW FIRM

Faisal Saad Al-Bedah

SAUDI ARABIA CUSTOMS

EVERSHEDS SUTHERLAND

RCS PVT. LTD. BUSINESS

Mohammed Yaghmour

ALZAIBAG CONSULTANTS

PWC SAUDI ARABIA

Abdul Aziz Zaibag

CREDITINFO VOLO

FALL & PARTNERS

Baba Aly Barro

TAX & LEGAL SA

GENI & KEBE

Alassane Boye

Ahmed Tidiane Ba

Mamadou Berthe

CENTRE DE GESTION

AGRÉE DE DAKAR

ATELIER D'ARCHITECTURE

PRICEWÁTERHOUSECOOPERS

SENEGAL

RCEAO

ONAS

SENELEC

Muhammad Anum Saleem

SAUDI CREDIT

Reed Runnels

Jawad Shabir

Arvind Sinha

ADVISORS GROUP

KPMG

Mohammed Majed AlQahtani UNIFIED REGISTRY—MINISTRY OF COMMERCE & INDUSTRY

DB SCHENKER SAUDI ARABIA

Ngouda Mbaye HECTO ENERGY

Saliou Mbaye HECTO ENERGY

Birame Mbaye Seck DIRECTION DU DEVELOPPEMENT URBAIN

Sy Ndiaga SCP SY & KAMARA

Amadou Moustapha Ndiaye SCP NDIAYE DIAGNE & DIALLO NOTAIRES ASSOCIÉS

Elodie Dagneaux Ndiaye APIX AGENCE CHARGÉE DE LA PROMOTION DE L'INVESTISSEMENT ET DES GRANDS TRAVAUX

Faer Ndiaye ARCHITECT

Macodou Ndour CABINET MACODOU NDOUR

Moustapha Ndoye CABINET MAÎTRE MOUSTAPHA NDOYE

Ibrahima Niang ETUDE DE MAÎTRE IBRAHIMA NIANG

Macoumba Niang REGISTRE DU COMMERCE ET DU CREDIT MOBILIER

Souleymane Niang ETUDE DE MAÎTRE IRRAHIMA NIANG

Ba Ousmane TRIBUNAL DE COMMERCE HORS-CLASSE DE DAKAR

Mouhamadou Abass A. Sall LAMTORO STUDIOS

Abibatou Samb-Diouck ETUDE SAMB-DIOUCK

François Sarr SOCIÉTÉ CIVILE PROFESSIONNELLE D'AVOCATS FRANÇOIS SARR & ASSOCIÉS

Daniel-Sédar Senghor SCP SENGHOR & SARR, NOTAIRES ASSOCIÉS Djibril Thiam

ETUDE ME PATRICIA LAKE DIOP

Ndèye Khoudia Tounkara ETUDE ME MAYACINE TOUNKARA ET ASSOCIÉS

SERBIA

AJILON SOLUTIONS DEVELOPMENT

CONSULTING GROUP Milos Anđelković

WOLF THEISS Senka Anđelković

Aleksandar Andrejic PRICA & PARTNERS LAW OFFICE

Aleksandar Arsic PRICEWATERHOUSECOOPERS CONSULTING D.O.O.

Andrea Arsic MARIĆ, MALIŠIĆ & DOSTANIĆ O.A.D.

Vlado Babic AIR SPEED

Marijana Batak PUBLIC POLICY SECRETARIAT, GOVERNMENT OF THE REPUBLIC OF SERBIA Jelena Bojovic NATIONAL ALLIANCE FOR LOCAL ECONOMIC DEVELOPMENT

Bojana Bregovic WOLF THEISS

Milan Brkovic

SERBIAN BANKS Olivera Brković ZAVIŠIN SEMIZ & PARTNERS

Marina Bulatovic

Marija Čabarkapa VASOVIC & PARTNERS LAW OFFICE

Ana Čalić Turudija PRICA & PARTNERS LAW OFFICE

Dragoljub Cibulić BDK ADVOKATI

Jovan Ćirković *HARRISONS*

Vladimir Dabić THE INTERNATIONAL CENTER FOR FINANCIAL MARKET DEVELOPMENT

Marina Dacijar BELGRADE COMMERCIAL COURT

Milan Dakic BDK ADVOKATI

Kristian Dalea MARIĆ, MALIŠIĆ & DOSTANIĆ O.A.D.

Vladimir Dašić BDK ADVOKATI

Gili Dekel DIRECT CAPITAL S, NOVI DOM RED, NEW VENTURE RED

Milica Dekleva ADVOKATSKA KANCELARIJA OLJAČIĆ & TODOROVIĆ

Lidija Djeric LAW OFFICES POPOVIC, POPOVIC & PARTNERS

Uroš Djordjević ŽIVKOVIĆ & SAMARDŽIĆ LAW OFFICE

Jelena Kuveljic Dmitric Veljko Dostanic MARIĆ, MALIŠIĆ & DOSTANIĆ O.A.D.

Dragan Draca PRICEWATERHOUSECOOPERS CONSULTING D.O.O.

llija Drazic

DRAŽIĆ, BEATOVIĆ & PARTNERS LAW OFFICE Dragan Gajin

DOKLESTIC & PARTNERS Jelena Gazivoda

LAW OFFICES JANKOVIĆ, POPOVIĆ & MITIĆ

Marija Gligorević BDK ADVOKATI

Danica Gligorijevic PRICA & PARTNERS LAW OFFICE Ksenija Golubović Filipović ŽIVKOVIĆ & SAMARDŽIĆ LAW OFFICE

Marija Ilić LAW OFFICE ILIĆ

Miloš Ilić ŽIVKOVIĆ & SAMARDŽIĆ LAW OFFICE Marko Janicijevic TOMIC SINDJELIC GROZA LAW OFFICE

Ana Jankov BDK ADVOKATI

Aleksandar Jovićević HARRISONS

Dušan Karalić DMK TAX & FINANCE

Marija Karalić DMK TAX & FINANCE

Ivana Kopilovic KOPILOVIC & KOPILOVIC

Filip Kovacevic DELOITTE D.O.O

Vidak Kovacevic WOLF THEISS

Ivan Krsikapa NINKOVIĆ LAW OFFICE

Ana Krstic

PRICA & PARTNERS LAW OFFICE 7ach Kuvizić

KUVIZIC & TADIC LAW OFFICE

Rada Lacić

KOPILOVIC & KOPILOVIC Kosta D. Lazic LAW OFFICE KOSTA D. LAZIC

Milan Lazić

KN KARANOVIĆ & NIKOLIĆ Ružica Mačukat

SERBIAN BUSINESS REGISTERS AGENCY (SBRA)

Miladin Maglov SERBIAN BUSINESS REGISTERS AGENCY (SBRA)

Aleksandar Mančev PRICA & PARTNERS LAW OFFICE

Aleksandar Marić VASOVIC & PARTNERS LAW OFFICE

Predrag Matić DISTRIBUTION SYSTEM OPERATOR EPS DISTRIBUCIJA D.O.O. BEOGRAD (EPSD)

Ines Matijević-Papulin HARRISONS

Djordje Mijatov LAW OFFICE ILIĆ

Predrag Milenković DRAŽIĆ, BEATOVIĆ & PARTNERS LAW OFFICE

Branko Milovanovic TEBODIN D.O.O.

Milena Mitić KN KARANOVIĆ & NIKOLIĆ

Aleksandar Mladenović MLADENOVIC & STANKOVIC IN COOPERATION WITH ROKAS INTERNATIONAL LAW FIRM

Dejan Mrakovic DELOITTE D.O.O.

Stefan Nešić HARRISONS

Veljko Nešić PRICA & PARTNERS LAW OFFICE

Igor Nikolic DOKLESTIC & PARTNERS

Dimitrije Nikolić GEBRUDER WEISS D.O.O.

Marija Nikolić KOPILOVIC & KOPILOVIC

Djurdje Ninković NINKOVIĆ LAW OFFICE Bojana Noskov WOLF THEISS

Zvonko Obradović SERBIAN BUSINESS REGISTERS AGENCY (SBRA)

Darija Ognjenović PRICA & PARTNERS LAW OFFICE Srećko Vujaković

WITH SCHOENHERR

AGENCY (SBRA)

Miloš Vulić

Djordje Zejak

BDK ADVOKATI

ŽIVKOVIĆ & SAMARDŽIĆ

ŽIVKOVIĆ & SAMARDŽIĆ

PUBLIC UTILITIES CORPORATION

Miloš Živković

I AW OFFICE

I AW OFFICE

SEYCHELLES

POOL & PATEL

Fanette Albert

Justin Bacharie

AUTHORITY

SEYCHELLES

Jules Baker

CIVII STATUS

Paul Barrack

APPI FBY

SEYCHELLES PLANNING

ELECTRICAL CONSULTANT

MINISTRY OF EMPLOYMENT,

IMMIGRATION AND

Karishma Beegoo

SEYCHELLES PLANNING

Terry Biscornet

AUTHORITY

APPI FBY

Juliette Butler

Ronald Cafrine

Petar Chakarov

GROUP PLC

Emmaline Camille

HEALY CONSULTANTS

Francis Chang-Sam

LAW CHAMBERS OF

Alex Ellenberger

Joseph Francois

Bernard Georges

Fred Hoareau

COMPANY AND

LAND REGISTRY

Malcolm Moller

Marcus Naiken

Margaret Nourice

MEJ ELECTRICAL

HUNT, DELTEL & CO. LTD.

STAMP DUTY COMMISSION

Bryan Julie

APPLEBY

Fred Morel

Brian Orr

Flossy Pavet

Wendy Pierre

COMPANY AND

LAND REGISTRY

Khothai Pillay

EY SEYCHELLES

AUTHORITY

FRANCIS CHANG-SAM

SEYCHELLES PLANNING

GEORGES & GEORGES

ADD LOCUS ARCHITECTS LTD.

RRYAN ILLIE LAW CHAMBERS

Igor Živkovski

MORAVČEVIĆ VOJNOVIĆ I

Tanja Vukotić Marinković

SERBIAN BUSINESS REGISTERS

PRICA & PARTNERS LAW OFFICE

PARTNERI IN COOPERATION

Igor Oljačić ADVOKATSKA KANCELARIJA OLJAČIĆ & TODOROVIĆ

Stefan Pavlovic MLADENOVIC & STANKOVIC IN COOPERATION WITH ROKAS INTERNATIONAL LAW FIRM

Časlav Petrović ZAVIŠIN SEMIZ & PARTNERS

Jasmina Petrović CITY OF BELGRADE, URBANISM DEPARTMENT

Ana Popovic ŽIVKOVIĆ & SAMARDŽIĆ LAW OFFICE

Jasmina Radovanović

FOR LOCAL ECONOMIC

PRICEWATERHOUSECOOPERS

NATIONAL ALLIANCE

CONSULTING D O O

Branimir Rajsic KARANOVIC & NIKOLIC

KOPILOVIC & KOPILOVIC

ZAVIŠIN SEMIZ & PARTNERS

MUNICIPALITY OF SURCIN

RED, NEW VENTURE RED

USAID BUSINESS ENABLING PROJECT—BY CARDNO

JOKSOVIĆ, STOJANOVIĆ

ZAVIŠIN SEMIZ & PARTNERS

JOKSOVIC, STOJANOVIĆ

ŽIVKOVIĆ & SAMARDŽIĆ

MUNICIPALITY OF SURCIN

SERBIAN BUSINESS REGISTERS

PRICA & PARTNERS LAW OFFICE

EMERGING MARKETS USA LTD.

Dragana Stanojević

Petar Stojanović

AND PARTNERS

Nikola Sugaris

Marko Tesanovic

WOLF THEISS

AND PARTNERS

Jovana Tomić

LAW OFFICE

Mile Tomić

Snežana Tosić

AGENCY (SBRA)

Hristina Vojvodić

TEBODIN CONSULTANTS AND ENGINEERS

Goran Vucic JOKSOVIC, STOJANOVIĆ AND PARTNERS

Maja Vrcelj

Ana Tomic

Ana Stankovic DIRECT CAPITAL S. NOVI DOM

DEVELOPMENT

Branka Rajicic

LAW FIRM

Milian Savić

Stoian Semiz

Marko Srdanović

Mihajlo Prica PRICA & PARTNERS LAW OFFICE Victor Pool OFFICE OF THE ATTORNEY GENERAL

Divino Sabino PARDIWALLA TWOMEY LABLACHE

Jonathan Valentin CENTRAL BANK OF SEYCHELLES Brohnsonn Winslow WINSLOW NAYA CONSULTING

SIERRA LEONE

COLE, KANU & PARTNERS Amos Odame Adjei

PWC GHANA Alfred Akibo-Betts NATIONAL REVENUE AUTHORITY

Padrina Ardua Annan PWC GHANA

Christian S. Asgill FREETOWN NOMINEES

Gideon Ayi-Owoo PWC GHANA

lsiaka Balogun *KPMG*

Abdul Akim Bangura ASSOCIATION OF CLEARING AND FORWARDING AGENCIES SIERRA LEONE

Mallay F. Bangura ELECTRICITY DISTRIBUTION AND SUPPLY AUTHORITY

Philip Bangura BANK OF SIERRA LEONE

Claudius Bart-Williams PENNARTH GREENE & COMPANY LIMITED

Ayesha Bedwei PWC GHANA

Anthony Y. Brewah BREWAH & CO.

Medgar Brown BALMED HOLDINGS LTD.

Sponsford Cole FREETOWN NOMINEES

Siman Mans Conteh INCOME TAX BOARD OF APPELLATE COMMISSIONERS

Kwesi Amo Dadson PWC GHANA

Momoh Dumbuya ELECTRICITY DISTRIBUTION AND SUPPLY AUTHORITY

Melvin Foday Khabenje

PENNARTH GREENE & COMPANY LIMITED Manilius Garber JARRETT-YASKEY, CARBER & ASSOCIATES

GARBER & ASSOCIATES: ARCHITECTS (JYGA)

Francis Kwame Gerber HALLOWAY & PARTNERS SOLICITORS

Eke Ahmed Halloway HALLOWAY & PARTNERS SOLICITORS

Mohamed Jalloh AKIM AND SATU C&F AGENCY Ahmed Yassin Jallo-Jamboria

Ransford Johnson LAMBERT & PARTNERS, PREMIERE CHAMBERS Marcella Jones PENNARTH GREENE & COMPANY LIMITED

Jerrie S. Kamara FREETOWN NOMINEES Mohamed Kamara

FREETOWN NOMINEES George Kawaley

BABADORIE CLÉARING & FORWARDING CO. Alievah Keita

Patrick Syl Kongo NATIONAL REVENUE AUTHORITY

Lansana Kotor-Kamara FAST TRACK COMMERCIAL COURT George Kwatia

PWC GHANA

Michala Mackay CORPORATE AFFAIRS COMMISSION OF SIERRA LEONE Clifford Marcus-Roberts KPMG

Corneleius Max-Williams DESTINY SHIPPING AGENCIES LTD.

Francis Nyama ELECTRICITY DISTRIBUTION AND SUPPLY AUTHORITY

Afolabi Oluwole CUSTOMERWORTH

Eduard Parkinson ELECTRICITY DISTRIBUTION AND SUPPLY AUTHORITY Cheryl Sembie

ADVOCAID (SL) Vivian Solomon SUPREME COURT OF SIERRA LEONE

Millicent Stronge Eddinia Swallow

WRIGHT & CO. Alvin Tamba

KPMG Ebun Tengbe COLE, KANU & PARTNERS

Oluyemisi Williams PENNARTH GREENE & COMPANY LIMITED

Prince Williams CORPORATE AFFAIRS COMMISSION OF SIERRA LEONE

Claudius Williams-Tucker VERITAS PROFESSIONAL SERVICES

Rowland Wright WRIGHT & CO.

SINGAPORE

EY SINGAPORE MINISTRY OF MANPOWER MINISTRY OF TRADE & INDUSTRY

STATE COURTS

Yvonne Ang PUBLIC UTILITIES BOARD Caroline Berube

HJM ASIA LAW & CO LLC Andrew Chan ALLEN & GLEDHILL LLP

Ewe Jin Chan ECAS CONSULTANT PTE. LTD. Yoh Chuang Chee *RSM CHIO LIM LLP* Hooi Yen Chin *POLARIS LAW CORPORATION*

Eng Christopher INSOLVENCY AND PUBLIC TRUSTEE'S OFFICE

Kit Min Chye *TAN PENG CHIN LLC* Kamil Dada

TETRAFLOW PTE LTD. Miah Fok

CREDIT BUREAU SINGAPORE PTE. LTD. Harold Foo

INSOLVENCY AND PUBLIC TRUSTEE'S OFFICE

Joseph Foo NATIONAL ENVIRONMENTAL AGENCY David Ho

DHA+PAC Don Ho DHA+PAC

Jay Jay JUST R. TRANSPORT ENTERPRISE PTE. LTD.

Hern Kuan Liu TAN PENG CHIN LLC

Huen Poh Lai RSP ARCHITECTS PLANNERS & ENGINEERS (PTE) LTD.

Yvonne Lay INLAND REVENUE AUTHORITY

Lee Lay See RAJAH & TANN SINGAPORE LLP

Yuan Lee WONG TAN & MOLLY LIM LLC

Wendy Leo ACCOUNTING & CORPORATE REGULATORY AUTHORITY, ACRA

Edwin Leow NEXIA TS TAX SERVICES PTE. LTD.

Kenneth Lim ALLEN & GLEDHILL LLP

Meng May Lim BUILDING & CONSTRUCTION AUTHORITY

Peng Hong Lim PH CONSULTING PTE. LTD. William Lim

CREDIT BUREAU SINGAPORE PTE. LTD. Joseph Liow

STRAITS LAW Loh Meiling NEXIA TS TAX SERVICES

PTE. LTD. Girish Naik

PWC SINGAPORE Daryl Ng

DNKH LOGISTICS

Eddee Ng TAN KOK QUAN PARTNERSHIP

Beng Hong Ong WONG TAN & MOLLY LIM LLC Vincent Ooi Khay Hoe

TAN PENG CHIN LLC Alex Ow ACCOUNTING & CORPORATE REGULATORY AUTHORITY, ACRA Lim Bok Hwa Sandy JUST R. TRANSPORT ENTERPRISE PTE. LTD. ACKNOWLEDGMENTS

Lucia Huntatová

JNC LEGAL S.R.O.

ZÁPADOSLOVENSKÁ

MINISTRY OF TRANSPORT AND CONSTRUCTION

DISTRIBUČNÁ AS

Lukáš JankoviČ

Tomáš Kamenec

Marián Kapec

Kristina Klenova

HAMALA KLUCH

VÍGLASKÝ S.R.O.

Roman Konrad

Miroslav Kopac

Jakub Kováčik

Karol Kovács

Marián Kraičír

NZES ENERGY

Gabriela Kubicová

MINISTRY OF JUSTICE

Luciána Malovcová

MINISTRY OF JUSTICE

Magdaléna Markechová

WHITE & CASE S.R.O.

DEDÁK & PARTNERS

ZÁPADOSĽOVENSKÁ

DISTRIBUČNÁ AS

Jaroslav Niznansky

JNC LEGAL S.R.O.

Andrea Olšovská

PWC SLOVAKIA

Martin Polónyi

Simona Rapavá

Zuzana Satkova

PWC SLOVAKIA

Nikoleta Scasna

PWC SLOVAKIA

PWC SLOVAKIA

Jaroslav Škubal

Patrik Turosik

Christiana Serugova

lveta Šimončičová

MINISTRY OF ECONOMY

MINISTRY OF ECONOMY

PRK PARTNERS S.R.O.

AK, S.R.O.

PRK PARTNERS S.R.O.

Adriana Palasthyova

MINISTRY OF FINANCE

WHITE & CASE S.R.O.

ALIANCIAADVOKÁTOV

Gerta Sámelová-Flassiková

Nina Molcanova

PWC SLOVAKIA

Petra Murínová

Miloš Nagy

MARKECHOVA IMI LEGAL

Jakub Malý DETVAI LUDIK MALÝ UDVAROS

PWC SLOVAKIA

Martin Maliar

Alex Medek

CLS ČAVOJSKÝ &

PARTNERS, S.R.O

NOTARSKA KOMORA

SLOVENSKEJ REPUBLIKY

PROFINAM, S.R.O.

NATIONAL BANK OF SLOVAKIA

Martin Kluch

PAULO LAW FIRM

ZÁPADOSLOVENSKÁ DISTRIBUČNÁ AS

BEATOW PARTNERS

Miroslav Jalec

287

Martin Tan URBAN REDEVELOPMENT AUTHORITY

Tay Lek Tan *PWC SINGAPORE* Joo Heng Teh

TEH JOO HENG ARCHITECTS Siu Ing Teng

SINGAPORE LAND AUTHORITY Matthew Teo

RAJAH & TANN SINGAPORE LLP Keith Tnee

TAN KOK QUAN PARTNERSHIP Edwin Tong

ALLEN & GLEDHILL LLP

Keam Tong Wong WOH HUP PRIVATE LIMITED

Kok Siong Wong STEVEN TAN RUSSELL BEDFORD PAC—MEMBER OF RUSSELL

BEDFORD INTERNATIONAL Siew Kwong Wong

ENERGY MARKET AUTHORITY Isaac Yong

FIRE SAFETY & SHELTER DEPARTMENT

SLOVAK REPUBLIC

CUSTOMS

Jana Bacekova ALIANCIAADVOKÁTOV AK, S.R.O.

Branislav Brocko BEATOW PARTNERS Ján Budinský CRIF—SLOVAK CREDIT

BUREAU, S.R.O. Peter Čavojský CLS ČAVOJSKÝ &

PARTNERS, S.R.O Katarína Čechová

WEINHOLD LEGAL

WHITE & CASE S.R.O.

SCM LOGISTICS S.R.O.

GEODESY, CARTOGRAPHY AND CADASTRE AUTHORITY

FINANCIAI ADMINISTRATION

OF THE SLOVAK REPUBLIC

MINISTRY OF ECONOMY

WHITE & CASE S.R.O.

MINISTRY OF JUSTICE

BEATOW PARTNERS

Barbora Hrabcakova

WHITE & CASE S.R.O.

Veronika Hrušovská

PRK PARTNERS S R O

Simona Hofferovà

David Horváth

Tomáš Cibuľa

Peter Drenka

Jan Dvorecky

Matúš Fojtl

lveta Grossova

Roman Hamala

HAMALA KLUCH

VÍGLASKÝ S R O

Tatiana Hlušková

Peter Hodál

HAMALA KLUCH

VÍGLASKÝ S R O

ČECHOVÁ & PARTNERS S.R.O. Tomas Cermak Jakub Vojtko INC LEGÁL S R O

Otakar Weis PWC SLOVAKIA

Katarina Zaprazna PWC SLOVAKIA

Tomáš Zarecký Dentico ZÁRECKÝ ZEMAN

Michal Záthurecký WHITE & CASE S.R.O.

Dagmar Zukalová ZUKALOVÁ—ADVOKÁTSKA KANCELÁRIA S.R.O.

SLOVENIA

ODVETNISKA DRUZBA NEFFAT

Igor Angelovski LAW FIRM KAVČIČ, BRAČUN

& PARTNERS, O.P., D.O.O. Vladimir Bilic VLADIMIR BILIC LAW

OFFICE LTD Jana Božič KAVČIČ, BRAČUN &

PARTNERS, O.P., D.O.O. Damiian Brulc BRULC, GABERŠČIK IN

PARTNERJI, ODVETNIŠKA DRUŽBA

Branko Butala COMARIDOO

Tomaž Čad I AW FIRM ČAD

Mitja Čampa VEM OFFICE (AJPES LJUBLJANA BRANCH)

Martin Carni ODVETNIKI ŠELIH & PARTNERII

Luka Dolinar ELEKTROINSTALACIJE

Maša Drkušič ODI LAW SLOVENIA

Nada Drobnic KPMG

Andrej Ekart LOCAL COURT MARIBOR

Luka Fabiani Mojca Fakin

FABIANI, PETROVIČ, JERAJ, REJC ATTORNEYS-AT-LAW LTD.

Marina Ferfolja Howland FERFOLJA, LJUBIC IN PARTNERJI Aleksander Ferk

PWC SVETOVANJE D.O.O. Pavle Flere

Marko Frantar **SCHOENHERR**

Sasa Galonia MINISTRY FOR ENVIRONMENTAL AND SPATIAL PLANNING

Joze Globocnik COMARIDOO

Alenka Gorenčič DELOITTE

Jan Goriup KIRM PERPAR, LTD. Eva Gostisa

JADEK & PENSA D.O.O.-O.P.

Hermina Govekar Vičič BANK OF SLOVENIA

Bara Gradišar DFI OITTE

Andreja Hocevar PROEVENT D.O.O. Barbara Hočevar PWC SVETOVANJE D.O.O. Branko Ilić

Tjasa Ivanc UNIVERSITY OF MARIBOR, FACULTY OF LAW

ODI LAW SLOVENIA

Luka Ivanic MINISTRY FOR ENVIRONMENTAL AND SPATIAL PLANNING

Andraž Jadek Matjaž Jan

ODÍ LAW SLOVENIA Andrej Jarkovič

LAW FIRM JANEŽIČ & JARKOVIČ LTD.

Jernej Jeraj FABIANI, PETROVIČ, JERAJ, REJC ATTORNEYS-AT-LAW LTD. Sabina Jereb MINISTRY FOR ENVIRONMENTAL AND SPATIAL PLANNING Miha Kač

DOBRAVC TATALOVIČ AND KAČ Boris Kastelic

FINANCIAL INSTITUTION OF THE REPUBLIC OF SLOVENIA

Klavdija Kek ODVETNIKI ŠELIH & PARTNERJI

Miro Košak NOTARY OFFICE KOŠAK

Sana Koudila KIRM PERPAR, LTD.

Neža Kranjc ODVETNIKI ŠELIH & PARTNERJI Tomaz Kristof

ARHITEKTI D.O.O.

Uroš Križanec SKM LAW FIRM

STUDIO KRISTOF

Borut Leskovec JADEK & PENSA D.O.O.—O.P. Borce Malijanski SCHOENHERR

Miroslav Marchev PWC SVFTOVANIE D.O.O.

Peter Mele LAW FIRM PETER MELE

Nastja Merlak JADÉK & PENSA D.O.O.-O.P.

Helena Miklavcic LJUBLJANA DISTRICT COURT, COMMERCIAL LAWSUITS DEPARTMENT Darja Miklavčič

ODVETNIKI ŠELIH & PARTNERJI, O.P., D.O.O. Matjaž Miklavčič

SODO D.O.O. Aleksandra Mitić KAVČIČ, BRAČUN & PARTNERS, O.P., D.O.O.

Bojan Mlaj ENERGY AGENCY OF THE REPUBLIC OF SLOVENIA

Eva Možina SCHOENHERR Blaž Ogorevc

ODVETNIKI ŠELIH & PARTNERJI Neli Okretič JADEK & PENSA D.O.O.-O.P. Rok Oman OFIS ARHITEKTI

Ela Omersa FABIANI, PETROVIČ, JERAJ, REJC ATTORNEYS-AT-LAW ITD Sonja Omerza DELOITTE Matjaz Osvald SODO D.O.O. Maja Pangeršič DELOITTE Iris Pensa LAW OFFICE JADEK & PENSA Tamara Petrovic ODVETNIKI ŠELIH & PARTNERJI Tomaž Petrovič FABIANI, PETROVIČ, JERAJ, REJC ATTORNEYS-AT-LAW LTD. Valdi Pincin COMARL D.O.O. Nataša Pipan-Nahtigal ODVETNIKI ŠELIH & PARTNERJI Petra Plevnik LAW FIRM MIRO SENICA AND ATTORNEYS LTD. Bojan Podgoršek NÓTARIAT Ester Prajs LIUBLIAŃA COUNTY COURT Luka Pregelj Anja Primožič DELOITTE Nika Rebek VEM OFFICE (AJPES LJUBLJANA BRANCH) Špela Remec ODVETNIKI ŠELIH & PARTNERJI Jasmina Rešidović NOTARY OFFICE KOŠAK Patricija Rot JADEK & PENSA D.O.O.-O.P. Andreia Šabec FINANCIAL ADMINISTRATION OF THE REPUBLIC OF SLOVENIA Bostian Sedmak ODVETNIK SEDMAK Branka Sedmak JADEK & PENSA D.O.O.-O.P. Tadei Sinkovec SODO D.O.O Andreja Škofič Klanjšček DELOÍTTE Nives Slemeniak SCHOENHERR Kristijan Stamatovic ALFA SP D.O.O. LOGISTICS Rok Starc NOTARY OFFICE KOŠAK

Gregor Strojin SUPREME COURT Maia Šubic

LAW FIRM MIRO SENICA AND ATTORNEYS LTD.

Tilen Terlep I AWYER

> Blanka Tome VEM OFFICE (A IPES LJUBLJANA BRANCH)

Žiga Urankar JADEK & PENSA D.O.O.-O.P.

Katarina Vodopivec SUPREME COURT

Ana Vran FABIANI, PETROVIČ, JERAJ, REJC ATTORNEYS-AT-LAW LTD.

Katja Wostner BDO SVETOVANJE D.O.O. Petra Zapušek JADEK & PENSA D.O.O.—O.P. Nina Žefran DFI OITTF Tomaž Žganjar VEM OFFICE (AJPES

LJUBLJANA BRANCH) Ljuba Zupančič Čokert LAW FIRM MIRO SENICA AND ATTORNEYS LTD.

SOLOMON ISLANDS

CREDIT & DATA BUREAU LIMITED

Agnes Atkin MINISTRY OF LAND, HOUSING AND SURVEY

Jesus Benito EXPRESS FREIGHT MANAGEMENT-SOLOMON ISLANDS

Don Boykin PACIFIC ARCHITECTS LTD.

Kenneth Bulehite HONIARA CITY COUNCIL

Anthony Frazier

Julie Haro PREMIERE GROUP OF COMPANIES LTD.

Douglas Hou PUBLIC SOLICITOR'S OFFICE

Sebastian Keso TRADCO SHIPPING

Hegstad Koga MINISTRY FOR JUSTICE AND LEGAL AFFAIRS

Wayne Morris MORRIS & SOJNOCKI CHARTERED ACCOUNTANTS

Andrew Radclyffe

Chaniel Sani HONIARA CITY COUNCIL Gregory Joseph Sojnocki

MORRIS & SOJNOCKI CHARTERED ACCOUNTANTS

Makario Tagini GLOBAL LAWYERS. BARRISTERS & SOLICITOR

Selwyn Takana MINISTRY OF FINANCE

AND TREASURY Cindrella Vunagi

HONIARA CITY COUNCIL Pamela Wilde MINISTRY FOR JUSTICE

AND LEGAL AFFAIRS Yolande Yates

GOH & PARTNERS

SOMALIA

Hafsa Aamin Nor Abdulle Afrah BENADIR UNIVERSITY

Abdulkadir Ali Adow MAYOR'S OFFICE AT THE

MUNICIPALITY OF MOGADISHU Ahmed Aweis

MOGADISHU LAW OFFICE Mohamed Dubad

Abdiwahid Osman Haji MOGADISHU LAW OFFICE Sadia Hasan

Mahdi Hassan DARYEEL SHIPPING AND FORWARDING

Ahmed Jama Kheire

Ahmed Mahmoud

Mariam Mohamed

Hassan Mohamed Ali

MOGADISHU LAW OFFICF

Bashir Mohamed Sheikh

MOGADISHU UNIVERSITY

SOMALII AND LAWYERS

Ali Mohamud Mahadalle

MOGADISHU LAW OFFICE

PARADIGM ARCHITECTS

Okverebea Ampofo-Anti

WINGMAN ACCOUNTING

SOUTH AFRICA INSTITUTE

OF ELECTRICAL ENGINEERS

HIJAZ CLEARANCE AND

FORWARDING SERVICE

Osman Osman

SOUTH AFRICA

Nicolaos Akritidis

WERRER WENTZEI

Adriaan Basson

Lauren Becker

WERKSMANS INC

Kobus Blignaut

Stan Bridgens

Philippa Bruyns

GIYN MARAIS

Jeff Buckland

lan Burger

Mike Cary

NETACTIVE

NOVALĚGAL

HOGAN LOVELLS

Zamadeyi Cebisa

WEBBER WENTZEL

Vivien Chaplin

HOGAN LOVELLS

Brendon Christian

BUSINESS LAW BC

Saskia Cole

Haydn Davies

ENSAFRICA

Lauren Fine

SOUTH AFRICA

Monica Fourie

GLYN MARAIS

GLYN MARAIS

Daneille Halters

TRANSUNION

TRANSGI ORAL

Ricky Infant

GIURICICH

Catherine Grainger

GWE ARCHITECTURE

Cynthia Hlongwane

Brian Frank

WEBBER WENTZEL

Gretchen de Smit

NORTON ROSE FULBRIGHT

KIPD

ATTORNEY

ASSOCIATION (SOLLA)

Mohamed Mohamoud Hashi

Abdirahman Hassan Wardere MOGADISHU UNIVERSITY

ADAMI GENERAL SERVICE

Timothy Johnson SAGE ARCHITECTS

Jonathan Jones NORTON ROSE FULBRIGHT SOUTH AFRICA

Raoul Kissun NORTON ROSE FULBRIGHT SOUTH AFRICA

Tiaan Klaassens WINGMAN ACCOUNTING

Carlize Knoesen DEPARTMENT OF RURAL DEVELOPMENT AND LAND REFORM

Lisa Koenig TRANSUNION

Jeffrey Kron NORTON ROSE FULBRIGHT SOUTH AFRICA

Johnathan Leibbrandt WEBBER WENTZEL

Eric Levenstein WERKSMANS INC.

Jacques Maart CITY OF JOHANNESBURG

Kyle Mandy PWC SOUTH AFRICA

Johan Marais SAAFF

Jabu Masondo PWC SOUTH AFRICA

Patt Mazibuko CITY OF JOHANNESBURG— BUILDING DEVELOPMENT MANAGEMENT

Terrick McCallum BAKER MCKENZIE

Burton Meyer CLIFFE DEKKER HOFMEYR INC.

Mahomed Fayaz Monga GROSSKOPFF LOMBART HUYBERECHTS & ASSOCIATES ARCHITECTS

Tshepo Mongalo MONASH SOUTH AFRICA

Darren Oliver ADAMS & ADAMS

Noushaad Omarjee SHEPSTONE & WYLIE Graeme Palmer

GARLICKE & BOUSFIELD INC.

Marius Papenfus SOUTH AFRICAN REVENUE SERVICE

Attie Pretorious CLIFFE DEKKER HOFMEYR INC.

Malope Ramagaga CITYPOWER

Lucinde Rhoodie CLIFFE DEKKER HOFMEYR INC.

Wesley Rosslyn-Smith UNIVERSITY OF PRETORIA

Ferdie Schneider BDO

David Short FAIRBRIDGES ATTORNEYS

Arvind Sinha RCS PVT. LTD. BUSINESS ADVISORS GROUP

Rajat Ratan Sinha RCS PVT. LTD. BUSINESS ADVISORS GROUP

Richard Steinbach NORTON ROSE FULBRIGHT SOUTH AFRICA Janke Strydom CLIFFE DEKKER HOFMEYR INC. Maarten Strydom STRYDOM M. & ASSOCIATES

James Tubb BARLOWORLD EQUIPMENT

Nina Valetta SHEPSTONE & WYLIE

Paul Vermeulen

Jean Visagie PWC SOUTH AFRICA

> Rory Voller COMPANIES AND INTELLECTUAL PROPERTY COMMISSION (CIPC)

Anthony Whittaker CITYPOWER

St. Elmo Wilken ENSAFRICA

Merwyn Wolder REDLOW SOLAR POWER

SOUTH SUDAN

MINISTRY OF ELECTRICITY AND DAMS

Victoria Adeng Madut LIBERTY ADVOCATES LLP

Santino Tito Tipo Adibo

Mufti Othaneil Akum MINISTRY OF JUSTICE

Roda Allison Dokolo LOMORO & CO. ADVOCATES Monyluak Alor Kuol

LIBERTY ADVOCATES LLP Jimmy Araba Parata ENGINEERING COUNCIL

OF SOUTH SUDAN Gabriel Isaac Awow

MINISTRY OF JUSTICE Leo Bouma

NEWTON LAW GROUP Biong Kuol Deng

LAWYER Kuethpiny Deng Nhumrom

Halim Gebeili *NEWTON LAW GROUP* Ajo Noel Julius Kenyi

AJO & CO. ADVOCATES BENSON KARUIRUEY

Petro Maduk Deng QATAR NATIONAL BANK SOUTH SUDAN

Peter Pitya MINISTRY OF HOUSING

Lomoro Robert Bullen LOMORO & CO. ADVOCATES

Jeremiah Sauka MINISTRY OF JUSTICE David Taban

CIVICON LIMITED James Tadiwe NATIONAL CONSULTANTS

ASSOCIATION Mut Turuk

TURUK & CO. ADVOCATES Daniel Wani ENGINEERING COUNCIL OF SOUTH SUDAN

SPAIN

GRUPO AN

Basilio Aguirre REGISTRO DE LA PROPIEDAD DE ESPAÑA

ATES Iñigo Alejandre ASHURST LLP

Maria Alonso DLA PIPER SPAIN SLU

> Alfonso Alvarado Planas DIRECCIÓN GENERAL DE INDUSTRIA, ENERGÍA Y MINAS

Javier Álvarez J&A GARRIGUES SLP

Jacobo Archilla Martín-Sanz ASOCIACIÓN/ COLEGIO NACIONAL DE INGENIEROS DEL ICAI

Serena Argente Escartín RAPOSO BERNARDO & ASSOCIADOS

Nuria Armas BANCO DE ESPAÑA

Ana Armijo ASHURST LLP Cristina Ayo Ferrándiz URÍA & MENÉNDEZ,

MEMBER OF LEX MUNDI Denise Bejarano PÉREZ-LLORCA

Monika Beltram MONEREO MEYER MARINEL-LO ABOGADOS

Vicente Bootello J&A GARRIGUES SLP

Agustín Bou

JAUSAS Antonio Bravo EVERSHEDS NICEA

Laura Camarero BAKER MCKENZIE

Lola Cano BANCO DE ESPAÑA

Ignacio Castrillón Jorge IBERDROLA DISTRIBUCIÓN ELÉCTRICA SAU

Francisco Cervilla Sabio HORTIQUALITY, S.L.

Miguel Cruz Amorós PWC SPAIN

Leonardo Felice Cultrera Muñoz ASTER ABOGADOS

Mariana de la Rosa URÍA & MENÉNDEZ, MEMBER OF LEX MUNDI

Pelayo de Salvador Morell DESALVADOR REAL ESTATE LAWYERS

lván Delgado González PÉREZ-LLORCA

Rossanna D'Onza BAKER MCKENZIE

Iván Escribano J&A GARRIGUES SLP

Blanca Fernández Barjau MINISTERIO DE ECONOMÍA, INDUSTRIA Y COMPETITIVIDAD

Julia Fernández Esteban EVERSHEDS NICEA

Pablo Fernández Martín URÍA & MENÉNDEZ, MEMBER OF LEX MUNDI

Ariadna Galimany GÓMEZ-ACEBO & POMBO ABOGADOS Patricia Garcia BAKER MCKENZIE

Valentín García González CUATRECASAS, GONÇALVES PEREIRA ACKNOWLEDGMENTS

Alberto Monreal Lasheras

Pedro Moreira Dos Santos

PWC SPAIN

PWC SPAIN

SCA LEGAL SLP

Eva Mur Mestre

Àlex Nistal Vázguez

MONEREO, MEYER &

DE LA PROPIEDAD Y

URÍA & MENÉNDEZ.

1&A GARRIGUES SLE

Juan Oñate

LINKI ATERS

Jorge Ortiz

EQUIFAX IBERICA

Francisco Pablo

Daniel Parejo Ballesteros

J&A GARRÍGUES SLP

Julio Peralta de Arriba

DLA PIPER SPAIN SLU

COLEGIO NACIONAL DE

INGENIEROS DEL ICAL

María José Plaza

ASOCIACIÓN/

Carlos Pol

Carolina Posse

PWC SPAIN

Ana Ribera

Kim Riddell

Álvaro Rifá

URÍA & MENÉNDEZ,

Javier Rodríguez

GÓMEZ-ACEBO &

POMBO ABOGADOS

URÍA & MENÉNDEZ,

J&A GARRIGUES SLP

Álvaro Rojo

Mireia Sabate

BAKER MCKENZIE

Pablo Santos Fita

Marcos Soberón

Raimon Tagliavini

URÍA & MĚNÉNDEZ,

MEMBER OF LEX MUNDI

FOURLAW ABOGADOS

J&A GARRIGUES SLP

Francisco Téllez de Gregorio

LINKLATERS

Adrián Thery

J&A GARRIGUES SLP

DELOITTE ABOGADOS

Eduardo Rodríguez-Rovira

Eduardo Santamaría Moral

MEMBER OF LEX MUNDI

MEMBER OF LEX MUNDI

JAUSAS

GÓMEZ-ACEBO &

POMBO ABOGADOS

RAPOSO BERNARDO

& ASSOCIADOS

Ignacio Quintana Flena

Nelson Raposo Bernardo

ANDALUS GLOBAL PRODUCE SL

JAUSAS

DHI EXPRESS

WHITE & CASE

Patricia Pila

MARINEL-LO ABOGADOS SLP

COLEGIO DE REGISTRADORES

Rafael Núñez-Lagos de Miguel

Nicolás Nogueroles Peiró

MERCANTILES DE ESPAÑA

MEMBER OF LEX MUNDI

Álvaro Felipe Ochoa Pinzón

289

Borja García-Alamán J&A GARRIGUES SLP

Ricardo Garcia-Nieto GNL RUSSELL BEDFORD AUDITORES SI

Manuel Gomez J&A GARRIGUES SLP

Marta Gomez AYUNTAMIENTO DE MADRID

Ana Gómez MONEREO MEYER MARINEL-LO ABOGADOS Juan Ignacio Gomeza Villa

NOTARIO DE BILBAO Pilar Gonzalez Ariza

Alvaro González-Escalada

Carmen González-Noain

WHITE & CASE

BAKER MCKENZIE

Andrés Herzog

David Grasa Graell

FOURLAW ABOGADOS

FOURLAW ABOGADOS

Aleiandro Huertas León

von Carstenn-Licterfelde

Gabriele Hofmann

J&A GARRIGUES SLP

DESALVADOR REAL

J&A GARRIGUES SLP

ESTATE LAWYERS

Marina Lorente

Alberto Lorenzo

Joaquin Macias

ASHURST LLP

ASHURST LLP

Daniel Marín

GÓMEZ-ACEBO &

Marina Martinez

BAKER MCKENZIE

GÓMEZ-ACEBO &

POMBO ABOGADOS

CLIFFORD CHANCE

BAR ASSOCIATION

José Manuel Mateo

J&A GARRIGUES SLP

CONSEJO GENERAL

DEL NOTARIADO

Αςοςιαςιόνι

María Jesús Mazo Venero

COLEGIO NACIONAL DE

Valentín Merino López

INGENIEROS DEL ICAI

VALENTÍN MERINO

ARQUITECTOS SL

José María Menéndez Sánchez

Alberto Mata

Jorge Martín-Fernández

THE SPAIN AMERICAN

POMBO ABOGADOS

Eduardo Martínez-Matosas

BANCO DE ESPAÑA

Julio Isidro Lozano

Alberto Manzanares

LVA LUIS VIDAL + ARCHITECTS

Marta Jiménez

LOGESTA

AGG

AYUNTAMIENTO DE MADRID Flaminia González-Barba Bolza Alberto Torres Perez AYUNTAMIENTO DE MADRID

Juan Verdugo J&A GARRIGUES SLP

Fernando Vives Ruiz I&A GARRIGUES SLP

Beatriz Montes Yebra PÉREZ-LLORCA

SRI LANKA

ABU-GHAZALEH INTELLECTUAL PROPERTY (AGIP) ASHADI

Asanka Abeysekera

TIRUCHELVAM ASSOCIATES Nihal Sri Ameresekere

CONSULTANTS 21 LTD. Nandi Anthony

CREDIT INFORMATION BUREAU OF SRI LANKA

Mohamed Anverally ANVERALLY & SONS (PVT.) LTD.

Surangi Arawwawala PWC SRI LANKA

Peshala Attygalle NITHYA PARTNERS

Harsha Cabral CHAMBERS OF HARSHA CABRAI

Dilmini Cooray D.L. & F. DE SARAM

Ranjith Dayananda REGISTRAR GENERAL'S DEPARTMENT

Savantha De Saram D.L. & F. DE SARAM

Chamari de Silva F.J. & G. DE SARAM

Suvendrini Dimbulana D.L. & F. DE SARAM

Chamindi Ekanayake NITHYA PARTNERS

Manjula Ellepola F.J. & G. DE SARAM

Anjali Fernando F.J. & G. DE SARAM

Ayomi Fernando EMPLOYERS' FEDERATION OF CEYLON

P.N.R. Fernando COLOMBO MUNICIPAL COUNCIL

Shanika Fernando D.L. & F. DE SARAM

Saman Gamage CEYLON ELECTRICITY BOARD

Thambippillai Gobalasingam DELOITTE

Jivan Goonetilleke D.L. & F. DE SARAM

Naomal Goonewardena NITHYA PARTNERS

Shanaka Gunasekara F.J. & G. DE SARAM

Ramal Gunasekera LAN MANAGEMENT DEVELOPMENT SERVICE

Shehara Gunasekera F.J. & G. DE SARAM

Niranjala Gunatilake TIRUCHELVAM ASSOCIATES

Thilanka Namalie Haputhanthrie JULIUS & CREASY Hettiarachchi Hemaratne *THE COLOMBO TEA TRADERS' ASSOCIATION* Dulanjani Hettiarachchi

F.J. & G. DE SARAM M. Basheer Ismail

DELOITTE David Jacob

FITS EXPRESS PVT. LTD. Sonali Jayasuriya Rajapakse

ATTORNÉY-AT-LAW

ATTORNEY-AT-LAW Niral Kadawatharatchie

FREIGHT LINKS INTERNATIONAL (PTE.) LTD.

H.E.I. Karunarathna COLOMBO MUNICIPAL COUNCIL

Chamila Karunarathne F.J. & G. DE SARAM

Amila Karunaratne FREIGHT LINE INTERNATIONAL (PVT.) LTD.

Janaka Lakmal CREDIT INFORMATION BUREAU OF SRI LANKA

Oshadee Liyanapathirana F.J. & G. DE SARAM

Heshan Mathugamage DEPARTMENT OF REGISTRAR OF COMPANIES

Jayavilal Meegoda CEYLON ELECTRICITY BOARD Sujeewa Mudalige

PWC SRI LANKA

Dunya Peiris D.L. & F. DE SARAM

Priyantha Peiris COLOMBO MUNICIPAL COUNCIL

Dayaratne Perera COLOMBO MUNICIPAL COUNCIL

Nissanka Perera *PWC SRI LANKA* Nishan Premathiratne

CHAMBERS OF HARSHA CABRAL Hiranthi Ratnayake

PWC SRI LANKA Sanjeewanie Ratnayake

CRÉDIT INFORMATIÓN BUREAU OF SRI LANKA

Mohamed Rizni SPEED INTERNATIONAL FREIGHT SYSTEMS LTD.

Shane Silva

JULIUS & CREASY Volya Siriwardene TIRUCHELVAM ASSOCIATES

Priya Sivagananathan

JULIUS & CREASY Senai Somasekera URBAN DEVELOPMENT AUTHORITY OF SRI LANKA

Harshana Suriyapperuma SECURITIES & EXCHANGE COMMISSION

J.M. Swaminathan JULIUS & CREASY

Shehara Varia F.J. & G. DE SARAM

Hashintha Vidanapathir TIRUCHELVAM ASSOCIATES G.G. Weerakkody COLOMBO MUNICIPAL COUNCIL

Malsha Wickramasinghe F.J. & G. DE SARAM

Oshani Wijewardena D.L. & F. DE SARAM John Wilson

JOHN WILSON PARTNERS

ST. KITTS AND NEVIS

Michella Adrien THE LAW OFFICES OF MICHELLA ADRIEN

Charlene Berry SCOTIABANK

> Neil Coates GRANT THORNTON

Jan Dash

LIBURD AND DASH Rayana Dowden

WEBSTER Evelina E-M. Baptiste

MAGISTRATE COURT Edward Gift

INLAND REVENUE AUTHORITY

Bernie Greaux TROPICAL SHIPPING

Mechelle Liburd DEPARTMENT OF LABOUR

Sherry-Ann Liburd-Charles GONSALVES PARRY

Shaunette Pemberton GRANT THORNTON

Reginald Richards *R & R ELECTRICAL ENGINEERING AIR CONDITIONING & REFRIGERATION SERVICES LTD.*

Sanshe N.N. Thompson ST. KITTS ELECTRICITY DEPARTMENT

Warren Thompson CONSTRUCTION MANAGEMENT AND CONSULTING AGENCY INC (CMCAI)

Deborah Tyrell HALIX CORPORATION

Larry Vaughan CUSTOMS AND EXCISE DEPARTMENT

Leonora Walwyn WALWYNLAW

Lennox Warner LENNOX WARNER AND PARTNER

Charles Wilkin QC KELSICK, WILKIN & FERDINAND

ST. LUCIA

LUCELEC

Clive Antoine MINISTRY OF SUSTAINABLE DEVELOPMENT, ENERGY, SCIENCE AND TECHNOLOGY

Natalie Augustin GLITZENHIRN AUGUSTIN & CO.

Francis Belle EASTERN CARIBBEAN SUPREME COURT

Sardia Cenac-Prospere FLOISSAC FLEMING & ASSOCIATES

Sean Compton MELON DESIGN: ARCHITECTURE Casey Destang GRANT THORNTON Casey Destang

Su Fraser

SENTINEI LAW

Stanley Harris

SERVICES LTD.

Moulton Mayers

Richard Peterkin

GRANT THORNTON

Michael Richards

Trevor Thompson

TVA CONSULTANT

Arthur F. Williams

Stephen Williams

SUDAN

WILLIAMS & WILLIAMS

WILLIAMS & WILLIAMS

PROPERTY (AGIP) TMP

Ali Abdelrahman Khalil

AGENTS CO. LTD.

SHAMI, KHALIL &

AGRO EXPORT

ADVOCATES

Ahmed Eldirdiri

AND FOREST

SIDDIG ADVOCATES

Abnaa Sayed Elobied

Wala Hassan Aboalela

Mohamed Ibrahim Adam

DR. ADAM & ASSOCIATES

SUDANESE COMMERCIAL

Afaf Abdalrahim Elgozuli

MINISTRY OF AGRICULTURE

LAW OFFICE (SCLO)

Ahmed M. Flhillali

CONSULTING INC.

Hatim Elshoush

Amr Hamad Omar

Intisar Ibrahim

Ahmed Mahdi

ADVOCATES

CIASA

COMPANY

Awadallah Elshaikh

EL BARKAL ENGINEERING

EMIRATES ISLAMIC BANK

MAHMOUD ELSHEIKH OMER

& ASSOCIATES ADVOCATES

Amin Mekki Medani

FI KARIB & MEDANI

Abdein Mohamed

Somia Mohamed

SERVICES CO. LTD.

EL KARIB & MEDANI

Abdulhakim Omar

SDV LOGISTICS

Tarig Mubarak

ADVOCATES

DARKA FOR TRADING &

AMERICAN SUDANESE

EL KARIB & MEDANI

ABNAA SAYED ELOBIED-

Omer Abdel Ati

ABU-GHAZALEH INTELLECTUAL

GLOBALINK LOGISTICS GROUP

MOULTON MAYERS

Isaac Legair

DENNINGS

ARCHITECTS

Michael Gibson

GRANT THORNTON

Vilma Diaz de Gonsalves

CORPORATE SERVICES INC.

GIBSON CONSTRUCTION LTD.

ST. VINCENT ELECTRICITY

Geoffrey Duboulay FLOISSAC FLEMING & ASSOCIATES

Michael Duboulay FLOISSAC FLEMING & ASSOCIATES

RICHARD FREDERICK AND

Brenda Eloissac-Eleming

FLOISSAC FLEMING

& ASSOCIATES

Peter I. Foster

Carol L Gedeon

Garth George

SERVICES LTD.

& ASSOCIATES

Leevie Herelle

Adrian Hilaire

Natasha James

SUPREME COURT

Kareem Larcher

Richard Peterkin

Trevor Philipe

Martin S. Renee

Catherine Sealvs

Renee St. Rose

COMPANY

GRANT THORNTON

John Larcher

ST. LUCIA AIR AND

SEAPORT AUTHORITY

EASTERN CARIBBEAN

CHANCERY CHAMBERS

ST. LUCIA ELECTRICITY

Chervl Goddard-Dorville

Claire Greene-Malaykhan

PETER I. FOSTER & ASSOCIATES

HERELLE, LEEVIE & ASSOCIATES

J.H. LARCHER'S ELECTRICS LTD.

J.H. LARCHER'S ELECTRICS LTD.

TREVOR PHILIP AGENCIES LTD.

PETER I. FOSTER & ASSOCIATES

Leandra Gabrielle Verneuil

ST. VINCENT AND THE

BAPTISTE & CO. LAW FIRM

Kay R.A. Bacchus-Browne

BAPTISTE & CO. LAW FIRM

BAPTISTE & CO. LAW FIRM

AURIN BENNETT ARCHITECTS

KAY BACCHUS-BROWNE

CHAMBERS OF JENNIFER

REMY & ASSOCIATES

Michaela N. Ambrose

GRENADINES

CHAMBERS

Rene M. Baptiste

Odelinda Barbour

Aurin Bennett

Graham Bollers

Paula E. David

REGAL CHAMBERS

Mikhail A.X. Charles

BAPTISTE & CO. LAW FIRM

SAUNDERS & HUGGINS

RENEE'S CONSTRUCTION

Matthew T. Sargusingh

TRI-FINITY ASSOCIATES

FLOISSAC FLEMING

LYDIA FAISALS' CHAMBERS

PETER I. FOSTER & ASSOCIATES

Lvdia Faisal

Nafisa Omer OMER ABDELATI LAW FIRM

Mohamed Alaaeldin Osman DARKA FOR TRADING & SERVICES CO. LTD.

Enas Salih SHAMI, KHALIL & SIDDIG ADVOCATES

Wafa Shami SHAMI, KHALIL & SIDDIG ADVOCATES

Husameldin Taha SUDANESE COMMERCIAL LAW OFFICE (SCLO)

Marwa Taha SHAMI, KHALIL & SIDDIG ADVOCATES

Abdel Gadir Warsama Ghalib Dr. ABDEL GADIR WARSAMA GHALIB & ASSOCIATES LEGAL FIRM

Tag Eldin Yamani Sadig MONTAG TRADING & ENGINEERING CO. LTD.

Mohamed Zain KAYAN CONSULTANCY

SURINAME

AURORA ARCHITECTS

NOTARIAAT BLOM Robert Bottse HBN LAW

Anneke Chin-A-Lin

Norman Doorson MANAGEMENT INSTITUTE GLIS

Marcel K. Eyndhoven N.V. ENERGIEBEDRIJVEN SURINAME

Rachelle Jong-Along-Asan

Siegfried Kenswil KPMG

Hans Limapo LIM A. PO LAW FIRM Satish Mahes HAKRINBANK NV

Henk Naarendorp CHAMBER OF COMMERCE & INDUSTRY

Joanne Pancham CHAMBER OF COMMERCE & INDUSTRY

Marcel Persad BELASUR SERVICES

Edwards Redjosentone N.V. ENERGIEBEDRIJVEN SURINAME

Adiel Sakoer NV EKLIPZE LOGISTICS

Prija Soechitram CHAMBER OF COMMERCE & INDUSTRY

Albert D. Soedamah LAWFIRM SOEDAMAH & ASSOCIATES

Joanne Tanoesemito VSH SHIPPING

Jane Peggy Tjon COSTER ADVOCATEN

Maureen Tjon Jaw Chong Silvano Tiong-Ahin

MANAGEMENT INSTITUTE GLIS

Carol-Ann Tjon-Pian-Gi LAWYER AND SWORN TRANSLATOR Milton van Brussel BDO

Nailah Van Dijk LAW FIRM VAN DIJK-SILOS Jennifer van Dijk-Silos

LAW FIRM VAN DIJK-SILOS

Baboelal Widjindra CHAMBER OF COMMERCE & INDUSTRY

Andy Wong N.V. ENERGIEBEDRIJVEN SURINAME

Anthony Wong GENERAL CONTRACTORS ASSOCIATION OF SURINAME

SWEDEN

STOCKHOLM CITY HALL Charles Andersson

HAMILTON Therese Andersson ÖHRLINGS

PRICEWATERHOUSECOOPERS AB

Alexandra Berglin WHITE & CASE Mats Berter

MAQS LAW FIRM Alexander Broch

ÖRESUNDS REDOVISNING AB Laura Carlson

STOCKHOLM UNIVERSITY, DEPARTMENT OF LAW Åke Dahlqvist

IIC

Lars Hartzell ELMZELL ADVOKATBYRÅ AB, MEMBER OF IUS LABORIS

Elisabeth Heide ASHURST ADVOKATBYRÅ AB

Erik Hygrell WISTRAND ADVOKATBYRÅ Kim Jokinen

ÖHRLINGS PRICEWATERHOUSECOOPERS AB

Jarle Kjelingtveit UNIL AS Rikard Lindahl

ADVOKATFIRMAN VINGE KB, MEMBER OF LEX MUNDI Dennis Lindén

LANTMÄTERIET Thomas Lindqvist HAMMARSKIÖLD & CO.

Sofia Lysén ELMZELL ADVOKATBYRÅ AB, MEMBER OF IUS LABORIS

Christoffer Monell MANNHEIMER SWARTLING ADVOKATBYRÅ

Farzad Niroumand BAKER MCKENZIE

> Karl-Arne Olsson WESSLAU SODERQVIST ADVOKATBYRA

Fredrik Osvald HAMMARSKIÖLD & CO.

Jesper Schönbeck ADVOKATFIRMAN VINGE KB, MEMBER OF LEX MUNDI

Mikael Söderman ADVOKATFIRMAN BASTLING & PARTNERS Heléne Thorgren BOLAGSVERKET—SWEDISH COMPANIES REGISTRATION OFFICE (SCRO) Jesper Tiberg

ADVOKATFIRMAN LINDAHL Albert Wållgren ADVOKATFIRMAN VINGE KB.

ADVOKATFIRMAN VINGE KE MEMBER OF LEX MUNDI

Magnus Wennerhorn WHITE & CASE Camilla Westerlund ALPHAGLOBE LOGISTICS

SWITZERLAND

DIAZ REUS & TARG LLP Christine Bassanello PWC SWITZERLAND

Marc Bernheim STAIGER ATTORNEYS-AT-LAW LTD.

Ralf Brink ABACUS SHIPPING

Lukas Bühlmann PWC SWITZERLAND

Martin Burkhardt

LENZ & STAEHELIN Massimo Calderan ALTENBURGER LTD.

LEGAL + TAX Ivo Cathry FRORIEP LEGAL AG

Geonata Dolotte

AZ ELEKTRO AG Stefan Eberhard OBERSON ABELS SA

Suzanne Eckert WENGER PLATTNER

Jana Essebier VISCHER AG

> Stefan Fahrländer FAHRLÄNDER PARTNER AG / FPRE

Robert Furter PESTALOZZI, MEMBER OF LEX MUNDI

Gaudenz Geiger STAIGER ATTORNEYS-AT-LAW LTD.

Riccardo Geiser ALTENBURGER LTD. LEGAL + TAX

Matthias Giger CEVA LOGISTICS

Thomas H. Henle IL INDUSTRIE-LEASING LTD.

Nicolas Herzog NIEDERMANN RECHTSANWÄLTE

Jakob Hoehn PESTALOZZI, MEMBER OF LEX MUNDI

Patrick Hünerwadel LENZ & STAEHELIN

Sara Ianni-Mullins VISCHER AG

David Jenny VISCHER AG

L. Mattias Johnson FRORIEP LEGAL AG

Cyrill Kaeser LENZ & STAEHELIN

Michael Kramer PESTALOZZI, MEMBER OF LEX MUNDI Valerie Meyer Bahar NIEDERER KRAFT FREY AG Kaisa Miller FY ACKNOWLEDGMENTS

PRICÉWATERHOUSECOOPERS

Patricia Chang PRICEWATERHOUSECOOPERS

Jersey Chang

Kuo-Ming Chang

INFORMATION CENTER

JOINT CREDIT

Victor Chang

Cherry Chen

Chih-yu Chen NATIONAL DEVELOPMENT

RFFORM CENTER

Christine Chen

Daniel Chen

Edgar Y. Chen

Hui-Ling Chen

Jean Chen

WINKLER PARTNERS

WINKLER PARTNERS

MINISTRY OF LABOR

TSAR & TSAI LAW FIRM,

MEMBER OF LEX MUNDI

NATIONAL DEVELOPMENT

Lan Chun Chen NATIONAL DEVELOPMENT

FORMOSA TRANSNATIONAL

FORMOSA TRANSNATIONAL

NATIONAL DEVELOPMENT

VIA JUSTICE LAW OFFICES

FEI & CHENG ASSOCIATES

COUNCIL REGULATORY

COUNCIL REGULATORY REFORM CENTER

Nicholas V. Chen

Chun-Yih Chena

Hsin-Hsin Chena

Lin Chih-Hsien

REFORM CENTER

Dennis Chou

PWC TAIWAN

Philip T. C. Fei

LCS & PARTNERS

Ken-Chih Hsieh

ECONOMIC AFFAIRS

TSAR & TSAI LAW FIRM,

MEMBER OF LEX MUNDI

SECURITIES AND FUTURES

SUPERVISORY COMMISSION

. PRICEWATERHOUSECOOPERS

BUREAU, FINANCIAL

MINISTRY OF

Sophia Hsieh

Chiayu Hsu

Chin-Yun Hsu

TAIPOWER

Sylvia Hsu

Alina Huang

JUDICIAL YUAN

Ariel Huang LCS & PARTNERS

HUANG & PARTNERS

Jamie Huang

LEGAL

Mark Harty

Li-Li Chou

WINKLER PARTNERS

Yo-Yi Chen

PAMIR LAW GROUP

COUNCIL REGULATORY REFORM CENTER

LCS & PARTNERS

TSAR & TSAI I AW FIRM

MEMBER OF LEX MUNDI

COUNCIL REGULATORY

I FGAI

LEGAI

291

Konrad Moor BÜRGI NÄGELI LAWYERS Marco Mühlemann

EY Clarissa Muschner

LENZ & STAEHELIN Daniela Reinhardt

PWC SWITZERLAND

Roman Rinderknecht EY

Ueli Schindler AECOM/URS

Daniel Schmitz PWC SWITZERLAND Corinne Studer

HANDELSREGISTERAMT DES KANTONS ZURICH

Patrick Weber EKZ ELEKTRIZITÄTSWERKE DES KANTONS ZÜRICH

Marc Zimmermann LENZ & STAEHELIN

Joy AbiKhalil

PWC LEBANON

SYRIAN ARAB REPUBLIC

Alaa Ahmad SYRIAN STRATEGIC THINK

TANK RESEARCH CENTER

AUDITING CONSULTING

ACCOUNTING CENTER

RUTGERS LAW SCHOOL

SARKIS & ASSOCIATES

Anas Ghazi MEETHAK—LAWYERS

CENTRAL BANK OF SYRIA

SYRIAN LEGAL BUREAU

AI AA NIZAM LAW FIRM

COMMERCE & ENGINEERING

Mohammad Samoury

SARKIS & ASSOCIATES

EBRAHEEM TAWEEI

Ebraheem Taweel

EBRAHEEM TAWEEL

TAIWAN, CHINA

PAMIR LAW GROUP

Lavla Alsamman

Jamil Ammar

Ghada Armali

Nada Elsaved

PWC LEBÁNON

& CONSULTANTS

Mamon Katbeh

Hussein Khaddour

Guevara Mihoub

HEKMIEH GROUP

Alaa Nizam

Gabriel Oussi

Ramez Raslan

CONSULTANTS

PWC I FRANON

Fadi Sarkis

Arem Taweel

LAW OFFICE

LAW OFFICE

Ginny Chang

OUSSI LAW FIRM

DÉLOITTE

Mouazza Al Ashhab

Margaret Huang LCS & PARTNERS

Charles Hwang YANGMING PARTNERS

Yan-Shuen Jen NATIONAL DEVELOPMENT COUNCIL REGULATORY REFORM CENTER

Lin Jim TOPTECH ELECTRICAL CONSULTANT

Gloria Juan YANGMING PARTNERS

Avis Kuo TBBC LTD.

En-Fong Lan PRIMORDIAL LAW FIRM

Grace Lan YANGMING PARTNERS

Jenny Lee PAMIR LAW GROUP

Hans Li TBBC LTD.

John Li LCS & PARTNERS

Justin Liang BAKER MCKENZIE

Angela Lin LEXCEL PARTNERS

Chin-Hung Lin CUSTOMS ADMINISTRATION OF TAIWAN

Frank Lin REXMED INDUSTRIES CO. LTD.

Jeffrey Lin JOINT CREDIT INFORMATION CENTER

Kien Lin JOINT CREDIT INFORMATION CENTER

Liang Chia Lin TEIKOKU HEAVY INDUSTRIES

Ming-Yen Lin DEEP & FAR, ATTORNEYS-AT-LAW

Nelson J. Lin HUANG & PARTNERS

Rich Lin LCS & PARTNERS

Sheau Chyng Lin *PRIMORDIAL LAW FIRM* Veronica Lin

EIGER

Julia Liu BOLLORÉ LOGISTICS TAIWAN LTD.

Stacy Lo LEXCEL PARTNERS

Wei-Chen Lo FINANCIAL SUPERVISORY COMMISSION, BANKING BUREAU

Judy Lu LEE AND LI, ATTORNEYS-AT-LAW

Su-Chen Lu NATIONAL PROPERTY ADMINISTRATION

Wan-Chu Lu MINISTRY OF INTERIOR

Mark Ohlson YANGMING PARTNERS

Lawrence S. Ong PRICEWATERHOUSECOOPERS LEGAL Patrick Pai-Chiang Chu LEE AND LI, ATTORNEYS-AT-LAW

Yu-san Huang Peihsuan Sung TAIWAN STOCK EXCHANGE CORPORATION

Jin-Fang Pun CHEN, SHYUU & PUN Lloyd Roberts

EIGER Ching-Ping Shao

COLLEGE OF LAW, NATIONAL TAIWAN UNIVERSITY Yen-Fun Shih

VIA JUSTICE LAW OFFICES Melody Tai TBBC I TD.

Hsiang-Wei Tang MINISTRY OF LABOR

Scarlett Tang TSAR & TSAI LAW FIRM, MEMBER OF LEX MUNDI Ming Teng

YANGMING PARTNERS Bee Leay Teo

BAKER MCKENZIE David Tien LEE AND LI,

ATTORNEYS-AT-LAW David Tsai

LEXCEL PARTNERS Eric Tsai PRICEWATERHOUSECOOPERS LEGAL Lu-Fa Tsai DEEP & FAR, ATTORNEYS-AT-LAW Huan-Kai Tseng PWC TAIWAN

Vivian W. Chen PWC TAIWAN

Antoine Wang TBBC LTD.

Evangeline Wang BAKER MCKENZIE

Fran Wang YANGMING PARTNERS

Richard Watanabe PWC TAIWAN

Yen-yi Wu WINKLER PARTNERS

Yu-Lian Xie NATIONAL DEVELOPMENT COUNCIL REGULATORY REFORM CENTER Alex Yeh

LCS & PARTNERS

TAJIKISTAN

CUSTOMS SERVICE UNDER THE GOVERNMENT OF THE REPUBLIC OF TAJIKISTAN

Timur Abdulaev LEGAL CONSULTING GROUP Bakhtivor Abdulloev

ABM TRANS SERVICE LLC Manuchehr Abdusamadzoda CIBT—CREDIT INFORMATION BUREAU IN TAJIKISTAN

Zarrina Adham

CJSC MDO HUMO Zulfiya Akchurina GRATA INTERNATIONAI

Ilhom Amirhonov ABM TRANS SERVICE LLC Dzhamshed Asrorov CJSC MDO HUMO Gulanor Atobek DELOITTE & TOUCHE I I C

Dzhamshed Buzurukov ISFARAFOOD LLC

Petar Chakarov HEALY CONSULTANTS GROUP PLC

Firuza Chorshanbieva CENTIL LAW FIRM

Daler Dusmatov ISFARAFOOD LLC

Akhror Edgarov CJSC MDO HUMO

Manvel Harutyunyan GRANT THORNTON LLP

Gulnoz Hisamutdinova CENTRE OF PLANT PROTECTION OF TAJIK ACADEMY OF AGRICUTURAL SCIENCE OF REPUBLIC OF TAJIKISTAN

Ashraf Sharifovich Ikromov ARCHIDEYA CONSULTING LLC

Elena Kaeva PWC KAZAKHSTAN

Shahbozi Kamoliyon NATIONAL BANK OF TAJIKISTAN

Assel Khamzina PWC KAZAKHSTAN

Alisher Khoshimov CENTIL LAW FIRM

Valeriy Kim ASSOCIATION OF BANKS OF TAJIKISTAN

Khurshed Mirziyoev TAX COMMITTEE UNDER GOVERNMENT OF THE REPUBLIC OF TAJIKISTAN

Kamoliddin Mukhamedov GRATA INTERNATIONAL

Rustam Nazrisho NAZRISHO & MIRZOEV LAW FIRM LLC

Temirlan Nildibayev PWC KAZAKHSTAN

Bahodur Nurov GRATA INTERNATIONAL Anjelika Pazdnyakova

GRANT THORNTON LLP Faizali Rajabov ASSOCIATION OF

CONSTRUCTORS OF TAJIKISTAN Firdavs S. Mirzoev

NAZRISHO & MIRZOEV LAW FIRM LLC Aisanat Safarbek

GRATA INTERNATIONAL Nadir Saidovich

SAID LTD. Iskandar Salimov

MDO DASTRAS

Emin Sanginzoda MINISTRY OF LABOR, MIGRATION AND EMPLOYMENT OF POPULATION

Kanat Seidaliev GRATA INTERNATIONAL

Marina Shamilova LEGAL CONSULTING GROUP

Takdir Sharifov TAKDIR SHARIFOV PRIVATE PRACTITIONER

Rezvon Sharipov BARKI TOJIK Abdujabbor Shirinov NATIONAL BANK OF TAJIKISTAN Sherzod Sodatkadamov Andrew Mkapa

Nimrod Mkono

PWČ KENYA

AUTHORITY

Freddy Moshy

Mirumbe Mseti

PWC TANZANIA

Ayoub Mtafya

Jonathan Mugila

FB ATTORNEYS

Irene Mwanyika

Angel Mwesiga

ADVOCATES

ADVOCATES

Stella Ndikimi

ATTORNEYS

ATTORNEYS

Shamiza Ratansi

ATZ LAW CHAMBERS

CRB AFRICA LEGAL

Patrick Sanga

lacqueline Silaa

Eve Hawa Sinare

ATTORNEYS

Miriam Sudi PWC TANZANIA

David Tarimo

Camilla Yusuf

THAII AND

CRB AFRICA LEGAL

CUSTOMS STANDARD

VALUATION DIVISION

EASTERN TECHNICAI

ENGINEERING PUBLIC CO. LTD.

MESI ENGINEERING CO. I TD

ELECTRICITY AUTHORITY

MINISTRY OF FINANCE

TVL GLOBAL LOGISTICS

BANGKOK GLOBAL LAW

Chavapol Akkaravoranun

Panida Agkavikai

OFFICES LIMITED

BAKER MCKENZIE

PWC THAILAND

Somsak Anakkasela

PROCEDURE AND

METROPOLITAN

PWC TANZANIA

ATZ LAW CHAMBERS

Maajar ENSAFRICA TANZANIA

REX CONSULTING LIMITED

Ambassador Mwanaidi Sinare

Mark Tindamanyire EAST AFRICAN LAW CHAMBERS

Charles R.B. Rwechungura

VEMMA CONSULT ATTORNEYS

Deogratius Mmasy

TANZÁNIA RÉVENUE

NEXLAW ADVOCATES

ABENRY & COMPANY

ABENRY & COMPANY

Deogratias Myamani

EAST AFRICAN LAW CHAMBERS

BANK OF TANZANIA

Raymond Ngatuni

ENSAFRICA TANZANIA

Alex Thomas Nguluma

BUSINESS REGISTRATIONS AND

LICENSING AGENCY (RRELA)

MKONO & CO. ADVOCATES

NAZRISHO & MIRZOEV LAW FIRM LLC Shukhrat Temirov

UNODC TAJIKISTAN

Aliya Utegaliyeva PWC KAZAKHSTAN

Ahror Yadgarov CISC MDO HUMO

TANZANIA

ILALA MUNICIPAL COUNCIL

Aloys Bahebe ALOYS & ASSOCIATES

Valery Djamby BOLLORÉ AFRICA LOGISTICS

Lydia Dominic

Bosco R. Gadi

Asma Hilal

CRB AFRICA LEGAL

Anitha Ishengoma

ATZ LAW CHAMBERS

NÉXIA SJ TANZANIA

JOHNSON JASSON &

Edward John Urio

TANZANIA FREIGHT

Evarist Kameja

Njerii Kanyama

ATTORNEYS

Denis Leka

Adam Lovett

Stanley Mabiti

Nkanwa Magina

BANK OF TANZANIA

ADVOCATES

Siri A Malai

Sunil Maru

Umaiva Masoli

Lvdia Massawe

NMM ATTORNEYS

Loveluck Meena

BANK OF TANZANIA

MAI AI FREIGHT

FORWARDERS LTD.

SUMAR VARMA ASSOCIATES

VEMMA CONSULT ATTORNEYS

Frank Kanyusi

ENSAFRICA TANZANIA

ASSOCIATES ADVOCATES

Haika-Belinda John Macha

FORWARDERS ASSOCIATION

MKONO & CO. ADVOCATES

BUSINESS REGISTRATIONS AND LICENSING AGENCY (BRELA)

MKONO & CO. ADVOCATES

NORTON ROSE FULBRIGHT

ABENRY & COMPANY

VEMMA CONSULT ATTORNEYS

TANESCO LTD.

Sophia D. Issa

Sujata Jaffer

Johnson Jasson

Lincoln P. Irungu

Luka Elingaya EAST AFRICAN LAW CHAMBERS Esther April Erners CRB AFRICA LEGAL

BUSINESS REGISTRATIONS AND

LICENSING AGENCY (BRELA)

DL SHIPPING COMPANY LTD.

Audray Souche

Natasha Stewart

PWC THAILAND

Korapat Sukhummek

Atchara Suknaibaiboon

TMF THAILAND LIMITED

BANGKOK GLOBAL LAW

Picharn Sukparangsee

Kesara Summacarava

MAYER BROWN ISM

Sunpasiri Sunpa-a-sa

LS HORIZON LIMITED

Apinan Suntharanan

Pattamakan Suparp TMF THAILAND LIMITED

Tanatis Suraborworn

ADMINISTRATION

LEGAL EXECUTION

DEPARTMENT

LAWPLUS LTD.

Hunt Talmage

FΥ

BANGKOK METROPOLITAN

Ruenvadee Suwanmongkol

Naddaporn Suwanvajukkasikij

CHANDLER MHM LIMITED

Watsamon Bena Tan-Eng

CBSC LAW OFFICES

Thitima Tangprasert

Suthatip Tasanachaikul

OFFICE OF THE JUDICIARY

Paralee Techaiongiintana

Witchaphon Techasawatwit WEERAWONG, CHINNAVAT

Ornanong Tesabamroong S.J. INTERNATIONAL

LEGAL CONSULTING AND

ADVISORY CO. LTD.

Thammateeradaycho

LAW OFFICE LIMITED

Siriporn Thamwongsin

Polpawis Thanasanchai

Norarat Theeranukoon

BANGKOK GLOBAL LAW

INSPECTRUM ENGINEERING

Wichayaporn Thangjittiporn

SIAM PREMIER INTERNATIONAL

Noppramart

FY

SERVICES

I AWPI US I TD

OFFICES LIMITED

Atitava Thongboon

Nantika Tipayamontri

INTERNATIONAL LEGAL

COUNSELLORS THAILAND

SECURITIES AND EXCHANGE

ORBIS LEGAL ADVISORY LTD.

Kitipong Urapeepatanapong

Danai Triamchanchuchai

LEGAL EXECUTION

DEPARTMENT

LIMITED (ILCT)

COMMISSION

Kris Tontipiromya

BAKER MCKENZIE

BAKER MCKENZIE

& PARTNERS LTD.

SIAM COMMERCIAL BANK PCL

OFFICES LIMITED

Kert Stavorn

SIAM I FGAI

MSNA LTD.

DFDL (THAILAND) LIMITED

Salinthip Anpattanakul SILK LEGAL COMPANY LTD.

Puangrat Anusanti EY

Janist Aphornratana TMF THAILAND LIMITED

Jongruk Areewong BANGKOK GLOBAL LAW OFFICES LIMITED

Parena Arsiranant BANGKOK GLOBAL LAW OFFICES LIMITED

Amara Bhuwanawat SIAM PREMIER INTERNATIONAL LAW OFFICE LIMITED

Jayavadh Bunnag INTERNATIONAL LEGAL COUNSELLORS THAILAND LIMITED (ILCT)

Koravee Buranayoughkul JUSLAWS & CONSULT

Thanakorn Busarasopitkul PWC THAILAND

Guillaume Busschaert COMIN THAI ENGINEERING SOLUTIONS CO. LTD.

Brendan Carroll BAKER MCKENZIE

Nopadol Chaipunya BANGKOK METROPOLITAN ADMINISTRATION

Panuwat Chaistaporn NORTON ROSE FULBRIGHT (THAILAND) LIMITED

Panotporn Chalodhorn OFFICE OF THE JUDICIARY

Aye Chananan PANU & PARTNERS

Albert T. Chandler CHANDLER MHM LIMITED

Isorn Chandrawong PROFESSIONAL ADVISORY & LAW LIMITED

Udomphan Chantana DEPARTMENT OF LANDS Monvasa Charoenkhan

LS HORIZON LIMITED Phadet Charoensivakon

NATIONAL CREDIT BUREAU CO. LTD.

Damrong Charoenying BANGKOK METROPOLITAN ADMINISTRATION

Chulaphan Chettha HUGHES KRUPICA CONSULTING CO. LTD

Cheewin Chiangkan BAKER MCKENZIE

Chinnavat Chinsangaram WEERAWONG, CHINNAVAT & PARTNERS LTD.

Weerawong Chittmittrapap WEERAWONG, CHINNAVAT & PARTNERS LTD.

Sukhontha Cholchawalit INTERNATIONAL LEGAL COUNSELLORS THAILAND LIMITED (ILCT)

Sutinee Chongkriengkrai BANGKOK GLOBAL LAW OFFICES LIMITED

Bhuvadol Chongsathiratham LS HORIZON LIMITED

Suphakorn Chueabunchai CHANDLER MHM LIMITED Suwanna Chuerboonchai SECURITIES AND EXCHANGE COMMISSION

Nuttita Chungsawat ANTARES ADVISORY LTD.

Samruay Daengduang DEPARTMENT OF BUSINESS DEVELOPMENT, MINISTRY OF COMMERCE

Monnira Danwiwat BANGKOK GLOBAL LAW OFFICES LIMITED

Thanathat Ghonkaew COMIN THAI ENGINEERING SOLUTIONS CO. LTD.

Odel Gimena SIAM LEGAL

Thirapa Glinsukon PWC THAILAND

Suradech Hongsa DFDL (THAILAND) LIMITED Chalermpol Intarasing

TILLEKE & GIBBINS Monthcai Itisurasing LEED AP

Khwan Jarupaiboon BANGKOK GLOBAL LAW

OFFICES LIMITED Pawee Jongrungrueang CHANDLER MHM LIMITED

Kanok Jullamon THE SUPREME COURT OF THAILAND

Suthatip Jullamon THE SUPREME COURT OF THAILAND

Wallaya Kaewrungruang SIAM COMMERCIAL BANK PCL

Nuttinee Kaewsa-ard NATIONAL CREDIT

BUREAU CO. LTD. Piti Kerdpu THANATHIP & PARTNERS

COUNSELLORS LIMITED Bernard Kersting

SILK LEGAL COMPANY LTD. Prapaipan Khantayaporn PROVINCIAL ELECTRICITY AUTHORITY

Jonathan Khaw TILLEKE & GIBBINS

Somboon Kitiyansub NORTON ROSE FULBRIGHT

(THAILAND) LIMITED Amnart Kongsakda BANGKOK GLOBAL LAW OFFICES LIMITED

Yanaphat Kongyen SIAM PREMIER INTERNATIONAL LAW OFFICE LIMITED

Supajit Koosittiphon RAJAH & TANN

Punjaporn Kosolkitiwong DEJ-UDOM & ASSOCIATES

Thanadech Kotchasap SOUTHEAST ASIA TECHNOLOGY CO. LTD.

Dej-Udom Krairit DEJ-UDOM & ASSOCIATES Alan Laichareonsup

TILLEKE & GIBBINS Phannarat La-Ongmanee

TMF THAILAND LIMITED

BAKER MCKENZIE

William Lehane SIAM PREMIER INTERNATIONAL LAW OFFICE LIMITED

Woraphong Leksakulchai HUGHES KRUPICA CONSULTING CO. LTD.

> Sakchai Limsiripothong WEERAWONG, CHINNAVAT & PARTNERS LTD.

Kittirut Kevin Luecha CBSC LAW OFFICES

Arunee Mahathorn THANATHIP & PARTNERS COUNSELLORS LIMITED

Florian Maier ANTARES ADVISORY LTD.

Douglas D. Mancill DEACONS

Ploy Maneepaksin THANATHIP & PARTNERS COUNSELLORS LIMITED

Thanissorn Masuchand BAKER MCKENZIE

Rudeewan Mikhanorn EY

Christian Moser JUSLAWS & CONSULT

Anuwat Ngamprasertkul PWC THAILAND

Permrak Nitviboon BANGKOK GLOBAL LAW OFFICES LIMITED

Warintorn Ongart BANGKOK GLOBAL LAW OFFICES LIMITED

Surapol Opasatien NATIONAL CREDIT

BUREAU CO. LTD. Wynn Pakdeejit

BÁKER MCKENZIE Pinij Panaviwat

C.K. & P. ELECTRIC CO. LTD.

Krit Panyawongkhanti THANATHIP & PARTNERS COUNSELLORS LIMITED

Krit Pasit THAI ELECTRICAL AND MECHANICAL CONTRACTORS ASSOCIATION

Panu Patani PANU & PARTNERS

Athiwuth Phanprechakij CHANDLER MHM LIMITED

Nutthakar Phongphunpunya BANGKOK GLOBAL LAW OFFICES LIMITED

Suriyan Phoousaha PEL ENGINEERING CO. LTD.

Chanidapa Pichidgarncar THAI ELECTRICAL AND MECHANICAL CONTRACTORS ASSOCIATION

Pakinee Pipatpoka NATIONAL CREDIT BUREAU CO. LTD.

Viroj Piyawattanametha BAKER MCKENZIE

Kiratika Poonsombudlert CHANDLER MHM LIMITED

Ruengrit Pooprasert BLUMENTHAL RICHTER & SUMET

Meng Porntanasawat SIAM LEGAL Prai Pralardnetr DEPARTMENT OF BUSINESS DEVELOPMENT, MINISTRY OF COMMERCE

Predee Pravichpaibul WEERAWONG, CHINNAVAT & PARTNERS LTD.

Simon Z. Rajan DFDL (THAILAND) LIMITED

Apisit Sean Rangpetch CBSC LAW OFFICES

Rangsima Rattana LEGAL EXECUTION DEPARTMENT

Vunnipa Ruamrangsri PWC THAILAND

Sarawut Ruamsamak PANU & PARTNERS

Chaiwat Rungsipanodorn BANGKOK METROPOLITAN ADMINISTRATION

Supanut Sam Saenewong Na Ayudtaya CBSC LAW OFFICES

Jedsarit Sahussarungsi WEERAWONG, CHINNAVAT & PARTNERS LTD.

Sawat Sangkavisit SIAM PREMIER INTERNATIONAL LAW OFFICE LIMITED

Rukchart Sanguanchart SOUTHEAST ASIA TECHNOLOGY CO. LTD. Natcha Saowapaklimkul

NORTON ROSE FUI BRIGHT

Peangnate Sathiensopon

CHANDLER MHM LIMITED

CHANDLER MHM LIMITED

Peangnate Sawatdipong

Anong Seehapan

Panya Sittisakonsin

Chawaluck Sivayathorn

THANATHIP & PARTNERS

WEERAWONG, CHINNAVAT

COUNSELLORS LIMITED

Ratanavadee Somboon

Pralakorn Siwawej

& PARTNERS LTD.

LEGAL EXECUTION

Kowit Somwaiya

Korakot Somwong

Kaittipat Sonchareon

Nuttakorn Sorakun

Chatchawarl Charles

CBSC LAW OFFICES

Sornsurarsdr

BANGKOK METROPOLITAN ADMINISTRATION

ORBIS LEGAL ADVISORY LTD.

DFPARTMENT

LAWPLUS LTD.

SIAM LEGAL

BAKER MCKENZIE

Araneta

LIMITED (ILCT)

CHANDLER MHM LIMITED

INTERNATIONAL LEGAL COUNSELLORS THAILAND

Thosaporn Sirisumphand

OFFICE OF THE PUBLIC SECTOR

DEVELOPMENT COMMISSION

Ubolmas Sathiensopon

(THAILAND) LIMITED

Maythawee Sarathai

MAYER BROWN ISM

Supawadee Vajasit RAJAH & TANN

Surasak Vajasit RAJAH & TANN

Nitchaya Vaneesorn THANATHIP & PARTNERS COUNSELLORS LIMITED

Kanokkorn Viriyasutum CHANDLER MHM LIMITED

Anthony Visate Loh DELOITTE

Pobploy Wattanakrai THANATHIP & PARTNERS COUNSELLORS LIMITED

Somboon Weerawutiwong PWC THAILAND

Danai Wilaipornsawai SOUTHEAST ASIA TECHNOLOGY CO. LTD.

Soraya Wongbencharat BANGKOK GLOBAL LAW OFFICES LIMITED

Auradee P. Wongsaroj CHANDLER MHM LIMITED

Warathorn Wongsawangsiri WEERAWONG, CHINNAVAT & PARTNERS LTD.

Somchai Yungkarn CHANDLER MHM LIMITED

Yada Yuwataepakorn BAKER MCKENZIE

TIMOR-LESTE

Nur Aini Djafar Alkatiri BANCO CENTRAL DE TIMOR-LESTE

Rui Amendoeira VDA—VIEIRA DE ALMEIDA & ASSOCIADOS

Tereza André MIRANDA & ASSOCIADOS

José Borges Guerra MIRANDA & ASSOCIADOS

Paula Caldeira Dutschmann MIRANDA & ASSOCIADOS

Duarte Carneiro CRA TIMOR

João Cortez Vaz VDA—VIEIRA DE ALMEIDA & ASSOCIADOS

Marina Costa Cabral VDA—VIEIRA DE ALMEIDA & ASSOCIADOS

Joana Custóias MIRANDA & ASSOCIADOS

Octaviana Da S. A. Maxanches BANCO CENTRAL DE TIMOR-LESTE

Pascoela M. R. da Silva BANCO CENTRAL DE TIMOR-LESTE

Francisco de Deus Maia BANCO CENTRAL DE TIMOR-LESTE

Tony Duarte

Anthony Frazier

João Galamba de Oliveira ABREU AND C&C ADVOGADOS

Adi Ghanie PWC INDONESIA

Renato Guerra de Almeida MIRANDA & ASSOCIADOS

Ashish Gupta NATIONAL INSURANCE TIMOR-LESTE SA (NITL) João Leite MIRANDA & ASSOCIADOS Andre Lopez ANL TIMOR, UNIPESSOAL LDA Eklu Patrick Amendah

DES ARCHITECTES DU

SOCIÉTÉ D'AVOCATS

JURIDIOUE ET FISCAL

TRIBUNAL DE LOME

LIGUE DES GENIES

Emmanuel Aziatroga

GMC GROUPE MANU

Cécile Assogbavi

Kossi Avate

Antoine Avivi

ET COMPAGNIE

Sandrine Badjili

OFFICE TOGOLAIS

PRÉSIDENCE DE LA

RÉPUBLIQUE DU TOGO

Assiom Kossi Bokodjin

Cedric Chalvon Demersay

ELECTRIOUE DU TOGO (CFFT)

MINISTÈRE DE L'URBANISME

SCP DOGBEAVOU & ASSOCIES

Aklesso Louis-Edson Edeou

Bassimsouwé Edjam-Etchaki

Sédjro Koffi Dogbeavou

Essiame Koko Dzoka

VERSUS ARCHITECTURE

DIRECTION DES SERVICES

Avaovi Gbedevi Egloh

OFFICE TOGOLAIS

DES RECETTES

Désiré K. Ekne

KOFFI SYLVAIN

Bérenger Ette

AKASIL

PWC CÔTE D'IVOIRE

Akaakpo Evariste

Perrin Gamatho

SOCIÉTÉ D'AVOCATS

JURIDIQUE ET FISCAL

DAS-TOGO

TECHNIQUE DE LA MAIRIE

Koffi Mawunyo Equagoo CABINET D'AVOCATS

MAÎTRE MENSAH-ATTOH,

MARTIAL AKAKPO ET ASSOCIÉS

Avélé Annie Gbadoe Deckon

AQUEREBURU AND PARTNERS,

Mèmèssilé Domingue Gnazo

CABINET DE NOTAIRE GNAZO

SCP AQUEREBURU & PARTNERS

Atchroe Leonard Johnson

Sandra Ablamba Johnson

PRÉSIDENCE DE LA

CABINET D'AVOCATS

ME TOBLE GAGNON

SEGUCE TOGO

Essenouwa Degla

COMPAGNIE ENERGIE

Kofimessa Devotsou

CABINET D'AVOCAT

Kokou Djegnon

FT DF I 'HARITAT

LAWYER

DES RECETTES

Ibrahima Beye

Komi Bali

Coffi Alexis Aquereburu

AOUEREBURU AND PARTNERS,

ETUDE NOTARIALE ASSOGBAVI

MARTIAL AKAKPO ET ASSOCIÉS

ORDRE NATIONAL

TOGO (ONAT)

Isabel Mira CRA TIMOR

Paulo Oliveira CRA TIMOR

Elisa Pereira ABREU AND C&C ADVOGADOS

Octavio Pereira MINISTRY OF INFRASTRUCTURE

Vega Ramadhan PWC INDONESIA

Rui Botica Santos CRA TIMOR

Gaurav Sareen DELOITTE Ricardo Silva

MIRANDA & ASSOCIADOS Pedro Sousa Uva

MIRANDA & ASSOCIADOS

Erik Stokes RMS ENGINEERING AND CONSTRUCTION Tim Robert Watson PWC INDONESIA

TOGO

BCEAO BRASCO

CREDITINFO VOLO

CABINET ADENKA

Abbas Aboulaye AUTORITÉ DE RÉGLEMENTATION DU SECTEUR DE L'ELECTRICITÉ (ARSE) Jean-Marie Adenka

Djifa Emefa Adjale Suku SCP DOGBEAVOU & ASSOCIES

Kossi Mawuse Adjedomole MARTIAL AKAKPO ET ASSOCIÉS

Komi Adjivon Kowuvi SOCIÉTÉ TOGOLAISE DES EAUX Ahmed Esso-Wavana Adoyi

OFFICE TOGOLAIS DES RECETTES Koudzo Mawuéna Agbemaple AUTORITÉ DE

RÉGLEMENTATION DU SECTEUR DE L'ELECTRICITÉ (ARSE) Kokou Gadémon Agbessi

CABINET LUCREATIF Koffi Delalom Ahiakpor

OFFICE TOGOLAIS DES RECETTES

Martial Akakpo MARTIAL AKAKPO ET ASSOCIÉS

Nicolas Kossi Akidjetan ORDRE NATIONAL DES ARCHITECTES DU TOGO (ONAT)

Yves Yaovi Akoue ETINSEL

Kossi Adotê Akpagana SCP DOGBEAVOU & ASSOCIES Richard Kowoyi A.

Akpoto-Kougblenou STUDIO ALPHA A.I.C.

Kafui Amekoudi MARTIAL AKAKPO ET ASSOCIÉS

RÉPUBLIQUE DU TOGO Molgah Kadjaka-Abougnima CABINET DE NOTAIRE KADJAKA-ABOUGNIMA Amatékoé Kangni MARTIAL AKAKPO ET ASSOCIÉS

Komivi Kassegne COMPAGNIE ENERGIE ELECTRIQUE DU TOGO (CEET) Laurent Kodjo

KPMG TOGÓ Joseph Kodzo Sipoto MARTIAL AKAKPO ET ASSOCIÉS

Alessou Koffi GOLDEN SEED

Folydze Kofi Zobinu BOSWELL CONSULTING GROUP

Bleounou Komlan CABINET D'AVOCAT

Hokaméto Kpenou AUTORITÉ DE RÉGLEMENTATION DU SECTEUR DE L'ELECTRICITÉ (ARSE)

Essoham Komlan Labari OFFICE TOGOLAIS DES RECETTES

Rufisco Lawson-Banku PRÉSIDENCE DE LA RÉPUBLIQUE DU TOGO

Koffi Sylvain Mensah Attoh CABINET MAÎTRE MENSAH-ATTOH

Colette Migan CABINET MAÎTRE MENSAH-ATTOH

Laname Nayante

Dissadama Ouro-Bodi OFFICE TOGOLAIS DES RECETTES

Julien Oyessola MAERSK TOGO

Olivier Pedanou CABINET LUCREATIF

Sandra Andrianina Rakotomalala JOHN W. FFOOKS & CO.

Lazare Sossoukpe SCP DOGBEAVOU & ASSOCIES

Vigninou Sossoukpe SCP DOGBEAVOU & ASSOCIES

Olivier Sronvi PRÉSIDENCE DE LA RÉPUBLIQUE DU TOGO

Labri Tagba OFFICE TOGOLAIS DES RECETTES

Mouhamed Tchassona Traore ETUDE ME MOUHAMED TCHASSONA TRAORE

Gagnon Yawo Toble CABINET D'AVOCATS ME TOBLE GAGNON

Fafavi Tossah Adom SCP DOGBEAVOU & ASSOCIES

Komi Tsakadi CABINET DE ME TSAKADI

Senyo Komla Wozufia COMELEC ÉLECTRICITÉ

Apotevi Zekpa COMPAGNIE ENERGIE ELECTRIQUE DU TOGO (CEET) Komla Edem Zotchi

MARTIAL AKAKPO ET ASSOCIÉS

TONGA

Rosamond Bing LANDS, SURVEY AND NATURAL RESOURCES MINISTRY Edgar Cocker MINISTRY OF COMMERCE, TOURISM AND LABOUR

Delores Elliott Pipiena Faupula MINISTRY OF REVENUE AND CUSTOMS

Anthony Frazier Lopeti Heimuli

MINISTRY OF INFRASTRUCTURE Taaniela Kula

MINISTRY OF LANDS, SURVEY, NATURAL RESOURCES & ENVIRONMENT

Fisilau Leone MINISTRY OF INFRASTRUCTURE James Lutui

CROWN LAW

Soni Satai

TMPIAW

Fine Tohi

Lesina Tonga

Pesalili Tuiano

CER LINE TONGA

Fotu Veikune

COMMISSION

Ashmead Ali

Samisoni Masila TONGA DEVELOPMENT BANK Cadriana Mataele

OCEANTRANZ TONGA LTD. Seini Movete TONGA DEVELOPMENT BANK

TONGA POWER LTD.

STEPHENSON ASSOCIATES

STEPHENSON ASSOCIATES

Alisi Numia Taumoepeau

LESINA TONGA LAW FIRM

Lavinia Tu'itahi Hermans

Christine M 'Uta'atu

UTA'ATU & ASSOCIATES

REGULATED INDUSTRIES

ASHMEAD ALI & CO.

CARIBBEAN EMPLOYERS

CARIBBEAN EMPLOYERS

Linda M. Besson

CONFEDERATION

CONFEDERATION

Stein Carrington

Rosanne Dopson

J.D. SELLIER & CO.

Thomas Escalante

Hadyn-John Gadsby

FITZWILLIAM STONE

FURNESS-SMITH & MORGAN

J.D. SELLIER & CO.

Jeffrey Herrera

Tarek Hosein

HSMDT LTD.

TRANSUNION

Luis Dini

HSMDT LTD.

GSAL DESIGNS LTD.

Brittany Brathwaite

DATELINE TRANS-AM SHIPPING

DATELINE TRANS-AM SHIPPING

MINISTRY OF INFRASTRUCTURE

MINISTRY OF INFRASTRUCTURE

TRINIDAD AND TOBAGO

Dana Stephenson

Ralph Stephenson

Tuipulotu Taufoou

Melissa Inglefield M. HAMEL-SMITH & CO. MEMBER OF LEX MUNDI

Dexter Lall PREMIER CUSTOMS BROKFRAGE

Sunil Lalloo GA FARRELL AND ASSOCIATES

Kevin Marai PRICEWATERHOUSECOOPERS LIMITED

Imtiaz Mohammed DEITA ELECTRICAL CONTRACTORS LTD.

Nassim Mohammed FY

David Montgomery HLB MONTGOMERY & CO.

Evelyn Murphy TROPICAL SHIPPING AGENCY UNLIMITED

Sheldon Mycoo SYNOVATIONS LIMITED

Kevin Nurse JOHNSON, CAMACHO & SINGH

Yolander Persaud ASHMEAD ALL& CO

Sonii Pierre Chase JOHNSON, CAMACHO & SINGH

Catherine Ramnarine MEMBER OF LEX MUNDI

Deoraj Ramtahal MINISTRY OF LOCAL GOVERNMENT

Krvstal Richardson M. HAMEL-SMITH & CO. MEMBER OF LEX MUNDI

Andre Rudder J.D. SELLIER & CO.

Alana T.G. Russell ASHMEAD ALI & CO.

Alice Salandy GSAL DESIGNS LTD.

Arun Seenath DELOITTE

Debra Thompson M. HAMEL-SMITH & CO. MEMBER OF LEX MUNDI

Tammy Timal-Toonday GRANT THORNTON ORBIT SOLUTIONS LIMITED

Jonathan Walker M. HAMEL-SMITH & CO. MEMBER OF LEX MUNDI

Nikkel Wiltshire M. HAMEL-SMITH & CO. MEMBER OF LEX MUNDI

TUNISIA

Amel Abida BANQUE CENTRALE DE TUNISIE

Ines Belardi Rym Ferchiou CAF MEMBRE DU RÉSEAU FÉRCHIOU & ASSOCIÉS INTERNATIONAL PWC Amina Fradi

Adly Bellagha ADLY BELLAGHA & ASSOCIATES Henda Ben Achour

ADLY BELLAGHA & ASSOCIATES 7ied Ben Ali SOCIÉTÉ TUNISIENNE D'INDUSTRIE ELECTRIQUE ET DE LUMIÈRE (STIEL)

Amel Ben Farhat AGENCE DE PROMOTION DE L'INDUSTRIE ET DE L'INNOVATION-APII

Wassim Ren Mahmoud RUREAU MASSEM BEN MAHMOUD

Amel Ben Rahal BANQUE CENTRALE DE TUNISIE

Anis Ben Said GLOBAL AUDITING & ADVISING

Abdelfetah Benahii FERCHIOLI & ASSOCIÉS Slah-Eddine Bensaid

SCET-TUNISIE

Abdessattar Berraies CABINET ZAANOUNI & ASSOCIÉS

Peter Bismuth TUNISIE ELECTRO TECHNIQUE Maryem Blidi Ben Karim ARLÍ GHAZALFH

INTELLECTUAL PROPERTY Issameddine Bouiemaa SOCIÉTÉ TUNISIENNE DE L'ELECTRICITÉ ET

DU GAZ (STEG) Omar Boukhdir ITO LOGISTIC TUNISIE

Salaheddine Caid Essebsi CAID ESSEBSI & BEN SALEM ASSOCIÉS

Elves Chafter CHAFTER RAOUADI LAW FIRM Zine el Abidine Chafter

CHAFTER RAOUADI LAW FIRM Ali Chaouali

SOCIÉTÉ TUNISIENNE DE L'ELECRICITÉ ET DU GAZ (STEG) Anissa Charradi

Faouzi Cheikh

DAHMANI TRANSIT

Mohamed Derbel

ALL SEAS SHIPPING AGENCY

Mohamed Lotfi El Ajeri

EL AJERI LAWYERS ÉAL

CABINET ZAANOUNI

Abderrahmen Fendri

FERCHIOU & ASSOCIÉS

Noureddine Ferchiou

FERCHIOU & ASSOCIÉS

CAF MEMBRE DU RÉSEAU

OFFICE DE LA TOPOGRAPHIE

INTERNATIONAL PWC

Asma Ghoul

Kamel Gomri

Imen Guettat

ET DU CADASTRE

COMMUNE DE TUNIS

INTERNATIONAL PWC

CAF MEMBRE DU RÉSEAU

Amine Ferchiou

CAF MEMBRE DU RÉSEAU INTERNATIONAL PWC

INTERNATIONAL

Walid I. Dziri

Sarra Elloumi

& ASSOCIÉS

BDO

Wassim Turki COMMUNE DE TUNIS AWT AUDIT & CONSEIL Anis Wahabi

BANQUE CENTRALE DE TUNISIE Abdelmalek Dahmani

Mohamed Zaanouni CABINET ZAANOUNI & Associés

MINISTRY OF FINANCE

Mahmoud Hassen

GIDE LOYRETTE NOUEL,

MEMBER OF LEX MUNDI

KALLEL & ASSOCIATES

DE L'INDUSTRIE ET DE

I 'INNOVATION-API

Mabrouk Maalaoui

INTERNATIONAL PWC

ACCELEA ÉNGINEERING

COMETE ENGINEERING

FI AIFRI LAWYERS FAL

MINISTÈRE DES DOMAINES DE L'ÉTAT

Mohamed Taieb Mrabet

BANQUE CENTRALE DE TUNISIE

BANQUE CENTRALE DE TUNISIE

CHAFTER RAOUADI LAW FIRM

CARINET D'ARCHITECTURE

AWT AUDIT & CONSEIL

Samia Mayara

Sarah Mebazaa

Radhi Meddeb

Amel Mrabet

Sami Mrabet

Imen Nouira

CONSERVATION

Olfa Othmane

Habiba Raouadi

Hafedeh Trabelsi

HAFEDEH TRABELSI

FONCIÈRE TUNISIA

ARCHITECT

Hatem Louati AGENCE DE PROMOTION

CAF MEMBRE DU RÉSEAU

MEZIOU KNANI & ASSOCIÉS

LAWYER

Anis Jabnoun

Badis Jedidi

Sami Kallel

TURKEY

BOĞAZIÇI ELEKTIK DAĞITIM AŞ (BEDAŞ) ECZACIBAŞI EKOM DIS TICARET A.S.

ISTANBUL ANADOLU YAKASI ELEKTIRIK DAĞITIM SIRKETI

Metin Abut MOROĞLU ARSEVEN

Erol Acun ÖZAK TEKSTIL

Hakan Ağu PENETRA YMM LTD.

Zeynep Ahmetoğlu MOROĞLU ARSEVEN

Tuğcan Akalın **BEZEN & PARTNERS**

Osman Akkaya ARNAVUTKOY MUNICIPALITY

Mey Akkayan HERGUNER BILGEN ÖZEKE ATTORNEY PARTNERSHIP

Şule Akkuş ERSOY BILGEHAN LAWYERS AND CONSULTANTS

Can Yasin Aksoy PAKSOY LAW FIRM Ertuğrul Aksoy

PWC TURKEY Müjdem Aksoy Çevik

CERRAHOĞLU LAW FIRM Bora Aktürk AKTÜRK AB

Simge Akyüz-Haybat DEVRES LAW OFFICE

Duygu Alkan MAVIOGLU & ALKAN LAW OFFICE (ADMD)

Cansu Alparman MAVIOGLU & ALKAN LAW OFFICE (ADMD)

Ekin Altıntas PWC TURKEY

Cemal Araalan POSTACIOGLU LAW FIRM Selin Barlin Aral

PAKSOY LAW FIRM Can Argon

WHITE & CASE LLP Akin Volkan Arikan ARIKAN PARTNERS

Nazli Arikan ARIKAN PARTNERS

Froun Benan Arseven MOROĞLU ARSEVEN

Eris Arslan KOC HOLDING

Ramiz Arslan MOROĞLU ARSEVEN

Nizameddin Asa ISTANBUL GENERAL CHAMBER OF ESTATE

AGENTS AND TRADESMEN Erdem Atilla

PEKIN & PEKIN Dilek Aydemir

YEDITEPE UNIVERSITY Avkut Avdin

BEZEN & PARTNERS

İlav Avkanat MINISTRY OF CUSTOMS AND TRADE

Flvan Aziz PAKSOY LAW FIRM

Menduh Bagci GARTNER KG TRANSPORT

Derva Baksi TARLAN—BAKSI LAW FIRM

Aslihan Balci Somay Hukuk Bürosu

7. İlavda Balkan MAVIOGLU & ALKAN LAW OFFICE (ADMD)

Naz Bandik Hatipoglu ÇAKMAK LAW FIRM

Erdem Basqul ÇAKMAK LAW FIRM

Ipek Batum MOROĞLU ARSEVEN

Avca Bayburan MAVIOGLU & ALKAN LAW OFFICE (ADMD) Volkan Bayram

ORGE ELECTRICAL CONTRACTING

Harun Bayramoglu ITKIB ISTANBUL TEXTILE AND APPAREL EXPORTERS' ASSOCIATION

Aysuda Meryem Baysal DEL OITTE

ACKNOWLEDGMENTS

295

Serdar Bezen **BEZEN & PARTNERS**

Yeşim Bezen BEZEN & PARTNERS

Ayse Eda Bicer ÇAKMAK LAW FIRM

Cansin Bilal PWC TURKEY

Dilara Bilgen PWC TURKEY

Gorkem Bilgin

MEHMET GÜN & PARTNERS

Aysegul Bogrun ERSOY BILGEHAN LAWYERS AND CONSULTANTS

Ali Ömer Boğuş EGEMENOĞLU HUKUK BÜROSU

Sevma Bovdak SERAP ZUVIN LAW OFFICES

ISTANBUL REGIONAL COURT

Yildirim Bozbivik MINISTRY OF FINANCE

Nevzat Boztaş

Ali Cem Budak

Gülce Budak

PWC TURKEY

Deniz Bulut

Basak Bumin

Berkant Cagal

PWC TURKEY

Hakan Çaglar

Hasan Cağlayan

Timur Cakmak

Esin Camlıbel

Nabi Can Acar

AND TRADE

TURUNC LAW OFFICE

MOROĞLU ARSEVEN

MINISTRY OF CUSTOMS

Gökhan Çanaçi GENERAL DIRECTORATE

CERRAHOĞLU LAW FIRM

OF LAND REGISTRY

AND CADASTRE

Uraz Canbolat

Zeynep Cantimur

CAPITAL MARKETS

BOARD OF TURKEY

Maria Lianides Çelebi

MEMBER OF IUS LABORIS

TURKISH INDUSTRY AND

ERK PROJECT ENGINEERING

CONSULTING COMPANY LTD.

BUSINESS ASSOCIATION

BENER LAW OFFICE,

Ezai Celik

Pınar Çelik

MGCIFGAI

Serdar Cetin

MGC LEGAL

Hakkı Cihan Türk

Ahmet Can Balak

ABCOO

KPMG

VESTA GÜMRÜK

MÜSAVIRLIĞI LTD. STI.

PERA CONSTRUCTION

EMAY İNŞAAT TAAHHUT SANAYI VE TICARET A.Ş.

AV ALL CEM BUDAK

Melis Çolakoğlu MAVIOGLU & ALKAN LAW OFFICE (ADMD)

Niyazi Çömez DELOITTE

lsa Coşkun Yavuz Dayıoğlu

PWC TURKEY Sabiha Busra Demir

MOROĞLU ARSEVEN Ebru Demirhan

TABOGLU & DEMIRHAN

Emine Devres DEVRES LAW OFFICE

Ebru Dicle TURKISH INDUSTRY AND BUSINESS ASSOCIATION

Şule Dilek Çelik CERRAHOĞLU LAW FIRM

Deniz Dinçer Öner PWC TURKEY

Derya Doğan MOROĞLU ARSEVEN

Dilara Duman DUMAN LAW OFFICE

Safa Mustafa Durakoğlu ÇAKMAK LAW FIRM

Hakan Durusel PEKIN & PEKIN

Egemen Egemenoğlu EGEMENOĞLU HUKUK BÜROSU

Yunus Egemenoğlu EGEMENOĞLU HUKUK BÜROSU Yasin Ekmen

TOBB—THE UNION OF CHAMBERS AND COMMODITY EXCHANGES OF TURKEY

Emre Eldener KITA LOGISTICS

Bilinç Emiroğlu PEKIN & PEKIN

Gülşen Engin ÇAKMAK LAW FIRM

Nilay Enkür TURUNÇ LAW OFFICE

Gökben Erdem Dirican DIRICAN GÖZÜTOK BAĞCI

Emre Ergin Ergani GENERAL DIRECTORATE OF LAND REGISTRY AND CADASTRE

Turgut Erkeskin GENEL TRANSPORT

Mustafa Soner Eroğlu VENTUR CUSTOMS BROKERS LLC

Ertug Ersoy ORGE ELECTRICAL CONTRACTING

Goktug Ersoy PAKSOY LAW FIRM

Selin Erten ÇAKMAK LAW FIRM

Deniz Zeynep Erverdi MAVIOGLU & ALKAN LAW OFFICE (ADMD)

Naz Esen TURUNÇ LAW OFFICE Ecem Evin

MOROĞLU ARSEVEN

Merve Evrim MOROĞLU ARSEVEN

Çağdaş Evrim Ergün ERGUN AVUKATLIK BUROSU Gökhan Fikirli CAPITAL GÜMRÜK MÜSAVIRLIĞI LTD. ŞTI Özgür Can Geçim

Tuba Gedik PWC TURKEY

F٧

Tuğçe Gödekli

PWC TURKEY Ali Gözütok DIRICAN GÖZÜTOK BAĞCI

Serkan Gul HERGUNER BILGEN OZEKE ATTORNEY PARTNERSHIP

Berkay Gül KOLCUOĞLU DEMIRKAN KOÇAKLI ATTORNEYS-AT-LAW

Müge Gül POSTACIOGLU LAW FIRM

Kenan Güler *GüLER DINAMIK GÜMRÜK MÜŞAVIRLIĞI A*Ş

Omer Gumusel PEKIN & BAYAR LAW FIRM

Arzum Gunalcin GÜNALÇIN HUKUK BÜROSU

Nurettin Gündoğmuş AKTIF INVESTMENT BANK AS

Zeki Gündüz PWC TURKEY

Remzi Orkun Guner MAVIOGLU & ALKAN LAW OFFICE (ADMD)

Mustafa Güneş MGC LEGAL

Burcu Güray MOROĞLU ARSEVEN

Ömer Gürbüz MEHMET GÜN & PARTNERS

Ayşegül Gürsoy CERRAHOĞLU LAW FIRM Deniz Güven

DUMAN LAW OFFICE

Mustafa Hakan ALTIN EMLAK A.Ş.

Rıdvan Haliloglu MUNDOIMEX CUSTOMS BROKERAGE

Deniz Hancer SERAP ZUVIN LAW OFFICES

Remzi Hökelek SARIIBRAHIMOĞLU LAW OFFICE

Nilüfer Hotan MOROĞLU ARSEVEN

Timur Hülagü CENTRAL BANK OF THE REPUBLIC OF TURKEY

Begüm İlçayto SARIIBRAHIMOĞLU LAW OFFICE Pınar İlter Isı

GÜNALÇIN HUKUK BÜROSU Tolga İpek HERGUNER BILGEN OZEKE

ATTORNEY PARTNERSHIP Sevi Islamagec

MOROĞLU ARSEVEN Duru Ivem

BEZEN & PARTNERS Abdulkadir Kahraman KPMG

Adnan Kahveci GENERAL DIRECTORATE OF LAND REGISTRY AND CADASTRE Zeynep Kalaycı PAKSOY LAW FIRM Serdar Kale SERDAR KALE LAW FIRM

Adil Kar KÜRF İNSAAT

Seda Karaman ERGUN AVUKATLIK BUROSU

Özge Kavasoğlu THE BANKS ASSOCIATION OF TURKEY

Firat Baris Kavlak KAVLAK LAW FIRM

Burak Kepkep PAKSOY LAW FIRM

Hasan Kilic *DELOITTE*

Özlem Kızıl Voyvoda ÇAKMAK LAW FIRM

Melis Öget Koç KOLCUOĞLU DEMIRKAN KOÇAKLI ATTORNEYS-AT-LAW

Serhan Koçaklı KOLCUOĞLU DEMIRKAN KOCAKLI ATTORNEYS-AT-LAW

Korhan Kocali CERRAHOĞLU LAW FIRM

Galya Kohen TABOGLU & DEMIRHAN

Övgü Kopal TURUNÇ LAW OFFICE

Demet Basak Korkmaz ISTANBUL COMMERCIAL

COURT OF FIRST INSTANCE Umut Korkmaz PEKIN & PEKIN

Fatma İpek Küçükkalfa POSTACIOGLU LAW FIRM

Dilek Kursuncu CERRAHOĞLU LAW FIRM

Umit Kurt TIME PROJE YONETIMI A.S.

Aybala Kurtuldu SERAP ZUVIN LAW OFFICES

Mert Kutlar MAVIOGLU & ALKAN LAW OFFICE (ADMD)

Dilara Leventoğlu TABOGLU & DEMIRHAN

Orhan Yavuz Mavioğlu MAVIOGLU & ALKAN LAW OFFICE (ADMD)

Maral Minasyan KOLCUOĞLU DEMIRKAN KOÇAKLI ATTORNEYS-AT-LAW Ömer Mirze

MIRZE-RENÇBER

Mayıs Büşra Mollaahmetoğlu KOLCUOĞLU DEMIRKAN KOÇAKLI ATTORNEYS-AT-LAW

Busra Nur Ozturk ODAMAN & TASKIN LAW FIRM

Ahmet Arkin Obdan OBDAN SISTEM GUMRUK MUSAVIRLIGI LTD.

Zumbul Odaman Taskın ODAMAN & TASKIN LAW FIRM

Pelin Oğuzer *MOROĞLU ARSEVEN* Sibel Okumusoqlu

AKTÜRK AB Mert Oner

KPMG

Yavuz Oner KPMG

Volkan Oray GÜLER DINAMIK GÜMRÜK MÜŞAVIRLIĞI AŞ Ömer Kayhan Seyhun

REPUBLIC OF TURKEY

Sinan Şığva

Sezil Simsek

PWC TURKEY

Selim Sogutlu

DOGUS HOLDING

Avse Ülkü Solak

Murat Soylu

Ilke Isin Süer

Esin Taboğlu

Baris Talay

LOGISTICS

Dilara Tamtürk

Eda Tanriverdi

MOROĞI LI ARSEVEN

BEZEN & PARTNERS

BEZEN & PARTNERS

Aysenaz Tahmaz

ÇAKMAK LAW FIRM

EVOLOG, EVOLUATION

MAVIOGLU & ALKAN

LAW OFFICE (ADMD)

Berk Tanrıdağ MAVIOGLU & ALKAN

LAW OFFICE (ADMD)

TURUNÇ LAW OFFICE

MAVIOGLU & ALKAN

LAW OFFICE (ADMD)

GENERAL DIRECTORATE

Aylin Tarlan Tüzemen

TARLAN—BAKSI LAW FIRM

ODAMAN & TASKIN LAW FIRM

Gokbige Tanvildiz

Bekir Tarik Yiqit

AND CADASTRE

OF LAND REGISTRY

Mehmet Ali Taskin

Selen Terzi Özsoylu

PAKSOY LAW FIRM

Ayşe Şebnem Tufan

WHITE & CASE LLP

OF LAND REGISTRY

AND CADASTRE

Nil Tunaşar

Nurcan Turan

OF COMMERCE

CAPITAL MARKETS

BOARD OF TURKEY

PENETRA YMM LTD.

MOROĞI U ARSEVEN

Burcu Tuzcu Ersin

Ibrahim Tutar

Yigit Turker

GENERAL DIRECTORATE

TRANSORIENT ULUSLARARASI

TAŞIMACILIK VE TIC. A.Ş.

TRADE REGISTRY OFFICE AT

SERAP ZUVIN LAW OFFICES

Mehmet Selcuk Turkoglu

THE ISTANBUL CHAMBER

Sadettin Tunas

Filiz Toprak

PWC TURKEY

Mert Tuglan

Duygu Tokadam Subaşı

TARLAN—BAKSI LAW FIRM

MEHMET GÜN & PARTNERS

TABOGLU & DEMIRHAN

AND CADASTRE

CENTRAL BANK OF THE

GENERAL DIRECTORATE

Burcu Osmanoglu OSMANOGLU HUKUK | OSMANOGLU LAW FIRM

Nursen Osmanoglu OSMANOGLU HUKUK | OSMANOGLU LAW FIRM

Yusuf Mansur Özer ERSOY BILGEHAN LAWYERS AND CONSULTANTS

Hande Özgen MGC LEGAL Can Özilhan

BEZEN & PARTNERS

Afife Nazlıgül Özkan

MAVIOGLU & ALKAN

LAW OFFICE (ADMD)

OLAM INTERNATIONAL

Turhan Ozturk Ozturk

YASED-INTERNATIONAL

INVESTORS ASSOCIATION

PEKIN & BAYAR LAW FIRM

ERSOY BILGEHAN LAWYERS

Ufuk Özongun

BT CUSTOMS

Özlem Özyiğit

Ahmed Pekin

PEKIN & PEKIN

Ferhat Pekin

İlknur Peksen

Baris Polat

AND CONSULTANTS

Etem Postacioăllu

Tolga Poyraz

Erenalp Rencber

MIRZE-RENCBER

Çağıl Sahin PWC TURKEY

Eda Sahin

Enis Sinan Revhan

HERGUNER BILGEN OZEKE

ODAMAN & TASKIN LAW FIRM

ATTORNEY PARTNERSHIP

Gülbin Şahinbeyoğlu CENTRAL BANK OF THE

REPUBLIC OF TURKEY

Batuhan Şahmay

BENER LAW OFFICE,

MEMBER OF IUS LABORIS

SARIIBRAHIMOĞLU LAW OFFICE

Selim Sarıibrahimoğlu

Gülce Saydam Pehlivan

PAKSOY LAW FIRM

BEZEN & PARTNERS

SECKIN LAW FIRM

WHITE & CASE LLP

KOLCUOĞI LI DEMIRKAN

KOÇAKLI ATTORNEYS-AT-LAW

PERFORMANCE METAL A.S.

Selen Senocak

Kazim Senturk

VOESTALPINE HIGH

Nazli Nehir Sertbas

KAVLAK LAW FIRM

Uăur Sebzeci

Selim S. Seckin

Ceren Sen

SENGULER & SENGULER

POSTACIOGLU LAW FIRM

EGEMENOĞLU HUKUK BÜROSU

Kayra Üçer HERGUNER BILGEN ÖZEKE ATTORNEY PARTNERSHIP

Mehmet Uğurlu MINISTRY OF CUSTOMS AND TRADE

Ürün Ülkü MAVIOGLU & ALKAN LAW OFFICE (ADMD)

Leyla Ulucan ERSOY BILGEHAN LAWYERS AND CONSULTANTS

Rumeysa Canan Uluçay SARIIBRAHIMOĞLU LAW OFFICE

Metin Uludağ GENERAL DIRECTORATE OF LAND REGISTRY AND CADASTRE

Merih Unal TRANSORIENT ULUSLARARASI TAŞIMACILIK VE TIC. A.Ş.

Deniz Uras ÇAKMAK LAW FIRM

Ü. Barış Urhan *TÜSİAD*

Nihan Uslu SENGULER & SENGULER

Doğa Usluel ÇAKMAK LAW FIRM

Anil Uysal TALAL ABU-GHAZALEH LEGAL (TAG-LEGAL)

Gülin Uzunlar ÖZAK TEKSTIL

Petek Varol MAVIOGLU & ALKAN LAW OFFICE (ADMD)

Fırat Yalçın PEKIN & PEKIN

Ayşegül Yalçınmani CERRAHOĞLU LAW FIRM

Hasan Yaşar PEKIN & PEKIN

Cüneyt Yetgin GÜLER DINAMIK GÜMRÜK MÜŞAVIRLIĞI AŞ

Metin Anıl Yiğit MOROĞLU ARSEVEN

A. Çağrı Yıldız MAVIOGLU & ALKAN LAW OFFICE (ADMD)

Uzay Görkem Yıldız MOROĞLU ARSEVEN

Beste Yıldızili TURUNÇ LAW OFFICE

Bilge Yilmaz MAVIOGLU & ALKAN LAW OFFICE (ADMD)

Can Yilmaz SERAP ZUVIN LAW OFFICES

Cagatay Yuce DELOITTE

Abdülkerim Baki Yücel ATTORNEY-AT-LAW

Murat Yülek PGLOBAL GLOBAL ADVISORY AND TRAINING SERVICES LTD.

Izzet Zakuto SOMAY HUKUK BÜROSU Serap Zuvin

SERAP ZUVIN LAW OFFICES

UGANDA

UGANDA REVENUE AUTHORITY

Rose Mary Brenda Aeko UGANDA NATIONAL ROADS AUTHORITY

MaryRose Akii FBW GROUP

Daniel Angualia ANGUALIA, BUSIKU & CO. ADVOCATES

Robert Apenya ENGORU, MUTEBI ADVOCATES Fred Atuhaire

CAPITAL MARKETS AUTHORITY Justine Bagyenda

BANK OF ÜGANDA Edward Balaba

EY Robert Bbosa KYEYUNE ROBERT

Alice Namuli Blazevic KATENDE, SSEMPEBWA & CO. ADVOCATES

Didymus Byenkya GLOBAL 6C STAR

LOGISTICS LTD. Katabazi Gerard VOLCANO COFFEE LIMITED Marion Kakembo

KSK ASSOCIATES Francis Kamulegeya

PWC UGANDA

Ali Kankaka KYAZZE, KANKAKA & CO. ADVOCATES

Doreen Kansiime SEBALU & LULE ADVOCATES Stephen Kasenge

KSK ASSOCIATES Allan Katangaza

BOWMANS (AF MPANGA, ADVOCATES)

Sophie Kayemba Mutebi *PWC UGANDA* Lucy Kemigisha

Enoch Kibamu UGANDA SOCIETY OF ARCHITECTS

Muzamiru Kibeedi KIBEEDI & CO.

Kenneth Kihembo KSK ASSOCIATES

George Philip Kulubya BOWMANS (AF MPANGA, ADVOCATES)

Arnold Lule ENGORU, MUTEBI ADVOCATES Richard Marshall

PWC UGANDA Alex Mbonye Manzi UGANDA SHIPPERS COUNCIL

Paul Moores FBW GROUP

John Mugalula MUGALULA & OMALLA ADVOCATES

Patrick Mugalula KATENDE, SSEMPEBWA

& CO. ADVOCATES Henry Mugerwa MUTONI CONSTRUCTION

(U) LTD. Naboth Muhairwe

AGABA MUHAIRWE & CO. ADVOCATES Cornelius Mukiibi C. MUKIIBI SENTAMU & CO. ADVOCATES

Isaac Mumfumbiro UMEME LIMITED

> Mark Mwanje COMPUSCAN CRB LTD.

Victoria Nakaddu SEBALU & LULE ADVOCATES Eva Nalwanga Gitta

KASIRYE BYARUHANGA AND CO.

Marion Nalwanga Kakembo BDO EAST AFRICA

Prosscovia Nambatya UGANDA SECURITIES EXCHANGE LTD. Jane Nankabirwa

FBW GROUP

Diana Nannono KATENDE, SSEMPEBWA & CO. ADVOCATES

Doreen Nawaali MMAKS ADVOCATES

Florence Nsubuga UMEME LIMITED

Kefa Nsubuga

John Ntende

UMEME LIMITED Patricia Ocan

UMEME LIMITED Mercy Odu

BOWMANS (AF MPANGA, ADVOCATES)

Charles Owiny Okello BANK OF UGANDA Alex Rezida

NANGWALA, REZIDA & CO. ADVOCATES

Kenneth Rutaremwa KATEERA & KAGUMIRE ADVOCATES

Businge Rwabwogo

Moses Segawa SEBALU & LULE ADVOCATES

Paul Semanda FBW GROUP

Alan Shonubi SHONUBI, MUSOKE & CO.

Brian Ssemambo COMPUSCAN CRB LTD.

Charles Lwanga Ssemanda BESTIN LIMITED Ambrose Turyahabwe

DHL GLOBAL FORWARDING (U) LTD.

UKRAINE

lgor Agarkov ROKADA GROUP

Mykola Agarkov EGOROV PUGINSKY AFANASIEV & PARTNERS

Mykola Aleksandrov EGOROV PUGINSKY AFANASIEV & PARTNERS

Anna Babych *AEQUO*

Iryna Bandurko SPENSER & KAUFFMANN

Anastasia Belkina *PWC* Gleb Bialyi EGOROV PUGINSKY AFANASIEV & PARTNERS ACKNOWLEDGMENTS

Oleg Kanikovskyi

Yuriy Karpenko

COMPANY

KPŃG

Yuriy Katser

Sergey Kavurko

Pavlo Khodakovsky

Halyna Khomenko

Vadym A. Kizlenko

Marvana Kolvada

Stanislav Koptilin

Andrey Kosharny

Kateryna Kotenko

Vladimir Kotenko

Alina Kuksenko

Vitaliy Kulinich

Alla Kushnirenko

Tatvana Kuzmenko

AIG LAW FIRM

Oles Kvyat

Yulia Kyrpa

Oleksii Latsko

EGOROV PUGINSKY

Yevgen Levitskyi

Maksym Libanov

Nickolas Likhachov

Artem Lukyanov

ALKIRIS LAW FIRM

Dmytro Makarenko

Maksym Maksymov

Oleh Malskyy

FTERNA I AW

DENTONS

ASTERS

KPMG

KPMG

Victor Marchan

Bohdana Marchuk

CMS CAMERON

MCKENNA LLC

Dmytro Melnik

Larysa Melnychuk

Sona Mursalova

ZAMMLER ÜKRAINE LLC

Olexander Martinenko

VASIL KISIL & PARTNERS

DENTONS

SPENSER & KAUFFMANN

Anastasiya Lytvynenko

STATE SERVICE FOR GEODESY,

CARTOGRAPHY AND CADASTER

AFANASIEV & PARTNERS

NATIONAL SECURITIES AND STOCK MARKET COMMISSION

ASTERS

AFOUÓ

AEÕUO

EGOROV PUGINSKY AFANASIEV & PARTNERS

FLIT GROUP

FY

ASTERS

DENTONS

ILYASHEV & PARTNERS

Nataliia Kondrashyna

ILYASHEV & PARTNERS

KIEVENERGO

ARZINGER

F١

PWC

ASTERS

PROXEN & PARTNERS

OSNOVA CONSTRUCTION

297

Oleg Boichuk EGOROV PUGINSKY AFANASIEV & PARTNERS

Yulia Bondar HLB UKRAINE

Timur Bondaryev ARZINGER

Alexander I. Borodkin VASIL KISIL & PARTNERS

Pavlo Byelousov AEQUO

Kateryna Chechulina CMS CAMERON MCKENNA LLC Iaroslav Cheker

KPMG

KPMG

KPMG

Sergii Datsiv

Ivan Demtso

FLIT GROUP

ASSOCIATION

ENGARDE

PWC

ASTERS

AVFLÍUM

AEQUO

AVFILUM

Vitalii Hamalii

Mykola Heletiv

MCKENNA LLC

FTERNA I AW

Viktoriia Hut

Olga Ivanova

Jon Johannesson

Oleg Kachmar

Alexey Kalayda

Tetiana Kanashchuk

GLEEDS LIKRAINE LLC

DTEK GRIDS

ARZINGER

IBCH

Oksana Ilchenko

EGOROV PUGINSKY

AFANASIEV & PARTNERS

VASIL KISIL & PARTNERS

AEQUO

ASTERS

CMS CAMERON

Dmytro Honcharenko

Roman Hryshyn-Hryshchuk

PWC

PWC

Aleksandr Deputat

Anna Derevyanko

Dmytro Donenko

Oksana Drozach

Mariana Dudnyk

Igor Dykunskyy

Anna Folvarochna

Andriy Fortunenko

ILYASHEV & PARTNERS

Yevgen Goncharenko

Yaroslav Guseynov

Ilhar Hakhramanov

Leonid Gilevich

ĎLF ÁTTORNÉÝS-AT-LAW

ATTORNEYS-AT-LAW

EUROPEAN BUSINESS

Ivan Mustanien

Mariya Natsyna AIG LAW FIRM

Yuriy Nechayev AVELLUM

Mykola Negrych GEOS DEVELOPMENT AND CONSTRUCTION

Vyacheslav Nykytenko GLEEDS UKRAINE LLC

Kateryna Oliynyk EGOROV PUGINSKY AFANASIEV & PARTNERS

Liliya Palko *KPMG*

Alesya Pavlynska ARZINGER

Serhiy Piontkovsky BAKER MCKENZIE

Sergiy Popov *KPMG*

Yulia Potsiluiko EGOROV PUGINSKY AFANASIEV & PARTNERS

Vitaliy Pravdyuk KONNOV & SOZANOVSKY

Julia Prikhodko

EGOROV PUGINSKY AFANASIEV & PARTNERS Oleg Ptukh

JURIDICHESKIJ SUPERMARKET

Maksym Reshtakov VASIL KISIL & PARTNERS

Roman Riabenko VASIL KISIL & PARTNERS

Alexander Rotov CONFEDERATION OF BUILDERS OF UKRAINE

Vadym Samoilenko ASTERS

Olga Samusieva HLB UKRAINE

Iuliia Savchenko ASTERS

Maryana Sayenko ASTERS

Natalia Selyakova DENTONS

Olga Serbul LAW FIRM IP & C CONSULT LLC

Stepan Shef HLB UKRAINE

Victor Shekera KPMG

Olga Shenk CMS CAMERON MCKENNA LLC

Oleg Shevchuk PROXEN & PARTNERS

Naida Shykhkerimova KPMG

Anton Sintsov EGOROV PUGINSKY AFANASIEV & PARTNERS

Natalia Spiridonova EGOROV PUGINSKY AFANASIEV & PARTNERS

Yulia Spolitak ETERNA LAW

Iryna Stelmakh ZAMMLER UKRAINE LLC

Andriy Stelmashchuk VASIL KISIL & PARTNERS Roman Stepanenko EGOROV PUGINSKY AFANASIEV & PARTNERS

Andriy Stetsenko CMS CAMERON MCKENNA LLC Mykola Stetsenko

AVELLUM Olga Stetsenko

CMS CAMERON MCKENNA LLC Dmitriy Sykaluk

DLF ATTORNEYS-AT-LAW

Dmytro Symanov *CAI & LENARD* Marharyta Tatarova

ETERNA LAW Anna Tkachenko

DENTONS Stanislav Tolochniy

ZAMMLER UKRAINE LLC Andriy Tsvyetkov

ATTORNEY'S' ASSOCIATION GESTORS Viktoria Tymoshenko

PWC

Serhii Uvarov *AVELLUM* Camiel van der Meij

PWC

Andriy Valentinovich Vavrish *RIVERSIDE DEVELOPMENT LTD.* Slava Vlasov

PWC Yuliia Volkova

AEQUO

Elena Volyanskaya LCF LAW GROUP Olexiy Yanov

LAW FIRM IP & C CONSULT LLC Yulia Yashenkova AIG LAW FIRM

Aleksandra Yevstafyeva EGOROV PUGINSKY

AFANASIEV & PARTNERS Anna Zorya

ARZINGER Kateryna Zviagina

ARZINGER

UNITED ARAB EMIRATES

Qurashi Abdulghani DUBAI MUNICIPALITY Nadia Abdulrazagh NADIA ABDULRAZAGH ADVOCACY & LEGAL

CONSULTATIONS Hakam Abu-Zarour EMIRATES DEVELOPMENT BANK

Sultan Ibrahim Al Akraf DUBAI LAND DEPARTMENT

Ahmad Al Ameri DUBAI COURTS

Faris Al Amoudi WHITE & CASE

Laila Al Asbahi TAMLEEK REAL ESTATE REGISTRATION TRUSTEE

Mahmood Al Bastaki DUBAI TRADE

Obaid Saif Atiq Al Falasi DUBAI ELECTRICITY AND WATER AUTHORITY Ibraheam Al Hosani DUBAI COURTS

Abdullah Al Kaytoob DUBAI COURTS

Yousuf Mohd Al Khazraji DUBAI ELECTRICITY AND WATER AUTHORITY

Tareq Al Marzooqi AL ETIHAD CREDIT BUREAU Mona Al Mulla

DUBAI COURTS

Marwan Sultan Al Sabbagh DUBAI ELECTRICITY AND WATER AUTHORITY

Mohammed Al Suboosi DUBAI COURTS

Maryam Al Suwaidi EMIRATES SECURITIES AND COMMODITIES AUTHORITY

Mohammad Al Suwaidi AL SUWAIDI & COMPANY

Hussam Al Talhuni MINISTRY OF FINANCE

Faizan Asif Ali BLUE ZONE ELECTROMECHANICAL LLC Muhammad Mohsin Ali ADAM GLOBAL

Amir H. Aljord ABDULLAH ALZAROONI ADVOCATES AND LEGAL CONSULTANTS

Hussain Almatrood AL TAMIMI & COMPANY ADVOCATES & LEGAL CONSULTANTS

Layali AlMulla DUBAI MUNICIPALITY

Taiba Alsafar AL TAMIMI & COMPANY ADVOCATES & LEGAL

CONSULTANTS Hassan Arab

AL TAMIMI & COMPANY ADVOCATES & LEGAL CONSULTANTS

Anil Azhikodan Veettil CENTRAL BANK OF THE UNITED ARAB EMIRATES

Elmugtaba Bannaga

Piyush Bhandari INTUIT MANAGEMENT CONSULTANCY

Mazen Boustany BAKER MCKENZIE

Omar Bushahab BUSINESS REGISTRATION IN DEPARTMENT OF ECONOMIC DEVELOPMENT

Maggie Chang PWC UNITED ARAB EMIRATES

Pooja Dabir PWC UNITED ARAB EMIRATES

Lisa Dale AL TAMIMI & COMPANY ADVOCATES & LEGAL CONSULTANTS

Tania De Swart RFFD SMITH

Niaz Ebrahim BRIGHT ELECTRICAL WORKS LLC

Ghassan El Asmar DUBAI ELECTRICITY AND WATER AUTHORITY Usman Elahi *AL ETIHAD CREDIT BUREAU* Rohit Ghai Motaz Qaoud

CONSULTANCY

Samer Qudah AL TAMIMI & COMPANY ADVOCATES & LEGAL

CONSULTANTS

Yusuf Rafiudeen

WATER AUTHORITY

Ashraf M. Rahman

ADAM GLOBAL

Azizur Rahman

WORKS LLC

Johnson Rajan

CONSULTANCY

WORKS LLC

OF LEX MUNDI

Jochem Rossel

Said Said

DUBAI TRADE

Safiva Samhan

DURAL COURTS

OF LEX MUNDI

Osama Shabaan

Hassan Shakrouf

Advaita Sharma

ADAM GLOBAL

ADVISORS GROUP

Hamad Thani Mutar

Arun Udayabhanu

BRIGHT ELECTRICAL

Walid Takrouri

DUBAI COURTS

Nitin Tirath

DUBAI TRADE

WORKS LLC

WORKSIIC

Alan Wood

Baher Yousef

GROUP (ECG)

Hannan Uddin

Arvind Sinha

Mehul Rajyaguru

INTUIT MANAGEMENT

AL HILI STAR ELECTROMECHANICAL

Chatura Randeniya

Mohammad Safwan

AL HASHEMI PLANNERS,

ARCHITECTS, ENGINEERS

Mohammed Ahmed Saleh

Sulakshana Senanavake

TALAL ABU-GHAZALEH

LEGAL (TAG-LEGAL)

GLOBAL TEAM UAE

RCS PVT. LTD. BUSINESS

AL ETIHAD CREDIT BUREAU

CHANCE ELECTROMECHANICAL

PWC UNITED ARAB EMIRATES

ENGINEERING CONSULTANTS

UNITED KINGDOM

DIAZ REUS & TARG LLP

EN SUITER & SONS I TO

HIGGINS CONSTRUCTION

COMPANIES HOUSE

AFRIDI & ANGELL, MEMBER

DUBAI MUNICIPALITY

AFRIDI & ANGELL, MEMBER

PWC UNITED ARAB EMIRATES

BINI AHFI

AL KHAWAJA ENGINEERING

Mohamed Younus Rafeeg

ELECTROMECHANICAL LLC

DUBAI ELECTRICITY AND

CHANCE ELECTROMECHANICAL

10 LEAVES LIMITED Syed Ali Hussnain Gilani

ÁL MEHER CONTRACTING CO. LLC Jamal Guzlan

AL AJMI ENGINEERING CONSULTANTS

Riya Habeeb OHM ELECTROMECHANIC

Sydene Helwick

CONSULTANTS

Mohamed Hilal

CONSULTANTS

Ziad Jibril

AMPTEC

Sony Joseph

FAHAD BIN TAMIM

Nazim Hashim AFRIDI & ANGELL, MEMBER OF LEX MUNDI

ÁL TAMIMI & COMPANY ADVOCATES & LEGAL

ADVOCATES AND LEGAL

TALAL ABU-GHAZALEH

ELECTROMECHANICAL LLC

PWC UNITED ARAB EMIRATES

PWC UNITED ARAB EMIRATES

AL TAMIMI & COMPANY

AFRIDI & ANGELL, MEMBER

ADVOCATES & LEGAL

Vipul Kothari KOTHARI AUDITORS

& ACCOUNTANTS

Charles Laubach

OF LEX MUNDI

Katrina Mackay

DUBAI MUNICIPALITY

BAROUDI & ASSOCIATES

AL ETIHAD CREDIT BUREAU

Christine Maksoud

Udayan Mukherjee

Mahmoud Najjar

CONSULTANTS

Himadri Pathak

CONSULTANCY

Sinoj Philip

Nicolas Pieri

REED SMITH

Ahmed Oamzi

INTUIT MANAGEMENT

TALAL ABU-GHAZALEH

CENTRAL BANK OF THE

UNITED ARAB EMIRATES

LEGAL (TAG-LEGAL)

Vijendra Vikram Singh Paul

ADNAN SAFFARINI

REED SMITH

Rana Madi

Junaid Malik

DENTONS

Mohammad 7 Kawasmi

AL TAMIMI & COMPANY

ADVOCATES & LEGAL

LEGAL (TAG-LEGAL)

Edger Larose Joseph

ELECTROMECHANICAL

CONTRACTORS LLC

Jonia Kashalaba

CONSULTANTS

Ashraf Khadir

CONSULTANTS

Dean Kern

NPS GROUP THE INSOLVENCY SERVICE

WHITE & CASE LLP

Olivia Anderson MILBANK, TWEED, HADLEY & MCCLOY LLP

Marie Batchelor BIRKETTS LLP

Gautam Bhattacharryya REED SMITH LLP

Moshe Bordon MILBANK, TWEED, HADLEY & MCCLOY LLP

Marlies Braun WEDLAKE BELL LLP

Hannah Brellisford MORRISON & FOERSTER LLP

Kerri Bridges REED SMITH LLP

Danny Campbell PWC UNITED KINGDOM Brendon Christian

BUSINESS LAW BC Karen Clarke

CMS CAMERON MCKENNA LLP

Michael Collard 5 PUMP COURT CHAMBERS

Christopher Collins SHEARMAN & STERLING LLP

James Collinson DLA PIPER UK LLP

Ashley Damiral CMS CAMERON MCKENNA LLP

Neelesh Datir ALBIEA

John Dewar MILBANK, TWEED, HADLEY & MCCLOY LLP

Charlotte Doherty HARBOTTLE & LEWIS

Zaki Ejaz *RIGHT LEGAL ADVICE*

Paul Fleming DECHERT LLP

Yvonne Gallagher HARBOTTLE & LEWIS

Johan Garcia SHERRARDS SOLICITORS

Donald Gray DARWIN GRAY LLP Rakesh Grubb-Sharma

MORRISON & FOERSTER LLP

OXFORD UNIVERSITY, COMMERCIAL LAW CENTER

Andrew Haywood PENNINGTONS MANCHES LLP

Jerry Healy SHEARMAN & STERLING LLP

Chris Horrocks DECHERT LLP

Daden Hunt BIRKETTS LLP

Richard Isham WEDLAKE BELL LLP

Hannah Jones SHERRARDS SOLICITORS

Michael Josypenko INSTITUTE OF EXPORT

Robert Keen BRITISH INTERNATIONAL FREIGHT ASSOCIATION Katherine Keenan WEDLAKE BELL LLP Pascal Lalande

HER MAJESTY'S LAND REGISTRY Sarah Lawson

DENTON WILDE SAPTE Bob Ledsome MINISTRY OF HOUSING,

COMMUNITIES AND LOCAL GOVERNMENT Sarah Leslie

SHEPHERD AND WEDDERBURN LLP

Sandra Lou SKADDEN, ARPS, SLATE, MEAGHER & FLOM LLP

Neil Maclean SHEPHERD AND

WEDDERBURN LLP Neil Magrath UK POWER NETWORKS Christopher Mallon SKADDEN, ARPS, SLATE,

MEAGHER & FLOM LLP Peter Manning

SIMMONS & SIMMONS LLP Paul Marmor

SHERRARDS SOLICITORS Katie Matthews

SHEARMAN & STERLING LLP Mark McGarry

SAFFERY CHAMPNESS Antoinette McManus PWC UNITED KINGDOM

Monika Mecevic DECHERT LLP

Howard Morris MORRISON & FOERSTER LLP

Phil Moss LUBBOCK FINE—MEMBER

OF RUSSELL BEDFORD INTERNATIONAL

Tom Neilson MILBANK, TWEED, HADLEY & MCCLOY LLP

Peter Newman MILBANK, TWEED, HADLEY & MCCLOY LLP

Kevin Nicholson PWC UNITED KINGDOM Felicia Hanson Ofori-Quaah

MILBANK, TWEED, HADLEY & MCCLOY LLP Chidi Onveche

LATHAM & WATKINS LLP Elizabeth Ormesher CMS CAMERON MCKENNA LLP

Ivy-Victoria Otradovec

SHEARMAN & STERLING LLP Emma Phillips

HER MAJESTY'S LAND REGISTRY

Helena Potts LATHAM & WATKINS LLP Edward Rarity

SHEARMAN & STERLING LLP Matthew Roberts SHEARMAN & STERLING LLP

Alex Rogan

SKADDEN, ARPS, SLATE, MEAGHER & FLOM LLP Brittany Roger

SHEARMAN & STERLING LLP

Benedict Sharrock *REED SMITH LLP* Georgia Shaw Javier Gutierrez

Michael Guttentag

LOYOLA SCHOOL OF

LAW, LOS ANGELES

Timi Anyon Hallem

MANATT, PHELPS

Sanford Hillsberg

NI JACOBS & ASSOCIATES

COMAGE CONTAINER LINES

Christopher Kelleher

SEYFARTH SHAW LLP

Joshua Kochath

HENRY, MCCORD,

& LABAR PLLC

Sophie Jihye Lee

Wen-Ching Lin

LAW OFFICES OF

WEN-CHING LIN

Michael Lobie

Jim MacLellan

Jeffrey Makin

ARENT FOX LLP

Michael Mantell

Eliza McDougall

WHITE & CASE LLP

MANTFII LAW

Dietrick Miller

Amy Moore

Rob Morrison

WHITE & CASE LLP

Kelly J. Murray PWC UNITED STATES

David Newberg

COLLIER HALPERN

NEWBERG, NOLLETTI LLP

Christopher O'Connell

O'HARA & SAMUELIAN

Jennifer Oosterbaan

Michael Pettingil

SNELL & WILMER

Shanen Prout

LAW OFFICE OF

SHANFN R. PROUT

Karen Quintana

Kenneth Rosen

SCHOOL OF LAW

M. SCHIECTER

Daren M. Schlecter

LAW OFFICE OF DAREN

Eric Pezold

PARKER, MILLIKEN, CLARK,

SHEARMAN & STERLING LLP

SHEARMAN & STERLING LLP

YUSEN LOGISTICS AMERICAS

UNIVERSITY OF ALABAMA

TROYGOULD PC

CLIFTONLARSONALLEN LLP

Bradford L. Livingston

SEYFARTH SHAW LLP

SEYFARTH SHAW LLP

THE PORT OF LOS ANGELES

BEAN, MILLER, GABRIEL

Jen Leary CLIFTONLARSONALLEN LLP

SHEARMAN & STERLING LLP

John LaBar

TROYGOULD PC

Neil Jacobs

& PHILLIPS LLP

STUART KANE

Tony Hadley

Thomas Halket

EXPERIAN

ACKNOWLEDGMENTS

William Shawn

Wes Sheldon

Richard L. Stehl

Joseph Tannous

Michael Temin

Frederick Turner

Robert Wallace

STUART KANF

Olga Zalomiy

ZALOMIY PC

URUGUAY

DF INFORMES

VIANA & BRALISE

ELÉCTRICA (UTE)

Bernardo Amorín

Alfredo Arocena

AROUITECTURA

Fernando Bado

Leticia Barrios

luan Bonet

Jonás Bergstein

GUYER & REGULES

Carina Camarano

Enrique Canon

Lucia Carbaial

TMF GROUP

Victoria Costa

ADUANAS URUGUAY

ADUANAS URUGUAY

Maria Noel Corchs

HUGHES & HUGHES

Hernán de la Fuente

Fernando De Posadas

SUPERINTENDENCIA

FINANCIEROS-BANCO

CENTRAL DEL URUGUAY

Rosana Díaz

DE SERVICIOS

IOSE MARIA FACAL & CO

ESCRIBANÍA DE LA FUENTE

POSADAS, POSADAS & VECINO

Leonardo Couto

AMORIN ABOGADOS

FERRERE ABOGADOS

Gaston Atchugarry GASTON ATCHUGARRY

ESTUDIO DR. MEZZERA

BERGSTEIN ABOGADOS

MEMBER OF LEX MUNDI

Luis Burastero Servetto

LUIS BURASTERO & ASOC

DIRECCIÓN NACIONAL DE

DIRECCIÓN NACIONAL DE

POSADAS, POSADAS & VECINO

Rishi Wijay

James I. Varellas III

VARFILAS & VARFILAS

LAW OFFICES OF OLGA

EOUIFAX—CLEARING

JIMÉNEZ DE ARÉCHAGA,

Ana Inés Alfaro de Hegedus

Marta Alvarez ADMINISTRACIÓN NACIONAL DE USINAS Y TRANSMISIÓN

FISCHER & SCHICKENDANTZ

SHEARMAN & STERLING LLP

Andry Zinsou SHEARMAN & STERLING LLP

OTTERBOURG PC

JT CONSTRUCTION

ΕΟΧ ROTHSCHILD LLP

SHAWNCOULSON LLP

SHEARMAN & STERLING LLP

299

WEDLAKE BELL LLP Richard Simms PWC UNITED KINGDOM

Michael Steiner DENTON WILDE SAPTE

Philip Stopford

SHEARMAN & STERLING LLP William Summerlin

CMS CAMERON MCKENNA LLP Aidan Sutton PWC UNITED KINGDOM

Stuart Swift MILBANK, TWEED, HADLEY

& MCCLOY LLP

MILBANK, TWEED, HADLEY & MCCLOY LLP Sam Whitaker

SHEARMAN & STERLING LLP Alistair White

DLA PIPER UK LLP

Geoff Wilkinson WILKINSON CONSTRUCTION CONSULTANTS

David Ziyambi LATHAM & WATKINS LLP

UNITED STATES

DIAZ REUS & TARG LLP Paula Allegra Stuart Kane Manish Antani

BLANK ROME LLP Bjorn Bjerke SHEARMAN & STERLING LLP

Eve Brackmann

STUART KANE

Simon Cassell WHITE & CASE LLP

Steven Clark

Carlos Cruz

María Amalia Cruz

Melanie L. Cyganowski OTTERBOURG PC

Anne-Karine Dabo WHITE & CASE LLP

Vilas Dhar DHAR LAW, LLP

George Dimov GEORGE DIMOV, CPA

Joshua L. Ditelberg SEYFARTH SHAW LLP

Buddy Donohue SHEARMAN & STERLING LLP

Paul Drizner

SEYFARTH SHAW LLP Michael Dyll

TEXAS INTERNATIONAL FREIGHT David Elden

Parker, Milliken, Clark, O'Hara & Samuelian

Paul Epstein SHEARMAN & STERLING LLP

Julia Fetherston BOSTON CONSULTING GROUP

Irma Foley ORRICK, HERRINGTON & SUTCLIFFE LLP

William Gould TROYGOULD PC Carolina Diaz De Armas GUYER & REGULES, MEMBER OF LEX MUNDI Enrique Martínez

DESPACHANTES DE

Lucía Matulevicus

RUSSELL BEDFORD

INTERNATIONAL

Leonardo Melos

Ricardo Mezzera

MEZZERA ABOGADOS

GUYER & REGULES

Federico Moares

INTERNATIONAL

Pablo Mosto

ELÉCTRICA (UTE)

Mateo Noseda

Lucía Patrón

Aleiandro Pena

DE SERVICIOS

María Mercedes Nin

GUYER & REGULES.

FERRERE ABOGADOS

SUPERINTENDENCIA

Domingo Pereira

Federico Pereira

PWC URUGUAY

Mariana Pisón

Walter Planells

María Posada

DF SERVICIOS

FINANCIEROS-BANCO

BERGSTEIN ABOGADOS

BERGSTEIN ABOGADOS

FERRERE ABOGADOS

FERRERE ABOGADOS

SUPERINTENDENCIA

FINANCIEROS-BANCO

CENTRAL DEL URUGUAY

María Carolina Queraltó

ARCIA STORACE FLIENTES

María Macarena Rachetti

ARCIA STORACE FUENTES

AGRONEGOCIOS DEL PLATA

MEDINA ABOGADOS

PWC URUGUAY

Cecilia Ricciardi

ANDERSEN GLOBAL

MEDINA ABOGADOS

Carolina Sarroca

Eliana Sartori

Valeria Sasso

PWC URUGUAY

Fabiana Steinberg

HUGHES & HUGHES

MEDINA ABOGADOS

Carolina Techera

PWC URUGUAY

Dolores Storace ARCIA STORACE FUENTES

Maria Clara Porro

CENTRAL DEL URUGUAY

BERGSTEIN ABOGADOS

MEMBER OF LEX MUNDI

RUSSELL BEDFORD

GUYER & REGULES,

MEMBER OF LEX MUNDI

Aleiandro Miller Artola

MEMBER OF LEX MUNDI

Daniel Ignacio Mosco Gómez

ADMINISTRACIÓN NACIONAL DE USINAS Y TRANSMISIÓN

ADUANA DEL URUGUAY

Schickendantz

Αςοςιαςιόν de

Milagros Eiroa PWC URUGUAY

Karen Elorza GALANTE & MARTINS

Analía Fernández Gonzalez BERGSTEIN ABOGADOS

Javier Fernández Zerbino BADO, KUSTER, ZERBINO & RACHETTI

José Ferrara ANP (ADMINISTRACIÓN NACIONAL DE PUERTOS)

Hector Ferreira HUGHES & HUGHES

Juan Federico Fischer ANDERSEN GLOBAL

Sergio Franco PWC URUGUAY

Carolina Fuica GUYER & REGULES, MEMBER OF LEX MUNDI

Diego Galante GALANTE & MARTINS

Giorgina Galante GALANTE & MARTINS

Margarita Garcia ESTUDIO LOZANO LTDA

Alejandra García FERRERE ABOGADOS

Daniel García PWC URUGUAY

Enrique Garcia Pini ADMINISTRACIÓN NACIONAL DE USINAS Y TRANSMISIÓN ELÉCTRICA (UTE)

Marcelo Garcia Pintos GUYER & REGULES, MEMBER OF LEX MUNDI

Martín Gastañaga MINISTERIO DE GANADERÍA, AGRICULTURA Y PESCA

Rodrigo Goncalvez GUYER & REGULES, MEMBER OF LEX MUNDI

Nelson Alfredo Gonzalez SDV URUGUAY

Pablo Gonzalez TMF GROUP

Tomas Gurmendez POSADAS, POSADAS & VECINO

Andrés Hessdörfer OLIVERA ABOGADOS

Alfredo Inciarte Blanco ESTUDIO INCIARTE

Daniela Jaunarena AMORIN ABOGADOS

Jimena Lanzani GUYER & REGULES, MEMBER OF LEX MUNDI

Santiago Madalena GUYER & REGULES, MEMBER OF LEX MUNDI

Leandro Marques PWC URUGUAY

Ana Claudia Marrero BERGSTEIN ABOGADOS

Enrique Martinez ASOCIACIÓN DE DESPACHANTES DE ADUANA DEL URUGUAY

ANDERSEN GLOBAL Pablo Varela POSADAS, POSADAS & VECINO

Juan Ignacio Troccoli

Miguel Vilariño CÁMARA DE INDUSTRIAS DE URUGUAY

Mario Vogel

Virginia Zarauz TMF GROUP

UZBEKISTAN

Advokat-Himoya Law Office Chamber of Commerce

AND INDUSTRY OF UZBEKISTAN (CCIU)

Dilbar Abduganieva CENTRAL BANK OF THE REPUBLIC OF UZBEKISTAN

Ulugbek Abdullaev

Ravshan Adilov CENTIL LAW FIRM

Kirill Afanasyev SCHNEIDER GROUP Zulfiya Akchurina

GRATA INTERNATIONAL Azizbek Akhmadjonov

KOSTA LEGAL Mels Akhmedov

BAS LAW FIRM

Rustam Akramov GRATA INTERNATIONAL

Umid Aripdjanov CENTIL LAW FIRM

Bobir Ziyamitdinovich Artukmetov *KPMG*

Elvina Asanova GRATA INTERNATIONAL

Arsen Ayrapetyans ASSOCIATION OF CUSTOMS BROKERS UZBEKISTAN

Jakhongir Azimov DIPLOMAT LAW FIRM

Olimkhon Azimov INDIGO BARAKA SERVIS

Maxim Dogonkin KOSTA LEGAL Nail Hassanov

KOSTA LEGAL Nadira Irgasheva

CENTIL LAW FIRM Javokhir Karimov

DENTONS Dilshad Khabibullaev CENTIL LAW FIRM

Olmoskhon Khamidova GRATA INTERNATIONAL

Rustam Khaytmetov ARTIFEX GROUP

Stanislav Kim DIPLOMAT LAW FIRM

Sergey Mayorov SIMAY KOM

Tatyana Popovkina GRATA INTERNATIONAL Manzura Raximova

DENTONS Mirzaaziz Ruziev

GRATA INTERNATIONAL Muzaffar Salomov CREDIT BUREAU CREDIT INFORMATIONAL-ANALYTICAL CENTRE LLC Sabina Saparova GRATA INTERNATIONAL

Farhad Sattarov SIMAY KOM Nizomiddin Shakhabutdinov

LEGES ADVOKAT LAW FIRM Azamatjon Shavkatov

GRATA INTERNATIONAL Victoria Smirnova

VICTORY YURCONSALT Nargiza Turgunova

GRATA INTERNATIONAL Bakhtiyor Yerimbetov

BEK BROKER

Nodir Yuldashev GRATA INTERNATIONAL

Shukhrat Yunusov

Dilafruz Yusupova DIPI OMAT LAW FIRM

VANUATU

SIM A CONSTRUCTION AND JOINERY

Loïc Bernier CAILLARD & KADDOUR

Frederic Derousseau UNELCO

Delores Elliott

Anthony Frazier Geoffrey Gee GEOFFREY GEE & PARTNERS David Hudson

HUDSON & SUGDEN Bill Jimmy

VANUATU'S OWN LOGISTICS

DEPARTMENT OF LABOUR

FR8 LOGISTICS LTD.

Jonathan Law LAW PARTNERS

Marc Antoine Morel CABINET AJC, AN INDEPENDENT CORRESPONDENT MEMBER OF DFK INTERNATIONAL

Sandy Mwetu MUNICIPALITY OF PORT VILA

Edward Nalyal EDWARD NALYAL & PARTNERS

Junior Natu UTILITIES REGULATORY AUTHORITY OF VANUATU

Gaetan Junior Pikioune UTILITIES REGULATORY AUTHORITY OF VANUATU

Davidson Seth UTILITIES REGULATORY AUTHORITY OF VANUATU

Mark Stafford BARRETT & PARTNERS

Martin St-Hilaire CABINET AJC, AN INDEPENDENT CORRESPONDENT MEMBER OF DEK INTERNATIONAL

VENEZUELA, RB

Tamara Adrian ADRIAN & ADRIAN

Yanet Aguiar DESPACHO DE ABOGADOS MIEMBROS DE NORTON ROSE FULBRIGHT SC Juan Enrique Aigster HOET PELAEZ CASTILLO & DUQUE

Juan Domingo Alfonzo Paradisi TORRES PLAZ & ARAUJO

Servio T. Altuve Jr. SERVIO T. ALTUVE R. & ASOCIADOS

Aixa Añez D'EMPAIRE

Biba Arciniegas D'EMPAIRE Marian Basciani

Andrea Cruz

D'EMPAIRE

DERARR CA

DE SOLA PATE & BROWN, ABOGADOS—CONSULTORES

TORRES PLAZ & ARAUJO

Geraldine d'Empaire

Arturo De Sola Lander

DE SOLA PATE & BROWN

Omar Fernandez Russo

Maria Geige DESPACHO DE ABOGADOS

MIEMBROS DE NORTON

Luis Ignacio Gil Palacios

ROSE FULBRIGHT SC

PALACIOS, ORTEGA

ARKI ELÉCTRICA CA

LEĜA ABOGADOS

Litsay Guerrero

Alfredo Hurtado

INTERNATIONAL

Enrique Itriago

HURTADO ESTEBAN Y

OF RUSSELL BEDFORD

ASOCIADOS—MEMBER

RODRIGUEZ & MENDOZA

Daniela Jaimes DESPACHO DE ABOGADOS

-EXPERIAN

MIEMBROS DE NORTON

ROSE FULBRIGHT SC

PALACIOS, ORTEGA

Gabriela Longo

Y ASOCIADOS

Ricardo Luna

VENEZUELA

DATACRÉDITO-

Greta Marazzi

ADRIAN & ADRIAN

EMPRESAS MEDINA

José Manuel Ortega

PALACIOS, ORTEGA

Y ASOCIADOS

Pedro Pacheco

Bruno Paredes

LOGISTIKA TSM

PWC VENEZUELA

Pedro Mendoza

Rafael Alberto Medina Ulacio

MENDOZA DAVILA TOLEDO

CONAPRI

José Gregorio Torrealba

Y ASOCIADOS

Carlos Gouveia

ABOGADOS—CONSULTORES

Carlos Domínguez Hernández

Oscar de Lima G

LEĜA ABOGADOS

Jose Javier Garcia

PW/C VENEZLIELA

CEPACEX

Ruth Paz PWC VENEZUELA Bernardo Pisani

RODRIGUEZ & MENDOZA

Domingo Piscitelli TORRES PLAZ & ARAUJO

Alfonso Porras ALTUM ABOGADOS

Juan Carlos Pró-Rísquez DESPACHO DE ABOGADOS MIEMBROS DE NORTON ROSE FULBRIGHT SC

Luis Mariano Rodriguez CONAPRI

Pedro Saghy DESPACHO DE ABOGADOS MIEMBROS DE NORTON ROSE FUI BRIGHT SC

Eva Marina Santos HOET PELAEZ CASTILLO & DUQUE

Laura Silva Aparicio LEĜA ABOGADOS

Jean Paul Simon TORRES PLAZ & ARAUJO

Franco Stanzione STANZIONE

Elias Tarbay *LEĜA ABOGADOS*

Lenhy Saraid Torrealba Flores EMPRESAS MEDINA

Oscar Ignacio Torres TRAVIESO EVANS ARRIA

RENGEL & PAZ Andreina Velásquez D'EMPAIRE

Salomon Wahnich DATACRÉDITO—EXPERIAN VENEZUELA

VIETNAM

GRANT THORNTON LLP

Viet Anh Hoang DIMAC LAW FIRM

Tam Bui DIMAC LAW FIRM

Frederick Burke BAKER MCKENZIE

Tran Cong Quoc BIZCONSULT LAW FIRM

Giles Thomas Cooper DUANE MORRIS LLC

Ba Hai Minh Dao HONOR PARTNERSHIP LAW COMPANY LIMITED (HPLAW)

Thi Bich Tram Dao INDOCHINE COUNSEL

Thanh Huu Dinh BEE LOGISTICS CORPORATION

Van Dinh Thi Quynh PWC VIETNAM

Thuy Linh Do RUSSELL BEDFORD KTC ASSURANCE & BUSINESS ADVISORS—MEMBER OF RUSSELL BEDFORD INTERNATIONAL

Dang The Duc INDOCHINE COUNSEL

Thanh Duong DIMAC LAW FIRM

Tran Quang Huy VILAF LAW FIRM

Dai Thang Huynh DFDL Anh Tuan Le THE NATIONAL CREDIT INFORMATION CENTRE—THE STATE BANK OF VIETNAM Nhan Le DUANE MORRIS LLC

Phuong Uyen Le Hoang RUSSIN & VECCHI

YKVN Phuoc Le Van

HO CHI MINH CITY POWER CORPORATION (EVN HCMC) Logan Leung

RAJAH & TANN LCT LAWYERS Tien Ngoc Luu

VISION & ASSOCIATES Christopher Marjoram PWC VIETNAM

Hoang Minh Duc DUANE MORRIS LLC

Lan Nghiem Hoang PWC VIFTNAM

Duy Minh Ngo VB I AW

Dang Nguyen MARUBENI VIETNAM COMPANY LIMITED

COMPANY LIMITED Hien Nguyen

DIMAČ LÁW FIRM HK Oanh Nguyen *BAKER MCKENZIE*

Hoang Kim Oanh Nguyen BAKER MCKENZIE

Huong Nguyen MAYER BROWN LLP

Khanh Ly Nguyen RUSSELL BEDFORD KTC ASSURANCE & BUSINESS ADVISORS—MEMBER OF RUSSELL BEDFORD INTERNATIONAI

Phong Nguyen GIDE LOYRETTE NOUEL, MEMBER OF LEX MUNDI

Q. Anh Nguyen GROUP COUNSEL

Thanh Hai Nguyen BAKER MCKENZIE

Thi Phuong Lan Nguyen VIETNAM CREDIT INFORMATION JSC (PCB) Thi Phuong Thao Nguyen

VIETNAM CREDIT INFORMATION JSC (PCB) Thu Ha Nguyen

DFDL Tieu My Nguyen HONOR PARTNERSHIP LAW

COMPANY LIMITED (HPLAW) Tram Nguyen YKVN

Trang Nguyen THE NATIONAL CREDIT INFORMATION CENTRE—THE STATE BANK OF VIETNAM

Tuan Nguyen Viet Trung Nguyen BAKER MCKENZIE

Dong Huong Nguyen Thi RAJAH & TANN LCT LAWYERS

Dung Pham INDOCHINA LEGAL LAW FIRM Hung Duy Pham RUSSELL BEDFORD KTC ASSURANCE & BUSINESS ADVISORS—MEMBER OF RUSSELL BEDFORD INTERNATIONAL

Huong Pham *YKVN*

Thanh Huong Pham THE NATIONAL CREDIT INFORMATION CENTRE—THE STATE BANK OF VIETNAM

Thu Trang Pham VISION & ASSOCIATES

Tien Minh Pham INDOCHINE COUNSEL

Anh Vu Phan INDOCHINE COUNSEL

Trung Viet Phan HONOR PARTNERSHIP LAW COMPANY LIMITED (HPLAW) Viet D. Phan

LUATPVD Le Mai Phuong

HO CHI MINH CITY POWER CORPORATION (EVN HCMC)

Phan Nguyen Minh Phuong VN COUNSEL

Dang Anh Quan RUSSIN & VECCHI

Phan Vinh Quang ASIAN DEVELOPMENT BANK MEKONG BUSINESS INITIATIVE

Nguyen Que Tam CSP LEGAL LLC

Van Anh Thai RUSSELL BEDFORD KTC—MEMBER OF RUSSELL BEDFORD INTERNATIONAL

Nguyen Thi Hong Thang VN COUNSEL

Dinh The Phuc ELECTRICITY REGULATORY AUTHORITY OF VIETNAM

Le Thi Diem BIZCONSULT LAW FIRM

Nguyen Thi Thu Ha BIZCONSULT LAW FIRM

Le Thi Thu Phuong *DFDL*

Tan Heng Thye CSP LEGAL LLC

Antoine Toussaint INDOCHINA LEGAL LAW FIRM

Son Tran Duc RAJAH & TANN LCT LAWYERS

Linh Tran Thi Ngoc I UATVIET—ADVOCATES

& SOLICITORS Tran Yen Uyen

CSP LEGAL LLC

Thuy Vy Vo BAKER MCKENZIE

Emerald Minh Ngoc Vu PWC VIETNAM

Hong Hanh Vu MAYER BROWN LLP

GROUP COUNSEL

Thu Hang Vu HONOR PARTNERSHIP LAW COMPANY LIMITED

Que Vu Thi RAJAH & TANN LCT LAWYERS Ouoc Vuona

Dima Saad Mashaqi RAMALLAH MUNICIPALITY

Son Ha Vuong VISION & ASSOCIATES Kent Wong VCI I EGAI

WEST BANK AND GAZA

ACKNOWLEDGMENTS

THE PALESTINIAN COMPANY

FOR OPERATIONAL AND

TALAL ABU-GHAZALEH LEGAL (TAGLEGAL)

JERUSALEM DISTRICT

Mark G. Nesnas

LAND REGISTRATION

PALESTINIAN MONETARY

SHARP & BEYOND FOR

CONSULTING SERVICES

Shahd Electrical

LEGAL AND INVESTMENT

ENGINEERING CONSULTANTS

ABDULLAH SONS (EST. 1927)

Samer Odeh

Raed Rajab

Wael Saadi

AUTHORITY

Suhaib Sharif

Mazin Theeb

YEMEN, REP.

Khalid Abdullah

Tariq Abdullah

Shafiq Adat

TARIQ ABDULLAH

TARIQ ABDULLAH

AI AGHBARI &

Khaled Al Wazir

Yaser Al-Adimi

Ramzi Al-Arigi

Hesham Al-Bawani

Khaled Al-Buraihi

Ahmed Al-Gharasi

MOHAMED TAHA

Ameen Al-Rabeei

Al-Sharmani

I AWYER

HAMOOD & CO

Al-Hashimi

AL-GHASARI TRADING

Mohamed Taha Hamood

Omar Yahay Al-Qatani

SAWSIA ORGANIZATION

Abdulla Farouk Lugman

& LEGAL CONSULTANTS

LUQMAN LEGAL ADVOCATES

Mahmood Abdulaziz

CENTRAL BANK OF YEMEN

KHALED AL-BURAIHI FOR

Sheikh Mohammed

LAW OFFICES OF SHEIKH

LAW OFFICES OF SHEIKH

Ghazi Shaif Al Aghbari

KHALED AL WAZIR LAW FIRM

Noura Yahva H. Al-Adhhi

CENTRAL BANK OF YEMEN

Abdul Gabar A. Al-Adimi

ABDUL GABAR A. AL-ADIMI

ABDUL GABAR A. AL-ADIMI

GRANT THORNTON YEMEN

FOR CONSTRUCTION & TRADE

KHALED AL WAZIR LAW FIRM

ADVOCACY & LEGAL SERVICES

FOR CONSTRUCTION & TRADE

PARTNERS LAW FIRM

Maysa Sarhan

PWC

ELECTRICITY COMPANY

ITTQAN CONSULTING SERVICES

CAPITAL LEASE (PALLEASE)

Wroud Meliji

Jamal Milhem

Manal Nassar

(JDECO)

301

MINISTRY OF FINANCE & PLANNING—CUSTOMS & EXCISES, VAT DIRECTORATE

Basel Abdo ITTQAN CONSULTING SERVICES Tareo Al Masri

MINISTRY OF NATIONAL

Shadi Al-Haj PWC

Sharhabeel Al-Zaeem AL-ZAEEM & ASSOCIATES

Haytham L. Al-Zubi AL-ZUBI LAW OFFICE

Moayad Amouri *PWC*

Muhanad Assaf ITTQAN CONSULTING SERVICES Hanna Atrash

HUSSAM ATTEREH GROUP

ITTQAN CONSULTING SERVICES

Anan Boshnaq E-FREIGHT INTERNATIONAL CO.

Ayman Dahbour TALAL ABU-GHAZALEH

Imad Dayyah TRAINING & MANAGEMENT

ITTOAN CONSULTING SERVICES

PALESTINIAN MONETARY

LEGAL (TAGLEGAL)

INSTITUTE (TAMI)

Ashraf Far

Ali Faroun

AUTHORITY

Lina Ghbeish

Amer Habash

Nadeen Haddad

Yousef Hammodeh

IFRUSALEM DISTRICT

PADICO HOLDINGS

HUSSEINI & HUSSEINI

KAMAL & ASSOCIATES-

COUNSELLORS-AT-LAW

COMPANIES CONTROL

MINISTRY OF NATIONAL

ELECTRICITY COMPANY

ACCOUNTING CO

Ali Hamoudeh

Samir Hulileh

Hiba I. Husseini

Rasem Kamal

Raia Khwialed

FCONOMY

ATTORNEYS AND

Sireen Lubbadeh

(JDECO)

PALESTINE AUDITING &

PALESTINE CAPITAL

MARKETS AUTHORITY

THE PALESTINIAN COMPANY

FOR OPERATIONAL AND CAPITAL LEASE (PALLEASE)

FOR LEGAL SERVICES

AEG Firas Attereh

Duaa Aweida

Amani Hail CENTRAL BANK OF YEMEN Eilal Mofadal

CENTRAL BANK OF YEMEN Laila A. Mohammed

AL AGHBARI & PARTNERS LAW FIRM

Khaled Mohammed Salem Ali LUQMAN LEGAL ADVOCATES & LEGAL CONSULTANTS

Nigel Truscott DAMAC GROUP

ZAMBIA

Azizhusein Adam AD ADAMS & CO.

Salome Banda KPMG

Wilson Banda PATENTS AND COMPANIES REGISTRATION AGENCY (PACRA)

Judy Beene LUSAKA CITY COUNCIL

Lewis K. Bwalya ZESCO LTD.

Anthony Bwembya PATENTS AND COMPANIES REGISTRATION AGENCY (PACRA)

Chisanga Perry Chansongo ZENITH BUSINESS SOLUTIONS

Kazimbe Chenda SIMEZA, SANGWA & ASSOCIATES ADVOCATES

Lilian Chibale *KPMG*

Bonaventure Chibamba Mutale ELLIS & CO.

Sydney Chipoyae JOHN KAITE LEGAL PRACTITIONERS

Alick Chirwa SINOK LOGISTICS LTD.

Sydney Chisenga CORPUS LEGAL PRACTITIONERS

Robin Durairajah CHIBESAKUNDA & COMPANY, MEMBER OF DLA PIPER GROUP

Namuyombe Gondwe SWIFT FREIGHT INTERNATIONAL LTD.

Edgar Hamuwele GRANT THORNTON ZAMBIA

Grant Henderson CHIBESAKUNDA & COMPANY,

MEMBER OF DLA PIPER GROUP

CORPUS LEGAL PRACTITIONERS

Malcolm G.G. Jhala DELOITTE

Chishimba Kachasa CHIBESAKUNDA & COMPANY, MEMBER OF DLA PIPER GROUP

John K. Kaite JOHN KAITE LEGAL PRACTITIONERS

Kelly Kalumba GREEN COLD ARCHITECTS

Thomas Kamunu CREDIT REFERENCE BUREAU AFRICA LIMITED T/A TRANSUNION Sashi Nchito Kateka NCHITO AND NCHITO ADVOCATES

Kasweka Konga CORPUS LEGAL PRACTITIONERS

George Liacopoulos ZDENAKIE COMMODITIES LTD.

Lubinda Linyama ERIC SILWAMBA, JALASI & LINYAMA LEGAL PRACTITIONERS

Mwangala Lubinda SHARPE HOWARD & MWENYE

Fumanikile Lungani CORPUS LEGAL PRACTITIONERS

Christopher Mapani PATENTS AND COMPANIES REGISTRATION AGENCY (PACRA)

Bhekitemba Mbuyisa LUSAKA CITY COUNCIL

Hilary Michelo ZAMBIA REVENUE AUTHORITY Ivoti Mistry

РWC ZAMBIA Alick Mponela

CORPUS LEGAL PRACTITIONERS Mukuka Mubanga ZESCO I TD.

Chintu Y. Mulendema CYMA

Muchinda Muma CORPUS LEGAL PRACTITIONERS Henry Musonda

KIRAN & MUSONDA ASSOCIATES

Lloyd Musonda PATENTS AND COMPANIES REGISTRATION AGENCY (PACRA)

Chanda Musonda-Chiluba AFRICA LEGAL NETWORK (ALN) Arthi Muthusamy

PWC ZAMBIA Joshua Mwamulima CORPUS LEGAL PRACTITIONERS

Nakayiwa Teddy Mwanza LUSAKA CITY COUNCIL Kafula Mwiche

MADISON FINANCIAL SERVICES PLC

Alice Mwila DELOITTE Nchima Nchito

NCHITO AND NCHITO ADVOCATES Francis K. Ngomba

LUSAKA CITY COUNCIL Kanti Patel

CHRISTOPHER RUSSELL COOK & CO. Solly Patel

CHRISTOPHER RUSSELL COOK & CO.

Michael Phiri KPMG

Palmira Pio AFRICA LEGAL NETWORK (ALN) Joof Pistorius

AFGRI CORPORATION LIMITED Namakuzu Shandavu

CORPUS LEGAL PRACTITIONERS

Lindiwe Shawa PWC ZAMBIA Ngosa Simachela NCHITO AND NCHITO ADVOCATES

ga Chitembo Simwanza L PRACTITIONERS ZESCO LTD.

> Mildred Stephenson CREDIT REFERENCE BUREAU AFRICA LIMITED T/A TRANSUNION

Jimmy Zulu *DELOITTE* Lungisani Zulu *BANK OF ZAMBIA*

ZIMBABWF

FINANCIAL CLEARING BUREAU Richard Beattie THE STONE/BEATTIE STUDIO Moses Bias MAJESTIC TOBACCO PVT. LTD. Whitney Bias MAJESTIC TOBACCO PVT. LTD.

Peter Cawood
PWC ZIMBABWE

Innocent Chagonda ATHERSTONE & COOK

Onias Chigavazira HLB ZIMBABWE

Clayton Z. Chikara DHLAKAMA B. ATTORNEYS

Nonhlanhla Chiromo RESERVE BANK OF ZIMBABWE

Ruzayi Chiviri RESERVE BANK OF ZIMBABWE James Chiwera

NSSA Beloved Dhlakama DHLAKAMA B. ATTORNEYS

Farayi Dyirakumunda

EXPERT DECISION SYSTEMS ZIMBABWE Paul Fraser

LOFTY & FRASER Innocent Ganya

RACTITIONERS ZIMDEF

Takunda Gumbo *CHINAWA LAW CHAMBERS* Takura Gumbo

ATHERSTONE & COOK Obert Chaurura Gutu

GUTU & CHIKOWERO Charles Jaure

ZIMBABWE INVESTMENT AUTHORITY

Stanley Jumbe MAJESTIC TOBACCO PVT. LTD. Kudzanai Kapurura

GUTU & CHIKOWERO Charity Machiridza

BDO TAX & ADVISORY SERVICES PVT. LTD.

Memory Mafo SCANLEN & HOLDERNESS Hazvinei Mahachi

GUTU & CHIKOWERO

Faro Mahere GILL, GODLONTON & GERRANS

Sarfraz Mahomed DHLAKAMA B. ATTORNEYS

Chatapiwa Malaba KANTOR AND IMMERMAN

Oleen Maponga nee Singizi EXPERT DECISION SYSTEMS ZIMBABWE R. R. Mariwa ZIMBABWE ELECTRICITY TRANSMISSION & DISTRIBUTION COMPANY Tsungirirai Marufu-Maune John Ridgewell

Edward Rigby

C.M. Ruzengwe

HLB ZIMBABWE

Sichoni Takoleza

Unity Sakhe

AUTHORITY

ARCHITECTS

BCHOD AND PARTNERS

KANTOR & IMMERMAN

ZIMBABWE INVESTMENT

Murambiwa Tarabuku

PEARCE MCCOMISH

CASLING, RIGBY, MCMAHON

GUTU & CHIKOWERO David Masaya

PWC ZIMBABWE

DIVINE FREIGHT FORWARDING (PRIVATE) LIMITED

Collen Masunda RESERVE BANK OF ZIMBABWE

Norman Mataruka RESERVE BANK OF ZIMBABWE

Chengelanai Mavil *PWC ZIMBABWE* Jim McComish

PEARCE MCCOMISH ARCHITECTS

Nyasha Mhunduru EXPERT DECISION SYSTEMS ZIMBABWE

H.P. Mkushi SAWYER & MKUSHI Tatenda Moyo

Beniamin Mukandi

Tiri Muringani

Lina Mushanguri

Eldard Mutasa

Ostern Mutero

SAWYER & MKUSHI

Alec Tafadzwa Muza

MAWERE & SIBANDA LEGAL PRACTITIONERS

Christina Muzerengi

Christopher Muzhingi

Sympathy Muzondiwa

SAWYER & MKUSHI

Duduzile Ndawana

Maxwell Ngorima

SERVICES PVT. I TD.

Edwell Ngwenya

Farai Nyabereka

NYAKUTOMBWA

LEGAL COUNSEL

BDO TAX & ADVISORY

FREIGHT WORLD PVT. LTD.

Tatenda Nhemachena

MAWERE & SIBANDA

LEGAL PRACTITIONERS

MANOKORE ATTORNEYS

Philip Nyakutombwa

Michael Nyamazana

Dorothy Pasipanodya

Phillipa M. Phillips

Nobert Musa Phiri

MUVINGI & MUGADZA

LEGAL PRACTITIONERS

PHILLIPS LAW

AFRICA CORPORATE ADVISORS

GILL, GODLONTON & GERRANS

PWC ZIMBARWE

GRANT THORNTON ZIMBABWE

GILL, GODLONTON & GERRANS

ZIMBABWE STOCK EXCHANGE LIMITED

HIGH COURT ZIMBABWE

SPEARTEC

KANTOR & IMMERMAN

FREIGHT WORLD PVT. LTD.

Haruperi Mumbengegwi

MANOKORF ATTORNEYS

Doing Business 2019 is the 16th in a series of annual reports investigating the regulations that enhance business activity and those that constrain it. The report provides quantitative indicators covering 11 areas of the business environment in 190 economies. The goal of the *Doing Business* series is to provide objective data for use by governments in designing sound business regulatory policies and to encourage research on the important dimensions of the regulatory environment for firms.



www.doingbusiness.org